MISP Concepts Cheat sheet

Glossary

Correlations: Links created automatically whenever an Attribute is created or modified. They allow interconnection between Events based on their attributes.

Correlation Engine: Is the system used by MISP to create correlations between **Attribute** 's value. It currently supports strict string comparison, SSDEEP and CDIR blocks matches.

Caching: Is the process of *fetching* data from a MISP instance or feed but only storing hashes of the collected values for correlation and look-up purposes.

Delegation: Act of transfering the ownership of an Event to another organisation while hidding the original creator, thus providing anonymity.

Deletion (hard/soft): *Hard deletion* is the act of removing the element from the system; it will not perform revocation on other MISP instances. *Soft deletion* is the act flagging an element as deleted and propagating the revocation among the network of connected MISP instances.

Extended Event: Event that extends an existing Event , providing a combined view of the data contained in both Events . The owner of the extending Event is the organisation that created the extension. This allows anyone to extend any Events and have total control over them.

Galaxy Matrix: Matrix derived from Galaxy Clusters belonging to the same Galaxy . The layout (pages and columns) is defined at the Galaxy level and its content comes from the Galaxy Clusters meta-data themselves.

Indicators: Attribute containing a pattern that can be used to detect suspicious or malicious activity. These Attributes usually have their to_ids flag enabled.

Orgc / **Org**: Creator Organisation (**Orgc**) is the organisation that created the data and the one allowed to modify it. Owner Organisation (**Org**) is the organisation owning the data on a given instance and is allowed to view it regardless of the distribution level. The two are not necessarily the same.

Publishing: Action of declaring that an **Event** is ready to be synchronised. It may also send e-mail notifications and makes it available to some export formats.

Pulling: Action of using a user on a remote instance to fetch the accessible data and storing it locally.

Pushing: Action of using an uplink connection via a *sync. user* to send data to a remote instance.

Synchronisation: Is the exchange of data between two (or more) MISP instances throught the *pull* or *push* mechanisms.

Sync. filtering rule: Can be applied on a synchronisation link for both the *pull* and *push* mechanisms to block or allow data to be transfered.

Sync. User: Special role of a user granting addional sync permissions. The recommanded way to setup *push* synchronisation is to use *sync users*.

Proposals: Are a mechanism to propose modications to the creating organisations (**Orgc**). If a path of connected MISP instances exists, the **Proposal** will be synchronised allowing the creator to accept or discard it.

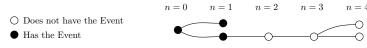
Distribution

 $Controls\ who\ can\ see\ the\ data\ and\ how\ it\ should\ be\ synchronised.$


Organisation only: Only members of your organisation

This community: Organisations on this MISP instance

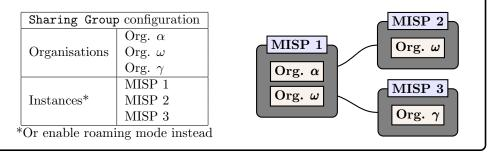
Connected Communities: Organisations on this MISP instance and those on MISP instances synchronising with this one. Upon receiving data, the distribution will be downgraded to This community to avoid further propagation. $(n \leq 1)$



All Communities: Anyone having access. Data will be freely propagated in the network of connected MISP instances. $(n = \infty)$

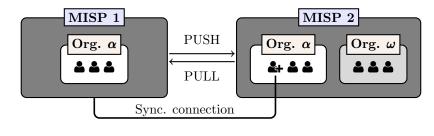


Sharing Groups: Distribution list that exhaustively keeps track of which organisations can access the data and how it should be synchronised.



Synchronisation

The act of **sharing** where everyone can be a consumer and/or a producer. A one way synchronisation link between two MISP instances. Organisation α created a sync user \clubsuit on MISP 2 and noted down the generated API Key. A synchronisation link can be created on MISP 1 using the API Key and the organisation of the sync user. At that point, MISP 1 can pull data from MISP 2 and push data to MISP 2.



MISP Data Model Cheat Sheet

- Context such as Taxonomies or Galaxy Clusters can be attached to the element
- \rightleftharpoons Can be synchronised to/from other instances

⊡ Event

Encapsulations for contextually linked information.

Purpose: Group datapoints and context together. Acting as an envelop, it allows setting distribution and sharing rules for itself and its children.

Usecase: Encode incidents/events/reports/...

 \blacktriangleright Events can contain other elements such as Attributes , MISP Objects and Event Reports .

► The distribution level and any context added on an Event (such as Taxonomies) are propagated to its underlying data.

Attribute

Basic building block to share information.

Purpose: Individual data point. Can be an indicator or supporting data.

Usecase: Domain, IP, link, sha1, attachment, ...

 \blacktriangleright Attributes cannot be duplicated inside the same Event and can have Sightings .

► The difference between an indicator or supporting data is usualy indicated by the state of the attribute's to_ids flag.

MISP Object

Advanced building block providing Attribute compositions via templates.

Purpose: Groups Attributes that are intrinsically linked together.

Usecase: File, person, credit-card, x509, device, \dots

▶ MISP Objects have their attribute compositions described in their respective template. They are instanciated with Attributes and can Reference other Attributes or MISP Objects .

 \blacktriangleright MISP is not required to know the template to save and display the object. However, *edits* will not be possible as the template to validate against is unknown.

∧ Object Reference

 $Relationships \ between \ individual \ building \ blocks.$

Purpose: Allows to create relationships between entities, thus creating a graph where they are the edges and entities are the nodes.

 $\mathbf{Usecase:}$ Represent behaviours, similarities, affiliation, \ldots

▶ References can have a textual relationship which can come from MISP or be set freely.

O Sightings

S () =

S () 🔁

s) t

Means to convey that an Attribute has been seen.

Purpose: Allows to add temporality to the data. **Usecase**: Record activity or occurence, perform IoC expiration, ...

► Sightings are the best way to express that something has been seen. They can also be used to mark *false positives*.

Event Report

Advanced building block containing formated text.

Purpose: Supporting data point to describe events or processes.

 $\mathbf{Usecase:}$ Encode reports, provide more information about the \mathtt{Event} , \ldots

▶ Event Reports are markdown-aware and include a special syntax to reference data points or context.

Proposals

 $Clone \ of \ an \ {\it Attribute} \ containing \ information \ about \ modification \ to \ be \ done.$

Purpose: Allow the correction or the creation of **Attributes** for **Events** your organisation does not own.

Usecase: Disable the IDS flag, Correct errors

▶ As Proposals are sync., if the creator organisation is connected to the MISP instance from where the Proposal has been created, it will be able to either *accept* or *discard* it.

⁻ Taxonomies

ţţ

ţ

() ()

ļļ

Machine and human-readable labels standardised on a common set of vocabularies.

Purpose: Enable efficient classification globally understood, easing consumption and automation. **Usecase**: Provide classification such as: TLP, Confidence, Source, Workflows, Event type, ...

► Even though MISP allows the creation of free-text tags, it's always preferable to use those coming from Taxonomies , if they exists.

Galaxies

Act as a container to group together context described in Galaxy Clusters by their type.

Purpose: Bundle Galaxy Clusters by their type to avoid confusion and to ease searches.

Usecase: Bundle types: Exploit-Kit, Preventive Measures, ATT&CK, Tools, Threat-actors, ...

Galaxies Clusters

∮> ₹

Kownledge base items used as tags with additional complex meta-data aimed for human consumption.

Purpose: Enable description of complex high-level information for classification.

Usecase: Extensively describe elements such as: threat actors, countries, technique used, ...

 \blacktriangleright Galaxy Clusters can be seen as an enhanced Taxonomy as they can have meta-data and relationships with other Galaxy Clusters .

- ► Any Galaxy Clusters can contain the following:
 - Cluster Elements: Key-Value pair forming the meta-data.

Example: Country:LU, Currency:Dollar, Synonym:APT28,
refs:https://*,

• Cluster Relations (♥ ⇄ ♥): Enable the creation of relationships between one or more Galaxy Clusters.

Example: Threat actor ${\tt X} \mbox{ is similar to threat actor } {\tt Y} \mbox{ with high-likelyhood.}$

, Analyst Notes

چ ک

s) t

 $Text \ element \ that \ can \ be \ attached \ to \ many \ element$

Purpose: Share and add an analysis to any MISP data

Usecase: Describe information about specific details, annotate elements

 \blacktriangleright Any user can attach Analyst Notes to data they don't own. For example: Events , Attributes , Galaxy Clusters , \cdots

▶ The note is actually attached to the target's UUID

< Analyst Opinions

Text element with a numerical opinion that can be attached to many element

Purpose: Share and add an opinion to any MISP data

Usecase: Provide feedback to third-parties, Coordinate and Collaborate

► Basically the same as a Analyst Note

▶ The numerical value of the Analyst Opinion is $\in [0, 100]$. where 50 is the neutral point. Any values < 50 are considered negatives, values > 50 are considered positives.

↑ Analyst Relationships



Ø)

Link between two entities using a verb

Purpose: Create a relationship between elements **Usecase**: Manually create correlation link, add similarities

► Basically the same as a Analyst Note but includes the target element

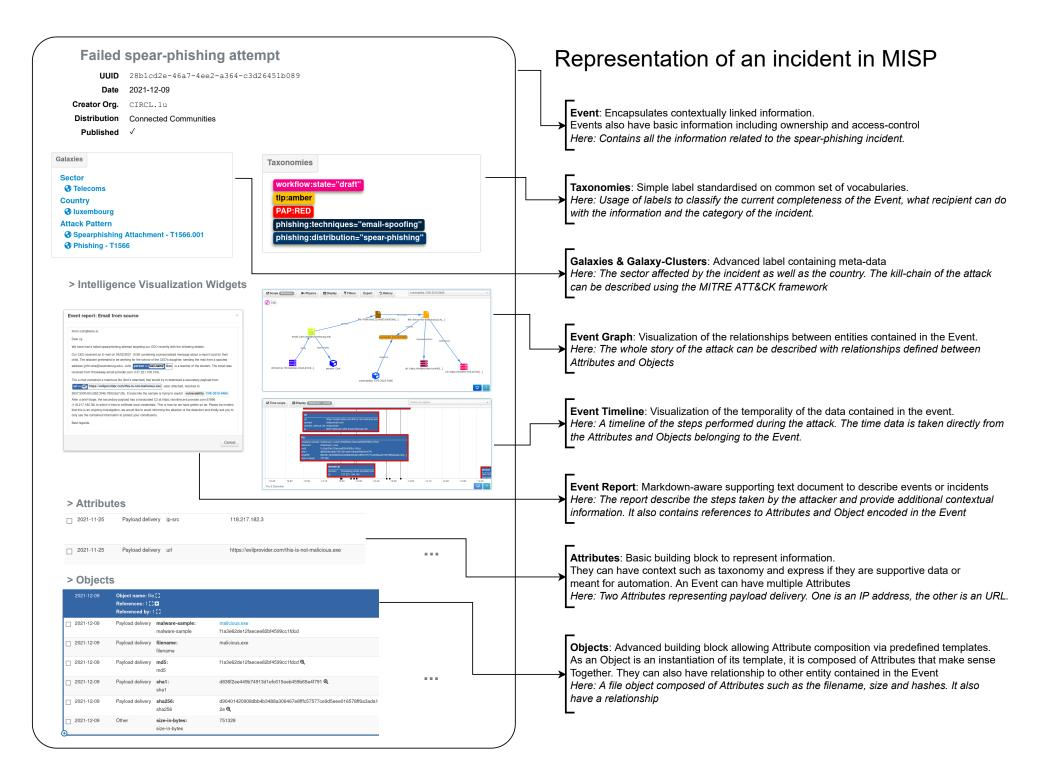
▶ Example could be an Event \rightarrow Event relationship where one is Suspected to be part of the same campaign based on HUMINT sources

Di Element Collection

Group element into collection

Purpose: Allow groupping multiple elements into a single collection

Usecase: Grouping **Events** together if they are part of the same campaing



MISP User & Admin Cheat Sheet

Lizen	
- User -	- Admin -
Wildcard searches:	API: POST /users/initiatePasswordReset/[id] {"password": "***"}
POST /attributes/restSearch {"value": "1.2.3.%"}	CLI: MISP/app/Console/cake Password [email] [password]
Or and Negation searches:	
<pre>POST /attributes/restSearch {"tags": ["tlp:white", "!tlp:green"]}</pre>	Reset Bruteforce login protection CLI: MISP/app/Console/cake Admin clearBruteforce [email]
And and Negation searches:	
<pre>POST /attributes/restSearch {"tags": {"AND": ["tlp:green", "Malware"], "NOT": ["%ransomware%"]}}</pre>	Upgrade to the latest version
Galaxy Cluster metadata searches:	All in 1-shot: MISP/app/Console/cake Admin updateMISP
POST /attributes/restSearch	Manually:
<pre>{ "galaxy.synonyms": "APT29",</pre>	 cd /var/www/MISP git pull origin 2.4
"galaxy.cfr-target-category": "Financial sector" }	3. git submodule updateinitrecursive
Attach tags:	4. MISP/app/Console/cake Admin updateJSON
	5. Check live update progress GET /servers/updateProgress
<pre>POST /tags/attachTagToObject { "uuid": "[Could be UUID from Event, Attribute,]", "tag": "tlp:amber" }</pre>	Workers
Timestamps:	Restart All: MISP/app/Console/cake Admin restartWorkers
timestamps: timestamp: Time of the last modification on the data	Add: MISP/app/Console/cake Admin startWorker [queue]
• Usecase: Get data was modified in the last t	Stop: MISP/app/Console/cake Admin stopWorker [pid]
• E.g.: Last updated data from a feed	
publish_timestamp: Time at which the event was published	Settings
 Usecase: Get data that arrived in my system since t E g : Now data from a food 	Get: MISP/app/Console/cake Admin getSetting [setting]
• E.g.: New data from a feed event_timestamp: Used in the Attribute scope	Set: MISP/app/Console/cake Admin setSetting [setting] [value]
• Usecase: Get events modified in the last t	Base URL: MISP/app/Console/cake Baseurl [baseurl]
Usage:	
{"timestamp": 1521846000}	Miscellaneous
{"timestamp": "7d"} {"timestamp": ["2d", "1h"]}	Clean Caches: MISP/app/Console/cake Admin cleanCaches
(01m000amp . (24 , 24),	Get IPs For User ID: MISP/app/Console/cake Admin UserIP [user_id]
	Get User ID For User IP: MISP/app/Console/cake Admin IPUser [ip]
Tips & Tricks	Documentation: /events/automation
Get JSON Representation: Append . json to any URLs to get their content	Logg files logation: MISP/ann/tmn/logg

Get JSON Representation: Append .json to any URLs to get their content in JSON format. Example: /events/view/42.json

Logs files location: MISP/app/tmp/logs