

# XVI OLYMPIAD MELBOURNE 1956

# XVI OLYMPIAD

MELBOURNE 1956



HER MAJESTY QUEEN ELIZABETH II  $Patron\ of\ the\ Games$ 

### THE OFFICIAL REPORT

OF

# THE ORGANIZING COMMITTEE FOR THE GAMES

OF THE

# XVI OLYMPIAD MELBOURNE 1956



Copyright —1958

by

The Organizing Committee of the XVI Olympiad, Melbourne, 1956

Printed by:

W. M. Houston, Government Printer, Melbourne, Australia

#### **PREFACE**

It is a truism that there are four parties to the process of history—some personify history, some make it, some watch it, some record it. It is to this Fourth Estate, to those who contributed their moiety to this history of the Games of the XVI Olympiad and whose task made up in tedium what it lacked in glamour, that acknowledgment is tendered here.

Their work, whether paid for or voluntary, was not unrewarded. Each in his or her own way helped to fire and raise the Torch which perpetually lights this matchless achievement of the youth of the nations in world-wide understanding and fellowship. This, like virtue, is its own reward.

The publication of the Official Report is a salient obligation of the Charter of the organizing of the Games. Its requirements in gathering, sifting, checking, condensing, and indexing an enormous mass of material in manuscript and pictures grows more laborious with the years. Its compilation represents an interval of eighteen months since the Games.

Responsibility for the contents is accepted by the Organizing Committee, whose thanks are due to so many contributors that a comprehensive acknowledgment is not possible, but among whom the following must be placed foremost:

The Arena Managers for their assistance in compiling the reports, and to the following whose added assistance is much appreciated :

M. A. H. Marsden, C. W. Porter (Torch Relay), A. Tunstall (Boxing), G. W. Jones (Cycling), M. Buckner (Football), J. X. O'Driscoll (Modern Pentathlon), J. Fullerton, R. E. Darling (Demonstrations), E. Lake (Opening and Closing Ceremonies, Athletics and Swimming), and F. H. Pizzey (Athletics).

Grateful thanks must also be tendered to the Chairmen of Committees and Sub-Committees whose reports form the basis of the preliminary text, and for the assistance received from the Commonwealth News and Information Bureau and the Australian and Overseas Newspapers and Magazines, which contributed to the pool of photographs from which was drawn the majority of illustrations appearing in this Report. There were many donations of individual photographs received from private sources.

And finally, acknowledgment is due to the Honourable Sir Wilfred Kent Hughes,\* Chairman of the Organizing Committee; Mr. Edgar Tanner, Honorary Secretary of the Organizing Committee and the Australian Olympic Federation; Mr. W. Uren, Executive Officer of the Australian Olympic Federation; Mr. T. Forristal, Chairman of the Winding-up Committee, and Mr. P. W. Nette, Administrative Director of the XVI Olympiad.

All sporting reports were submitted to the International Sporting Federations for approval before final editing.

<sup>\*</sup> Knighted in New Year Honours 1957 by Her Majesty Queen Elizabeth II.

Compiling and indexing these reports entailed greater difficulty than was first envisaged, for reasons which warrant explanation.

Results, for instance, were issued, as were amendments, alterations, and comments, as the currency of the competitions required. These were not in sufficient detail for permanent record. Some Federations took their results away with them without leaving copies with either the Organizing Committee or their Australian associations.

Notwithstanding months of correspondence, some minor details and names of officials are still not complete, a matter for editorial regret.

The spelling of names adopted is that on the entry forms. This may not invariably follow English usage, but the rule having been made it was followed, and it is trusted disapproval will not be occasioned. In some cases—particularly in South American and Asian names—the correct index name was difficult to select. Names having prefixes presented a particular problem in indexing.

One surprise which confronted the compilors was to find that 302 entrants who came to Melbourne did not take part in any event. These are not included in the index. It is hoped that none has been undeservedly omitted.

The list of acknowledgments would not be complete without reference to my office staff, especially Mr. E. Lake, whose services in checking manuscripts and reading proofs were essential to the end result, and to my editorial assistant, Mr. Allan Dawes.

EDWARD A. DOYLE,

Honorary Editor.

## CONTENTS

									PAGI
EDITOR'S PREFACE .								••	4
INTERNATIONAL OLYMPIC	C COMMITTEE								12
A GREEN AND PLEASANT	Г MEMORY								13
THE TORCH MOVES UP	TO ROME								16
THE ORGANIZING COMM	ITTEE								18
THE GAMES OF THE XVI									23
ORGANIZATION, ADMINIS		ODCAN	 17 A TION A I	 CHART	••	••	••		32
	TRATION AND	OKGAN.	IZATIONAI	L CHARI	••	••	••		
FINANCE		••	••	••	••	••	••	••	35
INVITATIONS TO THE GA		••	••	••	••	••	••	••	36
PROVISION OF SPORTING	ARENAS	••	••					••	38
TECHNICAL—									49
Training		••	••	••	••	••		••	52
Sports Handbooks		••		••		••	••	••	57
Circulars		••	••	••	••	••	••	••	61
Entry Forms		••	••	••	••	••	••	••	61
Score-cards and Sco		••	••	••	••	••	••	••	63
Programmes		••	••	••	••	••	••	••	64 67
Sports Equipment Flags	••	••	••	••	••	••	••	••	72
Competitors' Number			••	••	••	••	••		75
Sports and Demons				••	••				77
Sports Programme			••				••		78
Co-operation with I									79
Judges and Sports (					••				80
Staffs for competition				••	••	••		••	81
Congresses of Interr	_								81
Timekeeping and Ph	_								82
Scoreboard			••						85
Results Service									86
Public Address									86
Announcements			••		••	••			87
Photography inside				••		••		••	88
Accommodation for	Competitors	and Off	ricials						88
Refreshments		••	••	••	••	••	••	••	88
Interpreters	••		••		••	••			88
Attachés		••		••	••	••	••		89
Services Participation		••	••	••	••	••	••	••	91
Youth Organization	••	••	••	••	••	••	••		94
Police	••	••	••	••	••	••	••	••	95
Olympic Hymn		••	••	••	••	••	••	••	97
National Anthems	••	••	••	••	••	••	••	••	97
Victory Ceremonies		••	••	••	••	••	••	••	98
Medals, Diplomas,	and Badges								99

#### Contents—continued.

											P.	AGE
IDENTITY CARDS				 					· •			109
SEATING RESERVATI	IONS A	T STAD	IA .	 	 							112
BOX OFFICE .				 	 							114
HOUSING AND CATE	RING .			 								121
PRESS AND PUBLICIT	ГΥ .			 	 				. <b>.</b> .			138
FILM AND TELEVISION	ON .			 	 				. <b>.</b> .			156
COMMUNICATIONS A	AND BE	ROADCA	STING									161
TRANSPORT												178
RECEPTION												185
MEDICAL SERVICES												188
FINE ARTS												194
OLYMPIC CIVIC COM												199
											,	
I.O.C. MEETING IN	MELBO	URNE	•	 	 •	•	• •	• •	• •	• •		202
TORCH RELAY			•	 	 •	•	• •	• •	• •			206
OPENING CEREMONY	•		•	 	 •	•		• •	• •			224
ARENA MANAGERS	٠			 			• •	• •				259
ANALYSIS OF COMPI	ETITOR	S		 		•		• •			2	260
THE COMPETITIONS-	_											
Athletics			•		•							262
Basketball												364
Boxing Canoeing												376 396
~												411
Cycling Fencing											4	
Football											4	
Gymnastics											∠	
Hockey												500
Modern Pentatl												512
Rowing				 							:	
Shooting				 								558
Swimming				 	 							
Weightlifting .				 	 						(	
Wrestling .				 	 						(	548
Yachting				 	 						6	590
Demonstrations				 	 						7	
CLOSING CEREMONY				 	 				. <b>.</b> .		7	
INDEX OF COMPETIT	ORS .										7	728
DONATIONS				 							7	



HIS ROYAL HIGHNESS THE DUKE OF EDINBURGH TAKES THE SALUTE ON OPENING DAY




AVERY BRUNDAGE

President of the International Olympic Committee



HUGH R. WEIR, O.B.E.

Member of the I.O.C. in Australia



LEWIS LUXTON, O.B.E.

Member of the I.O.C. in
Australia and Deputy Chairman,
Organizing Committee for the
XVI Olympiad

#### INTERNATIONAL OLYMPIC COMMITTEE

#### Founder:

#### BARON PIERRE DE COUBERTIN

#### PAST PRESIDENTS

Mr. D. Vikelas (Greece), 1894-1896 Count de Baillet Latour (Belgium), 1925-1941 Baron Pierre de Coubertin (France), 1896-1925 Mr. J. Sigfrid Edström (Sweden), 1941-1952

#### HONORARY PRESIDENT

Mr. J. Sigfrid Edström

#### **PRESIDENT**

Mr. Avery Brundage

#### **VICE-PRESIDENTS**

Mr. Armand Massard

The Marquess of Exeter, K.C.M.G.

#### EXECUTIVE BOARD

Mr. Avery Brundage (U.S.A.) Mr. Armand Massard (France) The Marquess of Exeter, K.C.M.G. (Great Britain)

H.R.H. Prince Axel of Denmark (Denmark)

H. E. Mohammed Taher (Egypt)

Dr. Miguel A. Moenck (*Cuba*) Count Paolo Thaon di Revel (Italy)

#### **CHANCELLOR**

Mr. Otto Mayer

#### HONORARY MEMBERS

Duke Adolf Frederick von Mecklemburg-Schwerin (Germany) Mr. Joaquin Serratosa Cibils (*Uruguay*) Dr. José Pontès (Portugal)

Mr. R. C. Aldao (Argentine) Sir Thomas Fearnley (Norway) Sir Harold Luxton (Australia)

Mr. Angelo C. Bolanaki (Greece)

Colonel P.-W. Scharroo (Holland)

Dr. K. Ritter von Halt (Germany)
Mr. G. D. Sondhi (India)
Mr. Marte R. Gómez (Mexico)

Sir Arthur Porritt (New Zealand)

H.H. Prince François-Joseph of

Liechtenstein (Liechtenstein)
Hon. Jorge B. Vargas (Philippines)
Mr. J. W. Rangell (Finland)
Dr. Sh. Takaishi (Japan)

Mr. Reginald Honey (South Africa)

H.R.H. Prince Jean of Luxembourg

Major Albert Mayer (Switzerland)

Gruss

Dr. C. T. Wang (*China*)
H. E. Alfredo Benavides (*Peru*)

Mr. Arnaldo Guinle (Brazil)

Dr. J. Ferreira Santos (Brazil)

Lord Aberdare (Great Britain)

Mr. François Pietri (France)

Baron de Trannoy (*Belgium*) Prof. Dr. J. G. A.

Mr. Jean Ketseas (Greece)

(Czechoslovakia)

(Luxembourg)

#### **MEMBERS**

Major-General C. F. Pahud de Mortanges (*Holland*)

Mr. Benedikt G. Waage (Iceland)

Mr. Hugh Weir (Australia) Mr. A. Sidney Dawes (Canada) Dr. Manfred Mautner Ritter von

Markhof (Austria)
Prof. Shou-Yi-Tung (China)
Maj. Raja Bhalindra Singh (India)
Mr. Stanko Bloudek (Yugoslavia)

Mr. Bo Ekelund (Sweden)

Prof. Dr. Jerzy Loth (Poland) Dr. Ferenc Mezö (Hungary)

Mr. Erik von Frenckell (Finland) Mr. John Jewett Garland (United

States of America) Ir. O. Ditlev-Simonsen, Mr. O. Jnr.

(Norway)

Dr. Ryotaro Azuma (Japan) H.R.H. Prince Pierre of Monaco

(Monaco) Mr. Konstantin Andrianov

(U.S.S.R.)
Count de Beaumont (France)

Lord Luke (Great Britain) Mr. Lewis Luxton (Australia)

Dr. Giorgio di Stefani (Italy) General José de J. Clark F. (Mexico)

Sheikh Gabriel Gemayel (Lebanon) Lord Killanin (*Ireland*) Mr. Aleksei Romanov (*U.S.S.R.*)

General Vladimir Stoïtcheff (Bulgaria)

Mr. Enrique Alberdi (Argentine) Dr. Julio Bustamente (Venezuela) Mr. Julio Gerlein Comelin (Colombia)

General Gustav Dyrssen (Sweden) Pedro Ibarra MacMahon (Spain)

Mr. Douglas F. Roby (United States of America)

Dr. Agustin Sosa (Panama)

H.I.H. Prince Gholam-Reza Pahlavi (Iran)

Mr. Alexandru Siperco (Rumania)

Mr. Suat Erler (Turkey)

Dr. Alejandro Rivera Bascur (Chile)

Mr. Ki Poong Lee (Korea)

Mr. Willi Daume (Germany)

#### A GREEN AND PLEASANT MEMORY

In the minds of the many thousands who saw the Melbourne Olympic Games of 1956 there still lives a green and pleasant memory. In the course of my own life I have seen many magnificent sights. I have seen nothing more stirring than the Opening and Closing Days at the Main Stadium.

There can be no doubt that from first to last the Games were a great success. In the early days, before the site for the track events had been settled, there were unhappy disputes and differences. But these were all resolved, and in the long run an organization of remarkable efficiency came into being. Looking back on it all, I believe that three things in particular made a lasting impression.

The first was the actual detailed organization of the events; the day to day timetables; the phenomenal punctuality and despatch. If a certain event were scheduled for three minutes past three and you looked at your watch and saw that it was three minutes past three, you could look up with complete confidence to see the runners on their marks and the starter with the pistol in his hand.

This kind of thing seemed easy to the uninitiated. It was, in fact, the result of tremendous preliminary work and rehearsal and administrative discipline. In the result it meant that the interest of the spectators was constantly keyed up, that there were no delays or irritations, and that the dramatic balance of the programme was undisturbed.

We in Australia are commonly (and sometimes rightly) regarded as rather casual people. I am sure that very few people expected that the events would, technically, be run at least as well as they have ever been run in the long Olympic history. When it was all over, we were proud, and every visitor who spoke to me was delighted.

The second memorable aspect was of the Games as a spectacle. Few had perhaps realised that the green sward, the blue sky, the orange-coloured tracks, the gay colours of the contestants, the swift movement of the runners, the high curved soaring of the javelins, would all combine into a picture which was artistically exciting. This aspect of these great athletic contests is one worth mentioning. It is sometimes forgotten that from the point of view of the onlooker the athlete practises not only a skill but an art. What is happening in the arena appeals as much to the eye as to the pulse and the spirit of partisanship. Those days at the Main Stadium are indeed among the high lights of memory!

The third aspect was one which I mention with particular pleasure because I had not dared to expect it. On more than one occasion in modern times, international athletic contests have provoked ill-will and jealousies and bitter national resentments. Such cases have, of course, been by no means the rule, but even as exceptions they have been sufficiently advertised to induce in many minds a feeling that we might at Melbourne see some awkward manifestations of national prejudice or of resentment in defeat. It is therefore splendid to be able to record

that no ill-will appeared. Winners from many countries (some of them politically hostile to each other) were applauded with equal enthusiasm. Gallant losers were, in our racial tradition, applauded even more vigorously.

At the Opening Ceremony, when all the teams marched behind their national flags and wore their ceremonial and distinctive clothing, the vast crowd gave an unforgettable and warm reception to all. The fact that this team or that team represented a nation quite recently at war with us made no difference. There was indeed among over a hundred thousand people, without preliminary organization, without any suggestions or directions, a spontaneity of mind and of welcome that I have never seen equalled.

I had the vagrant thought that, if the whole ground and concourse of people could have been floated on a magic carpet and set down next to the United Nations headquarters in New York, it might have solved by one warm-hearted stroke of imagination some of the dreary disputes which drag their slow way along in the committee rooms and corridors of that vast building.

The Closing Ceremony was even more remarkable. Frankly, I expected it to be an anti-climax. The contests were over. The last stopwatch had been put away. True, there was a great choir which sang unforgettably. There was a sort of retrospective hubbub in the crowd. But there was no organized march of teams. On the contrary, they all got mingled together. They marched around the ground, very badly from the point of view of a drill sergeant, dressed in all sorts and conditions of garments, chatting to each other, waving to their friends, new or old. You would have thought that nothing much could come of such a march. But it was in fact superbly dramatic.

On the first day they had all marched as competitors in their national teams, preserving their national identity, headed by their national flags. On the last day they went around the arena as men and women who had learned to be friends, who had broken down some of the barriers of language, of strangeness, of private prejudices.


And because of this, the last day became a remarkable international demonstration, carrying with it a significance which was not overlooked by anybody lucky enough to be present.

Calm judgment, of course, indicates that in some ways the effect of such great athletic events is relatively ephemeral. I for one would make no extravagant claims about them. But long after the names of the winners have faded from memory and the records then made have been broken, there will remain in the minds of many thousands of men and women, old or growing old, a warming memory of an event which had, as I believe, an enduring human significance.

ROBERT G. MENZIES,

Mober Mougies

President of the Games.



THE RIGHT HONOURABLE R. G. MENZIES, C.H., Q.C., M.P., President of the Games.

#### THE TORCH MOVES UP TO ROME

An atmosphere of sportsmanship and goodwill, which seemed to lift the Olympic ideals to even greater heights than ever before, was manifest at the Melbourne Games. Whatever the cause, Australia in general and the City of Melbourne in particular were most grateful to all the visiting nations for the manner in which they supported the Melbourne Games, and for their demeanour both on and off the arenas.

The Australian Olympic Federation and the Organizing Committee had their own problems to solve, similar in many respects and more complicated in other ways than those which confront any city staging the Games. The task of organization was lightened and made much more effective by the generous donations of time, trouble, labour, and gifts from many industrial concerns and countless individuals. The Melbourne Games were a community effort in the fullest sense.

Housing for the teams was provided in an entirely new housing project which formed the Olympic Village. This proved itself as the home of the Olympic Spirit, and laid the foundations for such success as was achieved.

Accommodation was a difficult task. The Melbourne City Council's Civic Committee solved the problem of accommodation for visitors by enlisting the co-operation of many thousands of private citizens.

On behalf of Australia I extend to all our visitors from all over the world our grateful thanks for the honour they accorded us, for the pleasure they gave to us, and for the manner in which they assisted us in upholding all that is best and highest in the Olympic ideals.

Last, but not least, we pay high tribute to the members of the International Olympic Committee. Australia will continue to give them all possible support in their work for one of the greatest international movements of modern times.

To Rome we hand the Torch with the fervent hope that the flame burns ever more brightly, as the result of its visit to Melbourne and the Southern Hemisphere. Good luck for the 1960 Games.

W. S. KENT HUGHES,

Chairman of the Organizing Committee.

Wis. Ken Huyhes



THE HONOURABLE W. S. KENT HUGHES, M.V.O., O.B.E., M.C., E.D., M.P., Chairman of the Organizing Committee.

## XVI OLYMPIAD MELBOURNE 1956

## PATRON HER MAJESTY THE QUEEN

PRESIDENT OF THE GAMES
The Right Hon. R. G. Menzies, C.H., Q.C, M.P.

CHAIRMAN OF THE ORGANIZING COMMITTEE \*The Hon. W. S. Kent Hughes, M.V.O., O.B.E., M.C, E.D., M.P.

HONORARY SECRETARY \*Mr. E. S. Tanner, E.D., M.P.

#### MEMBERS OF THE ORGANIZING COMMITTEE

\* Denotes Executive Committee


	* Denotes Executive Committee	
*Mr. C. R. Aitken	*Mr. T. Forristal	Mr. W. B. Phillips
*Sir Harold Alderson, M.B.E.	Mr. P. J. Foster	*Mr. J. C. Pollack
*Hon. W. Barry	Mr. V. N. Gailey	*Mr. A. Priest
*Mr. J. R. Berkery	Mr. A. A. Gainsford	Mr. L. Righetti
Mr. R. Blythman	Mr. R. E. Garrard	Mr. A. T. Rose
*Hon. H. É. Bolte, M.P.	Mr. S. B. Grange	*The Rt. Hon. the Lord Mayor,
*Cr. W. Brens	*Mr. C. J. Gray	Sir Frank Selleck, M.C.
*Mr. E. Broad	Mr. E. Hayman	Mr. E. G. Stephenson
*Hon. A. A. Calwell, M.P.	Mr. S. N. Hiort	Mr. J. Stooke
Mr. N. W. Cairnes	*The Right Hon. H. Holt, M.P.	Hon. S. A. Storey, M.P.
Mr. J. R. Carey	*Mr. J. F. Howson	Miss S. Taggart
Mr. J. R. Carey Mr. R. N. Chenoweth	Mr. M. C. Keipert	*Mr. E. S. Tanner, E.D., M.P.
*Mr. N. D. Carlyon, O.B.E.	MII. J. E. LIIIIOII	Mr. T. Treacy
Miss D. Carter	*Mr. L. Luxton, O.B.E.	Mr. A. Tunstall
*Hon. G. L. Chandler, M.L.C.	Mr. H. K. Maxwell	*Mr. W. T. J. Uren
*Cr. the Hon. P. L. Coleman	Mr. J. P. Metcalfe *Mr. G. Moir	*Sir George Wales
Mr. H. Cormie	*Mr. G. Moir	*Mr. R. H. Wallman
Mr. L. B. Curnow	Mr. M. L. Moore	Mr. K. Watson
Mr. J. Dexter, M.C.	Mr. T. H. Morris	*Mr. H. R. Weir, O.B.E.
Mr. F. R. Druery	Mr. M. W. O'Donnell	Mr. T. J. Wigley
Alderman L. E. Duff	Mr. J. X. O'Driscoll, Q.C.	Mr. W. McB. Williams
Mr. J. S. W. Eve, M.B.E.	Dr. R. G. Orr	Mr. W. J. Young

#### CHIEF EXECUTIVE OFFICER

Lieutenant-General Sir William Bridgeford, K.B.E., C.B., M.C.

TECHNICAL DIRECTOR Mr. E. J. H. Holt, C.B.E.

ADMINISTRATIVE DIRECTOR Mr. P. W. Nette



THE RIGHT HONOURABLE THE LORD MAYOR OF MELBOURNE, SIR FRANK SELLECK, M.C.



EDGAR S. TANNER, E.D., M.P., Honorary Secretary, Organizing Committee for the XVI Olympiad and Honorary Secretary-Treasurer, Australian Olympic Federation



C. R. AITKEN



SIR HAROLD ALDERSON, M.B.E.



HON. W. BARRY



J. R. BERKERY



HON. H. E. BOLTE, M.P.



CR. W. BRENS



E. BROAD



HON. A. A. CALWELL, M.P.




N. D. CARLYON, O.B.E.



HON. G. L. CHANDLER, M.L.C.



HON. P. L. COLEMAN





SIR GEORGE WALES



R. H. WALLMAN



From left —E. J. H. HOLT, C.B.E., Technical Director; LIFUTENANT-GENERAL SIR WILLIAM BRIDGEFORD, K.B.E., C.B., M.C., Chief Executive Officer; P. W. NETTE, Administrative Director.



E. A. DOYLE, O.B.E.,
Director of Press and Publicity,
and Honorary Editor of the
Official Report.



BRIGADIER C. M. L. ELLIOTT, O.B.E., Director of Housing and Catering.



L. B. CURNOW, Deputy Technical Director.



P. P. MISKIN,
Deputy Director of Housing and Catering and Commandant, Olympic Village.

#### THE GAMES OF THE XVI OLYMPIAD

In 1956 the Olympic Games travelled for the first time south of the Equator carrying to the Southern Hemisphere the inspiration of their illustrious founder in the Modern Era, Baron de Coubertin. The Olympic ideal had faced a crisis more than once since its revival in 1896—from diffidence in high places at the beginning in Athens, from world-wide economic depression in Los Angeles in 1932 and from post-war restoration in London in 1948. Although occasionally world conditions had led to a temporary eclipse, the Olympic Flame had burned more brightly at each restoration.

The atmosphere of menace loomed again in 1956. The clouds of international tension rolled up and around, and finally burst into storm. The crisis in the Middle East involved many of the competing nations. East and west the shadow of the immediate future at the end of October and early November seemed to be hardening into the bleak and spectral outline of war. The nations were shocked into a collision of sympathies and antipathies that promised no end but calamity.

Curiously, Australia's very remoteness from the familiar arenas of international sport, which had been envisaged as Melbourne's severest handicap as host city, became in this extremity perhaps the saving grace of the Games. Many of the athletes, their officials, and supporters had already arrived. Others touched down in the midst of the tumult to find that the shattering events of the other hemisphere slipped into a new perspective, took on more realistic proportions as proximity faded into middle distance, middle distance into the horizon. They reached their destination to find world politics and massing war machines shrinking into mere paragraphs as Olympic weather forecasts, the prospects of athletes, the aspects of arenas, and problems of training, of teams and times, crowded them out of the headlines. Journalists were already pouring in from everywhere, and were surrounded by the Olympic courtesy, not merely as might have been expected of their hosts, but, by some subtle contagion, of the partisans of the embattled nations themselves, surrounded by the peaceful venues of sport. This news they transmitted to the four corners of the globe.

"The Truce of God", the miracle of the Games more than five hundred Olympiads ago, descended on the nations again. It remains for the historian who writes in future time to assess the part this Armistice of the Athletes played in stemming the tide of disaster at the very point of flood.

This was the climate at the birth of the Games of the XVI Olympiad in Melbourne. The Games, if never before, did indeed on this occasion make and, more significantly perhaps, unmake history.

World affairs did, of course, inevitably and indelibly leave their mark on the Games. Melbourne was very grateful to the Chancellor of the International Olympic Committee, Mr. Otto Mayer in Lausanne, for his strenuous and successful efforts to abate the storm of withdrawals from Europe. But the official programme was not able to list Spain, Holland, Egypt, People's Republic of China, and Switzerland.

#### XVI OLYMPIAD

Others, who found it impossible to fulfil their earlier optimistic hopes, were the Gold Coast, Lebanon, Guatemala, Iraq, Malta, and Panama.

So, confounding all portents, the Games on 22nd November opened in Melbourne, the capital of Victoria, smallest of the mainland States of the Australian Commonwealth. In more than one way, they broke new ground. Of this characteristic, the Torch Relay is typical. Revived in 1936 for the Berlin Games, the Torch Relay grew in the Olympiads to 1956 from the mere traverse of a few European frontiers by a small team of flamebearers, to a giant symbolic ritual progress through nine capital cities down 13,000 miles of sea and land across the world. The flame was borne by relays of athletes across the first 220 miles in Greece, then, transferred to miners' lamps and to aircraft, flown from Athens by way of Istanbul, Basra, Karachi, Calcutta, Bangkok, Singapore, and Djakarta to Darwin, a matter of 8,544 miles. Here it was lifted at Australia's northern portal by a Royal Australian Air Force jet bomber and set down at Cairns in Queensland, where the overland relay was taken up again, and the Torch passed from hand to hand by Australian athletes. The first was an Australian-born Greek, the second an Australian aboriginal. Hailed with civic and public receptions all along the 2,831 miles, the Torch sped southwards down the Australian continent by way of Brisbane, Sydney, and Canberra, through tropical, sub-tropical, and temperate zones, to Melbourne.



The flame's arrival in the hands of a young Melbourne runner, a white figure against the Australian summer green and gold and the riot of Olympic carnival colour, was the signal for a burst of ecstatic enthusiasm from over a hundred thousand people assembled in the Main Stadium, and set the tempo for the whole of this unforgettable symphony of sport.

The occasion was memorable for many reasons. The airlift of passengers to and from the Melbourne airport was unique in the history of Australian aviation. These were the first Olympic Games to be televised and, in fact, the Games played their part in introducing television into Australia, a virgin field. Among many outstanding feats of construction the Games were responsible for the erection of a Swimming Stadium demonstrating new principles in building design, which became the cynosure of international architectural interest.

The outlay on the Games in Melbourne is estimated at some £8,000,000. The Olympic ideal, however, does not reckon with profit and loss. They are less than nothing compared with the dividends in goodwill, not only in sport, not only for Melbourne or Australia, rich though this may be, but indestructibly in the hearts of men and women there and everywhere. This will



The dramatic moment: Ron Clarke, junior mile world record holder, carries the blazing torch around the Main Stadium.

go on. With its little more than a century of settlement since it emerged as "the place for a Village" of its homespun pioneers, Melbourne had perhaps more to gain than any other Olympic city from this unique opportunity and experience.

As an instrument of destiny in the transfer of the Olympic arena beyond the disputed frontiers of the world of old doubts and new dissensions, and of presenting the Games in all the panoply of their long past, but with a rich promise for the future, in a moment when their very hope of endurance might have been challenged, Melbourne may have unwittingly, but with no less cause for pride, achieved something more. For one other aspect of the Olympic Games in Melbourne set them apart from those of any other host city of any other Olympiad—their close. For some time before the Games the Organizing Committee had been seeking some means of lifting the Closing Ceremony from what seemed to be an anti-climax as compared with the grandeur of the Opening Ceremony. A second march by the teams had been suggested but had been ruled out as many athletes would have returned home before the final day.

For the Opening Ceremony the athletes had entered the arena as teams. Greece, as birthplace of the Olympic ideal, headed the parade in the established tradition; Australia, the nation of the host city, took up the rear. Cheered with impartial good nature, whatever their

flag, former foes and present friends, foes or friends of other friends or foes, the young men and women of the world marched to martial music to do honour to the land of their birth in the lists of sport. Matching the courtesy of the crowd, the athletes saluted in the characteristic gesture of their respective countries the representative of the Royal House of the host nation. As victory succeeded victory throughout the Games, in all more than 100,000 men, women, and children, bare-headed and erect, daily honoured the National Anthems of the victors, again with impartial regard to the insignia of ancient thrones or newborn republics, to every nation according to its share in the sunlight.

Then the climax, with its stunning impact on the imagination of the people, a prophetic image of a new future for mankind—the athletes of the world not now sharply divided, nation by nation, but in this Closing Ceremony of comradeship, marching as one in a hotchpotch of sheer humanity, pouring from the field to an Australian folk song and a Scottish air of goodbye and goodwill. It was a chaos of friends impacted into a mass, a fiesta of friendship, the finale of a symphony in trumpet notes of joy in life with undertones of scarce-imagined possibilities for the race of man. What could this mean if not the Olympic Armistice, the "Truce of God" ending in an expression of universal goodwill, there for the asking and surely never likely to perish from the earth while these men and women should be there to uphold it?

A wave of emotion swept over the crowd, the Olympic Flame was engulfed in it and died; the Olympic flag went out in tears, not cheers, and a great silence. This, more than any remembered laurel of the Games, was something no-one had ever experienced before—not anywhere in the world, not anywhere in time.

Clearly, as the crowds instinctively recognized, this finale had not been in the libretto. How accurate was their intuition. It was as late as the Wednesday of the final week that the Chairman received a letter, the writer of which identified himself as a Chinese boy "just turned seventeen".

"Mr. Hughes", he wrote, "I believe it has been suggested that a march should be put on during the Closing Ceremony, and you said it couldn't be done. I think it can be done." The march he had in mind, he said, was different from the one during the Opening Ceremony. "During the march there will be only one Nation", he continued. "War, politics, and nationality will be all forgotten. What more could anybody want, if the whole world could be made as one Nation? Well, you can do it in a small way. This is how I think . . . No team is to keep together and there should be no more than two team-mates together. They must be spread out evenly . . . I'm certain everybody, even yourself, would agree this would be a great occasion . . . no-one would forget. The important thing in the Olympic Games is not to win, but to take part."\*

The idea caught the imagination of the Hon. W. S. Kent Hughes but it was not until lunch-time on Friday, the day before the Closing, that others who had to be consulted had approved and the President of the International Olympic Committee endorsed the innovation. Time was so short that a public announcement was deemed inadvisable and instructions were issued to cancel the parade if the athletes who mustered proved fewer than 400.

The spectators were thus taken completely by surprise.

<sup>\*</sup> The writer of the letter was later identified as John Ian Wing, an Australian-born Chinese, a carpenter's apprentice by trade.



The athletes at attention watch the Olympic Flame spring into life to herald the opening of the Games.

The climax to sixteen days of comradeship. As a single entity the athletes of the world march as a gesture of international friendship.





The happy scenes on Closing Day.



So much for the factors which highlighted the Olympic Games in Melbourne as an historic and heroic occasion.

The winning of them for Melbourne made a story cast in the same mould. The strongest argument in favour of Melbourne's selection had been the record of Australian sportsmen and women and their unbroken record of participation in the Games of every Olympiad in the Modern Era, an honour shared with only Great Britain and Northern Ireland, Greece, and U.S.A. Many Australians, leaders in State and Sport, were to carry the idea to fruition.

At a meeting convened to re-establish the Victorian Olympic Council, it was resolved on the motion of Mr. C. R. Aitken that "We apply for the Games". The motion was carried unanimously. On 1st July, 1946, together with the President, Mr. W. T. J. Uren, Mr. Tanner, who was the Honorary Secretary of the Council, and the driving force in the campaign for Melbourne, transmitted the request to the Australian Olympic Federation and the International Olympic Committee. The reply from Mr. J. Sigfrid Edstrom, then Acting President of the International Olympic Committee, explained that the Games were never given to a country but to a city, and asked that the city be named, and Mr. Tanner replied, "Melbourne".

Sir Frank Beaurepaire, an Olympic veteran and a former Lord Mayor of Melbourne, was requested to assist. Mr. Uren resigned as President of the Victorian Olympic Council, in favour of Sir Frank Beaurepaire and was appointed to the newly-created office of Chairman. The Lord Mayor of Melbourne, Sir Raymond Connelly, and Sir Frank Beaurepaire enlisted the support of heads of State (His Excellency the Governor, Sir Winston Dugan, and the Premier, the Honourable T. T. Hollway). They also enlisted the aid of Sir Keith Murdoch and Mr. E. A. Doyle, two Melbourne newspaper executives in a campaign to secure the selection of Melbourne as host city of the 1956 Games.

Two panels, working in association with the Australian Olympic Federation and the Victorian Olympic Council, were set up—a publications sub-committee of the Lord Mayor's Invitation and Executive Committee of which Mr. Doyle was Chairman, and a financial sub-committee under Sir Frank Beaurepaire. The invitation was sent by cable and received by the International Olympic Committee at its meeting at St. Moritz on 23rd January, 1948. The message, over Sir Raymond Connelly's signature, impressed on the Committee that finance for the organization and conduct of the Games had been assured by the City of Melbourne and the State of Victoria.

The Invitation and Executive Committee for the Olympic Games, headed by the Governor and representing all sections of the community, was sponsored. Business men donated £100 each to provide £12,000 to finance the publication of a series of illustrated books which carried and supported the invitation in French and English. The Victorian Government supported these with a film which was shown in Rome when the application was considered by the Committee in 1949. The original de luxe invitation book, limited to 500 copies and circulated among heads of State and members of the International Olympic Committee and national sporting bodies, had already become a collectors' piece in Europe. This white suede-bound volume bearing in enamel the Coat of Arms of the City of Melbourne, was distributed before the 1948 Games in London.

Among the visitors to London for the Games were Sir Frank Beaurepaire, Sir Raymond Connelly, Sir Harold Luxton (one of the representatives in Australia of the International Olympic Committee), and Mr. Tanner, none of whom lost any opportunity to emphasize Melbourne's

qualifications. An Australian delegation comprising Sir James Disney (who succeeded Sir Raymond Connelly as Lord Mayor), Sir Frank Beaurepaire, and Mr. Harold Alderson, was joined by the Victorian Agent-General in the United Kingdom (Sir Norman Martin) at Rome in 1949 when the International Olympic Committee considered the invitation. The Prime Minister (the Right Honourable J. B. Chifley) had by now joined in the invitation—his assurance of financial support was later endorsed by his successor, the Right Honourable R. G. Menzies.

The delegates addressed the Committee in turn and the Games were accorded to Melbourne by a majority of one vote over Buenos Aires in the forty-one votes cast, with Los Angeles and Detroit the nearest next contenders.


The Australian Olympic Federation, having been notified by the International Olympic Committee that the Games were entrusted to its keeping, appointed a Provisional Organizing Committee consisting of—the Lord Mayor of Melbourne, Sir Harold Luxton (Member, International Olympic Committee), Mr. H. R. Weir (Member, International Olympic Committee), Mr. Harry Alderson (Chairman of the Australian Olympic Federation), Sir Frank Beaurepaire (President of the Victorian Olympic Council), Mr. E. S. Tanner (Honorary Secretary-Treasurer of the Australian Olympic Federation), Messrs. R. H. Wallman and C. R. Aitken (members of the Executive of the Australian Olympic Federation), Mr. W. T. J. Uren (Chairman, Victorian Olympic Council), a Representative of each of the Commonwealth and State Governments, the Hon. G. L. Chandler representing the Municipal Association, and Sir George Wales, a member of the Melbourne Invitation Committee.

The rest of the story, with a slight exception, is one of little more than local interest. The exception lay in the difficulty encountered in the restrictions which the Commonwealth Quarantine Regulations placed on the entry of horses into Australia. This was solved by the International Olympic Committee agreeing to substitute Stockholm for Melbourne as the venue for the equestrian events.

The venues, including elaborate constructional projects were ready, some ahead of time, some to the day. The Olympic Village, a remarkable feat of housing in which the State Housing Commission co-operated, was ready waiting for the teams. The city, its hotels and department stores on the one hand, its homes and private hospitality on the other, its transport system geared to unprecedented demands, its theatres, its banks, its parks and gardens at all points prepared and anxious to please, awaited the nations of the world.

The very weather, the sun and the shade of the Yarra-river side, the noon day warmth and the sea breeze of early evening, stood disciplined like the athletes, all its mettle and its magic stored for this procession of sixteen days of unsullied splendour.

All the rumblings of distant wars, all the clash and clamour of world-away systems and schemes faded, forgotten like a scare in the night, before the splendour of this daybreak of an Olympiad.



The Host City awaits


#### ORGANIZATION AND ADMINISTRATION

The provisional Organizing Committee set up by the Australian Olympic Federation held its first meeting in November, 1949, when Sir Frank Beaurepaire was elected chairman. Its main responsibilities at that stage were the investigation and ultimate choice of venues and arrangements with Governments and the Melbourne City Council for finance for construction of and additions to venues and for the Village, together with financial guarantees to provide for promotion and organization of the Games.

On 17th September, 1951, the Organizing Committee was registered as a limited liability company, and some eight months later opened its first official headquarters. There were 66 members of the committee.

#### The Executive Committee

Authority was vested in an Executive Committee of 27 members under the chairmanship of the Hon. W. S. Kent Hughes. The Executive was entitled to delegate its powers to sub-committees of persons (whether members of the Organizing Committee or not) in order to control and expedite the organization of the Games in its various phases.



The final meeting before the Games of the Executive Committee, in the Reception Room of the Melbourne Town Hall. From left—Sir George Wales, J. R. Berkery, M. W. O'Donnell, R. H. Wallman, N. D. Carlyon, G. Moir, E. Broad, C. R. Aitken, E. A. Doyle, Hon. A. A. Calwell, L. B. Curnow (rep. E. J. H. Holt), Sir William Bridgeford, Hon. W. S. Kent Hughes, E. S. Tanner, L. Luxton, Sir Frank Selleck, P. W. Nette, Hon. G. L. Chandler, J. C. Pollack, C. J. Gray, W. T. J. Uren, Sir Harold Alderson, A. Priest, Hon. W. Barry.

#### Patron

Her Majesty the Queen graciously consented to give Her Royal Patronage to the Games. At the Opening Ceremony on 22nd November, she was represented by His Royal Highness the Duke of Edinburgh.

#### President of the Games

The Prime Minister of the Commonwealth of Australia, The Right Honorable R. G. Menzies, President of the Australian Olympic Federation, accepted appointment as President of the Games.

#### Date of the Games

Thursday, 22nd November, 1956, was fixed for the Opening Ceremony of the Games which were to be completed by Saturday, 8th December. No sports were conducted on either of the Sundays during the period.

#### **Sub-Committees**

The Executive Committee created sub-committees as follows: Finance and General Purposes, Construction, Technical, Housing and Catering, Communications and Broadcasting, Transport, Medical, Press and Publicity, and Fine Arts; and, after the Games, the Winding-up Committee to finalize the affairs of the Organizing Committee.

#### Delegation to Helsinki Games

The Organizing Committee accredited to the Helsinki 1952 Games Committee some 23 observers who were given every opportunity and assistance to inspect and study the organization of those Games. These observers covered every sport together with administration, housing and catering, transport, communications and other phases of organization and reported in detail to this Committee. Their work was most useful in the organization of the 1956 Games and the Committee desires to express its thanks and appreciation to the organizers and staff of the Helsinki Committee for the assistance and information so freely given to our observers.

#### Finance and General Purposes Committee

This sub-committee of seven members was formed in mid-1953 to handle urgent matters arising between meetings of the full Executive. Its members were :—

The Hon. W. S. Kent Hughes, M.V.O., O.B.E., M.C., E.D., M.P., Chairman

Mr. R. J. Burman Mr. M. W. O'Donnell

Cr. the Hon. P. L. Coleman Mr. E. S. Tanner, E.D., M.P.


Mr. T. Forristal Mr. W. T. J. Uren

Mr. L. Luxton, O.B.E.

This sub-committee became the controlling sub-committee responsible for financial arrangements and all matters not specifically delegated to other expert sub-committees formed to deal with particular aspects of the Games. It met approximately every two weeks—more frequently as the time of the Games approached.

The three Executive Officers—Sir William Bridgeford and Messrs. P. W. Nette and E. J. H. Holt—were required to be in attendance at all meetings of this sub-committee.

3 33



From left (back) T. Forristal, W. T. J. Uren, Hon. P. L. Coleman, M. W. O'Donnell, R. J. Burman (front) L. Luxton, Hon. W. S. Kent Hughes, E. S. Tanner.

In May, 1955, the three Executive Officers were appointed a Board of Management in order to expedite day-to-day organization and, subject to report to the Finance and General Purposes Committee, power was delegated to the Board to act in all matters requiring immediate decision for the proper conduct of the Games.

#### **Staff**

The Committee opened its office in June, 1952. Growth of administration staff over the vears was as follows:—

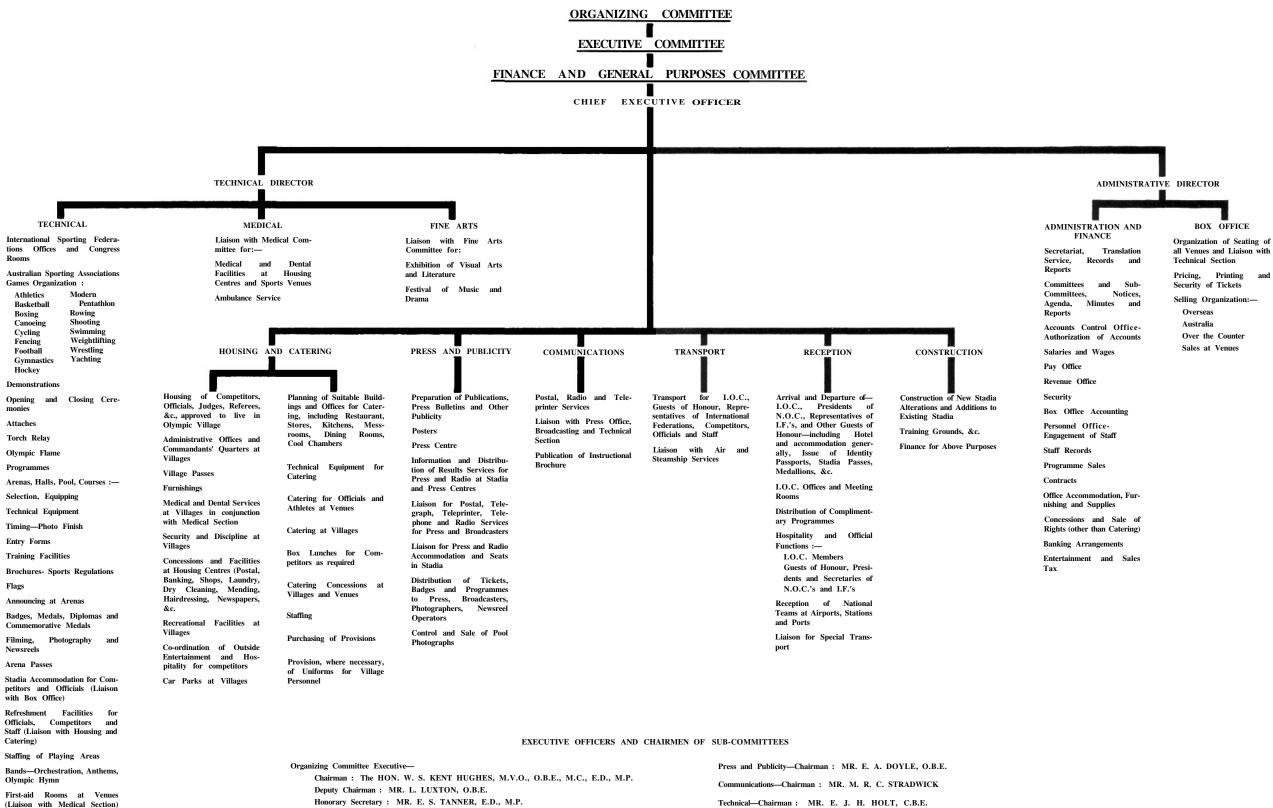
			Male	Female	Total
30th June, 1952		 	. 1		1
31st December, 1952		 	. 1	1	2
31st December, 1953		 	. 6	2	8
31st December, 1954		 	. 9	10	19
30th June, 1955		 	. 18	16	34
31st December, 1955		 	. 24	24	48
30th June, 1956		 	. 34	42	76
31st October, 1956		 	. 72	65	137
Maximum during period of Gar	mes	 	169	99	268

For a short period prior to and during the Games additional staff, mostly males, up to a maximum of 506, were employed as interpreters, ticket sellers and gate-keepers, transport officers, watchmen and the like.

The run-down of staff was rapid. On 31st January, 1957—7 weeks after the Games, 37 members comprised the staff. This was reduced to 12, two months later.

The staff position for the Village is shown under "Catering".

## ORGANIZATIONAL CHART XVI OLYMPIAD MELBOURNE, 1956



Chief Executive Officer-LIEUTENANT-GENERAL SIR WILLIAM BRIDGEFORD, C.B., C.B.E., M.C. Technical Director: MR. E. J. H. HOLT, C.B.E.

Administrative Director MR. P. W. NETTE

Armed Services, Police and

operation

Organizations

Finance and General Purnoses—Chairman: The HON, W. S. KENT HUGHES

Construction-Chairman: CR. the HON. P. L. COLEMAN Housing and Catering—Chairman : MR. N. D. CARLYON, O.B.E. Transport—Chairman: MR. F. P. MOUNTJOY, M.C. Recention—Chairman: MR. L. LUXTON, O.R.E. Medical-Chairman: DR. H. G. FURNELL, C.B.E., D.S.O., E.D.

Chairman (Visual Arts and Literature): PROFESSOR G. W. PATON Chairman (Music and Drama): PROFESSOR SIR BERNARD HEINZE

# FINANCE

Early in 1952 the Governments of the Commonwealth and State of Victoria agreed to guarantee the Organizing Committee up to a total of £200,000 to cover a possible deficit in funds for promoting and organizing the Games. Although, at the time of writing, the accounts have not been finalized, it would appear that the deficit on promotional account will be of the order of £300,000. Since the Games, the two Governments have agreed to underwrite the whole of the deficit on promotional account.

In February, 1957, the Winding-up Committee consisting of Mr. T. Forristal for the State Government, Mr. M. W. O'Donnell for the Commonwealth Treasury, and Mr. Edgar S. Tanner, representing the Australian Olympic Federation, was created to wind-up the organization.

On the basis of expenditure and revenue to date plus estimates of probable accounts yet to be paid and revenues yet to be received, the figures, rounded off to the nearest thousand pounds, are as follows:—

Estimated Expenditure.		£	Receipts.	£
Salaries and wages		290,000	Net ticket sales	1,170,000
Office expenses, telephones, light and po	ower,		Programmes	36,000
cleaning, rent, &c		77,000	Films, licences, concessions and rights	77,000
Fees, insurance, interest		15,000	Interest on deposits	12,000
Travelling expenses · · · ·		55,000	Competitors and officials — accommodation	
Hospitality and accommodation		26,000	charges	397,000
Printing, plans and publicity		109,000	Village Canteen	68,000
Commissions—box office		7,000	e	
Filming		50,000	Total	1,760,000
Competitions and demonstrations		76,000		
Rent of Stadia		91,000	Estimated deficit	300,000
Cleaning of venues and miscellaneous		27,000		
Construction works at Stadia. &c		132,000		
Equipment—technical, film and office		90,000		
Australian teams and officials, grants to sport	ting			
associations		88,000		
Transport, cartage and freight		87,000		
Village—Housing, catering and canteen of	costs	840,000		
Total	• •	2,060,000		

Technical sports equipment was given to the Australian Olympic Federation for distribution to the amateur sporting associations. The proceeds of sale of other equipment, furniture, &c., have been credited to the items of expenditure covering such purchases.



Winding-up the Games Organization. From left — M. W. O'Donnell, T. Forristall (Chairman), E. S. Tanner.



# THE OLYMPIC GAMES MELBOURNE, AUSTRALIA, 1956

In accordance with the instructions given by the International Olympic Committee, the Organising Committee of the Olympic Games of 1956 has the honour to invite you to take part in the competitions and celebrations which will take place at Melbourne from 22nd November to 8th December

1 October, 1954 Chairman of the Organising Committee

XVITH OLYMPIAD

MELBOURNE, AUSTRALIA, 1956

# INVITATIONS TO THE GAMES

Invitations to compete in the Games were sent to 91 member nations of the International Olympic Committee. These were printed in English only.

The following nations accepted:-

Afghanistan Gold Coast Nigeria Argentine Great Britain and Northern North Borneo\* Australia Ireland Norway Pakistan Austria Greece Bahamas Guatemala Panama Belgium Holland Peru Bermuda Hong Kong Philippines Brazil Hungary Poland British Guiana Iceland Portugal Puerto Rico Bulgaria India Burma Indonesia Rumania Canada Iraq Saar Ceylon Iran Singapore South Africa Chile Ireland China—Republic of Israel Spain China—People's Republic of Italy Sweden Colombia Switzerland Jamaica Cuba Thailand Japan Kenya\* Czechoslovakia Trinidad Denmark Korea Turkey Uganda\* Lebanon Egypt Ethiopia\* Liberia\* U.S.A. Luxembourg U.S.S.R. Fiji\* Finland Malaya\* Uruguay Venezuela Viet-Nam France Malta Germany—East Germany—West Mexico New Zealand Yugoslavia

Of the nations mentioned above, the following subsequently withdrew:—

China—People's Republic Holland Panama
Egypt Iraq Spain
Gold Coast Lebanon Switzerland
Guatemala Malta

The Olympic Committee of East Germany was recognized by the I.O.C. on the condition that Germany sent one united team, which was done. Just prior to the Games, the Saar Olympic Committee which had accepted the invitation, was dissolved, and Saar athletes were included in the combined German team.

The following nations declined the invitation:—

Barbados Dominican Republic Monaco
Bolivia Dutch West Indies Paraguay
Cambodia El Salvador Syria
Costa Rica Liechtenstein

Ultimately 67 nations participated.

<sup>\*</sup> Participating for the first time.

# PROVISION OF SPORTING ARENAS

After the Games were allotted to Melbourne the Organizing Committee had to make decisions as to arenas to be used for each sport. There existed in Melbourne the following arenas, all of which required additional competitor accommodation:—

Arena.	Sport.	Other Major Work Required.				
Main Stadium (Melbourne Cricket Ground)	Athletics Hockey Football (Soccer) Demonstrations	Levelling to Olympic standards				
Exhibition Building	Weightlifting Wrestling	Temporary seating for spectators				
West Melbourne Stadium	Boxing	Nil				
St. Kilda Town Hall	Fencing	Nil				
Williamstown	Shooting	Shooting stations, Silhouette and Running Deer Targets				
Oaklands Hunt Club	Modern Pentathlon Riding	Nil				
Port Phillip Bay	Yachting	Nil				

Ample grounds were available for hockey and football preliminaries, and several likely water courses were available for choice for rowing and canoeing.

Adequate arenas were not available for cycling, swimming and diving, gymnastics, basketball, and clay pigeon shooting. Major decisions had to be made to provide the necessary facilities for these sports.

Various advisory bodies examined the existing stadia, halls and sites, including sites for the Village, and steps were taken to decide on those to be used for the Games. In the meantime the Commonwealth Government had agreed to provide 50 per cent., and the State Government and the Melbourne City Council, 25 per cent. each, of the essential finance, ultimately up to a limit of £2,400,000, for such construction. The Commonwealth Government had also agreed to provide £2,000,000 to the Victorian Government as an interest free advance until after the Games for the construction of houses to form the Heidelberg Village to accommodate competitors and officials.

#### **CONSTRUCTION SUB-COMMITTEE**

In June, 1953, a Construction Sub-Committee was formed and given the responsibility of building such new stadia as were needed and to alter or add to existing venues to make them conform to Olympic requirements. This sub-committee was made responsible to the financing authorities for allocation of funds to capital works.

# The membership was :-

# Cr. The Hon. P. L. Coleman: Chairman.

Mr. H. E. Bartlett	Mr. T. Forristal	Mr. M. W. O'Donnell
Mr. V. J. Bradley	Mr. L. T. Frazer	Mr. J. Owens
Mr. R. Cameron	Mr. F. L. Hicks	Mr. C. F. Raven
Mr. A. E. Chadwick	Mr. F. N. Jessup	Cr. R. H. Solly
Mr. R. Cole	Mr. K. G. Luke, C.M.G.	Mr. A. T. Williams
Cr. B. Evans	Mr. C. J. McDougall	
Mr. J. Firth	Cr. M. A. Nathan	

# Ex Officio:

Sir William Bridgeford, Chief Executive Officer; Mr. P. W. Nette, Administrative Director; Mr. E. J. H. Holt, Technical Director.

## CONSTRUCTION EXPENDITURE

The fund of £2,400,000 provided by the Commonwealth and State Governments and the Melbourne City Council for capital works was expended as follows:—

	£
Olympic Park—Swimming and Diving Pools, Velodrome, Athletic, Football	
and Hockey Grounds, Engineering and other works	1,255,000
Main Stadium—Melbourne Cricket Ground—Reconstruction of arena,	
additional accommodation for competitors, studioettes, &c	251,000
Grant to Melbourne Cricket Club towards cost of new stand	100,000
Works at miscellaneous stadia and venues	115,000
Various additional training tracks · · · · · · · · · · · · · · · · · · ·	66,000
Temporary structures, e.g., dining-rooms, kitchens and halls, landscaping,	
lawns, &c., at Heidelberg Village	574,000
Other miscellaneous expenditure	39,000
Total	2,400,000

Standing. From left
V. J. Bradley,
R. Cameron,
K. J. Luke,
C. J. McDougall,
M. W. O'Donnell,
M. A. Nathan,
J. Firth,
L. T. Frazer,
C. F. Raven,
F. L. Hicks.

Sitting. From left:
T. Forristal,
R. H. Solly,
P. L. Coleman,

B. Evans, A. E. Chadwick.



#### **ARENAS**

The following is a brief description of each venue and the work undertaken :-

#### Main Stadium

The Stadium has been the principal sporting arena of the city for many years. It is used for cricket in the summer and Australian rules football in the winter. The ground had a fall of about 8 feet from the north to south. As the international athletic requirements permitted a maximum variation from level only of 1 in 1,000 in length and 1 in 100 in width, this involved complete regrading of the arena. During regrading, the 400 metre track of seven lanes was laid down. The top surfacing of the track was completed immediately prior to the Games. This track was removed afterwards so that the ground could be made suitable again for cricket and football.

The spectator stands had been built in several sections over many years. The Melbourne Cricket Club, controllers of the ground, decided to dismantle the oldest stand and replace it with a three-tiered concrete stand with a capacity of 40,000 spectators. This raised the total accommodation to 104,000.

The Stadium was situated about one mile from the centre of the city, in parkland with ample car parking facilities and good access by railways and roads from all directions.







Olympic Park showing its parkland setting adjoining the Yarra River. Also its proximity to the city. The arenas are—(S) Swimming, (F) Football, (H) Hockey, and (C) Cycling. (T) is Transport Park.

#### Olympic Park

This is a State-owned area of 22½ acres of parkland, approximately a mile from the centre of the city and within 400 yards of the Main Stadium, and had been used for sport generally, but with few amenities. It was decided to re-develop the entire area, and plans were prepared for four arenas, Swimming (with separate Diving Pool), Cycling, Hockey, and Athletics, the grassed area within the athletic track to be used for the preliminary football matches and the track itself for training purposes.

The design for the Swimming and Diving Stadium was opened to competition, the successful architects being Messrs. Borland, McIntyre and Murphy, Melbourne architects, who had combined as a team to produce a design which was to attract attention and cause favourable comment throughout Australia and from many parts of the world. Swimming and diving pools

were entirely enclosed and the building had a seating capacity of about 6,000. The demand for seating was such that the Committee could have used a much bigger building had it been available, but cost of construction was the limiting factor.

The Athletic and Football ground held 37,000 on the terraces with 3,000 seated in the stand.

The Velodrome was built around a 333½ metre cycling track. A permanent stand provided seating for 4,400 people, whilst a temporary stand provided an additional 3,500 seats.

The Hockey field had a small stand to seat 1,048 people and banked earth terraces to accommodate about 20,000 people standing.

Olympic Park as a central and fully-equipped sporting area proved an unqualified success and provides a continuing asset for the future.

#### Lake Wendouree (Ballarat)

The Committee decided on Lake Wendouree at Ballarat, one of the main provincial cities of Victoria, 77 miles north-west of Melbourne, as the venue for rowing and canoeing. The lake complied with all the requirements such as still water and a straight course, whilst weed growth along the course gave some protection against strong winds, although for part of one day racing was postponed.

A rowing course 2,000 metres long by 75 metres wide was marked out from opposite shores. Both ends of the course were deepened to give a consistent depth, and the shores were excavated to provide starting and finishing bays. The 500 and 1,000 metres canoeing events were held on the rowing course and for the 10,000 metres event a parallel course was laid which, rounded off at each end, gave a lap of approximately 5,000 metres.

Three Rowing Clubs have their headquarters on the lake and their boat sheds were available for storing competitors crafts. Because one boathouse had been destroyed by fire and had not been wholly rebuilt, it was necessary to provide some temporary shed accommodation, particularly for canoes.

The facilities at the finishing line had to be wholly constructed including jetties, judges' boxes and spectator stands for 2,300. The banks of the lake near the finish provided standing accommodation for about 12,000 people.

#### West Melbourne Stadium

The original Boxing Stadium was completely destroyed by fire some 20 months prior to the Games. However, the owners made plans to replace it in time for the Games with a new building, designed not only for boxing, but having a level floor that could be cleared for use in other sports. The new Stadium had a portable ring and also portable ringside seats; the removal of these gave an open area of sufficient size for the gymnastic competitions. This sport was then transferred from an older hall in which it had been intended to conduct gymnastics. The use of the one venue for both boxing and gymnastics required extensive additions to the dressing room accommodation. These additions were undertaken by the Organizing Committee. Seating accommodation for boxing was approximately 7,000, reduced to 5,000 for gymnastics.



West Melbourne Stadium showing portable boxing ring, and telescopic ring lights. The ringside area was cleared for gymnastics.

## **Exhibition Building**

This was an old, very extensive building, having a central aisle and two cross aisles. The platforms for weightlifting and wrestling were constructed under the dome at the intersection of the aisles. Temporary stands on steel scaffolding to seat approximately 3,000 people were erected on three aisles with the fourth (short) aisle reserved for officials and competitors. Separate temporary cubicles were also constructed for competitors and officials.

Basketball was to have been held in the same hall as gymnastics but, when that was transferred to the West Melbourne Stadium, other accommodation was sought for basketball. Although time was getting short, arrangements were made with the Trustees of the Exhibition Building (a Public Trust) to erect a new hall for basketball. A substantial part of the cost of the new building was met by the Organizing Committee and a most suitable venue for basketball was quickly constructed, with spectator seating accommodation for 3,500 on temporary stands.



St. Kilda Town Hall.





The Exhibition Building during wrestling competitions.

The fencing events of the modern pentathlon were held in the rooms on the upper story (balcony) of the main building, additional lighting only having to be provided. There was only standing accommodation for spectators for this one day event.

#### St. Kilda Town Hall

Melbourne contains 31 municipalities, the majority of which have a Town Hall. In addition to housing the offices of the Civic Administrations these also contain halls for public entertainment. St. Kilda, four miles from Melbourne on the southern side, has a Town Hall with two fine adjoining ballrooms, which were chosen for the twelve days fencing competition. Eight pistes were laid down and temporary dressing and bathing accommodation was installed, along with special lighting. The permanent facilities were also used to the full. Seating accommodation for 820 was provided in one small stand and with chairs on the floor alongside the pistes.

#### Williamstown

The Williamstown rifle range, 7 miles from Melbourne and 15 from the Village, was the obvious choice for the shooting competitions, except clay pigeon shooting. The Commonwealth military authorities readily consented to the use of the range for the period necessary for practice and for the competitions, but considerable construction work including earthworks was necessary, as the firing platform had to be adjusted to metric distances.

The rifle range comprised 80 targets, the frames for which were found to be in poor order, and eventually new frames were substituted. The ranges for the rapid fire pistol (silhouette target), the slow fire pistol and the small bore rifle (combined) and the running deer had to be constructed, the existing mounds being used for protective background. No special provision was made for spectators.

Basketball Stadium.





Williamstown Ranges, with Port Phillip Bay in the background.

# Laverton (Royal Australian Air Force Station)

The Royal Australian Air Force Command agreed to the construction of a range on the command grounds at Laverton, so that the clay pigeon shooting contests would be held under the best possible conditions, i.e., an open space of level ground, with good light and a clear background. A completely new range was constructed, consisting of a trench wherein to install 20 target machines, a raised firing platform and the target control hut with all the necessary electrical contacts.

# Port Phillip Bay

No better choice could have been made for the yachting events than Port Phillip Bay. The bay, for all practical purposes, almost an inland sea covering 725 square miles, with a narrow outlet to the ocean through the Heads, is the centre for the major yachting events throughout the State of Victoria, and is excellently equipped with yachting club houses and

laying-up berths. The Victorian Yachting Association and its affiliated clubs unsparingly made available facilities to the Organizing Committee, together with the use of their club houses. Three courses were selected for the racing at the northern end of the bay.

#### **Modern Pentathlon**

The modern pentathlon competition required facilities for the five sports: riding, fencing, pistol shooting, swimming and cross-country running. Only two of these, shooting and swimming, could use the facilities already provided for the main competitions. A course for the riding was selected over good hunting country at Oaklands Hunt Club, Broadmeadows, about 12 miles north of Melbourne and 10 miles from the Village. The Hunt Club, one of the leading clubs of Melbourne, provided the majority of necessary facilities, but additional dressing accommodation for competitors and stalls for the horses had to be provided. The 25 obstacles for the course also had to be constructed. No special provision for spectators was made other than roped enclosures in the start and finish areas, which as the course was roughly circular adjoined each other, otherwise spectators could walk over the course as they wished. The grounds and facilities at Oaklands were also used for the cross-country running. The fencing for this event was held in the Exhibition Building as already described.

# Cycling Road Race

An undulating course was selected at Broadmeadows for the cycling road race. At one point it almost adjoined the riding course. It was over bitumen roads with, in some places, loose gravel edges, but the entire course was repaired and resurfaced where necessary immediately before the race. There were no existing facilities at Broadmeadows and temporary stands, competitor amenities and ancillary offices had to be constructed.



Royal St. Kilda Yacht Club. Headquarters for yachting.



## TECHNICAL

#### TECHNICAL SUB-COMMITTEE

#### Mr. E. J. H. Holt, C.B.E., Chairman

- Mr. F. C. Bott (South Australian Revolver and Pistol Association)
- Mr. N. W. Cairnes (Australian Amateur Rowing Council)
- Mr. J. Carter (Amateur Basketball Union of Australia)
- Mr. R. S. Chenoweth (Australian Canoe Federation)
- Mr. C. A. Collier (Amateur Cyclists' Association of Australia)
- Air Commodore D. A. Creal, O.B.E. (Royal Australian Air Force)
- Mr. L. B. Curnow (Amateur Athletic Union of Australia)
- Alderman L. E. Duff (Amateur Boxing Union of Australia)
- Mr. R. G. Garrard (Australian Amateur Wrestling Union)
- Mr. F. H. Levy (Australian Hockey Association)
- Mr. T. H. Morris (Australian Amateur Gymnastic Union)
- Mr. J. X. O'Driscoll (Amateur Modern Pentathlon Union of Australia)
- Mr. W. Berge Phillips (Amateur Swimming Union of Australia)
- Mr. J. C. Pollack (Australian Amateur Fencing Federation)
- Mr. L. Righetti (Australian Council of State Rifle Associations)
- Mr. A. T. Rose (Australian Yachting Federation)
- Mr. E. S. Tanner, E.D., M.P. (Australian Olympic Federation)
- Mr. W. R. Thomas (Australian Soccer Football Association Ltd.)
- Captain J. A. Walsh, O.B.E. (Royal Australian Navy)
- Mr. T. J. Wigley (Australian Amateur Weightlifters' Federation)
- Major J. W. Willis, M.B.E. (Australian Military Forces)

The Technical Department in addition to its own direct responsibilities in the organization and staging of the Games, was associated also with many of the features and works related to other departments. Its responsibilities were :—

#### Venues:-

Provision of proper facilities at all competition venues Arrangement of Training Centres, with necessary facilities

#### Publications:—

Publication and distribution of sports handbooks containing General Rules of the International Olympic Committee and the Sports Regulations

Circulars

Printing and distribution of entry forms and booklet of directions

Score-cards and score-sheets


Preparation and printing of sports programmes

#### Equipment:—

Sports equipment for competition and training

Flags

Numbers



From left: (standing)—F. H. Levy, M. A. H. Marsden, J. C. Pollack, L. Righetti, E. Lake. (sitting)—A. T. Rose, J. X. O'Driscoll, J. Carter, L. B. Curnow, E. J. H. Holt, E. S. Tanner, R. S. Chenoweth, C. A. Collier, R. G. Garrard.

#### Promotions :-

Sports and demonstrations promotions; daily events Co-operation with the International Sporting Federations Judges and Sports Officials Staffs for competition requirements Provision of facilities for Congresses

#### Services :—

Photo-finish and timing
Scoreboard conversion
Results service
Communications
Public address arrangements
Photography inside the playing areas
Accommodation for competitors and officials at stadia
Interpreters

#### Liaison:—

Appointment of Attaches

Provision of medical and first-aid facilities at competition arenas and training centres

Arrangements with Housing and Catering Division for refreshment facilities for competitors, officials, and staff at venues

Co-operation of other Organizations:—

Defence Services

Police

Youth Organization

Relay:—

Torch Relay and Olympic Flame organization

Ceremonial and Awards:-

Olympic Hymn and National Anthems

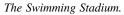
Opening and Closing Ceremonies

Victory Ceremonies

Victory and Commemorative Medals, Diplomas, Armbands and Badges

A Technical Sub-Committee was formed, consisting of the Technical Director and one representative from each of the Australian national governing bodies of sports included in the Games, together with a representative each from the Royal Australian Navy, Australian Military Forces, and the Royal Australian Air Force.

Once the venues had been selected the Technical Department became responsible to ensure that all necessary alterations to arenas, halls, ranges, and courses were completed, and that all facilities and equipment required by both competitors and officials were provided.





#### **TRAINING**

Concurrently with the selection of competition venues the Technical Department had to arrange adequate training facilities. Unfortunately, with few exceptions the competition sites were not available for any time prior to the Games, and could not be used for training. Representatives of each sport assisted in deciding the number and location of training venues and these were based upon an estimate of the likely number of competitors. The preliminary decisions were made as flexible as possible and were varied as numbers changed towards the approach of the Games.

Schedule of training facilities provided :—

Sport	Details	From	То	Time Available
Athletics (men)	3 tracks	29th October	1st December	All day
Athletics (women)	1 track	29th October	1st December	8 a.m. to 6 p.m.
Basketball	1 court	22nd October	1st December	8 a.m. to 6 p.m.
- "	3 courts	29th October	1st December	8 a.m. to 6 p.m.
Boxing	6 rings	29th October	1st December	8 a.m. to 6 p.m.
Cycling	Velodrome	29th October	6th December	All day
Fencing Tencing	Road course	As required 29th October	6th December	All day
Football	8 pistes 4 grounds	29th October	7th December	All day 8 a.m. to 6 p.m.
Gymnastics (men)	5 halls	22nd October	7th December	8 a.m. to 6 p.m.
Gymnastics (women)	3 halls	22nd October	7th December	8 a.m. to 6 p.m.
Hockey	4 grounds	29th October	6th December	All day
*Modern Pentathlon	45 horses	22nd October	23rd November	8 a.m. to 6 p.m.
Riding Rowing and Canoeing	Lake Wendouree	31st October	1st December	All day
Shooting	As for competition	12th November	5th December	9 a.m. to 4 p.m.
Shooting	713 for competition	12ui 1voveinoei	3th December	(not Sunday)
Shooting—Clay pigeon	As for competition	29th October	1st December	9 a.m. to 6 p.m.
Swimming and Water	5 baths	29th October	7th December	(not Sunday) 9 a.m. to 10 p.m.
Weightlifting	6 platforms in 1 hall	29th October	26th November	8 a.m. to 6 p.m.
Wrestling	6 mats in 3 halls	29th October	6th December	8 a.m. to 6 p.m.
Yachting	On the Bay from 5	29th October	5th December	All day

<sup>\*</sup> With exception of riding, Modern Pentathlon competitors used general facilities.

It will be seen according to times given in this schedule that provision was not made for evening training. However, the hours were extended whenever required. The Arena Manager (or controlling authority) of every sport appointed an officer to be responsible for the orderly management of training at every venue.

Two months before Opening Day a training allocation office was established with a staff of three, whose initial task was to prepare draft training schedules to enable the training requirements of all countries to be met in the most equitable manner, without discrimination or favour. It was realized that the period of training immediately before the Games was of the utmost importance to all competitors, and that any serious congestion or misunderstanding might cause dissatisfaction and be reflected in performances in competition.


A week before the opening of the Olympic Village, the training office was transferred, and shared a building with the transport organization.



Sprint star of the 1936 Games, Jesse Owens, jog trots with Morrow, Germar (extreme left) and Futterer (extreme right) both of Germany.

The Italian rowing team, training at Ballarat.





Attaches, who preceded the arrival of their teams and whose task it was to ensure smooth conduct in the early stages, were informed of the method of allocation of training facilities, so that they could tell Chefs de Mission and Sectional Managers on their arrival. Tours of training venues were arranged through the Attaches Committee, enabling the Attaches to see exactly what was being provided and the situation of the venues in relation to the Village.

On an arithmetical basis, it was calculated how much training time could be provided to each country, e.g., in the case of hockey, the organization had four grounds available for 8 hours a day and had to cater for twelve teams. Therefore, it could guarantee every team 2 hours a day. The situation was different in the case of sports like athletics, wrestling, boxing and fencing in which training time depended on the number of competitors.

On application from Sectional Managers, allocations were made and recorded on a training allocation card. These cards also served other purposes, such as evidence of authorization to enter training arenas, which facilitated the tasks of security officers. They also helped in dealings with the transport office, particularly in cases of language difficulty or confusion as to training times and venues.

To begin with, countries were asked to confirm their requirements daily, but when they had become accustomed to training times and transport arrangements this proved unnecessary.

#### Allocation of Times and Venues

Generally speaking, experience proved that the "first come, first served" principle was workable. On this basis, teams, allocated a training schedule immediately on arrival, adhered to it for the remainder of the training period. For such a system to succeed, the venues must be similar in quality so that no country monopolizes the better-type venue.

Under a system of strict rotation, on the other hand, a roster could be drawn up covering all countries in advance and changes could be made in times and venues from day to day. Melbourne adopted this system in only one sport—gymnastics—in the last week, where the facilities provided at the various venues differed in number and quality. Once a roster had been prepared and distributed, many problems were solved and individual countries could plan their training.

Some sports presented greater problems than others. For instance, athletics never presented much difficulty, except to ensure that none of the tracks became uncomfortably crowded at any time. Shooting was largely attended to at the Williamstown range, although the training office issued the necessary allocation cards and kept a check on the numbers shooting in the morning or the afternoon. Rowing and canoeing, held at Ballarat, were handled locally.

Swimming, following precedent, was administered by the Federation Internationale de Natation Amateur (the International Amateur Swimming Federation). This relieved the training office of a considerable burden because of the number of countries involved and the necessity for dealing not only in times but also in lanes. The training allocation office served in this case merely as a distribution agency to which swimming managers came each day to collect their allocation. Late in the afternoon the following day's roster was telephoned from F.I.N.A. office.

It was found that neatly contrived paper plans, very fine in theory, did not always work out in practice. Tact and flexibility were essential. Knowledge of languages was helpful. A better atmosphere was created if the manager could discuss his problems in his own language. Division of labour was advisable. It proved unnecessary to have one man handling one sport, but specialization ensured better results. Proximity to transport office was essential, since the two offices worked hand in hand. Finally, it was remarkable how many problems were ironed

out at the venues between individual countries and arrangements made for group training. It was found profitable to encourage anything of this nature.

It is important to realize how much the success of a training allocation office is dependent on the co-operation and goodwill of all countries. If these are lacking, even the best plans can be set at nought. The happy experience in Melbourne of having these in full measure made the task immeasurably lighter.

A young audience watches Finnish gymnast, Leimuvirta, balance on one hand.

#### SPORTS HANDBOOKS

Compiling material for the Sports Handbooks began in March, 1954, and the proposed texts in English and French were submitted to the International Federations.

Information in the handbooks included the fundamental principles, statistics, regulations and protocol, and general rules applicable to the celebration of the Olympic Games, together with the special regulations for the conduct of each sport. Books were published in French, English and Spanish, in separate books for each sport and also combined in one volume covering all sports.

The handbooks were printed in September, 1954, and distribution was completed in February, 1955. A total of 34,000 booklets was printed, made up of 19,350 in English, 9,350 in French and 5,300 in Spanish. Details of the numbers ordered, distributed, and balance in each language are as follows:—

		English			French			Spanish			Total	
Group	Ord.	Dist.	Bal.	Ord.	Dist.	Bal.	Ord.	Dist.	Bal.	Ord.	Dist.	Bal.
All Sports Athletics Basketball Boxing Canoeing Cycling Fencing Football Gymnastics Hockey Modern Pentathlon Rowing Shooting Swimming Weightlifting Wrestling Yachting	1,450 1,450 1,050 1,100 950 1,250 1,050 1,150 1,050 1,150 1,050 1,450 1,150 1,050 1,150	1,281 1,167 766 904 766 870 705 794 787 699 730 773 806 929 732 734 779	169 283 284 196 184 380 345 356 263 401 120 277 244 521 418 316 371 5,128	900 700 550 550 500 500 600 550 500 400 500 650 500 550 500 450 9,350	454 454 410 389 319 361 387 467 402 348 305 354 336 374 323 365 308 6,356	446 246 140 161 131 139 113 148 152 95 146 164 276 177 185 142 2,994	400 400 350 300 250 300 300 300 250 250 300 450 300 250 300 50 300 50 300 50 50 50 50 50 50 50 50 50 50 50 50 5	281 239 283 223 182 213 230 240 246 176 205 220 205 263 177 215 193 3,791	119 161 67 77 68 87 70 60 54 74 45 80 95 187 123 35 107	2,750 2,550 1,950 1,950 1,650 2,050 1,850 2,050 1,900 1,850 1,500 1,850 2,550 1,950 1,850 1,950 1,850 2,550 1,950	2,016 1,860 1,459 1,516 1,267 1,444 1,322 1,501 1,435 1,223 1,240 1,347 1,566 1,232 1,314 1,280 24,369	734 690 491 434 383 606 528 549 465 627 260 503 984 718 536 620

Distribution of Sports Handbooks by Language.

The publication of these books two years before the Games was necessary because of the distance of most of the countries concerned from Melbourne. Some of the books were not received until six months after they were posted, owing to irregular shipping services.

Difficulties were encountered because some of the International Sporting Federations were in process of revising rules. On occasion it was possible to quote only obsolete regulations, with the intention to circulate effective alterations later. One of the many problems of the Technical Department was the difficulty and expense involved in last minute changes when some International Federations and the International Olympic Committee itself altered technical rules as the date of the Games approached. It is suggested that the rules applicable in future should not be altered, to be effective, for a period of two years prior to the date of commencement of the Games; rules amended subsequently should not apply. This would assist the task of all Organizing Committees both in technical matters and financial costs.

# Distribution of Sports Handbooks.

Group	Language	General Regulations	Athletics	Basketball	Boxing	Canoeing	Cycling	Fencing	Football	Gymnastics	Hockey	Modern Pentathlon	Rowing	Shooting	Swimming	Weightlifting	Wrestling	Yachting	Total
I.O.C. Members  I.O.C. Office  International Federations National Governing	E F S E F S E F S	45 21 15 10 10 10 16 16	10 10 10 2 2 2	10 10 10 2 2 2	10 10 10 2 2 2	10 10 10 2 2 2	10 10 10 2 2 2	10 10 10 2 2 2	10 10 10 10 17 17	10 10 10 2 2 2	10 10 10 2 2 2	10 10 10 2 2 2 2	10 10 10 2 2 2	10 10 10 2 2 2	10 10 10 2 2	10 10 10 2 2 2	10 10 10 2 2 2	10 10 10 2 2 2	45 21 15 170 170 170 63 63 63
Bodies Organizing Committee and Sub-Committees Attaches Press and Broadcasting Archives	E E F S E F S E F S	37 107  75 80 2 3 50 25 25	40 1 1 1  319 74 42 50 25 25	40 1 1 1  168 81 65 50 25 25	53 1 1 1  250 80 29 50 25 25	40 1 1 1 202 60 45 50 25 25	43 1 1 1  234 102 32 50 25 25	40 1 1 1  132 63 23 50 25 25	41 1 1 1  128 93 33 50 25 25	42 1 1 1  199 72 49 50 25 25	40 1 1 1  103 109 30 50 25 25	46 1 1 1  177 71 12 50 25 25	40 1 1 1  155 55 22 50 25 25	52 1 1 1  164 67 7 50 25 25	40 1 1 1  228 65 43 50 25 25	40 1 1 1  185 83 14 50 25 25	69 1 1 1  116 61 43 50 25 25	56 1 1 1  110 55 25 50 25 25	759 123 16 16 75 2,950 1,193 517 850 425 425
N.O.C.'s  Afghanistan Argentine Australia Austria Bahamas *Barbados Belgium Bermuda *Bolivia Brazil British Guiana Bulgaria Burma Canada Ceylon Chile China (Republic of) *China (Republic of) *Elis (Republic of) *Costa Rica  Cuba Czechoslovakia Denmark *Dominican Republic *Egypt *El Salvador Ethiopia Fiji Finland France Germany (East)	гонения пробрам пробра	10 20 3 20 1 1 20 5 5 20 10 20 20 20 11 20 20 20 11 20 20 20 21 1 20 20 20 11 20 20 20 11 20 20 20 10 20 20 20 20 20 20 20 20 20 20 20 20 20	5 25 20  130 5 5 25 5 10 5 25 5 20 12 20  10 20 20  20 20 20 20 20 20 20 20 20 20	5 25 2 20 1 25 5 5 5 5 5 10 5 25 5 12 20 20 10 20 20 20 10 20 20 5 5 5 5 5 5 5 5 5 5 5 5 5 5 5 5 5	5 25 2 20  1 25 5 5 5 5 10 5 25 5 10 12 20  10 10 10  20 	5 5 2 20  1 10 5 5 5 10 5 5 12 20 5  10 20 10  10 20 10  10 10 10 10 10 10 10 10 10 10	5 25 2 20  1 25 5 5 5 5 5 10 5 15 15 12 20  10 10 20 	5 50 2 20  1 30 5 5 5 10 5 10 12 20  10 20  10 20  10 20 	5 25 2 20 1 10 5 5 5 10 5 10 5 10 10 20 20 20 1 20 25 5	5 50 3 20  1 10 5 5 5 10 5 10 12 20 5   10 10 10 10 10 10 10 10 10 10	5 10 2 20  1 10 5 5 5 10 5 10 12 20 5  10 10 10 10 10 10 10 10 10 10 10 10 10	5 50 2 20  1 10 5 5 5 10 5 5 10 12 20 5   10 10 10 10 10 10 10 10 10 10	5 50 2 20  1 10 5 5 5 10 5 5 10 5  10 10 5 5 10 5 5 10 10 5 5 10 10 10 10 10 10 10 10 10 10	5 25 2 20  1 10 5 5 5 20 5 20 12 20 5  10 10 10  11 20 	5 25 2 20  1 20 5 5 5 25 5 10 5 20 12 20  10 10 20  25 5 5 5 20 12 20 12 20 12 20 12 20 12 20 12 20 20 20 20 20 20 20 20 20 20 20 20 20	5 25 2 20  1 10 5 5 5 10 5 10 12 20 5  10 10 10 10  20 	5 25 2 20 1 20 5 5 5 10 5 10 12 20 5 10 10 10 20 1 20 25 5	5 25 5 20 5 1 10 5 5 25 5 10 5 20 5 12 20 5 12 20 5 10 10 20 	90 485 39 340 6 17 285 85 85 420 85 180 90 270 100 230 203 340 90 2 1 190 210 255 2 2 2 2 2 2 3 4 2 2 3 4 4 5 8 8 8 8 8 8 8 8 8 8 8 8 8
Germany (West) *Gold Coast Gt. Britain and N. Ireland Greece *Guatemala Holland Hong Kong Hungary Iceland	EE EESEEFE	25 1 25 25 10 26 5 30 5	30 5 30 20 5 25 1 30 5	25  10 10 5 5 1 30 5	25  25 5 10 1 30 5	25  10 5 5 10 1 30 5	25  25 5 5 20 1 15 5	25  20 15 5 5 1 30 5	25  25 5 5 20 5 30 5	25  11 5 5 10 1 30 5	25  15 5 5 20 1 10 5	25  15 5 5 5 1 10 5	25  20 10 5 10 1 30 5	25  25 10 5 5 1 15 5	25  30 10 5 25 5 30 5	25  15 10 5 5 1 10 5	25  15 5 5 1 30 5	25  25 10 5 20 1 5 5	430 6 341 160 90 226 29 395 85

# Distribution of Sports Handbooks—continued.

Group	Language	General Regulations	Athletics	Basketball	Boxing	Canoeing	Cycling	Fencing	Football	Gymnastics	Hockey	Modern Pentathlon	Rowing	Shooting	Swimming	Weightlifting	Wrestling	Yachting	Total
India Indonesia *Iraq Iran Ireland Israel Italy  Jamaica Japan Kenya Korea *Lebanon Liberia *Liechtenstein  Luxembourg Malaya *Malta Mexico *Monaco *Netherland Antilles New Zealand Nigeria North Borneo Norway Pakistan *Panama *Paraguay Peru Philippines Poland Portugal Puerto Rico Rumania *Saar Singapore South Africa *Spain Sweden *Switzerland *Syria Thailand Trinidad Turkey Uganda U.S.A. U.S.S.R. Uruguay Venezuela Viet-Nam Yugoslavia	EEEEEEEFEEE EFEFEFE ESFEEEEEE SSSEFFEFFEESEFFEEESSFEF	30 5 5 10 15 10 10 30 5 30 1 5 5 2 2 5 5 30 30 5 5 30 5 5 30 5 5 30 5 5 30 5 5 30 5 5 30 5 5 5 5 5 5 6 6 7 8 7 8 8 8 8 8 8 8 8 8 8 8 8 8	30 5 5 5 15 20 1 30 6 5 5 10  5 5 20 20 20 20 5 5 5 10 20 20 20 5 5 5 10 20 20 20 5 5 5 10 10 10 10 10 10 10 10 10 10	10 5 5 5 20 1 30 6 5 5 1 30 6 5 5 5 5 5 5 5 5 5 5 5 5 5	15 5 5 15 15 15 15 16 16 17 18 18 18 18 18 18 18 18 18 18	5 5 5 5 5 5 5 5 5 5 5 5 5 5 5 5 5 5 5	15 5 5 5 5 5 5 5 5 5 5 5 1 30 6 6 5 5 5 1 1 5 5 5 5 10 15 5 5 5 10 5 5 5 10 5 5 5 10 5 5 5 10 5 5 5 5	5 5 5 5 5 5 5 5 5 5 5 5 5 5 5 5 5 5 5	25 5 5 5 5 5 5 5 5 5 5 5 5 5	10 5 5 5 5 5 5 5 5 5 5 5 5 5 5 5 5 5 5 5	30 5 5 5 5 5 1 30 6 5 5 5 1 5 5 5 5 5 5 5 5 5 5 5 5 5 5 5	5 5 5 5 5 5 5 5 5 5 5 5 5 5 5 5 5 5 5	5 5 5 5 5 5 5 5 5 5 5 5 5 5 5 5 5 5 5	11 5 5 5 10 1 20 5 30 6 5 5 11 5 5 5 10 10 5 5 5 10 10 5 5 5 10 10 5 5 5 10 10 5 5 5 10 10 5 5 5 10 10 15 5 5 5	25 5 5 5 10 11 30 6 5 5 10 5 5 10 5 5 10 5 5 10 5 5 10 5 5 5 10 5 5 5 10 10 5 5 5 5 5 5 5 5 5 5 5 5 5	10 5 5 5 5 5 5 5 5 5 5 5 5 5 5 5 5 5 5 5	15 5 5 5 5 5 5 5 5 5 5 5 5 5 5 5 5 5 5	5 6 6 5 5 5 5 5 5 5 5 5 5 5 5 5 5 5 5 5	251 86 85 90 115 130 16 420 85 510 97 85 85 17 85 180 85 180 85 180 85 85 170 85 85 160 85 85 170 85 85 160 85 85 160 85 85 160 85 85 160 85 160 85 85 165 165 165 165 165 165 165 16
Miscellaneous  Reserve	E F S E F S	176 42 31 169 446 119	93 2 4 283 246 161	23 6 5 284 140 67	16 1 6 196 161 77	28 6 4 184 131 68	27 1 3 380 139 87	17 1 4 345 113 70	26 1 4 356 133 60	24 1 4 263 148 54	28 1 3 401 152 74	41 1 5 120 95 45	26 1  277 146 80	68 1 10 244 164 95	55 1 2 521 276 187	21 2 5 418 177 123	13 1 4 316 185 35	39 10 5 371 142 107	721 79 99 5,128 2,994 1,509
Total	• •	2,750	2,550	1,950	1,950	1,650	2,050	1,850	2,050	1,900	1,850	1,500	1,850	1,850	2,550	1,950	1,850	1,900	34,000

E-English. F — French. S — Spanish. \* Did not compete.

As has been the case in previous Games, it was necessary to send out sheets of amendments. This was particularly the case with the modern pentathlon rules. The International Union for Modern Pentathlon at its Congress in October, 1954, adopted the points system for the Olympic contest for the first time, and it was not until June, 1955, that the revised rules were finalized for publication. The text of the gymnastics rules together with the compulsory exercises and diagrams was not received until July, 1955, and had to be published in a separate booklet. The detailed modern pentathlon amendments and the gymnastics rules were sent to national governing bodies affiliated with the respective International Federations. It was found that by the time the Games commenced, many of the handbooks were completely out of date.

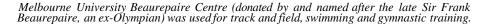
The Organizing Committee undertook to promote the same sports as were included in the London Games 1948 and to stage the same events. There were very few alterations. It is suggested that every International Sporting Federation should promptly furnish the Organizing Committees in future with copies of—

- (a) technical rules of its sport applicable to the Olympic Games
- (b) names and addresses of President and Secretary

It is essential that draft texts should be submitted to the Federations concerned, for definite approval, before handbooks are printed.

It is incumbent on all National Olympic Committees to distribute the handbooks to all the sports associations affiliated with their respective International Sporting Federations. Some instances occurred in which this was not done, and applications were made direct to the Organizing Committee for information.

It is recommended that the Organizing Committee should not have to publish any technical sporting rules and that the booklets should be confined to general information relating to the sport in question—closing date of entries, office bearers, events, prizes and programmes.





#### **CIRCULARS**

Circulars were issued advising National Olympic Committees of the services available on arrival in Melbourne and conveying instructions as to competitors' and officials' requirements for the journey to Australia. Three circulars were despatched. Amendments to the rules and regulations governing entries and competitions were included.

It was found, however, that information given in these circulars was not fully absorbed and had to be repeated in individual letters and even verbally after the teams had arrived.

#### ENTRIES AND ENTRY FORMS

The four entry forms issued were :-

- No. 1 Entry form for nations
- No. 2 Entry form for individuals
- No. 3 Entry form for teams
- No. 4 Special entry form for yachting

Owing to the omission of the equestrian competition and substitution of an Exhibition of the Fine Arts, the number of entry forms used was fewer by two than for the Games of 1948 and 1952.

**Entry Form No. 1,** on which nations listed the sports and events in which they intended to participate; no names of competitiors were required. The Organizing Committee had to be in receipt of this form six weeks prior to the commencement of the Games, not later than midnight, 10th October, 1956, and, with few exceptions, all countries submitted these in good time.

Entry Form No. 2, for individuals. In the Games of 1948 and 1952, this form was Entry Form No. 3. This however, had two additional questions the answers to which were optional and would be used solely for statistics. They were (L) Height in centimetres or feet and inches, and (M) Weight in kilogrammes or pounds. The remaining details were full name, place and date of birth. Where a competitor was entered for more than one event, a separate form was required for each event. Form No. 2 carried a declaration by the National Olympic Committee and the appropriate national governing body of the sport as to the amateur status of the entrant.

**Entry Form No. 3,** for teams (previously Entry Form No. 2). One form had to be completed for each entry in team competitions and events. A change from previous practice was that entries (Form No. 2) for each individual member of the team were not required. This was brought about by the inclusion of a similar declaration as to amateur status to that included in Form No. 2, to be signed by the National Olympic Committee and the sporting body concerned.

**Entry Form No. 4,** for yachting. The purpose of this was to give particulars of the yachts. In addition, entrants for yachting events were required to fill in Forms Nos. 1, 2 and 3 as applicable.

Entry Forms Nos. 2, 3 and 4 had to be in the possession of the Organizing Committee by midnight, 14 days prior to the first event of the relative competition.

In addition to the above entry forms, a Form No. 5 on which was printed a "Declaration of Amateur Status" was required to be signed personally by all participants. This was handed on arrival in Melbourne by the Chefs de Mission to the Technical Department. Until this declaration had been received a participant's entry in any event was considered incomplete. This method enabled each National Olympic Committee to obtain the signatures when its team had assembled, thereby avoiding delay through posting to the competitors prior to departure.

Medical Certificate for Women Athletes.—A medical certificate as to sex was issued on behalf of the International Amateur Athletic Federation for all women athletes, and had to accompany their individual entry forms. This was in accordance with I.A.A.F. Rule No. 17, paragraph 3.

Forms for Swimming, Diving and Water Polo.—Two special forms were issued on behalf of the International Amateur Swimming Federation. One, Form X, required information regarding achievements of swimming, diving and water polo entrants for the purpose of seeding. The other, Form Y, applied to diving only and required each competitor to list the dives to be attempted.

To ensure that entry forms had reached their destinations a post-card was enclosed in the parcel, which was required to be signed and returned by airmail to the Organizing Committee.

Entry forms had to be completed in French, English or Spanish, in triplicate, original and duplicate copies returned by airmail to the Organizing Committee and the triplicate copy retained by the relevant National Olympic Committee.

The Olympic Rules allow entries to be made by cable subject to confirmation on the appropriate form, provided that the cable is received by the relevant closing date, and the confirmation is posted in the country of origin prior to the closing date.

Instruction pamphlets were provided in three languages, French, English and Spanish, and sent to all National Olympic Committees in sufficient quantities for copies to be passed to the governing bodies responsible for completing the forms.

#### **Numbers of Forms Printed**

Form No. 1—Entry form for nations: 2,500, in triplicate, in blocks of 20

Form No. 2—Entry form for individuals: 8,000, in triplicate, in blocks of 20

Form No. 3—Entry form for teams: 4,500, in triplicate, in blocks of 20

Form No. 4—Special entry form for yachting: 700, in triplicate, in blocks of 20

Form No. 5—Declaration of amateur status: 10,000

Form No. 6—Medical certificate for women: 2,000

Form No. 7—Post-cards for acknowledgment: 500

Form No. 8—Instruction pamphlets: 2,000

The context of each form was printed in three languages, French, English and Spanish.

The following pamphlets and forms were sent to each National Olympic Committee—Entry Form No. 1 (for nations), 20; Entry Form No. 3 (for teams), 35; Entry Form No. 4 (for yachting), 4; Instruction pamphlets, 20; Special form for swimming, 2; Special form for diving (only to those countries whose National Olympic Committees are affiliated with the International Amateur Swimming Federation), 16. The numbers of Forms No. 2 (for individuals) and No. 5 (Declaration of amateur status) were based on an estimated 25 per cent. reduction of Helsinki entries, with a slight increase for Asian countries, and a full maximum figure upon the gross number of entries for Australia, U.S.S.R. and U.S.A.

Entries began to arrive late in October and by 7th November most countries had advised the Organizing Committee of their entries. A few countries however failed to observe the instructions conveying details of posting to Australia, so that late arrival of entries caused some confusion, especially those which were received after draws for competitions had already been made. Those countries which had not despatched their entries to reach Melbourne by specified closing dates had informed the Organizing Committee by cable of their intention, but names of competitors in specific events were not always included. Had these competitors not been already in transit to Melbourne, they could have been penalized, thus ruling out their participation.

After despatching their entries to the Organizing Committee, Holland, Iraq, Lebanon, Panama, Spain and Switzerland either withdrew their teams or did not arrive. This meant that the team competitions in which some of them had intended to take part had to be re-drawn completely. The athletics draw had to be revised, lists of entries and even the card indexing system had to be reformed and a great deal of work resulted for the staff dealing with the entries, as well as for the secretaries of the International Sporting Federations.

International Olympic Committee Rule 30, which requires participation of competitors from twelve countries or more for individual events and six countries or more in team events, gave rise to some anxiety. All events, however, received sufficient nominations to justify the Organizing Committee proceeding with the full programme, with the approval of the International Olympic Committee.

#### Joint Control

Handling of entries and preparation of programmes were controlled by one officer. In the light of the experience gained, it would have been better had the duties been separated.

## SCORE-CARDS AND SCORE-SHEETS

Preparations for the provision of score-cards and score-sheets for the competitions and events of the Games were commenced in January, 1955, and all secretaries of International Sporting Federations were invited to forward to the Organizing Committee specimens of scoring sheets and other forms that would be necessary.

Many secretaries were slow to reply, but in time sufficient material was forthcoming to enable the Technical Department to print the forms. Many of the forms received from overseas were in French and German. It was necessary to have translations made. In gymnastics, fencing, cycling, weightlifting and wrestling, the sheets were printed in two languages, English and French. All other sports were in English only. Proofs of all matter to be printed were sent to the secretaries of the respective federations for checking.

As similar forms are required for each celebration of the Games, it does seem unfortunate that the preliminary research is presumably necessary each four years. This could be avoided if specimen forms had been available from a central agency. Copies of the forms used in Melbourne have been sent to Lausanne.

#### **PROGRAMMES**

The first programme was produced by the Organizing Committee in January, 1955, almost two years before the Games. This contained a summary of sports and times of commencement for each day of the Games, a statistical table of daily sports, prices of tickets of admission, and a map of Melbourne showing the location of venues.

This programme was available for sale to the public through all box office agents and newsagents at the price of one shilling. This summary programme was in good demand and about 115,000 were sold. The total print was 15,000 for office use, and 145,000 copies for sale.

Planning for the preparation of the daily sports programmes began in May, 1954. The first estimates of numbers of programmes required were compiled on a basis of capacity of each venue, and the number of days and sessions over which each competition would be extended.

The estimates were based on two-thirds of the seating capacity of those venues where ticket sales had been heavy. A lower figure was adopted for preliminaries, when the competition would run for more than five days, or where only one programme was required for the whole competition.


Research into the London and Helsinki figures was most helpful and showed that in order to avoid waste, estimates should be on a conservative basis. Details of programmes ordered are shown on page 66. The percentage sold was regarded as satisfactory.

Free copies of all programmes were issued daily to competitors and officials, and to the press and radio representatives. The International Olympic Committee, International Sporting Federations and the Organizing Committee received the number of programmes essential for their requirements.

In view of the mass of printing involved on a day-to-day basis, an approach was made early in 1955 to the Printing and Allied Trades Employers' Association of Victoria to discuss a means of completing the task. The Association arranged for its members to undertake the work and also to ensure that the interests of the Organizing Committee were safeguarded, the work done on time, and distributed to the Committee's order.

The over-all estimate of the number of programmes to be printed for all competitions and events exceeded 1,000,000.

Owing to recurring changes and alterations caused by withdrawals, delayed entries, and revised draws, the production of programmes was considerably delayed, and in some of the competitions it was impossible to set the programme in advance, since even the number of entries was in doubt. Some programmes, including fencing and shooting, which had been set up by the printers in advance had to be completely reset.



With the exception of Opening and Closing Days the design for each cover was identical, with the colour being changed daily.

In view of delays in preparing final drafts it was only by the great co-operation of the printers that the programmes appeared on schedule.

The Opening Ceremony souvenir programme was perhaps outstanding. The complete issue was sold. The Closing programme contained in addition to information regarding the football final and the ceremony itself, all results, including the last event of the day before the closing of the Games. The cover design included a photograph in colour of the Opening Ceremony.

5 65

# Programmes

Sport	No.	Official and Compli- mentary	For Sale	Sold
Opening Closing Athletics Basketball Boxing Canoeing Cycling Fencing Football Gymnastics Hockey Modern Pentathlon Rowing Shooting Swimming Weightlifting Wrestling Yachting	1 1 8 2 8 1 4 1 4 1 3 1 4 1 9 1 2 1	11,500 10,000 48,000 6,000 24,000 3,000 12,000 4,000 14,000 3,500 10,500 3,000 12,000 3,000 36,000 3,250 6,000 3,250	63,605 67,800 448,320 24,000 25,424 5,000 29,050 6,909 36,750 33,777 30,360 7,500 20,000 2,100 75,400 5,010 17,657 10,000	63,605 52,146 431,889 15,300 19,820 4,000 17,110 6,909 17,553 29,766 16,288 1,874 15,000 951 62,445 4,297 13,004 7,000
	1			1

Percentage sold, 86 per cent.

## Method of Distribution and Sale of Programmes

Programme distribution fell into the two main headings—those required for official (free) issue and those for sale.

The Opening Ceremony programme was sold at 2s. a copy, and the daily sports programme at 1s. a copy.

The distribution for official purposes was under the control of the Technical Department, whilst sales were handled by the Administrative Director.

Arrangements were made with the printers whereby each edition was bundled, labelled and delivered by them to agreed points of distribution. The department concerned then took over detailed delivery.

Sales to the public were through agents who were paid 25 per cent. commission. Four agents handled all Melbourne venues and one the Ballarat sales.

The sales organization worked smoothly except on Closing Day when a consignment of 15,000 was mislaid and caused a considerable shortage. It was not recovered until too late to be sold.

# SPORTS EQUIPMENT

Considerable research into equipment requirements was necessary by the Equipment Section in conjunction with sporting officials, and with the advice of the International Sporting Federations. Some Australian-made equipment was sent to Europe to ensure the approval of the International Sporting Federations. Much of the equipment, although felt to be up to Olympic standard, was not known overseas, and it was necessary to import material from well-known and approved European and American firms.

Australian-manufactured wrestling mats, boxing gear including rings, gymnastic mats, and several other items being of a satisfactory standard, were used for training purposes.

Due to time lag in delivery, as with javelins, vaulting poles and other athletic gear, a quantity of equipment from each of a number of firms and even countries was obtained so that all preferences could be satisfied, and consequently a variety and quantity greater than would otherwise be required, was obtained.

One difficulty was that some venues were not constructed or designed for continued use for the sports conducted there. It was necessary, for example, to do without a Scoreboard for gymnastics at the West Melbourne Stadium, for it was not possible to provide an adequate Scoreboard without considerable structural alteration. The Swimming Pool and Velodrome had their special problems, and the Organizing Committee was forced to provide smaller and less conspicuous boards than desirable and originally intended. Because of the lay-out of the wrestling venue at the Exhibition Building, four small scoreboards had to be provided for each of the two mats to ensure that results were seen by all spectators.

It was decided that with the exception of a few items, all sporting equipment, furniture, and furnishings for competition and training venues would be collected in one place before the Games for easier control when installation commenced, and for some months this equipment was stored at Albert Park. The athletic equipment was stored separately at the Main Stadium.

One major section of equipment was furniture, and hundreds of pieces were lent by the Defence Services and Government Departments. Thanks to the assistance of a local firm it was possible to provide competition venues with steel lockers, steel executive tables, steel cabinets and other office equipment, pigeon-holes and waste paper baskets.

The Equipment Section controlled its own transport, storage, installation and recovery, and it was also found expedient for that Section to assist in the setting up of training venues and to handle the designing, procuring and affixing of the signs and notices, other than those for Administration (Box Office) and the Housing and Catering Department.

# Equipment.

	<i>шртен</i> і.	
Item	Quantity	Country of Origin
ATHLETICS—		
Discuses (men)	32	Finland, Sweden, U.S.A.
Discuses (women)	14	Finland, Sweden
Hammers	14	England, Finland, Sweden, U.S.A.
Hammer handles	9 3	England, Finland, Sweden, U.S.A. U.S.A.
Hammer handles and wires Hammer spare wires	10	U.S.A. England
Hammer throw cages	5	Australia
High jump standards	6 sets	Australia, England
Hurdles—	0 500	Trastraria, England
Ordinary	170	Australia
Steeplechase	12	Australia
Steeplechase, water jump	3	Australia
Spare battens	34	Australia
Javelins (men)—	112	E' 1 1 G 1 TICA
Wooden	113	Finland, Sweden, U.S.A.
Metal Javelins (women)—	8	England, Sweden
Wooden	51	Finland, Sweden, U.S.A.
Metal	7	England
Javelins (men and women)	26 (gift)	Finland, Sweden
Javelin shafts (men)	14	Finland, Sweden, U.S.A.
Javelin shafts (women)	6	Finland, Sweden, U.S.A.
Measuring tapes—		
Steel, 10, 25, 70, 100 metres	12	England
Linen, 10, 25, 50 metres	12	England
Pole vault standards Vaulting poles	7 sets 43	Australia, England England, Sweden
Shots (men)	22	England, Sweden England, Finland, Sweden
Shots (men)	17	England, Finland
Starting blocks	60	Australia
BASKETBALL—		
Peakhaard (algar vision) and sings	1 noin	Australia
Backboard (clear vision) and rings Backboards and trusses—training	1 pair 4 pairs	Australia
Backboards and trusses—training Balls	50 pairs	U.S.A.
Nets	14	Australia
Rings	6 pairs	Australia
BOXING—		
Pandagas 13/"	60 dozen	Australia
Bandages,1¾" Gloves—	oo dozen	Australia
Competition	200 pairs	England
Training	30 pairs	Australia
Mits—full—training	22 pans	Australia
Mits—half—training	17	Australia
Punch bags—leather	19	Australia
Punch bag stands—portable	4	Australia
Punching ball stands	4	Australia
Ring—aluminium—portable	1	U.S.A.
Rings—portable Skipping ropes	4 37	Australia Australia
Speed balls	10	Australia
Speed ball platforms	4	Australia

# Equipment—continued.

Item	Quantity	Country of Origin
FENCING—  Electrical judging machines—  Epee Foil Wire drums Spool holders 12-volt accumulators Epee Foil Pistes	10 10 20 16 10 10 sets 10 sets 16	France France, Italy Australia
FOOTBALL—  Balls Goals	124 2 sets	Australia, Denmark, England Australia
GYMNASTICS—  Bars (wooden) for asymmetric bars Gymnastic equipment (men)—complete Gymnastic equipment (women)—complete Mat—free exercises—felt with canvas covering Mats—  16 ft. x 8 ft. 8 ft. x 6 ft. Matting—black, ribbed—60 ft. long, 3 ft. wide, approach to apparatus	12 pairs 4 sets 4 sets 1 30 28 2 lengths	Switzerland Switzerland Switzerland Australia Australia, Sweden Australia, Sweden Australia
HOCKEY—  Balls Goals	25 dozen 2 sets	Australia Australia
MODERN PENTATHLON— Fencing pistes Horses Saddlery	8 86 30 sets	Australia Australia Australia
SHOOTING—  Ammunition Clay pigeon traps Spare springs Clay pigeons Free rifle— Paper targets Board targets Centres Pistol targets Running deer with frame— Left Right	240,000 rounds 20 15 10,000 1,600 525 3,100 5,000 50	U.S.A. Sweden Sweden Australia Australia Australia Australia Australia Australia Australia

Equipment—continued.

Item	Quantity	Country of Origin
SHOOTING—continued.		
Running deer—cover patch—  Left Right Silhouette targets—plywood backings Silhouette targets Silhouette targets— Top Lower Small bore rifle targets Wind flags	200 200 200 850 12,236 8,224 30,000 48	Australia Australia Australia Australia Australia Australia Australia Australia
SWIMMING—	7	A 12
Cork lanes Diving boards	7 5	Australia England, U.S.A.
Water polo— Balls Goals and lanes Extra nets	48 1 pair 2	England Australia Australia
WEIGHTLIFTING—		
Barbells Weights—kilos and pounds Dumbells and weights Exercise benches Iron shoes Squat bar, bent Squat stands Training bars, short Competition platform Training platforms	28 16 6 sets 6 1 pair 1 3 sets 12 1 6	Australia, England Australia, England Australia
WRESTLING—		
Anklets— Red Green Mats—	50 50	Australia Australia
8 m. x 8 m. (in 18 sections)  Moleskin covers Protective covers Training Indicator light sets	2 4 2 6 2	Sweden Sweden Sweden Australia Australia
YACHTING—		
" Finn " dinghies with covers " Finn " mainsails	35 40	Australia England


A considerable quantity of equipment for all sports was loaned by Local Associations for training purposes and this equipment is not included in the above lists.



Two portable score-boards were used for the Swimming and Diving, one being placed on each side of the diving tower.

A full range of javelins was available.





The Finn dinghies under construction at a Melbourne boat yard.

#### **FLAGS**

The provision of flags to be used by the Organizing Committee was one of the early matters to be considered, as due to the numbers required it was not advisable to wait until all entries were received. Accordingly it was assumed that approximately 50 countries would be certain acceptors and orders for these were placed. The flags of the remainder were ordered on receipt of acceptance of invitation.

The Organizing Committee was responsible for national and Olympic flags necessary for villages and venues. It did not provide any flags for decorative or display purposes, these being arranged by civic and private authorities. The exception to this was the provision of two drapes on which were listed all the previous host cities. These drapes were hung on each side of the entrance to the official stand at the Main Stadium.

In order to ensure accuracy of design each invited nation was asked to send a sample of the flag it wished to be flown. Despite this precaution one flag was made incorrectly due to the difference between national flag and ensign not being clearly understood. Flags for one other country had to be re-made at the last moment owing to change in requirement.

The general flag plan required :—at the Main Stadium one 12 feet flag and one 6 feet carrying standard for every accepting nation; at the Heidelberg Olympic Village, three 6 feet flags of every accepting nation, one to be flown on the flag court near the entrance gates, one outside the house of each Chef de Mission, and one in reserve; at Ballarat Olympic Village, one 6 feet flag at the entrance; at every other venue, one 6 feet flag of every nation competing at that venue, and three sets of victory flags of every nation.

#### Main Stadium

In addition to the national flags flown around the perimeter the following flags were used:—One Olympic flag (18 feet) on the arena; four Olympic, one Australian and one City of Melbourne (these were on the official stands with the Duke of Edinburgh's and the Governor General's standards replacing an Olympic flag during their formal visits); three Olympic flags from the Scoreboard when not required for victory flags.

The pole on the arena was prepared and erected by the State Electricity Commission which made a special effort to prepare and treat a pole of Australian hardwood to ensure a height of 64 feet above the ground.

# Olympic Park (Swimming, Cycling, Hockey, Football)

One set of national flags covered the four arenas at this venue. Seven Olympic flags were used, six on the Velodrome, where despite special precautions all flags disappeared as did replacements.

# Exhibition Building (Basketball, Weightlifting, Wrestling)

National flags were arranged around an illuminated fountain set in the grounds of the building; nine Olympic and Australian flags were flown from the roof.

# West Melbourne (Boxing, Gymnastics)

It was not possible to erect poles on the outside of this building and national flags were hung from the ceiling. This method of display, although perhaps not in keeping with usual practice, did add colour to the interior of the hall.

# St. Kilda Town Hall (Fencing)

Here flags were arranged around the flower beds flanking the entrance drive.

# Port Phillip Bay (Yachting)

The host club for each yachting class flew the national flags of its visitors.

# Williamstown Rifle Range and Laverton (Clay Pigeon)

Complete sets were flown at each of these venues; also at

Broadmeadows for the one-day road cycling race.

### **Ballarat** (Rowing and Canoeing)

National flags were flown both at the Village and the lakeside.

# Victory Flags

The original assessment of three sets of victory flags was revised when nominations were received, and in the case of large teams up to three additional flags per team were ordered; therefore the number kept for Victory Ceremonies varied from nine to twelve per nation. The vast majority of these were never used which could be considered a waste, but this was unavoidable.

Of these flags, one set (one 12 feet and two 6 feet) was reserved for use at the Main Stadium; the other sets (one 7 feet 6 inches and two 6 feet) were for use at other venues. All victory flags were centralized in the Scoreboard of the Main Stadium. The plan envisaged venues telephoning their requirements so that the flags could be carried by cars and motor-cyclists to the venue and returned immediately the ceremony was completed.

The plan to centralize victory flags at the Scoreboard did have the advantage of keeping them together in virtually one store, but there were two very real disadvantages. Firstly, as the store was several stories high, considerable physical effort was required for the continual carrying down and up of flags for other venues. Secondly, the security was not all that could be desired since there were two other bodies operating in the Scoreboard, and consequently there could be no effective check on persons who entered the Scoreboard.

Flags of the Olympic countries surrounding the Main Stadium.



Flags at the Main Stadium, Olympic Park and on the roof of the Exhibition Building were raised on 20th and 21st November and were not lowered until 8th December. All other flags were delivered to Arena Managers, who arranged for flying on competition days. High winds in the first few days damaged the two drapes at the entrance to the Main Stadium and these had to be re-erected. After the first week twenty-two national flags on the perimeter of the Main Stadium had to be replaced. National flags at Williamstown and the Village also suffered. Several replacements had to be made.

It was realized that there would be some loss of flags due to "souveniring". This was not, however, very serious, except at the Village where on departure of each team a hauling down ceremony was held. In some cases flags had been "souvenired" before the ceremony and others had to be hurriedly found, or in some cases re-made before the ceremony could take place.

# **COMPETITORS' NUMBERS**

Before the final order for numbers for competitors could be placed, three factors had to be decided; colour, size and quantities for respective sports.

It was decided to use black on white, with the exception of the numbers to be used on cycle frames, in which case, on the advice of the photo-finish experts, white figures on a blood-red background were employed as most likely to be readily discernible in photographs. Use of a cut-out number impregnated with a solution by which it could be ironed to the vest was discussed, and the idea abandoned in favour of the conventional number printed on either cotton or plastic, which could be sewn on and taken off. On the principle that generally the larger the number the better, a 10-inch number which took up almost the whole of the vest was the subject of experiment but proved, although best for identification purposes, too awkward for the competitor. A 7-inch number turned out to be the largest that could be adopted for practical purposes.

It was decided that every sport in which numbering was necessary should have an independent series of numbers. Competitors in each sport were numbered from 1 upwards.

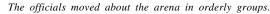
Exceptions were made in the case of the relay races, the different teams in which were allotted a common alphabetical identification. Competitors in the marathon and the two walking races were numbered from 1 upwards in the several events.


As firm orders had to be placed several months before the entries were received the general basis of an expectation of 75 per cent. of Helsinki entries was adopted. In a few cases it had to be amended, but generally the estimate was fairly accurate and no great amendment was necessary. An exception was the cycling road race, the entries for which were markedly underestimated and last-minute orders for numbers were required.

Water polo caps in six colours were ordered, but immediately before the beginning of the championships the Federation Internationale de Natation Amateur objected to the use of more than two colours—plain white and plain black. These were accordingly procured and teams exchanged caps between matches. For rowing, no numbers had been ordered until the last moment when it was deemed advisable to number the boats to identify the lanes. Sixty sets of one to four were then ordered for the boats. The rowing course crossed the centre of a lake and without identification, it was difficult at the distance to decide which lane a boat occupied.

#### Allocation of Numbers

It had previously been decided that countries would be allotted their numbers on receipt of entry forms, by the section dealing with entries and programmes, and that these allocations should be passed to a second section responsible for delivery to the teams, who would then take the numbers to the "make and mend" department at the Village for sewing to the competitors' vests and track suits. Because of a misunderstanding this procedure was not followed. numbers were allotted for every event. For instance in athletics, the 100 metres (men) started with 1 and were numbered consecutively through from 1 to 30 or 40, numbering for other events following the same procedure. This meant that some numbers running consecutively, say numbers 1 to 10, would cover three or four countries. This was found to be a clumsy device Providing complete lists of numbers proved long and laborious but too late to change. and the procedure is not recommended. In Melbourne it ended in late issues and an eleventh-hour rush of work for the sewing staff. It also meant that a country could and did have numbers throughout the whole range, and in order to give each Chef de Mission his correct allocation, seventy copies of the complete entry lists had to be duplicated. The original intention of numbering each country on receipt of its entry would have been more efficient and would have avoided a last-minute rush. The sections allocating and issuing the numbers should be adjoining each other. Here, they were in separate buildings which caused some unnecessary confusion.





#### SPORTS AND DEMONSTRATIONS

The original undertaking given by the Organizing Committee was to stage a programme similar to that of London in 1948. This, however, was modified by several sports introducing additional events into the 1952 Helsinki programme, and with two exceptions the events staged in Melbourne were identical with those at Helsinki. These two exceptions were:—

- (a) The transfer of the equestrian events to Stockholm
- (b) In swimming, the division of the breaststroke into two events—the orthodox breaststroke and the butterfly stroke. This applied to both men and women and increased the swimming programme by two events

The complete programme comprised 145 events. These were :—

# **Compulsory Sports**

Athletics:	Track, men	15 including 3 road events
	Field, men	9
	Track, women	4
	Field, women	5
Boxing:	·	10
Cycling:		6 including 2 road events (individual and team)
Fencing:	Men	6
C	Women	1
Gymnastics:	Men	8
•	Women	7
Modern Pentathlon:		2 individual and team
Rowing:		7
Shooting:		7 including Clay Pigeon
Swimming:	Men	9
<u> </u>	Women	8
Weightlifting:		7
Wrestling:	Free-style	8
-	Greco-Roman	8
Yachting:		5

# **Optional Sports**

Basketball:		1
Canoeing:	Men	8
	Women	1
Football:		1
Hockey:		1
Water Polo:		1

#### **Demonstrations**

In addition, under Rule 32 of the I.O.C., demonstrations of Australian Rules Football, being the national sport, and Baseball, being the foreign sport, were staged.

#### **Arts**

The compulsory Arts programme was also held, and details are given in the Fine Arts report.

# XVI OLYMPIAD

# **SPORTS PROGRAMME**

					No	ovemb	er							Dece	mber			
EVENT	VENUE	22 Thu	23 Fri	24 Sat	25 Sun	26 Mon	27 Tue	28 Wed	29 Thu	30 Fri	1 Sat	2 Sun	3 Mon	4 Tue	5 Wed	6 Thu	7 Fri	8 Sat
Opening Ceremony	Main Stadium	A																
Athletics	Main Stadium		MA	MA		MA	MA	MA	MA	MA	MA							
Basketball	Exhibition Building	N	AN	MAN		MAN	MAN	MAN	MAN	MAN	MAN							
Fencing	St. Kilda Town Hall		MAN	MAN		MA	MAN	MAN	MAN	MAN	MAN		MAN	MAN	MAN	A		
Football (Soccer)	Olympic Park and Main Stadium			A		A	A	A	A	A	MA			Α	A		A	A
Modern Pentathlon	Oaklands Hunt Club and various venues		M	M		M	A	M										
Weight-lifting	Exhibition Building		AN	AN		AN												
Boxing	West Melb. Stadium		N	AN		AN	AN	N	AN	AN	N							
Hockey	Olympic Park and Main Stadium		MA	A		MA	A	MA	A	MA	A		A			A		
Yachting	Port Phillip Bay					A	A	A	A	A		•	A	A	A			
Shooting	Williamstown Range and R.A.A.F., Laverton								MA	MA MA	MA MA		MA	MA	MA			
Rowing	Lake Wendouree, Bal- larat		MA	MA		MA	A											
Swimming	Olympic Park							AN	AN	MAN	AN		AN	AN	AN	AN	AN	
Wrestling	Exhibition Building							MN	MN	MN	MN		MN	MN	MN	MN		
Cycling	Olympic Park and road course, Broadmeadows												AN	N		N	M	
Gymnastics	West Melb. Stadium												MA	MAN	MA	MAN	MA	
Canoeing	Lake Wendouree, Bal- larat									A	MA							
Demonstrations	Main Stadium										A						A	
Closing Ceremony	Main Stadium																	A

M = Morning; A = Afternoon; N = Night; — Main Stadium

# **Daily Programme**

The timed daily programme was agreed, but last-minute modifications were necessary to football and hockey programmes due to entries being less than anticipated, and sessions in each were cancelled. Due to a replay, an additional hockey session was held on 1st December.

Bad weather on the 29th November caused the Finn dinghy event to be postponed to the 30th, which lengthened the yachting programme by one day.

Very rough conditions on Lake Wendouree on Saturday, 24th November, held up the afternoon events of the day's rowing programme and it could not be completed during that day. Permission was granted to complete the events on Sunday, 25th November.

# CO-OPERATION WITH INTERNATIONAL SPORTING FEDERATIONS

Complete co-operation with the International Sporting Federations is absolutely essential to the successful running of the Olympic competitions as the entire technical direction of the sports is within their control.

The Technical Department conferred with the Australian governing bodies and with each International Federation for their agreement at each stage of the preparations. Arenas, events, programmes and equipment all required their approval.

The rules of each Federation also had to be observed in the preparations, and last-minute changes, referred to in the previous section under Sports Handbooks, caused some difficulties.

In accordance with I.O.C. Rule 37, the International Sporting Federations appointed technical delegates to inspect the venues, equipment, &c. prior to the commencement of their sport. Because of the long distance to Melbourne and the financial difficulties of some Federations, the Organizing Committee agreed to pay the tourist return air fare or return first-class sea fare of one delegate from each Federation. The delegates appointed were:—

Athletics .. Mr. D. T. P. Pain (Great Britain) and Mr. A. Paulen (Holland)
Basketball .. Mr. R. W. Jones (Great Britain) and Dr. Ferenc Hepp (Hungary)

Boxing ... Lt.-Colonel R. H. Russell (Great Britain) and Mr. Emile Gremaux (France)

Canoeing .. Mr. Hans Berglund (Sweden) and Mr. H. Jespersen (Denmark)

Cycling .. Mr. Rene Chesal (France)
Fencing .. Mr. Charles Debeur (Belgium)

Football .. Sir Stanley Rous, C.B.E. (Great Britain) and Mr. K. Gassmann

(Switzerland)

Gymnastics . . . . Mr. Pierre Hentges (Luxembourg) and Mme. B. Villancher (France)
Hockey . . . Mr. Rene Frank (Belgium) and Mr. Henning Holst (Denmark)
Modern Pentathlon . . Colonel Sven Thofelt (Sweden) and General Gustav Dyrssen (Sweden)

Rowing ... Mr. Gaston Mullegg (Switzerland)

Shooting . . . Mr. E. Carlsson (Sweden) and Mr. K. A. Larsson (Sweden)
Swimming . . . Mr. Mario Negri (Argentine) and Mr. B. Sällfors (Sweden)
Weightlifting . . . Mr. E. Gouleau (France) and Mr. Bruno Nyberg (Finland)
Wrestling . . . Mr. Roger Coulon (France) and Mr. Dimitri Smoline (U.S.S.R.)

Yachting .. Mr. J. McGruer (Great Britain)



D. Bell, chief controller of officials, wearing the official uniform.

## JUDGES AND SPORTS OFFICIALS

Judges and officials were appointed by the Australian governing body of each sport in co-operation with the International Federation concerned. The proportion of Australian to overseas officials varied with each sport and its particular requirement. In some sports, there was a shortage of qualified local officials, whilst in others there was keen competition for appointment.

#### Uniform

All Australian officials wore identical, individually tailored uniforms consisting of grey slacks or skirt, blue blazer with Olympic insignia on the pocket, white shirt, blue tie with kangaroo and Olympic rings, white straw panama hat with blue band and Olympic rings, black shoes, except for Athletics, where due to the red track, brown shoes were worn.

Uniforms were paid for by the officials.

# Travelling and Housing

Officials came from all States of Australia and paid their own travelling and housing expenses, although many were accommodated privately with sporting associates.

A proportion of the cost of uniform and expenses was refunded to officials by the sporting bodies which each received a grant from the Organizing Committee.

# Leave of Absence

The Organizing Committee arranged with many employer organizations, including State and Commonwealth Governments, for officials to be given special leave without loss of pay or privileges, and the co-operation of these numerous employers is gratefully acknowledged.

Table of Officials.

Sport	International	Australian
Athletics Basketball Boxing Canoeing Cycling Fencing Football Gymnastics Hockey Modern Pentathlon Rowing Shooting Swimming Weightlifting Wrestling Yachting	13 13 26 11 7 6 13 42 22 9 27 23 64 22 41 6	315 56 107 57 53 165 48 42 60 106 50 28* 50 42 43 61

Grand Total—1,628.

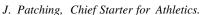
# STAFFS FOR COMPETITION REQUIREMENTS


It had been hoped that complete staffing of all arenas would have been possible from members of Amateur Sporting bodies. This would have brought them into close contact with the Games, but unfortunately this plan was not completely successful due to difficulty of getting leave from employment and other commitments, and it was necessary to employ a considerable number of men and women to undertake maintenance of arenas, equipment and dressing rooms.

# CONGRESSES OF INTERNATIONAL SPORTING FEDERATIONS


Arrangements were made to hold congresses and council meetings at the University of Melbourne for International Sporting Federations during the Games. The facilities which the University provided lent both dignity and comfort to the proceedings.

The International Sporting Federations which used the University's lecture theatres and other rooms were the athletic, basketball, boxing, canoeing, hockey, modern pentathlon, swimming, weightlifting, wrestling, and fencing organizations. The International Rowing Federation held its congress at Ballarat. The British Empire and Commonwealth Games committee and the Asian Games committee also met at the University.





<sup>\*</sup> Does not include scorers and markers (212).



In the camera room at the Velodrome, Charles Sickert (right) of Omega, studies a print.

#### TIMEKEEPING AND PHOTO-FINISH

Trouble-free and accurate timing is a basic necessity to the success of the Olympic Games and one of the first decisions taken by the Organizing Committee was to entrust the timekeeping to the same firm which has undertaken the task at each celebration since 1932.

Accordingly, in 1952 a contract was signed with "Omega", Louis Brandt and Frère S.A. of Switzerland, which co-operated to the extent of flying its timekeeping squad of ten men and 32 cases of timing equipment valued at £110,000 from Switzerland to Melbourne free of charge.

In addition to the familiar stopwatch, split second hand timer and chronographs, of which 232 were provided, the battery of timing instruments included 33 optical and electronic devices, evidence that the requirements of sports timing had gone well beyond the capabilities of conventional timing devices. While the great timing development at the 1952 Helsinki Olympic Games was the Racend Omega Timer, Melbourne saw the revolutionary innovation of electric timing in swimming. For the first time in the history of Olympic Games, swimming


times were taken electrically by special device, the Omega Swim-O-Matic timer, constructed in co-operation with F.I.N.A. As the 24 individual electric timers—3 per lane-were put into motion automatically at the shot of the gun, it meant that the swimmers started with a handicap of one to two-tenths of a second in comparison with competitors at previous Games, where the reaction time of the human timekeeper was included. This, however, did not prevent innumerable records being broken in Melbourne.



The battery of timing apparatus at the Pool.



The Racend Omega Timer.



The photo-finish—Broken lines (l)are wire conveyors from camera to processing room (2), and on the side of the track (3) is the spinner.

The photo-finish pictures were provided by the Racend Omega Timer, an instrument created in co-operation between Omega, Switzerland, and the Race Finish Recording Company in London. While the quartz clock incorporated in the camera calibrates a time track along the bottom of the film, the contestants are successfully registered on the moving film as they cross the finishing resulting line. The picture, developed, enand larged printed within 90 seconds of the end of the race. shows the order of arrival as well as the time of each contestant actually to 1/100th of a second. So as to ensure the quality of the pictures, the camera had to be placed at the minimum vertical angle of 30 degrees to the finishing line. This meant that a small dark room had to be built on the roof of the Members' Stand at the Main Stadium. At the Velodrome, a temporary

tower was erected in the centre of the arena and processing done in rooms fitted specially under the stand. For the cycling road race, a similar tower was built and the processing was carried out in a mobile dark room.

The Organizing Committee wishes to express its gratitude to the Omega Company, and in particular to Mr. Charles Sickert, for their whole-hearted co-operation.



The Scoreboard showing results of the final of the women's 80 metres hurdles. A public clock is incorporated in the upper portion of the board. A separate dial to the left is the time indicator for Football and Hockey. Victory flags can also be seen.

# **SCOREBOARD**

The Main Stadium's normal use had been for cricket and Australian Rules Football. A permanent feature of the ground was a Scoreboard for these sports, which comprised a number of roller blinds showing figures, and hinged shutters to which names could be attached. The display area was approximately 1,200 square feet. To convert this board to the purposes of the Games, the hinged shutters were replaced by 270 blocks of electric globes forming letters and figures 18 inches high. Where a letter was to be shown, a package unit of 35 globes with a switch attached was installed; for a figure, a unit of 26 globes.

The switches comprised a drum rotating to present the required letter or figure at an opening. After the rotating drum was set the blocks were lighted, either individually or in series, by a second switch.

On the upper section of the board the message was painted—

The Olympic movement tends to bring together in a radiant union

All the qualities which guide mankind to perfection.

Baron de Coubertin.

Below this were eight rows of lights :-

Row 1—event number and name; heat or other details

Rows 2—7—competitor's number and name; country; time (in field events, distance or height in metres and feet)

Row 8—the present World Record for the current event

Any row could be set up individually and switched on when required.

Operation of the board was undertaken by the installing engineer and required eleven operators working at different levels, the inside height of the board being 26 feet. One operator was allotted to every line. Other supervizing operators were in direct touch with the Arena Manager who supplied placings and times, and with the athletic liaison officer who was able to give advance information on placings, and also check the lights showing, which were unseen by the operators inside.

Every operator had to be and was alert. He was able to see the events and pick out for himself the information required for his own line. The board was therefore in many cases ready to be switched on immediately official notice was received, and before announcement over the public address system, except where delayed by protest or photo-finish. In the latter case the word PHOTO appeared on the board.

The sprint heats presented some difficulty and it was found better to show only the three qualifying place-getters.

Of the 9,000 globes used, only one had to be replaced during the two weeks. The globes were 240 volts, 25 watt clear and even in bright sunshine could be read easily.

#### RESULTS SERVICE

As soon as possible after the conclusion of each event the Arena Manager delivered to a teleprinter operator the complete results of the event. Details of progress (if applicable) and other information during the event were also handed to the operator. The communications service then took over the distribution. The sporting officials' responsibilities ended on delivery of the information to the teleprinter operator.

#### **COMMUNICATIONS**

This is dealt with in detail under Communications.

#### **PUBLIC ADDRESS**

Public address equipment was provided at each venue, mobile equipment being used where suitable. Generally existing installations even in the newer arenas were not suitable for Olympic purposes and had to be considerably improved and additional leads and microphone points installed.

The system at the Main Stadium was the largest ever to be installed in the southern hemisphere. Approximately 600 loudspeakers were used to provide a low level sound and announcement system, giving even coverage throughout the stands and arena.

The arrangement of seating being partly in the open and partly under cover, presented a number of problems. Another factor to be considered was that loudspeakers could not obstruct the view of spectators, which ruled out attaching speakers to the arena fence.

For the covered seating a total of 90 circophones were installed. These were of cast aluminium, bell-shaped and contained an 8-inch speaker. Each circophone could absorb 6 watts which was occasional peak load. The open seating in front of the Scoreboard and on the top tier of the new stand was covered by 38 sound columns using 6-inch speakers and absorbing 24 watts each. The arena was covered by 10 sound columns using 8-inch speakers and absorbing 48 watts each.

Considerable care had to be taken to prevent a fault on the speaker lines causing an interruption to the system. The equipment was housed in a stand diametrically opposite the parade entrance, and separate lines ran each way around the ground to the parade entrance but were not connected, thus the ground was divided into two separate areas. To provide a further safeguard a line from each amplifier was run to every part of the ground with alternate speakers connected to different lines and, in addition, speakers were divided into groups and linked separately to switches in the equipment room. If an amplifier failed, volume was reduced but no area was completely dead.

The main amplifiers were fed from a dual six-channel mixer with separate power supplies to each and both having two independent output stages. One output from each mixer was taken via a changeover key allowing selection of alternative outputs to a network which combined the output of each mixer and passed them on to the main amplifiers. A switch panel allowed any of the three amplifiers to be put on either speaker line, or in the event of an emergency both lines on one amplifier. The alternative outputs were sent down lines to the main telephone frame for distribution to studios for monitoring purposes.

Twelve microphone positions with duplicate microphones were installed, each with their own pre-amplifier and separate line back to the mixer in the equipment room. All lines were in armoured cable and several ran under the track. The fitting of pre-amplifiers enabled the programme from each microphone to be transmitted at telephone level, which removed any possibility of interference from telephone, broadcast, television or timing equipment.

During the Opening and Closing Ceremonies it was necessary to use various microphones, some for announcements of only a few seconds duration which did not allow time for adjustments of gain controls. However, a key switch on the mixer panel simultaneously turned on a channel and operated a relay which turned off or reduced volume of the loudspeakers in the immediate vicinity of the microphones being used.

# **ANNOUNCEMENTS**

The three official languages of the Melbourne Games were English, French and Spanish. All publications and notices were issued in these three languages. The decision as to languages to be used for public announcements was left until only a few weeks before Opening Day when it was decided to use only English and French. Spanish was not used because demand did not seem to warrant its use, and it was desirable to limit the actual time of announcements to a minimum, thus lessening the possibility of distraction to competitors.

#### PHOTOGRAPHY INSIDE THE PLAYING AREAS

Entry of both still and movie photographers to the playing areas had to be very severely restricted and although they all co-operated wholeheartedly, there were occasions when some interference and distractions took place.

Whether it is possible to cover adequately the events from outside the arenas is perhaps doubtful, but it would certainly be preferable from the sports promotion point of view, as the uncontrolled movement of groups about the arenas can be most disconcerting and certainly detracts from the spectator value.

Adverse criticism was also levelled against the dress of many of the photographers which contrasted sharply to the general neatness of the officials.

#### ACCOMMODATION FOR COMPETITORS AND OFFICIALS

The provision of space for competitors and officials to view their own or other sports was one which gave the Organizing Committee considerable difficulty. Fifteen hundred seats with additional open space were reserved at the Main Stadium for competitors of all sports and entry was permitted on production of badge and identity card.

Entry to venues other than the Main Stadium, apart from competitors and officials of the particular sports concerned, had to be restricted due to lack of space.

#### **REFRESHMENTS**

The competition sessions were arranged so that competitors could generally return to the Village for all main meals, but packed meals were available when this was not possible.

Refreshments had to be supplied to competitors during four road events, the marathon run, 20 and 50 kilometre walks and cycling road race. Each feeding station was stocked with a comprehensive range of drinks and foodstuff with any special request or personally supplied article being placed in a tray against the number of the competitor to aid identity.

Many officials were, however, on continuous duty and facilities had to be provided for them. These were arranged by the Housing and Catering section, and the Technical Department's only responsibility was the issuing of cash vouchers which the officials exchanged at the cafeterias and dining rooms. The general principle was that vouchers were supplied to cover meals from time of reporting until finishing duty; for instance those officiating at morning sessions and continuing in the afternoon were supplied with lunch and afternoon tea, and those working afternoons and evenings were given afternoon tea and dinner.

#### INTERPRETERS

An interpreter service in all major languages was provided at the Village and at all venues, but as had been found at previous Games held in English-speaking countries, the service was not extensively used.

#### **ATTACHES**

The nature and variety of the Attaches' duties preclude any clear definition of the qualities required for appointment as Attache to an Olympic team.

Some teams required their Attache to be an executive, second only to the Chef de Mission. Others relied on the Attache to arrange entertainment and social contacts inseparable from presentation of the Olympic Games. Some used their Attache only as an emergency chauffeur and general messenger; and a small number virtually did not use their Attache at all.

It is regarded as important that every National Olympic Committee intending to send a team to the Olympic Games should assist the Organizing Committee by appointing its Attache at least six months before Opening Day.

The desirable qualifications are—ability to speak the national language of the host city and that of the team to which he is attached; an intimate knowledge of the host city, its environs and its people; executive or administrative experience; freedom from all business and other commitments during the period of the Games (most of the Attaches in Melbourne gave almost their full time for at least a month), and a general knowledge of sport and sportsmen.

Some of the Attaches appointed from overseas and interstate lacked knowledge of Melbourne and were perhaps not able to offer the same opportunities for team hospitality and sightseeing as a resident. Many Attaches had clearing-up tasks to be completed after the departure of their teams.

Although it appears to be general practice to turn to the Consular Corps for Olympic Attaches (and that group provided many in Melbourne) Diplomats and Consuls have already sufficient responsibilities to their nationals during the Games and should not have this additional burden imposed on them. In Melbourne, the Junior Chamber of Commerce provided a group of enthusiastic Attaches.

At a general meeting of Attaches early in June, 1956, convened by the Organizing Committee, executives from each division gave a resume of their divisional activities. At this meeting the Technical Director suggested formation of an Attaches Committee. The Attaches appointed from the Junior Chamber of Commerce had formed a small committee several months earlier and were already active. As a result, a meeting was held on 19th July, 1956, and an executive committee was formed comprising Mr. J. R. Marriott (Trinidad), chairman; Mr. P. Howson, M.H.R. (Kenya-Uganda), vice-chairman; Mr. D. Salim (Indonesia), vice-chairman; Miss D. Watkins (Uruguay), treasurer; Mr. M. Verden (Bahamas), secretary; Messrs. C. le Bas de Plumetot (France) and V. Nollis (Viet-Nam). Several other members were co-opted later.

The Committee commenced a training programme through the medium of weekly lunch-time meetings at which a guest speaker (usually from the Organizing Committee) examined some aspect of the Games and answered queries. In alternate weeks, tours were arranged to inspect venues, training facilities and accommodation.

An active Attaches' Committee ensures that all Attaches are fully trained before the Games, at little cost in time or money to the Organizing Committee. It induces a spirit of comradeship, enables the Attache to meet the executives of the Organizing Committee and develops respect and friendship. Although membership of this Committee was voluntary and involved subscription, all eligible Attaches joined. Social functions were held and a distinctive tie was designed and manufactured for members.

The Organizing Committee is greatly indebted to the Attaches for their help and complete co-operation. They all gave of their best efforts to make the visit of their teams to Melbourne as happy and interesting as possible.

# Appointments were as follows:—

International Olympic Committee, W. Rawlinson Afghanistan, P. W. Alexander Argentine, H. S. Taylor-Rogers Australia, C. J. Gray Austria, F. L. Berger Bahamas, E. R. Hayman Belgium, R. Vanderkelen Bermuda, M. Verden Brazil, R. H. Sheppard British Guiana, W. L. Hilyard Bulgaria, M. D. Daphinov Burma, Captain Tin Thein Lu Canada, G. Young Ceylon, B. de la Harpe Chile, S. Moder China, Republic of, S. C. Chang Colombia, J. J. Rico Cuba, J. D. Nicholls Czechoslovakia, B. Hala Denmark, J. S. Shaw Ethiopia, H. Wexler Fiji, A. L. Cook Finland, J. E. W. Fawcett France, C. le Bas de Plumetot Germany, Baron G. A. von Nordegg-Rabenau Great Britain and Northern Ireland, J. Baillieu Greece, E. Gorman Hong Kong, A. G. S. Gibbons Hungary, J. Molnar Iceland, G. P. Gillespie India, H. L. Mallows Indonesia, D. Salim

Iran, E. P. Purcell Ireland, J. L. Mulrooney Israel, A. Masel Italy, Marquis G. Serafini Jamaica, F. Tupper Japan, Y. Yamamoto Kenya-Uganda, P. Howson Korea, Lincoln Hoon Kim Liberia, C. D. Johnstone Luxembourg, H. Snelleman Malaya, N. M. Vasagam Mexico, T. S. Craddock New Zealand, T. Cleary Nigeria, A. Cooper North Borneo, J. W. Keck Norway, E. A. Alstergren Pakistan, A. D. Bashir Peru, C. N. McKenzie, Philippines, R. Cooper Poland, W. Rolski Portugal, L. de Oliveira Aquilar Puerto Rico, A Barbeta Rumania, J. H. Hillston Singapore, S. L. Guilfoyle South Africa, N. Banks Sweden, C. W. von Knorring Thailand, H. I. Fader Trinidad, J. R. Marriott Turkey, J. D. R. Doyle U.S.A., P. M. Hamilton U.S.S.R., P. Sobolev Uruguay, Miss D. Watkins Venezuela, Miss W. Bond Viet-Nam, V. Nollis Yugoslavia, P. Cocich

#### MEDICAL AND FIRST-AID FOR SPECTATORS

This is dealt with in detail under Medical Services report.

#### SERVICES PARTICIPATION

The Armed Services of the Commonwealth of Australia gave valuable assistance to the Organizing Committee, not only in the Opening and Closing Ceremonies and on other formal occasions, but also in the conduct of the competitions and in training, housing and other activities.

# Navy

The Royal Australian Navy, South-East Australian Area, provided manpower for—

Street lining during the progress of the Duke of Edinburgh

Guards of honour

Marshals, usherettes and messenger service at venues

Electronics technical personnel

Bands for ceremonial occasions

Sick-bay attendants at venues

The Navy was responsible also for certain services, mostly of a specialist character. It evolved, produced and laid marker buoys for the yachting courses. It produced a chart for yachting competitors. It provided three warships (H.M.A.S. Warramunga, Swan and Sprightly) to act as starter vessels and to accommodate the Judges, established and manned a radio communication centre at yachting headquarters and manned smoke float launches and control boats on the courses. The Navy also provided sentries and general assistance at Yacht Clubs, and stored the Finn monotypes as received from the builders until their distribution to competitors.

A total of 1,009 officers and men was employed.



H.M.A.S. Warramunga of the Royal Australian Navy acted as starting and committee vessel. Progress board is on the forward deck.

#### Army

The Army provided personnel for—

Camp staff and guard, Heidelberg Village

Rifle range markers, ambulance and other staff

Six bands for the Opening and Closing Ceremonies and other ceremonial occasions

Teleprinter operators and telephonists at the Main Stadium and other venues

Mobile wireless net for progress results of road events

Ushers and usherettes at Royal Box and elsewhere in the Main Stadium

Traffic control, assisting Civil Police during road events and arrival and departure of the Duke of Edinburgh

Medical staff at Village and venues

Survey of competition courses

Supervision of works at rifle range

Torch Relay transport

Drill instruction of Australian team

Supervision of V.I.P. ante-room, Main Stadium

Barrack stores worth about £150,000 were issued to the Heidelberg Village; tents and other stores to the venues. Equipment lent by the Army included refrigerators, radiators, prefabricated huts, vehicles and hospital equipment.

The Army designed and supervised the conversion of the rifle range to metric shooting and special targets. Eleven training depots, with two in reserve, were extensively used as training venues. These were brought up to Olympic requirements by the Organizing Committee.

#### Air Force

In addition to hospital equipment at the Heidelberg Village, the Royal Australian Air Force provided ambulances, staff cars and other vehicles, heavy, medium and light, including photographic trailer with X-ray equipment and dark room, radio truck and track dryer developed from a jet aero engine. It developed and tested the shock mounted flame holder for the carriage of the Olympic Torch from Darwin to Cairns and transported it.

The Royal Australian Air Force band played on ceremonial and other occasions on twelve days, including Opening and Closing Ceremonies.

Other assistance included:—

Erection and maintenance of administrative facilities for the cycling road race

Installations, including walkie-talkie radios at Lake Wendouree

Ambulances for road events

Signals staff for modern pentathlon

Traffic control, trap loaders, &c. for clay pigeon shooting

Checking of electrical wiring in fencing equipment

Crash launch and crew for yachting

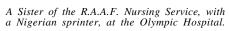
Supervision of athletic training track at Heidelberg Village

Air Training Corps cadets as runners for press organization at various venues

Staff and facilities for air traffic and Airport



One example of Army co-operation. The Signal Corps manned the results room.





#### YOUTH ORGANIZATION

The Youth Organization of the Games proved an invaluable and efficient service through the medium of Boy Scouts, Girl Guides and members of the Air Training Corps. The Air Training Corps personnel were most in evidence on duty with the press section, under the general superintendence of Flight Lieutenant R. L. Davis. About 450 assisted daily as guides for journalists and broadcasters, sorting results, filing copy and performing other duties at all venues. Some 250 Girl Guides volunteered for a service controlled by Miss C. Broadhurst, Training Adviser for Victoria, chiefly for the women athletes at the Olympic Village, acting as guides to athletes and official visitors, assisting with shopping and other activities.

The Boy Scouts' Association, whose Deputy Chief Commissioner, Colonel A. G. Oldham, acted as co-ordinator of the Youth Organization, put 3,500 members into the "Olympic Good Turn", for which it proffered its services as early as November, 1955. In general, districts were asked to provide services at various venues and special sections. The scouts paid their own fares but were given meals wherever this was practicable. Volunteers were expected to give at least two days; most made themselves available much longer. The first scouts were rostered at the Village six weeks before the Games began. Eventually, while the Games were in progress, 500 were on duty every day.

Chiefly employed as messengers, they were used by Arena Managers as assistant ushers, parking attendants for official cars, adding-machine operators, and in the appropriate venues performed such special functions as holding canoes or replacing obstacles in the modern pentathlon.

Scouts were on duty at 90 per cent. of the venues. In every case, the Arena Managers expressed the greatest satisfaction with their work; in fact, as the Games progressed, all asked for more scouts. The following are some of the duties allocated to the scouts:—

Opening the door of the car of the Duke of Edinburgh when he arrived at various official functions

Collection of medals and distribution to the arenas and to the point where the Victory Ceremony was held

Assisting in the section responsible for the reception of distinguished visitors. Acting as guides for the delegates to the Sporting Federation Congresses at the Melbourne University

Assisting lost children taken by police to various points near the arenas. Rovers were responsible for getting them to the railway station or to depots established in the city until parents could be contacted, usually over the radio

Assisting at St. John Ambulance First-Aid posts

At the Main Stadium receiving and distributing results received from other venues

Assisting operators of the film units in caring for their gear, and taking exposed film to waiting motor cycles outside the venues for despatch

In the operation of the Omega clocks

At the Village, scouts and guides delivered more than 1,000 messages and packages a day; on one day they also sorted and distributed 25,000 blank aerogramme letter forms on the basis of four for each athlete. Guides assisted in tea-making, ironing, pressing, sewing and bed-making. Scouts of school age were allowed two days off from school to work at the Village. It was found that only boys over 13 were satisfactory. Only girls over 15 were employed. Scouts and guides began duty at 8.15 a.m. and left the Village by 5.15 p.m.

The organizers of this " good turn " were proud of the way their tasks were tackled. Many letters of thanks were received.

Nearly all the boys came from the metropolitan area of Melbourne or from Ballarat (where the rowing and canoeing events were held), but in order to make this at least a token effort by the scouts of Australia, fifty scouts from other States were invited to participate. Some of these travelled up to 3,000 miles to attend, and all States were represented.

Guides and scouts were issued with a special Olympic scarf, maroon in colour, and bearing the badge of the XVI Olympiad. Each participating unit of the three organizations received a certificate from the Organizing Committee.

#### **POLICE**

The Games bring to the Host City many administrative problems, in all of which the civic authorities are vitally concerned. Melbourne, no less than any other city, had to deal with all the difficulties associated with massing of people and transport. Appreciating these problems the Organizing Committee, from its inception, sought and gained the co-operation of the Victoria Police Force, a State-wide force with headquarters in Melbourne. Inspector J. Birney acted as liaison and co-ordinating officer.

One-third of Victoria's entire police strength was brought to Melbourne for 16 days of hard but memorable duty, and two days before Opening Day a police contingent, 1,000 strong, led by their lance-bearing Mounted Troopers, marched through the city for review by local and visiting dignitaries.

The police assisted the Organizing Committee in three ways. Firstly, by establishing temporary police stations at villages and venues; secondly, in controlling car parking and arrival and departure of spectators; thirdly, by actively assisting in control of events and ceremonies.

A police station was opened at the Olympic Village, Heidelberg, and gave sterling service manned by a Sergeant with twelve men and two policewomen who had been chosen for their ability to act as interpreters.

At the Main Stadium three temporary police offices were established, controlling about 100 police and crime investigators, and also undertaking the usual police tasks of looking after lost children and property. Attempts to sell tickets at black-market prices were promptly quashed.



Mounted Troopers of the Victoria Police on escort duty.

The police and organizers had some of their tasks made considerably easier by the Main Stadium and Olympic Park being surrounded by open parklands which were made available for car parks. Controlled by foot police, equipped with walkie-talkie radio sets, cars were directed into proper channels with complete absence of confusion. The general orderliness of motorists of all nations impressed everyone.

Although not strictly part of the Games, the first special demand on the police was for 700 men to line the 10 mile route from Melbourne Airport as His Royal Highness, the Duke of Edinburgh, was ceremoniously escorted to Government House.

At the same time the Torch was approaching Melbourne under continuous mobile police escort, and in each provincial city enthusiastic crowds had to be controlled.

On Opening Day 90 police ensured that the convoy of 163 buses moved without delay from the Village to the Main Stadium.

The three athletic road events, for which the roads were not closed to traffic, required assistance from foot and mobile police—using both cars and motor cycles. Careful protection was given to competitors by the motor cycle police, and the foot police were completely successful in holding back crowds and controlling traffic at intersections until the competitors had passed.

The Police Force, like every other organization, accepted the added responsibilities, and by kindness and tact won the appreciation of the public, and the thanks of the Organizing Committee.

# **OLYMPIC HYMN**

A world-wide competition was conducted by the I.O.C. to find the score of a new Olympic Hymn of between three and four minutes duration. The words were prescribed by the I.O.C. and were extracts from *Pindar*. Prizes offered were a commemorative medal and 1,000 dollars which was presented by S.A.S. Prince Pierre of Monaco.

Universal interest was created and 387 compositions from 40 countries were received, including 6 from Australia. The winning composition by Michal Spisak, a Polish composer residing in Paris, was presented first in Melbourne during the Solemn Opening of the I.O.C. Congress, then as part of the Opening Ceremony, and finally during the Closing Ceremony as the Olympic Flag was lowered.

#### NATIONAL ANTHEMS

In December, 1954, all nations were asked to supply the Organizing Committee with the music of their National Anthems scored for military bands, so that there should be no doubt as to the correct anthem for any particular nation. A further letter was sent in August, 1955, to those nations who had accepted the invitation and had not supplied their anthem. Eventually all anthems were received but in many different forms—symphonic score, piano score, gramophone record or tape recording.

The I.O.C. at its meeting in 1955 decided that no anthem should last longer than one minute. It was thus necessary in some cases to abbreviate the anthems that had been provided, and this work was entrusted to Squadron Leader L. H. Hicks, Director of Music of the Royal Australian Air Force.

To reduce the anthems to within the specified playing time entailed omitting sections to ensure closing on an acceptable cadence. Some, such as *God Save the Queen* and *The Star Spangled Banner* were easily arranged because shortened versions were in constant use, but in the case of lengthy anthems which could not be suitably closed half-way or at another similarly desirable point, it was necessary to cut part of the body of the anthem to include the final bars. Where an anthem was of three or four verses differing in treatment, the best arrangement of the verse under a minute was selected, as for instance, in the case of the U.S.S.R. anthem.

All anthems were scored for a full military band, copies of which were made for bands playing at outdoor venues. Tape recordings were made by the Central Band of the Royal Australian Air Force and sent to the Organizing Committee which had discs made for use at all indoor venues. The entire work took six months.

The scores of the anthems are now in the archives of the Central Band, Royal Australian Air Force, Laverton, Victoria and the master copies of the recordings are in the possession of Amalgamated Wireless Australasia Ltd.

7 97

#### VICTORY CEREMONIES

Victory Ceremonies in accordance with I.O.C. new Rule 58 took place at the various arenas as soon as possible after the conclusion of each event, with the exception of the modern pentathlon and the road cycling team event, when the Victory Ceremonies were held in the Main Stadium on the day after the completion of these events. The anthems were played by bands from the Australian Army, Navy, and Air Force, with the Royal Papua and New Guinea Constabulary Band also participating. At indoor venues where it was not possible to use a band, disc records were used successfully.

It is not perhaps generally understood that the medals are awarded by the I.O.C. who reserved to themselves the privilege of making the presentations. Mr. Avery Brundage endeavoured to be present at as many Victory Ceremonies as possible and personally presented the majority of the medals but, due to distance between venues and the difficulty of estimating times of completion of events, other members of the I.O.C. assisted Mr. Brundage, Vice-Presidents Armand Massard and the Marquess of Exeter officiating at a number of Ceremonies. On occasions these members attended together and, where possible, presented medals to their fellow countrymen.

The Boy Scouts were given the honour of bearing the medals to the Victory dais. The medals were carried on presentation cushions of green and gold (the Australian colours) by one scout who was flanked by two others acting as escorts. Each morning a senior representative of the Boy Scouts Association collected the medals for that day's presentations and delivered them to the respective venues where other scouts waited until presentations were completed. This method of distribution proved completely successful.

The procedure adopted was for the Victory Ceremony to be announced over the public address system while the stewards were bringing forward the medal winners who then stood at the rear of the Victory Dais. At the same time three scouts advanced—one carrying the medals and two acting as escorts. On the I.O.C. delegate being ready to make the awards the recipients were called forward in order, and, on stepping to their correct positions on the dais, the medals were presented. Immediately afterwards, the group on or near the dais turned towards the flag staffs and stood to attention while the flags were being raised, and the anthem played. The national flag of the winner was raised on the centre pole, second place-getter's on the right-hand pole, and third on the left—the three flags reaching the apex of the poles simultaneously.

Victory Ceremonies were completed without any difficulty except at the cycling road race where unfortunately, due to a misunderstanding, a band did not arrive to play the anthem and owing to distance from the city, disc records could not be sent in time. However, the presentations were made for the individual event and the winner's anthem (Italy's) sung by groups of Italian officials and spectators.

On two occasions presentations were made by sports officials. This was due to anxiety of the moment rather than any intention to disregard the International Olympic Committee.



The three prize medals shown on a green and gold presentation cushion.

# MEDALS, DIPLOMAS AND BADGES

# **Prize Medals**

The design for the prize medals which was adopted by the International Olympic Committee for the Amsterdam Games in 1928 and struck for each subsequent Games, was again agreed upon. The original design was modelled by Professor Cassiole of Florence, Italy. The only alteration was to change the appropriate wording to "XVIth Olympiad Melbourne 1956".

Winners of individual events and members of winning teams were awarded silver-gilt medals; second and third in each category were awarded silver and bronze medals respectively. The rule as to the award of prize medals reads, *inter alia*—

"... In team events only members of the first, second and third teams who have participated in the final or 3rd-4th match respectively shall be awarded the silver-gilt medals, silver medals and bronze medals and diplomas. Those who have represented the first, second and third teams but have not participated in the final or 3rd-4th match are entitled to receive a diploma. No competitor shall receive more than one medal for the same performance in a combined individual and team competition."

It was the intention of the I.O.C. that this rule should apply to Melbourne, but as it had not been enforced for the equestrian events at Stockholm, which formed an integral part of the Games of the XVI Olympiad, it was therefore decided that the old rule whereby athletes were entitled to more than one medal for the same performance should also apply at Melbourne. This rule, however, merits careful study with a view to clearer expression for future organizers since it contains ambiguities; in boxing, for instance, the losing semi-finalists in each weight category do not fight off for third place and are judged to be equal third.

There are, moreover, different views as to what constitutes a reserve. Only by defining in the rule those sports which are entitled to claim additional medals, will the anomalies be rectified. It should also be defined which are the team events. Are eights, fours and pairs, for example, in rowing to be classified as team events? Similarly, why are pairs in canoeing classified as team events and the tandem event in cycling as an individual event?

In gymnastics team events, more competitors than the scoring number of five are allowed to compete in a team. Should those which follow the scoring five in a team be awarded medals or should they be treated as reserves?

The I.O.C. new Rule 41 which lays down that medals must bear the name of the sport concerned, was brought into operation in June, 1956. As the prize medals had already been manufactured by this time, the President of the I.O.C. agreed that this section of the rule should be waived for the Melbourne Games.

Prize medals were ordered and distributed as follows: silver-gilt ordered, 280, distributed, 273; silver ordered, 280, distributed, 273; bronze ordered, 290, distributed, 281.

Additional bronze medals were required because the I.O.C. ruled that both of the losing semi-finalists in each weight category of boxing should receive bronze medals rather than fight a deciding bout.

Prize medals were presented in velvet-lined cases. The cases were cream with a label in blue for first, in red for second and in green for third.


# **Diplomas**

The final choice of a design for the diploma incorporated the Coat-of-Arms of the City of Melbourne with its motto *Vires Acquirit Eundo\**, from an engraved die.

Imposed over the Coat-of-Arms was the Olympic motto, then the words "Diploma Olympic Games Melbourne 1956," and below these were three lines left for details of place, event and name to be completed.

Beneath the main design were the signatures of Mr. Avery Brundage, the Right Honourable R. G. Menzies, and the Honourable W. S. Kent Hughes, with two branches of wattle surrounding the whole.

The Olympic rings were in the top centre, printed in silver and embossed. The inks used were non-greasy moisture set in four shades of grey with black, and blue-black for signatures. The over-all size of the diploma was 23 inches wide by 17½ inches deep, and printed by letterpress on pure white arctic ivory paper. Four thousand were ordered.



The Olympic Diploma.

The original intention was to handwrite the details on each diploma, but due to the numbers involved a faster method was sought and a leading typewriter company produced a machine with specially large type (3/16 of an inch) which was found to be satisfactory and had the advantage of speed and economy.

Diplomas were issued in accordance with Rule 41 of the I.O.C. which provides for them to be given to :

- (1) First to sixth individual place-getters, and members of teams placed one to six.
- (2) Non-competitors officially attached to teams, but only up to a percentage as laid down in Rule 36.
- (3) International Federation officials if certified by their Federations.

The completion of the diplomas proved a much longer and more difficult task than anticipated and brought to light a number of interesting points, among them :—

- (1) The difficulty of agreement on translation and spelling of names
- (2) The incomplete records kept particularly of team events
- (3) Some International Federations taking their records back to their headquarters, which involved considerable correspondence to settle even minor points
- (4) Each team which had exceeded its Rule 36 quota of officials had to be asked to nominate those to be given diplomas. This took several months
- (5) Similarly each International Federation had to be asked to confirm the names of officiating members. This also took considerable time to complete

Both the latter points should have been settled before teams and Federations left Melbourne.

Diplomas were individually packed in cardboard tubes and sent in bundles of approximately 20 to each National Olympic Committee. Unfortunately some were lost in transit and others damaged; all were replaced. In the light of experience a smaller diploma would probably have travelled more safely and in better condition.



Certificate issued for local assistance.

# **Badges**

The symbol of the Organizing Committee was used for the badges, which were  $2" \times 11/4"$  in size. Coloured ribbon, appropriately stamped, denoting the category of the wearer or his sport was attached to each badge.

Once again the principle was adopted of using the badges for souvenir and identification purposes only and not to admit the wearer to any venue.

It was also decided that where a recipient, because of the positions he held, was entitled to more than one badge, he would be given the badge and ribbon corresponding to the highest Olympic position held.

Numbers were estimated by referring to previous celebrations of the Olympic Games and by correlating these figures with the numbers expected to attend in Melbourne. In addition, every Australian sporting governing body provided a list of its officials and appropriate numbers were ordered.

Examples of badges, with commemorative medal below.



Four types of badges were provided instead of three as at previous Games, because it was felt that the competitors should be grouped separately and given a distinctive badge. The following types of badges, therefore, were issued:—

- (a) Gilt with white enamelled border and with enamelled rings, torch and Australia
- (b) Silver oxidized with blue enamelled border and with enamelled rings, torch and Australia
- (c) Silver oxidized with maroon enamelled border and with enamelled rings, torch and Australia
- (d) Bronze with dark green enamelled border and with enamelled rings, torch and Australia

For guests of honour and high officials

For sports and team officials

For competitors only

For press, photographers, broadcasters, and television and filming operators.

The number of badges ordered and issued are listed at the end of this report.

#### **Commemorative Medals**

Mr. Andor Meszaros of Melbourne, by birth a Hungarian but now a naturalized Australian, submitted the design which was accepted for both obverse and reverse of the commemorative medal. The obverse depicts in relief a design of athletes marching in pairs following a single figure bearing a banner with the Olympic device of rings and the motto of the International Olympic Committee *Citius, Altius, Fortius*. The reverse is a reproduction in relief of the Coat-of-Arms of the City of Melbourne surmounted by the five rings and bearing the inscription "Olympic Games Melbourne 1956".

The medal is in bronze, 5/32 inch in thickness with a diameter of  $2\frac{1}{2}$  inches.

As most of the recipients of badges were entitled also to commemorative medals, the numbers were related. Badges and commemorative medals, moreover, were distributed jointly and on the same basis; 12,250 were struck in bronze and were issued in plastic cases. A summary of details relating to the number ordered and issued is at the end of this report.

# Method of Distribution

The following method of distribution of badges and commemorative medals was adopted :—

International Olympic Committee.—Sent to each member individually at his hotel

Sports Officials.—(a) International: By the respective International Federation upon submission of a list of personnel involved

(b) Australian: By the secretary of the Australian governing body

Presidents, secretaries, and members of National Olympic Committees, team officials and competitors.—Badges and commemorative medals for these groups were handed to representatives of each national team after receipt of the nominal roll containing names and categories of the complete delegation

*Press.*—By the Press Department of the Organizing Committee. The press were not entitled to commemorative medals

Attaches.—By the Organizing Committee at a meeting of attaches three weeks before the commencement of the Games

Other groups.—By the Technical Department

Plastic Badges.—In addition to the enamelled badges ordered, it was decided to provide plastic badges to distinguish lesser officials and interpreters. Thus 1,350 badges labelled "Official" and 500 with the designation "Interpreter" were provided. Recipients of plastic badges were not entitled to commemorative medals

#### **Armbands**

Working on the principle that only those officials who had to go on to the actual playing area would receive armbands, the numbers were kept to a minimum. The bands for sporting officials were of white duck printed in blue and green. The major positions of each sport were clearly designated on the bands, in addition to which a large number of bands marked

"Official" were made to cover lesser positions. In all 2,010 armbands were made for sporting officials. Distribution was made through the Arena Manager of each sport.

In addition, 200 armbands of similar kind were provided for photographers and film operators who had to work on the arenas, and 120 for medical personnel at the venues.

Photographers operating outside the arenas were given orange armbands; 150 were provided.

The only other personnel provided with armbands were marshals (500) and usherettes (150), and the six Executive Officers of the Organizing Committee.

Types and Numbers of Olympic Badges Ordered.

Category	Туре	Bar	Inscription on Bar	Ribbon	Double Ribbon (if any)	Imprint on Ribbon	Ordered	Issued
I.O.C.— Presidents Vice-Presidents Chancellor Members	Gilt Gilt Gilt Gilt	Yes Yes Yes No	President Vice-President Chancellor	White White White White	Olympic Olympic Olympic Olympic	I.O.C. I.O.C. I.O.C. I.O.C.	} 65	52
N.O.C.— Presidents Secretaries Members	Gilt Silver and Blue Silver and Blue	Yes Yes No	President Secretary	Blue Blue Blue	Olympic Olympic Olympic	N.O.C. N.O.C. N.O.C.	75 75 325	28 44 256
I.F.— Presidents Secretaries	Gilt Silver and Blue	Yes Yes	President Secretary	Colour of Sport Colour of Sport	Olympic Olympic	Initials of Federa- tion Initials of Federa- tion	20 20	14 12
Organizing Committee— President Chairman Hon. Secretary Members Chief Executive Officer Technical Director Administrative Director	Gilt Gilt Gilt Gilt Gilt Gilt	Yes Yes Yes No Yes Yes	President Chairman Secretary Chief Executive Officer Technical Director Administrative Director	Green and Gold Green and Gold Green and Gold Green and Gold Green and Gold Green and Gold	Olympic Olympic Olympic Olympic Olympic Olympic	 O.C O.C. O.C. 	70	70
Duke of Edinburgh Guests of Honour	Gilt Gilt	No No		White White	Olympic	Guest of Honour Guest of Honour	} 50	41
Attaches	Silver and Blue	No		Blue and White		Attache	80	75
Chefs de Mission	Silver and Blue	No		Blue and White		Chef de Mission	80	56
Arena Managers	Silver and Blue	No		Colour of Sport		Name of Sport Arena Manager	25	21

Types and Numbers of Olympic Badges Ordered—continued.

Category	Туре	Bar	Inscription on Bar	Ribbon	Double Ribbon (if any)	Imprint on Ribbon	Ordered	Issued
TeamOfficials	Silver and Blue	No		Red and White		Team Official	600	589
Medical	Silver and Blue	No		Blossom Pink		Medical	100	100
Housing— Director Others	Silver and Blue Silver and	Yes No	Director	Blossom Pink Blossom Pink		Housing and Catering Housing and Ca-	} 25	9
Transport	Silver and Blue	No		Blossom Pink		tering Transport	25	11
Sub-Committees Organizing Committee	Silver and Blue	No		Tan and White	• •		70	67
CivicCommittee	Silver and Blue	No		Blue and Yellow			20	20
Sports Officials- Athletics Basketball Boxing Canoeing Cycling Fencing Football Gymnastics Hockey Modern Pentathlon Rowing Shooting Swimming Weightlifting Wrestling Yachting Demonstrations	Silver and Blue Silver and Blue	No No		Cherry Red Violet Gold Brown Emerald Pink Dark Blue Maroon Cambridge Blue Olive Green Yellow Dusty Pink Grey Pale Green Helio Primrose		Name of Sport  Demonstration	400 85 145 50 80 200 85 100 85 200 70 125 240 70 125 70 35	374 81 140 45 71 200 61 91 80 149 62 110 174 65 124 69 31
Miscellaneous	Silver and Blue	No		No Ribbon			595	474
Sports Competitors— Athletics Basketball Boxing Canoeing Cycling Fencing Football Gymnastics Hockey Modern Pentathlon Rowing Shooting Swimming Weightlifting Wrestling Yachting Demonstrations	Silver and Maroon	No No		Cherry Red Violet Gold Brown Emerald Pink Dark Blue Maroon Cambridge Blue Olive Green Yellow Dusty Pink Grey Pale Green Helio Primrose		Name of Sport  Demonstration	815 195 200 150 225 240 320 260 290 50 350 175 515 125 280 240 75	746 178 164 130 169 174 172 149 202 49 263 163 412 109 192 170 74
Press- Director Others	Bronze Bronze	Yes No	Director	Green Green		Press }	1,200	1,086

# Commemorative Medals

Group	Ordered	Issued
Guests of Honour I.O.C. N.O.C. I.F.—President and Secretary Organizing Committee Attaches Chefs de Mission Arena Managers Team Officials Medical Housing Transport Sub-Committees of Organizing Committee Civic Committee Sports Officials Competitors Torch Relay Opening Ceremony Arts Festival Miscellaneous (including O.C. Staff and voluntary helpers) Total	50 65 475 40 70 80 80 25 600 100 25 25 70 20 2,165 4,505 3,000 25 750	41 52 328 26 70 75 56 21 589 159 9 11 67 20 1,927 3,516 2,981 8 768 622

The obverse and reverse sides of the commemorative medal.





In this happy group are 34 gold medallists who between them gained 38 gold medals. For names of these see below. Numbers 28, 30 and 35 are unplaced competitors.



- Mitsuo IKEDA, Japan, welterweight wrestling.
   K. C. JONES, U.S.A., basketball.
   Jesse MASHBURN, U.S.A., 4 x 400 metres relay.
   Burdette HALDORSON, U.S.A., basketball.
   Pete RADEMACHER, U.S.A., heavyweight boxing.
   Mustafa DAGISTANLI, Turkey, bantamweight

- wrestling.
  7. Carl CAIN, U.S.A., basketball.
  8. Ron TOMSIC, U.S.A., basketball.
  9. Jim BOYD, U.S.A., light-heavyweight boxing.
- 10. Shuzo SASAHARA, Japan, featherweight wrestling.

- Shuzo SASAHARA, Japan, featherweight wrestling.
   Gholam TAKHTI, Iran, light-heavyweight wrestling.
   Thane BAKER, U.S.A., 4 x 400 metres relay.
   Gib FORD, U.S.A., basketball.
   Charlie JENKINS, U.S.A., 400 metres.
   Dick BOUSHKA, U.S.A., basketball.
   Glenn DAVIS, U.S.A., 400 metres hurdles.
   Bob MORROW, U.S.A., 100 metres, 200 metres, 4 x 100 metres relay.
   John WALSH, U.S.A., basketball.
   Fleur MELLOR Australia 4 x 100 metres relay.
- 19. Fleur MELLOR, Australia, 4 x 100 metres relay.

- 20. Betty CUTHBERT, Australia, 100 metres, 200 metres, 4 x 100 metres relay.
  21. Dawn FRASER, Australia, 100 metres swimming.
- 22. Norma CROKER, Australia, 4 x 100 metres relay.
  23. Bob RICHARDS, U.S.A., pole vault.
  24. Parry O'BRIEN, U.S.A., shot put.

- 25. Billy RUSSEL, U.S.A., basketball. 26. Al OERTER, U.S.A., discus.

- 27. Leamon KING, U.S.A., 4 x 100 metres relay.
  28. Igor NOVIKOV, U.S.S.R., modern pentathlon.
  29. Tommy KONO, U.S.A., light-heavyweight weightlifting
- Ivan DERIUGIUNE, U.S.S.R., modern pentathlon.

- 30. Ivan DERIUGIUNE, U.S.S.R., modern pentathlon.
  31. Edoardo MANGIAROTTI, Italy, fencing.
  32. Igor RYBAK, U.S.S.R., lightweight weightlifting.
  33. Paul ANDERSON, U.S.A., heavyweight weightlifting.
  34. Adhemar FERREIRA da SILVA, Brazil, hop step and jump.
- Alexandre TARASSOV, U.S.S.R., modern pentathlon.
- Gillian SHEEN, Great Britain and Northern Ireland, 36. fencing
- 37. Issac BERGER, U.S.A., featherweight weightlifting.

# **IDENTITY CARDS AND PASSES**

Olympic identity cards were mailed to National Olympic Committees six months prior to the Games to provide for issues to all members of the International Olympic Committee, International Federations and National Olympic Committees who proposed to come to the Games, and for competitors and officials sent to Melbourne by the various National Olympic Committees. Identity cards were also on issue to accredited pressmen, broadcasters and photographers.

In all 8,037 identity cards were sent to Secretaries of National Olympic Committees for use—280 green, 7,311 blue and 446 orange cards. The numbers were estimated at this end and in only a few instances was it necessary to send Secretaries extra supplies.

As with previous Games, arrangements were made with the Government for these identity cards, subject to compliance with instructions that were issued with them, to be recognized as valid passports for entry into Australia. One proviso of the Immigration Department was that all cards be issued under the authorization of the National Olympic Committees. The Commonwealth Government dispensed with the payment of visa fees for visitors coming to Melbourne for the Games.

The card provided space for particulars and photograph of the holder, which had to be completed and certified by the National Olympic Committee of the country concerned and signed by the holder. Provision was made for the appropriate government authority in the holder's own country to certify the card as a valid passport permitting the person concerned to depart from his own country, travel to Melbourne and return to his country.

The Olympic identity card was good for entry to Australia between 1st September and 8th December, 1956, and was valid until 31st January, 1957. This period could be extended on specific application.

In actual practice, very few overseas countries gave formal approval to the use of these identity cards as valid passports and practically all official visitors to the Games carried the normal passport of their country. The identity card, however, did facilitate travel generally. It had ancillary uses. For example, it was used as a free pass on government owned trams and trains in and around Melbourne. It was used as a pass by competitors and officials into the competitors' stand at the Main Stadium and into the particular stadium of the sport to which a competitor or official was attached. It was also used as an identity pass into the Village for those staying there.

DLYMPIAD, MELBOURNE, 1956

OLYMPIAD, MELBOURNE, 1956

OLYMPIADE, MELBOURNE, 1956

OLYMPIAD, MELBOURNE, 1956

NYSITION
OLYMPIAD, MELBOURNE, 1956

NYSITION
OLYMPIAD, MELBOURNE, 1956

NYSITION
OLYMPIAD, MELBOURNE, 1956

OLYMPIAD, MELBOURNE, 1956

NYSITION
OLYMPIAD, MELBOURN

The National Olympic Committees were authorized to issue Olympic identity cards to the following official representatives attending the Games:—

# (A) Green Cards—

- 1. Members and staff of the International Olympic Committee
- 2. Guests invited by the Organizing Committee
- 3. Presidents of National Olympic Committees and International Sporting Federations
- 4. Chefs de Mission
- 5. Family members of persons mentioned above under 1-4

## (B) Blue Cards—

- 1. Representatives of National Olympic Committees
- 2. Officials of International Sporting Federations
- 3. Team leaders
- 4. Competitors
- 5. Referees and members of Juries approved by International Sporting Federations
- 6. Officials approved by the National Olympic Committee
- 7. Assistant staff of teams (coaches, physicians, technical assistants, masseurs, cooks and grooms)

# (C) Orange Cards—

- 1. Press representatives
- 2. Radio and Television reporters
- 3. Photographers
- 4. Motion-picture photographers

#### Examples of Passes.





Press, Duty and other Passes.

#### Other Identity Cards and Passes

A variety of other identity cards and passes was issued to facilitate entry to venues for official purposes, for traffic and in some instances merely to identify the individual.

A card, somewhat similar to that on issue to overseas competitors, was issued to members of the Australian team and conferred the same rights.

Special identity cards, stamped with the name of their sport, were issued to sports officials required to be in attendance at venues and training centres. Those required on the arena at any given time wore distinguishing armbands.

A variety of passes, using a distinctive colour for each venue where strict control was necessary, was used for pressmen, broadcasters, photographers, postal officials, catering staff, messengers, ambulance men, official staff generally and others. These were printed to suit the particular circumstances of classes of individuals and of venues.



The Royal Box at the Main Stadium,

# SEATING RESERVATIONS AT STADIA

The Organizing Committee arranged special reserved seating in the Main Stadium as follows:—

- (a) For members of the International Olympic Committee and one member of their families
- (b) For the Presidents and Secretaries of each National Olympic Committee and of each International Federation with one member of their families
- (c) For members of National Olympic Committees and their guests (on the basis of one ticket for every 20 competitors); for the Chef de Mission of each country; and for the Organizing Committee and its guests
- (d) For members of the Juries
- (e) For journalists, photographers, radio and television commentators and operators
- (f) For competitors and officials

A special box was reserved for the representative of the Patron, Her Majesty the Queen, and his retinue and guests.

In all other stadia smaller reservations were set aside for members of the International Olympic Committee, Chairmen and Secretaries of National Olympic Committees and International Federations, members of Juries, members of National Olympic Committees, and for the Organizing Committee and a limited number of guests.

Suitable reserved areas were also held in each of the smaller stadia for competitors and officials taking part in the particular sport in the stadium concerned. Provision was made for accredited pressmen, broadcasters, and photographers.

Special passes were issued to Guests of Honour and invited persons. Some 4,771 passes were issued and seating held at the Main Stadium as follows:-

> 1.390 All venue passes For all days of sport at the Main Stadium only 2,939 Miscellaneous passes for particular days at the Main Stadium ... 442

In addition, on an average, tickets for about 600 seats at the Main Stadium were issued daily as complimentaries.

Nine hundred and ninety-six seats were reserved at the Main Stadium for pressmen and broadcasters.

A reservation of 1,226 seats was held on Opening Ceremony and Closing Ceremony Days for the choir.

Reservations at smaller stadia	I.O.C.	Committees and Guests	Competitors and Officials
Swimming Boxing Gymnastics Weightlifting Wrestling Basketball Cycling Football Preliminaries Hockey Preliminaries Rowing and Canoeing Fencing	42 24 24 20 20 20 24 20 20 20 40 12	458 268 (a) 268 84 84 144 266 180 100 70 (d)	443 335 200 74 210 157 158 (b) (b) (c) (d)

The above reservations for the International Olympic Committee were found to be quite adequate for the number of visitors at these events.

They were also adequate for committees and guests except, perhaps, for the finals of swimming when there was some slight pressure on the reservations. Although 1,390 " all venue passes " were issued, the interest in the different sports carried on concurrently was such that all those interested were always able to obtain suitable seating at the sport of their choice.

Details in relation to press and radio will be found in the sections dealing specifically with those activities.

113 8

<sup>(</sup>a) An additional 198 seats were reserved for the final night.(b) Included in seating held for committees and guests, with unlimited availability in standing areas.

<sup>(</sup>c) In standing areas.

<sup>(</sup>d) Seating was not reserved in these halls. Guests and competitors were seated wherever seating was available.

# **BOX OFFICE**

The Box Office for sale of tickets was opened in April, 1955, almost twenty months prior to the Games. Arrangements for planning of seating accommodation and sale of tickets were placed under the control of the Administrative Director (Mr. P. W. Nette).

Preliminary planning and numbering of reserved seating in the various stadia commenced early in 1954. This early start was necessary for an allocation of available seating under price categories and for printing of tickets to be completed in time for the box office opening.

Throughout 1955 and 1956, a number of serious difficulties had to be overcome. The existing boxing stadium was destroyed by fire. Pending construction of a new stadium, having a somewhat different seating layout, ticket arrangements had to be delayed. Construction of the new Velodrome was held up for some time. The venues for gymnastics and basketball were eventually changed to other sites after tickets had been printed and many sold for the original venue. Replacement of tickets for the new stadia caused some dislocation. These difficulties were successfully overcome.

Because of the distance of Melbourne from Europe, Asia, and America, it was realised that sale of tickets overseas would be restricted by availability of means of transport and that most visitors would come by air. It was estimated that transport limitations would result in not more than 8,000 visitors (excluding teams, press, radio, and the like) coming to Melbourne. Accordingly reserved seating was held for each day of the Games to meet a likely demand for purchase of tickets up to a maximum of 8,000 at the Main Stadium. These were spread over the various price categories and were held until the end of September, 1956, after which time any unsold reservations were passed over to the box office for sale over the counter.

This reservation proved to be adequate to ensure that all overseas visitors obtained reasonable seating at the Main Stadium. In the small stadia, approximately 20 per cent. of seating was set aside for overseas visitors. This proved to be sufficient also.

Prior to the opening of the box office to the public, sporting associations affiliated to the Australian Olympic Federation were given a priority right to effect bookings for their members. This right was used extensively. Specially reserved seating was also set aside for a period of five months to provide for priority orders from National Olympic Committees, after which period these reservations were transferred to the general overseas availability. This right was not used extensively by the Committees.

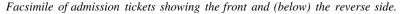
## **TICKETS**

Tickets were sold for individual sessions when more than one session took place each day, except in the case of events held at the Main Stadium (Opening Ceremony, Athletics, Hockey Semi-finals and Final, Football Semi-finals and Final, and Closing Ceremony), and for Shooting at Williamstown and Laverton, and Rowing and Canoeing at Ballarat. In these cases admission was for the day.

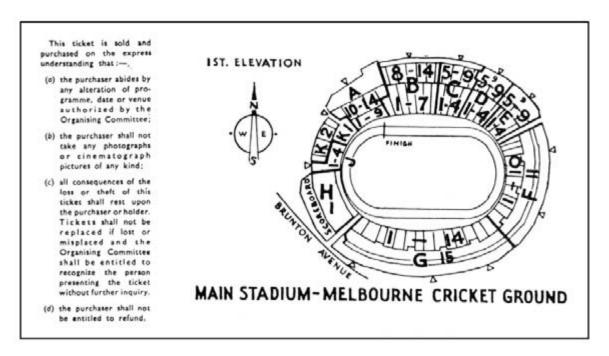
Tickets were printed in fifteen two-colour combinations, based on four basic colour backgrounds and seven overprints. This provided one colour for each day of the Games. The emblem of the sport being held, together with name of stadium, seat number, date, price,

and clock faces showing times of commencement were shown on the face of the ticket, whilst on the reverse side was shown a plan of the particular stadium indicating the position of the seat. Design and printing provided a reasonable measure of security against forgery of the ticket.

Printing of the tickets was carried out in the security section of the Victorian Government Printing Office. Printing commenced in January, 1955. Altogether, including bulk stock tickets for emergency purposes, 2,580,000 were printed and 1,341,483 were sold.







Prices of Admission Tickets.

Event. Venue. Dates—1956.		Dates1956	Prices (Including Ente	ertainments Tax).
Event.	venue.	Dutes 1930.	Reserved Seating.	Un-reserved Sections.
Opening Ceremony Athletics Closing Ceremony (and Football Final)	Main Stadium Main Stadium Main Stadium	Nov. 22nd Nov. 23rd–Dec. 1st Dec. 8th	£3 4s., £2 3s., £1 11s., £1 1s., 16s., 11s., 9s.	11s., 9s., 6s. 7d.
Basketball Boxing	Exhibition Building West Melbourne Stadium	Nov. 22nd–Dec. 1st Nov. 23rd–Nov. 30th	£1 2s., 11s. £3 4s., £2 3s., £1 2s., 11s.	5s. 4d.
Boxing (Finals Night)	West Melbourne Stadium	Dec. 1st	£5 1s., £3 4s., £2 3s., £1 2s., 11s.	
Canoeing Cycling	Ballarat Olympic Park	Nov. 30th–Dec. 1st Dec. 3rd, 4th, and 6th	£1 2s £1 2s., 13s. 6d	11s.
Cycling Road Race Fencing Football (Soccer)	Broadmeadows St. Kilda Town Hall Olympic Park	Dec. 7th Nov. 23rd–Dec. 7th Nov. 23rd–Dec. 1st	£1 6s. £12s. £1 2s., 11s., 6s. 7d.	5s. 4d. 11s., 6s. 7d.
Football (Soccer) (Semi- finals and 3rd/4th Match)	Main Stadium	Dec. 4th, 5th, and 7th		6s. 7d.
Gymnastics Hockey Hockey (Semi-finals, 3rd/4th Match and Final) Modern Pentathlon—	West Melbourne Stadium Olympic Park Main Stadium	Dec. 3rd–Dec. 7th Nov. 23rd–Nov. 30th Dec. 3rd and 6th	£1 2s., 11s. 11s. £1 2s., 11s., 6s. 7d	6s. 7d. 6s. 7d.
Riding Fencing Shooting Swimming Cross Country Run	Oaklands Exhibition Building Williamstown Olympic Park Oaklands Ballarat	Nov. 23rd Nov. 24th Nov. 26th Nov. 27th Nov. 28th Nov. 23rd–Nov. 27th	   £23s.	11s. 5s. 4d. 5s. 4d. 5s. 4d. No charge
Rowing Shooting—ClayPigeon Shooting—Rifle and Pistol Swimming	Lawerton Williamstown Olympic Park	Nov. 25th–Nov. 27th Nov. 30th–Dec. 1st Nov. 30th–Dec. 5th Nov. 28th–Dec. 7th	£3 4s., £2 3s., £1 2s.,	11s. 11s. 11s.
Weightlifting Wrestling Yachting	Exhibition Building Exhibition Building Port Phillip Bay	Nov. 23rd–Nov. 26th Nov. 28th–Dec. 6th Nov. 26th–Dec. 5th	16s., 11s., 5s. 4d. 16s., 11s., 5s. 4d.	No charge

#### TICKET SALES

Ticket sales overseas were not very extensive, approximately 110,000 only being sold. Of these about 56,000 went to New Zealand and the Pacific Islands, 22,000 to U.S.A. and Canada and 18,000 to the United Kingdom. Some 14,000 were spread over the rest of the world. Tickets in small groups were sold to people in some 60 overseas countries.

Sales within Australia on the other hand were satisfactory. There were capacity attendances at the Main Stadium for the Opening Ceremony, Athletics, and the Closing Ceremony, also at Swimming, Gymnastics, Cycling, and Fencing. Sales for other sports were reasonable except in the cases of Canoeing, Shooting, and Modern Pentathlon, where they were poor. There was no enclosure for Yachting and no sale of tickets.

Arrangements were made during 1954 whereby the whole of the banks established in Australia, together with the internal and external airlines connected with Australian tourist trade, and the shipping company carrying passengers between Australia and New *Zealand*, made available their offices and staffs to provide booking agencies on an honorary basis. These agencies successfully carried through an important national work in arranging the sale of tickets overseas and in other States of the Commonwealth of Australia. Two important international tourist agencies also handled overseas ticket sales, but on a commission basis. Requisitions for tickets received through these agencies were finalized in the Organizing Committee's central booking office.

The box office for over-the-counter sales in the City of Melbourne was established at the Myer Emporium, the largest store in Melbourne, where some 4,000 square feet of floor space was set aside to handle the early rush for tickets. Sub-agencies of Myers were opened in other Australian capital cities for over-the-counter sales also.

Bulk stocks of tickets were held partly in strongrooms at the Myer box office and partly in the strongrooms of the Australia and New Zealand Bank, the Committee's bankers.

Because tickets were supplied only on requisition, covered by cash, or on over-the-counter sales, there was no difficulty, as in past Olympics, over the return at the last moment of large batches of unused tickets from overseas countries. Nor were there any bad debts arising from agency sales.

The gross value of sales of tickets for the Games was £1,205,415 1s. 4d. In addition a small charge was made for entrance to training sessions, particularly of swimming, and receipts under this heading amounted to £26,558.

The extraordinary scene at the opening of the box office for over-thecounter sale of tickets. The queue extended for nearly half a mile.



Ticket sales for each day or session of sport are shown in the following statement :-

Ticket Sales.

Date : 1956.	Sessions: M. Morning. A. Afternoon. N. Night.	Event.	Venue.	Number of Tickets Sold.	Value.
					£
Nov. 22	A.	Opening Ceremony	Main Stadium	87,733 ——— 87,733	80,876
23	M. A.	Athletics	" "	65,001	,-,-
24 26	M. A.	,,	,, ,,	82,767	
26 27	M. A. M. A.	,, ,,	" "	85,821 75,423	
27 28 29	M. A.	"	", ",	91,119	
30	M. A. M. A.	,, ,,	" "	89,583 85,092	
Dec. 1	M. A.	**	,, ,,	86,425	(21,220
				661,231	621,328
Nov. 22	N.	Basketball	Exhibition Building	2 592	
23	A. N.	,, ,,	;; ;; ;;	1,301 2,555	
24	M.	,,	", "	1,613	
	A. N.	,,	",	2,505 2,968	
26	M.	"	;; ;; ;; ;;	2,256	
	A. N.	,,	",	2,337 3,020	
27	M.	,,	" "	1,336	
	A. N.	,,	",	2,680 2,996	
28	M.	"	" "	1,495	
	A. N.	,,	"	2,640 2,978	
29	M.	"	" "	1,815	
	A. N.	,,	"	3,106 3,111	
30	M.	"	" "	2,395	
	A. N.	,,	"	3,126 3,028	
Dec. 1	M.	,,	" "	2,536	
	A. N.	,,	" "	3,051	
	IN.	,,	;; ;; ;; ;;	3,116 60,556	45,289
Nov. 23	N.	Boxing	West Melbourne	2,141	
24	A. N.	"	,, ,,	419 2,789	
26	N. A.	,,	"	2,789 653	
	N.	"	" "	3,051	
27	A. N.	,,	,, ,,	748 3,514	
28	N.	22	" "	4,474	
29	A. N.	,,	,, ,,	778 4,286	
30	A.	"	;; ;; ;; ;;	1,547	
Dec. 1	A. N. N.	"	" "	1,547 5,536 5,692	
Dec. 1	ıv.		;; ;; ;; ;;	35,628	46,264
Nov. 30	A.	Canoeing	Ballarat	771	
Dec. 1	M. A.	,,	,,	1,798	
				2,569	1,949
Dec. 3	A.	Cycling	Olympic Park	7,210	
	N.	,,	", ",	7,169 7,230 7,225 738	
4 6 7	N. N.	"	" "	7,230	
7	M.	Cycling (Road Race)	Broadmeadows	738 29,572	23,810
				29,572	23,010

Ticket Sales—continued.

<b> </b>	1	Ticket	Sales—continued.		
Date 1956.	Sessions: M. Morning. A. Afternoon. N. Night.	Event.	Venue.	Number of Tickets Sold.	Value.
Nov. 23 24 26 27 28 29 30 Dec. 1 3		Fencing " " " " " " " " " " " " " " "	St. Kilda "" "" "" "" "" "" "" "" "" "" "" "" ""	1,144 1,387 1,253 1,565 2,046 1,763 1,615 1,869 2,689 2,300	£
5 6 Nov. 24	A.	" " Football (Soccer)	,, ,, Olympic Park	2,233 903 20,767 11,999 3,693	5,002
26 27 28 29 30 Dec. 1 4 5 7	A. A. A. A. M. A. A. A.	;; ;; ;; ;; ;; ;; ;; ;; ;; ;; ;; ;; ;;	" " Main Stadium " " "	3,693 3,507 5,292 3,228 6,748 7,413 6,735 16,626 21,077 21,236 ————————————————————————————————————	69,806
Dec. 3 4 5 6	M. A. M. A. N. M. A. M. A. M. A. M. A. M. A. A. A.	Gymnastics  " " " " " " " " " " " " " " " " " "	West Melbourne  """"  """"  """"  """"  """"  """"  """"	3,950 3,944 3,949 3,953 3,943 3,954 3,947 3,959 3,949 3,945 3,957 3,940	
Nov. 23  24 26  27 28  Nov. 30  Dec. 1 3 6	M. A. A. M. A. A. M. A.	Hockey ,, ,, ,, ,, ,, ,, ,, ,, ,, ,, ,, ,, ,,	Olympic Park  " Main Stadium " "	47,390 615 802 1,285 1,019 1,288 1,178 1,138 1,284 1,170 1,723 1,750 884 10,805 15,619 40,560	37,317 25,125
Nov. 23 24 26 27 28 Nov. 23 24 26 27	M. M. A. M. A. M. A. M. A. M. A. M. A. A. A.	Modern Pentathlon— Riding Fencing Shooting Swimming Running  Rowing  """	Oaklands Exhibition Building Williamstown Olympic Park Oaklands  Ballarat "" "" ""	2,108 168 30 1,602 No Charge ————————————————————————————————————	1,506

Ticket Sales—continued.

		Ticket S	<i>fales</i> —continued.		1
Date : 1956.	Sessions: M. Morning. A. Afternoon. N. Night.	Event.	Venue.	Number of Tickets Sold.	Value.
Nov. 29 30 Dec. 1	  	Shooting— Clay Pigeon """		24 331 409 ——— 764	£ 404
Nov. 30 Dec. 1 3 4 5	  	Target ,, ,, ,,	Williamstown	71 198 111 171 83	005
Nov. 28 29 30	A. N. A. N. M. A. N.	Swimming " " " " " "	Olympic Park	4,410 5,018 4,998 4,996 1,162 4,984	325
Dec. 1 3 4 5	N. A. N. A. N. A. N.	" " " " " " " " " " " " " " " " " " "		5,032 4,998 5,037 5,024 5,022 5,015 5,031 5,027	
6 7	N. A. N. A. N.	" " "		5,031 5,031 5,031 4,958 5,030 90,835	124,376
Nov. 23 24 26	A. N. A. N. A. N.	Weightlifting "" "" "" ""	Exhibition Building	407 1,133 761 2,702 1,442 2,929 ————————————————————————————————	4,764
Nov. 28 29 30 Dec. 1	M. N. M. N. M. M. M.	Wrestling ,, ,, ,, ,, ,, ,, ,, ,,	Exhibition Building	1,405 2,404 985 2,412 759 2,405	
3 4 5 6	M. M. N. M. N. N. M. M.	)) )) )) )) )) )) )) )) )) )) )) )) ))		1,827 2,412 1,243 2,408 932 2,409 1,138 2,404 2,170 2,405	
Dec. 8	A.	Football (Soccer) Final and Closing Ceremony	Main Stadium	29,718 86,716 — 86,716	15,821 79,426
			Total	1,341,483	1,205,415

# HOUSING AND CATERING

#### HOUSING AND CATERING SUB-COMMITTEE

Mr. N. D. CARLYON, O.B.E. Chairman

Mr. T. CARLYON Mr. W. KIRKHOPE Mr. J. C. CARRODUS Mr. G. MOIR

Brigadier C. M. L. ELLIOTT, O.B.E. Mr. D. R. MCCARTNEY

Mr. R. G. NESBITT

The Housing and Catering Sub-Committee was responsible for housing, catering and amenities for teams at Heidelberg and Ballarat. It also made arrangements for letting of contracts to provide light refreshments for the public at arenas and for services to teams as, for example, hairdressing. Public and private liquor bars were operated at arenas and about one and a half million people were supplied with light refreshments.

In 1953 the Government of the Commonwealth of Australia decided to lend £2,000,000 to the Victorian Government free of interest until after the Games to build homes under the Housing Commission programme. These homes were to form the Olympic Village and were to be made available, after the Games, to members of the public for whom the Victorian Government, through the Commission, normally builds homes, either to rent or to buy. The area chosen was vacant land in the Heidelberg area.

The Housing Commission determined the general lay-out of the Village and decided on two main types of buildings—concrete and brick veneer. They consisted of two- and three-storied flats and individual houses. The building units varied from one to three bedrooms, with living room, kitchen, bathroom, laundry, and layatory.

The building of the Heidelberg Village was done by two construction authorities. The storm water drains, the sewerage, gas and water mains, together with the houses (or homes), were built under the authority of the Victorian Housing Commission through its panel of architects. The temporary buildings (kitchens, dining rooms, store rooms, workshops, &c.) were built by the Construction Committee of the Organizing Committee through its architects. Funds for these temporary structures were provided by the Commonwealth and State Governments and the Melbourne City Council. There was eventually one other main building—the brick recreation room, dance hall and picture theatre, which was built by the Heidelberg City Council. Towards this last building which cost £45,000, the Organizing Committee contributed £18,500. Building contractors for houses began work in June, 1954, and completed their tasks in August, 1956.

The responsibility for furnishing throughout was that of the Housing and Catering Sub-Committee.

The Director was appointed to manage housing and catering and took up duties in April, 1954. In April, 1955, he was joined by an assistant who was later appointed Deputy Director, and Commandant of Heidelberg Village.

The initial difficulty encountered was in estimating the probable population of the Village. The Sub-Committee could only guess at the possible number of athletes coming to Melbourne for the Games. It was early decided that there would be one Village only for both men and women. It was necessary to create a subsidiary Village at Ballarat for the rowing and canoeing competitors.

# The Villages

The Heidelberg Olympic Village, to accommodate 6,500 persons, was built 8½ miles from the Main Stadium. Of an area of 147 acres, 112 were used for the Village itself, excluding the playing fields and the annex. The Village and a staff annex contained 841 housing units within the 365 separate houses, excluding temporary buildings.

The Ballarat Olympic Village, an existing migrant centre, was situated 1½ miles from Lake Wendouree and accommodated 600 persons.

It was the aim of the Sub-Committee to provide :-

Comfortable housing, unlimited hot and cold water, good sanitation

A first-class bed and innerspring mattress

Food similar to the best available in the athlete's own country, with no delays at meals

Reasonable amenities

The best medical attention

Privacy within the Village and from the public

The number of beds, and hence the number of houses required, was under continuous review. About 234 rooms were needed for administration, including medical staff and housekeepers, leaving 6,160 beds for athletes, officials, referees, judges, staff, watchmen, patrols, &c.

Since all the athletes housed at Ballarat were to return to Heidelberg when the rowing and canoeing were ended, space had to be kept for them at Heidelberg. About 500 to 600 athletes and officials were expected from countries that withdrew from the Games at a late stage. Advance parties from Switzerland and Holland arrived but withdrew before the Games began. The maximum beds needed for teams and officials were Heidelberg 4,285, and Ballarat 480. Also living-in were about 650 staff, including administrative and clerical staff, Army personnel, canteen staff, bank staff, medical staff and housekeeping supervisors. Although the maximum use was made of staff drawn from the surrounding suburbs, a large number had to be drawn from as far afield as Sydney, and Victorian provincial cities. Even day labour could not be confined to the near neighbouring suburbs.

As the number of rooms varied, so every house held 4, 7 or 9 persons. Every house had a laundry with gas copper, bathroom, hand basin, bath and shower with unlimited hot water, and one or two lavatories.

At Ballarat athletes were housed in Nissen huts of 6 or 12 rooms, two beds to a room. Blocks containing laundries, ironing rooms, bathrooms, showers and lavatories were situated between the rows of Nissen huts, and were provided with continuous hot and cold water.



From left: (standing)—W. Kirkhope, T. Carlyon, R. G. Nesbitt, D. R. McCartney, J. C. Carrodus G. Donoghue (Chief Accountant, Housing and Catering), K. C. Collins, (Advisory Accountant), E. McL. Holmes (Secretary/Accountant, Housing and Catering): (seated)—C. M. L. Elliott, N. D. Carlyon, P.P. Miskin (Deputy Director and Village Commandant).

Outside the entrace to the Heidelberg Village were set up rooms for the press, post offices (with telegraphic and cable facilities, and inter-continental telephones for continuous service), souvenir shops, also selling groceries and beauty lines, milk-bar sweet-shops selling soft drinks, photographic supplies shop, stationery and book shop selling newspapers, and a fruit shop. Since the dining rooms provided unlimited fruit no demand arose for fruit and the shop was converted to sell suit-lengths of Australian woollen cloth.

Within the Village were provided:—

Kitchens and dining rooms

Recreation rooms

Sauna baths, with hot space (at 14 square feet a person) for 20 men and 7 women

International restaurant with two dining rooms (one for athletes and one for the public), and a public coffee bar

Interpreters' Centre

Government Tourist Bureau

Airlines Booking Centres

Lost property office and baggage agent's office

Medical Centre and hospital, including X-ray, chiropody, physiotherapy, and heat treatments

Dental Centre with two dental chairs

Laundry and dry cleaning pick-up centres

Make-and-mend centres

Women's and men's hairdressers

Bootmaker

Photographer for athletes and teams

Public telephones, including multi-coin machines for trunk calls

Kiosks providing free drinks

Heidelberg had two recreation rooms, with approximately 2,600 square feet of floor space. Ballarat had one room of approximately 2,400 square feet.



Aerial view of the Heidelberg Olympic Village.

Excluding the entrance and enquiry offices (approximately 56 feet x 21 feet), office accommodation occupied 90 rooms (each averaging 135 square feet), airlines and travel bureau (7 rooms), training and external transport (5 rooms) offices (78 rooms).

To serve the expected 5,000 athletes and team officials, Heidelberg also required:—Laundry and dry cleaning depots (3 rooms), hairdressing (4 rooms), medical centre and hospital (41 rooms), dentist (4 rooms), Committee (4 rooms), religious retreats (8 rooms), canteen and post office (11 shops), press rooms (1,200 square feet), recreation rooms (2,600 square feet minimum), baggage agency (60 x 30 feet), store (120 x 30 feet), workshop and garden store (120 x 30 feet), boiler room (30 x 30 feet), and bank which was erected privately (approximately 2,000 square feet). The bank provided 240 safe deposits for individuals and teams, available 24 hours a day.

At Ballarat, for 500 athletes and team officials, there were :—Post office, bank, recreation room and canteen, medical centre (3 rooms), store (12 x 10 feet), workshop (12 x 8 feet), and boiler room.

Reports of previous Olympic Games all emphasized that arrivals invariably exceeded estimates. At Melbourne the reverse was experienced. At Heidelberg an allowance for team administration was made within the accommodation allotted to every team. Telephones were allotted, up to a maximum of six, on a team-strength basis. Of the telephones, one was allotted to every women's team having a woman administrator and a strength of more than 12 athletes. Telephone calls, except trunk-line and overseas calls, were free to teams.

Because each Chef de Mission was provided with keys for the front and back doors of each house under his control, many thousands of keys had to be cut and distributed. Staff working in the houses carried bunches of keys which proved inconveniently bulky.

The sauna was extensively used by most countries, and reservation of time proved necessary. In practice the sauna was overloaded. Sweden erected at its own expense a separate sauna with electrical heating. Cold showers were provided, with hot and cold tap water in the heated rooms and in the massage rooms.

The Village was equipped with a minimum of three flags of every nation. The flag of every team as it arrived was run up without ceremony on one of the flag poles outside the Village entrance. Within the Village, arrangements were made for a second flag to be raised ceremonially outside the Chef de Mission's office at a time mutually suitable to the Commandant and the team. The third flag was held in reserve for the flag-lowering ceremony at departure. Whenever a team asked for a flag it was given.

The policy adopted was to borrow equipment wherever possible, resorting to purchasing only when borrowing was impossible. Furniture was borrowed from Government Departments or Hostels. To provide for all requirements it was considered necessary to buy 6,891 new innerspring mattresses, including 242 settee beds and stools of a joint length of 8 feet (on an estimate for athletes 6 ft. 3 in. or more in height).

For every room, wardrobes, chairs, chest of drawers and beds were borrowed, whilst innerspring mattresses 3 feet x 6 feet, blankets, pillows and pillow cases, sheets, bedside mats, mirrors, opaque blinds and, in the case of women's quarters, curtains were bought.

Laundries for the women athletes were equipped with electric washing machines and electric steam irons. Irons were provided on loan to the men. Some 200 electric razors, and 100 portable radios and personal fans were lent to teams through their Chefs de Mission. Owing to unexpectedly cold weather before the Games began, it was necessary to provide electric heaters in large numbers. Toilet soap and other requisites were free. Incinerators were provided, one to every group of ten living units and an automatic electric incinerator was installed in the staff-women's change-rooms.

Towels were available only on sale in the canteen. Many competitors arrived without towels. Travellers by air are apt to discard their towels as a factor in reducing baggage. The canteen had difficulty in supplying the initial demand, and the Village store issued many on loan.

For housekeeping purposes the Village was divided into six areas with the annex as an additional area, with separate supervisors under a head housekeeper and deputy. The areas were in turn divided into sections, 25 in the Village and 1 in the annex, under section or working housekeepers, with approximately 17 housewives per section, including reliefs. Approximately 410 housewives were employed on a 5-hour 6-day week.

Bed linen was changed once a week. One section in each area was changed daily, so no area had more than one-quarter changed on any one day. Collection and issue was thus simplified. Three sets of sheets and pillow slips per person (1 in use, 1 in wash, 1 clean ready for issue) were allowed and six blankets. Normally one blanket was beneath the mattress to prevent wires marking the new mattress. This involved borrowing 37,000 blankets, 42,000 sheets, 42,000 pillow slips and 3,200 tablecloths. For waitresses, pantry maids, housemaids and cooks 5,700 uniforms were bought.



Aerial view of entrance to the Olympic Village showing the flag court in which has been raised the flags of the sixteen nations already in residence. From left can be seen the Shopping Centre, International Restaurant and Recreation Centre.

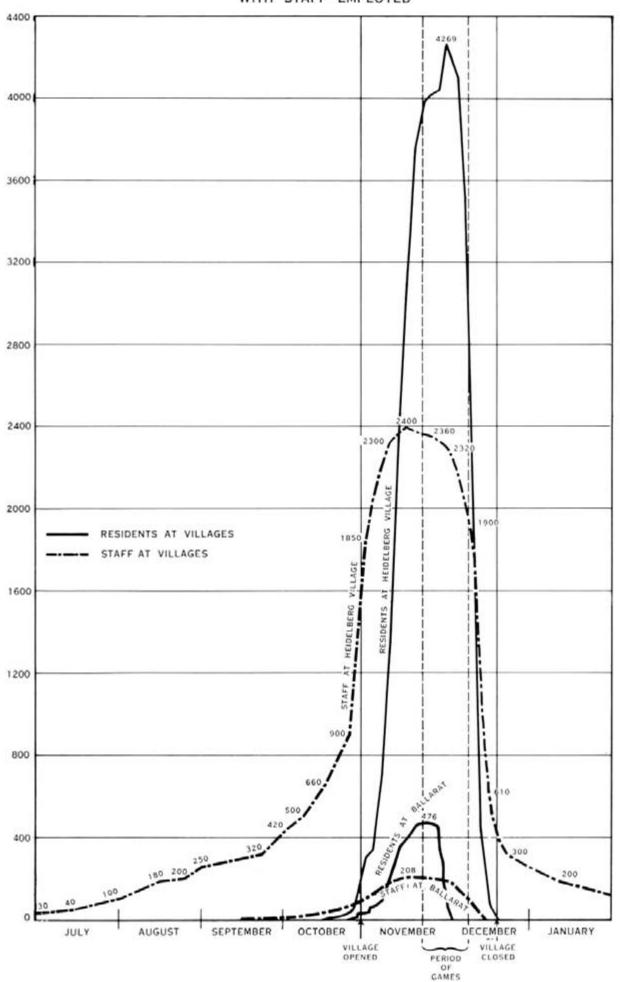
The amenities staff found it difficult to cope with the offers to entertain athletes at week-ends. Many invitations were received to dinners, evenings and excursions provided by municipalities, organizations, clubs and private hosts. At the request of some athletes, visits were arranged to sheep and poultry farms, to a famous stud farm, to electrical and other factories, to Eildon Weir and Maroondah Dam and on other excursions.

Requests made on the arrival of the first teams and afterwards for table tennis and for dancing were met. At concerts, visual acts and well-known arias were popular if well performed. High standard music and exhibition dancing, particularly with comedy, were popular. Women vocalists were better received than men. Of films, westerns and musicals were preferred to documentary subjects. Scenics had no real appeal and language difficulties proved a handicap to enjoyment of comedies or dramas for many. Dancing provided the most popular entertainment, especially the final dance. In addition to table tennis, card games, draughts, chess, darts and similar games were played.

An internal bus service, on a figure-8 route, was well patronized and proved of great benefit in saving the time of the staff.

From April to November, 1955, the housing and catering staff comprised two officers and their secretaries. It grew slowly until June, 1956, and then steadily increased to 2,600 in November.

# GRAPHICAL COMPARISON OF NUMBERS OF RESIDENTS IN VILLAGES WITH STAFF EMPLOYED





The New Zealand team honours its flag raised at the Village.

# Arrivals and Strength of Teams

Country.	Date of Arrival.	Maximum	Maximum Strength-	
Country.	2 til 0.7 mm/til	Men.	Women.	
Afghanistan Argentine Australia Austria Bahamas Belgium Bermuda Brazil British Guiana Bulgaria Burma Canada Ceylon Chile China, Republic of	Nov. 18 Nov. 7 to 14 Oct. 29 to Nov. 12 Nov. 5 to 20 Nov. 10 to 15 Nov. 12 to 17 Nov. 16 Nov. 11 to 18 Nov. 12 Nov. 15 Nov. 15 Nov. 15 Oct. 21 Oct. 21 Oct. 30 to Nov. 17 Nov. 4 to 11	23 40 304 32 5 66 2 52 5 5 54 13 104 4 38 31	 1 51 5  3  1 2 4  17 	
Colombia Cuba Czechoslovakia Denmark Ethiopia Finland Fiji France Germany Great Britain and Northern Ireland Greece Hong Kong	Nov. 20 to 22 Nov. 17 Nov. 10 to 15 Nov. 11 to 17 Nov. 12 Nov. 11 to 17 Nov. 3 to 11 Oct. 28 to Nov. 14 Nov. 2 to 22 Oct. 30 to Nov. 18 Oct. 27 to Nov. 8 Nov. 15 Oct. 17 to Nov. 12	37 20 78 34 18 79 5 157 184 206 16 4	5 1 15 4  1  19 25 28 	
Hungary Iceland India Indonesia Iran Ireland Israel Italy	Oct. 17 to Nov. 12 Nov. 12 Nov. 4 to 19 Nov. 10 to 18 Nov. 1 to 13 Nov. 18 to 19 Nov. 13 Oct. 29 to Nov. 12	137 3 79 51 35 12 5 159	24  1 3  1 1 23	

Athletes and teams officials living



The flag of Luxembourg is raised on the team's arrival at the Village.

# Living in Olympic Villages.

Country.	Date of Arrival.	Maximum Strength—	
·	240 01.111141.	Men.	Women.
Jamaica Japan Kenya Korea Liberia Luxembourg Malaya Mexico New Zealand Nigeria North Borneo Norway Pakistan Peru Philippines Poland Portugal Puerto Rico Rumania Singapore South Africa Sweden Thailand Trinidad Turkey Uganda Uruguay U.S.A. U.S.S.R. Venezuela Viet-Nam	Oct. 29 Oct. 27 to Nov. 15 Oct. 31 Nov. 5 Nov. 15 Nov. 19 Oct. 16 to Nov. 17 Nov. 17 Nov. 5 to 20 Oct. 26 Nov. 16 Nov. 11 to 17 Nov. 10 Nov. 21 Nov. 10 Nov. 21 Nov. 10 Nov. 1 to 11 Nov. 22 Nov. 17 to 23 Oct. 29 to 31 Nov. 17 Nov. 17 Nov. 18 Nov. 20 Nov. 21 Nov. 19 Nov. 19 Nov. 10 Nov. 21 Nov. 10 Nov. 22 Nov. 17 Nov. 15 Nov. 17 Nov. 18 Nov. 20 Nov. 21 Nov. 18 Nov. 21 Nov. 19 Nov. 15	8 150 30 49 7 11 42 30 59 13 4 22 79 11 43 72 4 12 51 60 53 95 44 8 27 4 26 367 372 28 50	 19 1  1 3 4 9   6 18  15 4 8 17   
Yugoslavia	Total	3,932	456

out of the Villages are not shown.

9

Some time before the arrival of athletes a test exercise of three consecutive week-ends was held at the Heidelberg Village by the Commandant.

As the teams left, the staff was given notice of termination of employment as required by law. A staff of head housekeeper, two housekeepers and 30 domestics was retained for the four months' task of cleaning and handing over the Village.

At both Heidelberg and Ballarat, information booklets were issued to all athletes, providing in a single publication, names of staff, notes on badges, instructions on the use of bath heaters, gas coppers, gas fires, gas stoves and electric power (facilities with which some might be expected to be unfamiliar), meal procedures, medical and dental services, a map of the Village, transport, banking and safe deposit, postal services, amenities, laundry and dry cleaning, hairdressing, shoe repairs, international restaurant, shops, lost property, tourist bureau and airlines booking services.

Teams paid their accommodation charges a week in advance to facilitate finalization of accounts. In fact most teams established a credit with the accounts section, which advised each team when its credit was exhausted, and the team paid in a further sum.

The control of motor vehicles admitted to the Village was a problem. Teams were accustomed to a diversity of traffic rules, especially as to the use of the right or left side of the roads by drivers. It was found necessary to restrict use of private cars inside the Village.

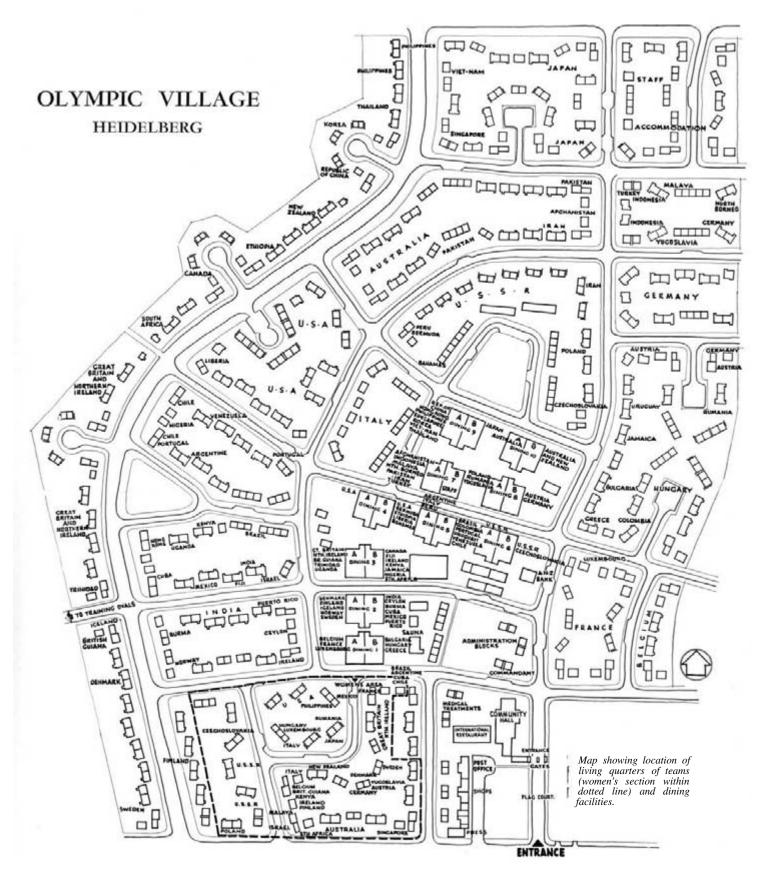
About a year before the Games, heads of the European and Asian religious denominations in Australia were consulted. Some chaplains were appointed by the head of the Church concerned. A Ministers' Fraternal at Heidelberg was active on behalf of the Christian Churches, other than Roman Catholic. A Buddhist Monk was attached to the Village. Every religion was provided with rooms in which the chaplains could conduct interviews and in which week-day services could be held. Special religious buildings or services within the Village were not provided.

Passes for visitors to enter the Village were given only on the Commandant's authority. Visitors to members of teams were permitted entry only with the approval of the Chef de Mission. Visitors had to leave the Village by 10 p.m.

The meal hours asked for before the teams arrived were spread as follows:—

Breakfast	7—9 a.m.
Lunch	noon—2 p.m.
Dinner	5—9 p.m.

The Argentine and Japanese teams wanted breakfast extended to 10 a.m., Argentine and Bulgaria lunch to 4 p.m. and 3.30 p.m. respectively, Bulgaria, Great Britain, Japan, and a few others dinner until 10 p.m. The Russian team wanted all meals at least an hour later, as it selected training times during normal meal hours when training facilities were freely available. Arrangements were made to meet Russian requests. The greatest difficulty was in closing dining rooms at night when overtime rates made labour excessively costly.



## Catering

The Organizing Committee set £3 10s. per day as the charge to athletes residing in the Village, having regard to ensuring the attendance of the largest number of athletes from every competing nation. This charge by no means covered the cost of equipping, furnishing and staffing the Village, and providing meals.

Every Commonwealth Government Department which was approached co-operated, as did also the Hospitals and Charities Commission of Victoria. It was through the Commission that hospital equipment was bought some years ahead of need and lent to the Committee. The Committee paid for the equipment specified by the hospitals which in turn bought it back after the Games subject to allowance for deduction of sales tax (from which hospitals are exempted) and 10 per cent. for a hiring fee to cover reinstatement and minor losses. Any major losses were made good by the Village.

The borrowing undertaken would have been impossible without the co-operation of the Government Departments concerned. In a few cases it was necessary to borrow the same type of equipment from several sources (e.g., chairs) but as far as possible this was avoided, to facilitate sorting and returning. Where borrowing (or buying as for the hospitals) was not possible, the Committee made its own purchases. The main item for catering purposes was heavy cooking equipment.

The different kitchens, being required to cook for different basic menus, required to some extent different basic cooking and serving equipment, especially the Chinese kitchen.

In the dining rooms, the object was to provide each dish at its best as regards heat and to avoid long delays in service. It was felt that no athlete should have to queue for more than five minutes. The system of service finally adopted was for every athlete to get himself the several courses of a meal as he required them. His drinks were brought to him by waitresses, who also cleared away the used dishes. This system did not apply to the Chinese dining room where waitress-service was essential because at the one time bowls of food for several persons were supplied.

It was decided to have several kitchens serving groups of similar eating habits. A kitchen for 600 was adopted as being the most economical unit. This kitchen served two dining rooms—one each side of the kitchen—each of 300. Thus 10 main kitchens were required for athletes, one for staff, and one for the International Restaurant. Two small orthodox Jewish kitchens were provided in a house.

It was originally decided to provide seating room for 72 per cent. of diners on an over-all basis of 14 square feet per diner. The kitchens themselves, together with cool rooms, bread, grocery and vegetable stores, were based on 7 square feet per man to be served. Space for lavatories, the covered refuse area, and the covered porch for delivery of stores were additional, at just over 1 square foot per man. A covered way 9 feet wide ran down the outer side of each dining room.

Eventually, long after the kitchens were built, the final figures of teams coming were such that one kitchen had to serve one dining room of Europeans and one dining room of Asians. In practice this worked out quite well.

The final allotment to dining rooms was :-

Note.—" A " was the dining room on the western side, and " B " on the eastern side of each kitchen.

1 A—Belgium France Luxembourg		1 B—	-Bulgaria Hungary Greece
2 A—Denmark Finland Iceland Norway Sweden		2 B—	-India Ceylon Burma Cuba Mexico Puerto Rico
3 A—Gt. Britain and N. Ire British Guiana Trinidad Uganda	eland	3 B—	Canada Fiji Ireland Kenya Jamaica Nigeria South Africa
4 A—U.S.A.		4 B—	-U.S.A. Bermuda Ethiopia Liberia Bahamas
5 A—Argentine Italy Peru		5 B—	-Brazil Colombia Portugal Uruguay Venezuela Chile
6 A—U.S.S.R.		6 B—	-U.S.S.R. Czechoslovakia
7 A—Afghanistan Indonesia Malaya North Borneo Pakistan Iran Turkey		7 B—	-(Staff)
8 A—Poland Rumania Yugoslavia		8 B—	-Austria Germany
9 A—Republic of China Hong Kong Philippines Singapore Korea Thailand Viet-Nam		9 B—	Japan
10 A—Australia		10 B—	-Australia New Zealand

Owing to the long hours, it was essential to work staff in two shifts, not necessarily equal. Fewer cooks were needed for breakfast than other meals. The staff allowed for each kitchen manager was two dining room supervisors, each with 15 waitresses per shift, and one

chef. Fifteen cooks worked in shifts as required by the chef. The manager also had for each of the two shifts 4 kitchen-men, 2 men and 2 women dish washers, 8 pantry maids and 8 kitchen maids. At least half of these people were on duty on any shift.

In attempting to meet the wishes of all Chefs de Mission in regard to meal hours, the Commandant allowed the dining rooms to remain open long after the time originally laid down. This resulted in substantial overtime. Had the late diners been sent to the international restaurant as was intended a great saving in wages would have been effected. On the other hand there is no doubt that the keeping open of the dining rooms greatly pleased the teams as a whole and the athletes individually.

Relieving kitchen managers and night managers were employed to allow each manager at least one day off in seven. Preparation of box lunches, varied according to team requirements, and cleaning up involved most kitchens in many hours of night work.

Lists of dishes and drinks were sent to most of the nations likely to attend. Of the few replies received, some were most helpful and justified the trouble of sending proposals. Some teams changed their requirements on arrival.

Fixed menus were not printed. Flexibility to change menus according to the weather and to requests, often made 24 hours in advance, was considered essential. The only limitation on variations was that, as perishable foodstuffs were ordered at least 72 hours before consumption, it was possible to vary only the dishes to those which could be made from the foodstuffs on hand at the required time, and for which the cooking facilities were adequate. Kitchen managers made good use of freedom to meet team requirements.

Observation of eating habits showed that as far as Europeans were concerned, well cooked, plain meals, especially grills and roasts, were by far the most popular.

Asian cooks prepare a meal at the Olympic Village



Scene in the dining room at Ballarat Olympic Village.



Having selected the general list of dishes for each dining room, the probable quantities of foodstuffs had to be worked out so that arrangements could be made for the large quantities required. In the case of seasonable goods it was necessary to arrange not only for the quantity required but for the right packing, since goods were required in large packs. Tomato soup, canned fruits and fruit juices, for instance, unless ordered during the last canning season before the Games would have to be accepted in smaller uneconomical packs.

Value of Foodstuffs consumed at Heidelberg Village from 1st October to list December, 1956.

•	£
Meat, fresh	29,200
Poultry	18,000
Fish (excluding tinned)	10,000
Groceries (including tinned fish, cheese, butter, bacon, biscuits, fruit juice	es, &c.,
but excluding tea and coffee)	69,000
Vegetables and fruit—	£
Fresh	27,500
Deep frozen	6,500
	34,000
Bread and rolls	2,500
Milk and cream (fresh)	5,600
Ice cream (£3,000 as gift included)	4,000
Tea (£1,100 as gifts included)	2,000
Coffee (£1,700 as gift included)	2,100
Coca Cola	1,100
Cost of meals away from main dining room	3,500
	181,000

Gifts other than ice cream, coffee, and tea are not included in above values.

Because of the terrific pressure that would (and did) develop, and because of the short time the staff would have to accustom itself to such large ordering, it was early decided to use as far as possible only one contractor for each type of supplies.

Rev. Max Dunn, Buddhist priest, is greeted by Sir Frank and Lady Selleck.



American singer, Frankie Laine, entertains residents at the Olympic Village.





Reception Office at the entrance to the Olympic Village.

As far as possible, Australian products were used, but if the goods were not produced in Australia, or the local quality was not satisfactory, import licences or imported supplies were obtained. More than 600 grocery lines were used. Arrangements were made for specified brands to be supplied.

Major gifts of foodstuffs to the Villages comprised ice cream, coffee, tea, beef extract, vegetable extract, peanut butter, biscuits, aerated waters, condensed milk, breakfast foods, curry powder, olive oil, wines, malted milk, prepared coffee, cocoa and other beverages. In many cases, firms supplied free the entire requirements of the Villages.

Two firms set up and staffed kiosks at their own expense in the Village to supply free to athletes and staff the beverages they manufactured. These kiosks were open until 10 p.m. and even later, and were well patronized.

Generous loans of equipment included metal shelving, four domestic refrigerators, hot water heaters, forty stainless steel coffee dripolators, weighing machines, espresso coffee machines and tea and coffee-making equipment (including a large electric tea trolley). Free staff training in coffee and tea-making was provided.

The problem of obtaining cooks was made harder by preparations of catering organizations in Victoria and New South Wales for an expected large influx of visitors. Except for certain men from Government employment suitable as kitchen managers, catering experts were not readily available. By agreement with the Immigration Department a liaison officer from the Organizing Committee went to Europe to assist immigration officers in the selection of cooks to come to Australia. In each country visited in Europe approximately 50 per cent. more



Shopping Centre near the entrance to the Olympic Village.

men than were required were selected. This proved wise as there was a big wastage even before the men left Europe. The selected cooks arrived in time for the Games and proved very satisfactory.

Arrangements were also made to secure temporarily a number of Chinese cooks from Hong Kong, Malay cooks from Singapore and Malaya, as well as Indian and Pakistani cooks.

Every kitchen under its manager was treated as a separate ordering agency. The international restaurant, run by contract, did not affect the Village ordering. Each manager worked out his requirement for the "day after tomorrow" and sent his requisitions on each contractor to the catering supervisor who checked them and sent them quickly to the contractors concerned. Contractors delivered direct to the kitchens individually and received their receipts.

To enable deliveries to be made, access was essential to the proximity of the store rooms for each kitchen. The permanent sewers made it essential to set the lavatories, preparation rooms—and hence store rooms—away from the main roads. Temporary roads had to be built therefore to serve delivery and removal needs. Owing to the type of soil and for economy, timber deck roads were necessary. These were hired for the duration of the Games. To ensure quietness in the early morning and at night, deliveries were not allowed before 5 a.m. or after 7 p.m.

The Village was assisted by many business houses which lent T.V. sets, radiograms, wireless sets, X-ray plant, physiotherapy and medical equipment, electric washing machines, steam irons, polishers and vacuum cleaners, duplicators and paper dispensers, electric clocks, upholstered chairs and executive office furniture, sewing machines and a new automobile.

# PRESS AND PUBLICITY

# PRESS AND PUBLICITY SUB-COMMITTEE

Mr. E. A. DOYLE, O.B.E., Chairman

Mr. N. BALFE	Mr. R. KENNEDY
Mr. E. W. BEST	Mr. R. MACARTNEY
Mr. N. BANKS	Mr. K. MOSES
Mr. E. CHAPPLE	Mr. K. SINCLAIR
Mr. D. L. CHIPP	Mr. J. TAYLOR
Professor A. R. CHISHOLM	Mr. K. WATTS
Mr. R. DOOLEY	Mr. B. WELCH
Mr. H. GORDON	Mr. M. WRIGHT
Mr. C. H. HOLMES	Mr. A. W. WYNNE
Mr. D. HOOPER	Mr. R. YOUNGER

Mr. J. A. LOUGHLIN, Secretary

The Press Department had to find its own answers to problems arising in the main from Melbourne's remoteness from the headquarters of the big overseas press organizations.

The Organizing Committee delegated its task to journalists experienced in daily press work, and the press officers worked in the closest daily consultation with other Australian journalists who had had practical experience of covering Olympic Games. Results proved the wisdom of following this course. Never in the history of Australia had a press operation on such a scale been seen locally, and the opinion expressed by visiting journalists was that the arrangements compared favourably with those hitherto provided for the Games.

For the Press Department, the Games began when the first pressmen arrived and went to work on their pre-Games coverage. Reception, credentials, accommodation, transport, information and communications arrangements had already been completed.

Because of the short duration of the Games, as much use was made of existing services in Melbourne as possible. Generous co-operation was received by the Press Department from Government and private bodies, among them the Australian News and Information Bureau of the Commonwealth Department of the Interior, the Australian Army Signals Corps, the Australian National Travel Association, and the Australian Post Office.

Conforming to the general pattern of the Olympic organization, the Press Department consisted of a small staff working under the direction of the Organizing Committee and with the advice of the Press and Publicity Sub-Committee. The Chairman of the Sub-Committee was appointed in October, 1953. He was later to become Director of Publicity as well. He was joined within a month by a senior journalist of the News and Information Bureau who became Chief Press Officer. Two journalists from the Bureau were added in the respective posts of Press Facilities Officer and Assistant Press Officer in the following year and a fourth journalist, with Fleet-street experience, was appointed Public Relations Officer.

Melbourne editors, journalists, radiomen, and Government and private publicity experts, accepted the Organizing Committee's invitation to join the Press and Publicity Sub-Committee which commenced operations in January, 1954. Members met monthly and were available always for consultation.

The News and Information Bureau, the Australian National Overseas Information Service, placed at the Organizing Committee's disposal its editorial, photographic, art, film, transport, and world distribution services—in effect a full-scale publicity organization. Backed by these resources, the Press Department was able to function with a comparatively small staff.



From left (at back)—P. Knox (P.O.), R. Home, E. A. Shaw, B. Hall (P.O.), K. Sinclair, W. Phillips (P.O.), A. Spalding (P.O.), E. A. Doyle, J. A. Loughlin, N. Balfe, R. Macartney, H. Gordon, N. Banks; (front)—K. Moses, K. Watts, R. Kennedy, D. Hooper, C. H. Holmes, A. R. Chisholm, R. Dooley, P. Duffield (P.O.), R. Younger, A. W. Wynne, B. Welch, E. W. Best, D. L. Chipp, M. Wright, E. Chappie.

P.O.—Press Officers.

To have set up an entirely new organization to handle the dual tasks of publicizing the Games and at the same time planning press working facilities would have been extremely costly. The information service alone, with its world-wide commitments, would have been an expensive undertaking.

The Department was required to provide—

Official Bulletins and other publicity

Publications required by any department of the Organizing Committee

A Press Centre and photographic rooms at the Main Stadium

Information and results services for press and radio at the Main Press Centre in the Main Stadium and at other venues

Liaison with the Technical Department of the Organizing Committee to set up press and photographic reservations and working facilities

Liaison between press and broadcasters and communications departments for postal, telegraphic, teleprinter and telephone services

Accommodation for visiting pressmen and photographers

Press and photographic accreditations and distribution of tickets, badges and programmes

The publicity and information programme it set up extended over three years, using press, radio, films, all types of printed publicity material, displays and lectures. Overseas publicity was designed to reach its peak early in 1956. Intending visitors, it was felt, would need to plan the trip to Melbourne some months before the Games. In any case, advance booking was essential to guarantee sea or air passages.

The Organizing Committee resisted pressure to engage in expensive publicity and advertising drives throughout the world, or at least the 80 countries affiliated with the International Olympic Committee. No limits were placed, however, on the scope of the information service. Press material was distributed world-wide but publicity material was mainly directed to selected points. It was decided not to undertake advertising campaigns overseas.

Local publicity was planned to develop on a mounting scale almost up to the Games. It was aimed not only at building up box-office support but also at promoting awareness of the international significance of the Games among the Australian public. This helped to ensure enthusiastic responses by the public to all approaches for voluntary help, for example in obtaining private accommodation for visitors.

The Press Department prepared a survey of basic factual information about the plans for the Games. Given the widest possible circulation overseas and within Australia it presented a picture of Melbourne's preparations. Its publication in whole or in part in newspapers in many countries helped to clear up possible misgivings caused by ill-informed reports and perhaps misrepresentation.

This basic report, revised progressively to keep it abreast of the advancement of building programmes, covered every aspect of the Games. It proved of value in meeting the daily stream of requests for detailed information on Olympic preparations.

The Press Department maintained a constant output of feature articles, news releases and photographs. The Official News Service, a printed bulletin issued quarterly in English, French and Spanish, was distributed in every country affiliated with the International Olympic Committee. Many feature articles were written exclusively for newspapers and magazines.

One year before the Games the Press Department inaugurated a roneoed newsletter containing Olympic news stories. Issued at first monthly, it became a weekly feature shortly before the Games.

Master copies of all news releases and newsletters were air-mailed to Australian Government offices in more than 30 countries where they were translated if necessary, and roneoed for distribution in those and neighbouring countries. They were sent to newspapers and magazines, sports writers, news agencies, sporting bodies, and International Olympic Committee and National Olympic Committee members.

Distribution of this mass of material both overseas and to the press, radio, and sports magazines in Australia was carried out by the Australian News and Information Bureau.

Press officers were in daily contact with press and radio, encouraging journalists to initiate their own stories. Regular conferences were arranged with the Chief Executive Officer of the Games to keep a lively and often critical local press abreast of preparations for the Games. At all times there was an extremely friendly relationship between the Chief Executive Officer and the press. His door was always open to local and visiting journalists. Largely because of this the goodwill of all sections of the press was retained throughout.







Official News Bulletins, published quarterly and distributed throughout the world, for popular as well as official use.

The Press Department became a busy point of contact for Australian correspondents for foreign publications, ranging from the big international agencies to the most modest sports sheets. From the ranks of recently arrived European migrants blossomed a remarkable number of self-styled correspondents who found themselves living in the Olympic city and appointed themselves Melbourne correspondents for European journals. The Press Department welcomed them all and supplied them with stories and photographs rather than discourage any bona fide journalist. This involved much unfruitful effort; on the other hand it yielded also an immense amount of useful publicity abroad.

As the Olympic construction programme advanced and the tempo of activity on the Olympic sites rose, visitors from overseas began to arrive in Melbourne to inspect the preparations. For at least two years before the Games, individually and in organized parties, journalists came from the United States, Great Britain, South Africa, Germany, France, Sweden, Denmark, Holland, India, Japan, and New Zealand. Significantly the most favourable publicity received throughout the period was written by these trained observers.

On 22nd November, 1955, a year before the official opening, the Press Department, with the co-operation of Australian airlines, brought together a party of 50 Australian sports writers, editors, and radio men in Melbourne to survey the nearly completed Olympic Village, Main Stadium, Olympic Park and other sites.

Apart from journalists, there was also a constant coming and going of distinguished overseas visitors, who were conducted on tours of inspection. Among these visitors were twelve delegations from National Olympic Committees who came at various times to discuss arrangements for the visits of their teams. They represented the United States, U.S.S.R., Italy, Rumania, France, India, Japan, Republic of China, People's Republic of China, Hungary, Germany, and Sweden.

#### Official Poster

On the advice of the Fine Arts Sub-Committee, the Organizing Committee commissioned five artists to submit designs and in June, 1954, the Organizing Committee accepted the selection recommended by the Fine Arts Sub-Committee.

It was the work of Mr. Richard Beck, an English industrial designer who had settled in Melbourne. A departure from the illustrative or symbolic designs previously favoured for the Olympic Games, it was a simple clean-cut design showing a white 3-leaf invitation card half-folded and standing out from a bright blue background. It carried a reproduction in color of the Coat of Arms of the City of Melbourne on the rear fold and the 5-ring Olympic symbol on the front. The poster was printed in two standard sizes—40 inches x 25 inches and 20 inches x 12½ inches. Seventy thousand copies were printed—35,000 of each size.

Supplies of posters were sent to shipping companies, airlines, travel and tourist organizations, banks, sporting bodies and National Olympic Committees. Every Australian overseas office acted as a distribution point. The Australian National Travel Association alone, under reciprocal poster agreements, sent 15,000 posters abroad for display on overseas railway hoardings. Through the Australian News and Information Bureau in New York, arrangements were made for thousands of posters to be displayed in retail stores.

Under arrangements negotiated by the Press Department, the official poster was displayed in Australia by all airlines, by travel agencies, by the railways in every State, and in every post office in Australia. Sporting clubs, retail stores and small shops also showed it. Circulars were sent to every town clerk or municipal clerk in the Australian States with samples of the posters, seeking their co-operation in arranging for the poster to be displayed in their towns. Excellent results followed.

#### Photographic Service

Press "still" photographs were a powerful medium of publicity. News and Information Bureau photographers provided a continuous news photo coverage of the construction projects and of Australian sports. Attractive press photographs of the city and its parklands were assembled for the Press Department.

Besides being distributed throughout the world by overseas officers of the Bureau, sets of photographs were made available freely to all bona fide press representatives. More than 200,000 were released for publication and display.

Photographs were handed out free of charge until about three months before the Games. By that time the demand imposed such a strain on processing facilities that it was decided to make a charge of 3s. a print.

To cope with the demands for Olympic photographs overseas, albums of selected contact prints, with a copy negative for each, were placed in Australian overseas offices. This enabled unlimited numbers of photographs to be made on the spot without delay, to supply newspapers and magazines.

Selected Olympic photographs, including some fine aerial views of Olympic venues, were enlarged to sizes ranging from 15 inches x 12 inches to 40 inches x 30 inches and supplied free of charge by the News and Information Bureau for window displays and exhibitions.

Radio was as co-operative and effective in promoting the Games as the press. The Australian Broadcasting Commission in particular backed up the Organizing Committee with all its resources, setting aside some of its best broadcasting time for regular Olympic features, newscasts and series of talks. Its broadcasting stations in all Australian cities and its overseas broadcasting service, "Radio Australia," played a big part in publicizing the Games.

Most commercial radio stations also helped to build and sustain public interest with Olympic news and features.

Beyond doubt the most powerful single medium for firing public interest in Australia was film. Olympic press officers and other officials conducted non-commercial screenings of 16-mm. films in conjunction with Olympic lectures throughout the period of preparation.

No other form of publicity brought such an immediate and enthusiastic response. Films of the Berlin, London and Helsinki Games gave the Australian public a foretaste of the memorable experiences ahead of them in Melbourne. "Achieve with Honor", portraying the history of the modern Olympiads, was another popular film.

In the two years preceding the Games, the News and Information Bureau's film division made six films showing the progress of preparations for televising in Britain, Europe and the United States. Special versions were available for European television with international sound-tracks and several film reports were made in colour for general screening.

A 16-mm. colour film, "Melbourne, Southern City "was produced for non-theatrical or private audiences. The Bureau produced a cinemascope film, "Melbourne—Olympic City ", which was screened in more than 8,000 cinemas throughout the world, including 4,000 in the United States.

## **Publications**


With the help of the News and Information Bureau and the Australian National Travel Association, more than 2,500,000 publicity items were distributed throughout the world.

Thirteen issues of the 8-page Official News Service were published by the Press Department, mainly at quarterly intervals; the first on 1st December, 1953, and the last in September, 1956. This publication was primarily intended for circulation to members of the International Olympic Committee, National Olympic Committees and International Sporting Federations and their affiliated bodies. By far the greater number of copies went to news agencies, newspapers, magazines and sports writers. The bulletins were therefore prepared for popular as well as official use.

Of the early issues 6,000 copies were printed in English, 1,000 in French and 800 in Spanish. All material was available for republication. Copies were mailed from Melbourne, single copies to International Olympic Committee members by air and the rest by surface mail.







Press Guide Book.

In the final year when time became an important factor, more and more copies were sent by air. The supplementary monthly newsletters, however, airmailed to key points for roneoing and distribution to adjacent addresses solved the problem of quicker deliveries without involving the heavy cost of airmailing from Australia.

Timed for distribution overseas 18 months before the Games, the main publicity booklet published by the Organizing Committee was a 20-page illustrated publication. It was produced by the Press Department with the assistance of the editorial and art departments of the News and Information Bureau, and covered completely the arrangements for the Olympic Games. Of the 250,000 copies printed, more than half were distributed abroad, through the channels already detailed.

Other publications issued before or during the Games included:—

- A small folder containing mainly the programme and box office facts, for mass distribution in Australia—1,000,000—of which 500,000 were sponsored
- A folder in colour illustrating facilities for the Olympic competitions and containing information on the history of the Games, box office arrangements, programme and Australian sport. It was produced by the News and Information Bureau—550,000 copies
- An illustrated folder in colour containing a guide to Melbourne and illustrated map—200,000 copies
- An illustrated folder in colour featuring the rowing and canoeing at Ballarat—100,000 copies

The last three were sponsored by oil companies.

A Melbourne metropolitan paper, approached on behalf of the Organizing Committee with the suggestion that it should publish a book on the Games for popular sale, and a more extensive souvenir volume, took up the proposal and published both books. The souvenir volume came on sale just before the Games and was sold from special kiosks in the Main Stadium.

Another noteworthy Olympic publishing effort was a souvenir presentation volume produced by the News and Information Bureau "Australia My Host". This appeared just after the opening of the Games with up-to-date photographs of Olympic athletes in the Village and a fine full aerial view of the Opening Ceremony. Twenty thousand copies were presented to competitors and other visitors.

The Australian National Travel Association circulated abroad more than 360,000 copies of publications containing references to the Games. It also distributed 80,000 booklets, 11,000 posters and 10,000 pamphlets.

#### Accreditations

As a basis for planning all press arrangements, some estimate was required of the number of correspondents likely to attend the Games. Experience at previous Games could not be taken as a guide, since it was certain that the heavy cost of sending correspondents to Australia would cut the overseas press representation.

The Organizing Committee set a limit of 800 on the total number of accredited journalists and limited the number of still-photographers to 150. In fact the number of accredited overseas journalists who arrived was 589 and the overseas photographers did not exceed 100.

Within the limits laid down by the Organizing Committee, quotas of accreditations were allocated to the nations affiliated with the International Olympic Committee. As a general rule, quotas were allocated to countries (other than Australia) in proportion to the number of competitors they were entering for the Games. One press accreditation to each 10 competitors was the basis of allocation.

It was decided that accreditations for news agencies operating internationally should be taken from the pool of 800 but should not be deducted from the quotas of any particular countries. The Press Department negotiated arrangements directly with these agencies.

All national quotas of accreditations were allotted to National Olympic Committees which undertook the responsibility of distributing them to newspapers, news agencies, or magazines in their countries.

Allocation of a proportion of accreditations to overseas broadcasting organizations was determined on the Helsinki basis, with allowances for the distance involved and a possible increased interest in Asian countries, to provide for 120.

For broadcasters who were also press correspondents, arrangements with the Press Department ensured full broadcasting and press facilities. As only 97 commentators arrived the seating was adequate. The seating arrangements envisaged one commentator only at

10 145

each microphone position. Some of the larger organizations wished to seat two commentators at a microphone point at some venues. At most venues, an aisle was on at least one side of the broadcasting area and it was practicable to re-allocate positions.

Official identity cards (orange in colour to distinguish them from those of officials and competitors) were sent to National Olympic Committees for accredited press.

Many people claiming the status of Australian correspondents for overseas publications applied direct to the Press Department for accreditation. Invariably they were advised that their accreditations must come out of the quotas of the countries where the papers they claimed to represent were published, and that their newspapers must apply to their National Olympic Committees for accreditations on their behalf. Press officers could not accept the responsibility of checking the bona fides of these many local applicants and had to stand firm on this principle.

As the coverage by the Australian press was expected to be much greater than that of the overseas correspondents, a special allocation of accreditations was agreed on. The Australian Olympic Federation delegated the responsibility of distributing these accreditations to the Press and Publicity Sub-Committee.

Quotas originally allocated to the various countries were increased at the request of National Olympic Committees when it was learned that some countries did not intend using their full quotas. The United States allocation was increased from 50 to 75 (exclusive of agency staffs), the French quota was increased from 15 to 20 and the Swedish and Japanese from 20 to 30.

The following accreditations were allotted to international news agencies outside the national quotas: Associated Press of America 16, United Press 27, International News Service 9, Agence France-Presse 19, Reuters 19, Sport-Informations-Dienst, Germany 8.

At the request of the Australian newspapers, the accreditations system was varied to allow more flexibility in rostering their staffs. The 79 seats allocated to the Australian newspapers in the Main Stadium remained unchanged. Australian journalists were admitted by press seat tickets which were transferable among staffs. No official identity cards were issued for Australian journalists, but instead special identification cards carrying no admission rights were issued freely. In rostering staffs, local newspapers thus did not have to restrict themselves to specific accredited individuals but could draw on their entire staffs.

Official identity cards entitled overseas journalists except those attached to international press agency staffs (which had their own quotas of seats) to reserved seat tickets in the Press Stand at the Main Stadium.

They also admitted accredited correspondents to the Press Centre and to all competition venues except those for swimming, boxing, wrestling, basketball and track cycling. Quotas of seats for these venues, where space was limited, were allotted to each national group of journalists. Quotas of "all days" tickets were collected by "delegates" of the national groups to share around.



The press seats in the Main Stadium.

There was also a reserve of seats to meet day-to-day needs. A correspondent who was unable to obtain the use of a ticket from his group's quota for a special event could usually get one by applying to the Press Department.

The Organizing Committee set aside a section of 120 seats in a public stand which could be booked by unaccredited journalists. They also had the right to use the Press Centre and transmission facilities after the day's events. When it became clear that cancellations would leave room for more journalists in the Press Stand, unaccredited journalists were admitted there.

After much thought, it was decided to place the major Australian press with the international agencies in the best seating positions at all venues. The Australian seating representation was kept carefully limited by issue of seating tickets for every major venue. No objection to these arrangements was heard.

Other national groups at the Main Stadium and other venues were seated in general in blocks. Deviation from the rule of national block seating was necessary at some venues because of the need to group press telephones together, so that those who ordered desk telephones found themselves seated at desks in lines together regardless of nationality.

Unexpected arrivals who received accreditation and seating at the Main Stadium could not always be placed in their previously-allotted national section in the Press Stand. They were given seating positions in a rear or side part of the Press Stand held vacant for such late arrivals.

Photographic accreditations were limited to 150. All photographers were distinguishing armbands. Seventy-five overseas photographers, not including processing staffs, took part in the Games coverage. These included 15 who worked as members of the Olympic Photo Association, the co-operative pool organization set up to operate in the arena at the Main Stadium and in other restricted positions.

A flexible system allowed Australian photo editors to make full use of their photographic staffs. Each newspaper was allotted its quota of armbands and photographers' tickets for each different sport. As they were transferable, newspapers were not required to nominate individual photographers for accreditation.

Work on the preparation of press facilities was stepped up in mid-1955. A Press Facilities Sub-Committee was appointed to co-operate with the Press Facilities Officer.

Largely to this Sub-Committee went the credit for blue-printing the complex press working facilities which won general praise from the visiting press and, from such an army of journalists with their host of problems, surprisingly little criticism, and that confined to specific points.

#### **Facilities**

The press headquarters, the nerve centre of the whole press operation, were located in the covered Press Stand at the Main Stadium. This was the stand already commonly known as the Melbourne Cricket Club Members' Stand.

Its position was ideal. The press seats directly overlooked the finish line for the track events and every seat commanded a magnificent view of the whole arena. Seats were reserved in the stand on the second floor level for 800 accredited journalists—511 of them with desks for telephones and typewriters and with ledges underneath.

Agencies, Australian press, and some non-agency overseas journalists leased telephones from the Post Office for their own exclusive use at their seats. Public telephones operated by coins in the slot were installed at the rear of the press seats. A projecting corner of the adjacent stand obscured the results board from journalists in one rear corner of the Press Stand, but six television screens linked by closed circuit with a camera directed on the score board brought the picture of the results constantly to these reporters.

Located on the second floor immediately underneath the press seating were the Press Administrative Office, an air despatch office conducted jointly by Trans-Australia Airlines and Australian National Airways Pty. Ltd., the rooms occupied by Tass and Sport-Informations-Dienst, of Germany, and the International Transmission Centre set up by Overseas Telecommunications Commission with a capacity of 250,000 words a day.

The Press Working Centre, occupying 2,450 square feet on the first floor of the Press Stand, opened a fortnight before the Games. A Melbourne firm fully equipped the centre without charge with working desks, shelves, cupboards and a system of numbered steel pigeon-holes in which all results and releases were filed throughout the day and night, to be

picked up by the journalists. At the opposite end of the long room from the results pigeon-holes was the information desk, staffed at all times by press officers. Television installed in the Press Centre enabled journalists to watch events taking place on the arena immediately outside or at other stadia, as they wrote. Typewriters were available on working desks with keyboards in English, French, German, Italian and Russian. Typewriters were available at other competition venues and portable typewriters were lent to journalists at their hotels.

Telephones for local and overseas calls were installed in the Press Centre.

A press and radio bar and dining room adjacent to the Press Centre supplied hot meals day and night.

All results of events at the Main Stadium and at other competition centres were transmitted into a results centre on the mezzanine floor by teleprinters and telephone. The results system was organized by the Australian Army Signals Corps. Army personnel handled the transmission and duplication of results and Air Training Corps cadets distributed them to the results pigeon-holes.

A staff of interpreters was provided in the Press Centre to help correspondents, but so many visiting pressmen spoke English that the interpreters were rarely needed.

Major international press agencies had their own working rooms, all fully equipped with communications facilities, in the new concrete stand next to the Press Stand. Areas of floor space provided for agencies defined as international were: Associated Press of America, 675 square feet; United Press, 550 square feet; International News Service, 300 square feet; Agence France-Presse, 500 square feet; Reuters, 1,050 square feet.

A room of 2,184 square feet was provided for the processing department of the Olympic Photo Association, divided into two equal sections, one for the global segment and one for the Australian segment. A special work room was built for the Combined Olympic Reporting Association—the international co-operative results service formed by the agencies.

Batteries of teleprinters and telephones linked the press rooms with agency press seats in the Main Stadium and at other competition stadia. Several agencies transmitted also through leased private channels linking their rooms in the Main Stadium with their overseas home offices. No hiring charges were imposed by the Organizing Committee for the use of work rooms but the agencies were required to pay for the conversion of the rooms into press offices.

Negotiations between these organizations, the Press Department and the communications authorities extended over months. Most agencies sent their sports editors to Melbourne from the United States, Britain or Europe at least six months before the Games for preliminary conferences and inspections of press arrangements.

At Olympic Park, where swimming, track cycling and the hockey and association football preliminaries were held, there was a central press working room and a post office with full transmission facilities in the association football stand. Air Training Corps cadets acted as runners to file messages at the post office for pressmen working at the four Olympic Park stadia. Many correspondents at these venues, however, used desk telephones linked with press rooms at the Main Stadium or in city offices.







An International News Agency at the Main Stadium.

At every competition venue, with the exception of those for shooting and fencing, at least one experienced journalist-press officer was on duty to superintend press seating and facilities.

Numbers of press seats provided at venues other than the Main Stadium were: Swimming, 366 seats with desks; association football preliminaries, 51 seats (26 with desks); velodrome, 180 seats (60 with desks); boxing, 211 seats (104 with desks); wrestling and weightlifting, 94 seats (30 with desks); gymnastics, 68 seats with desks; basketball, 70 seats (36 with desks); fencing, 30 seats; road cycling, 69 seats; rowing and canoeing, 112 seats (57 with desks).

The number of press seats allocated at all venues proved to be sufficient. The main difficulty concerned basketball, in which press interest continues to develop.

Every competition venue, including those for shooting and the modern pentathlon and the yachting headquarters, had a press working room or press interview room, or both. Press representatives were not admitted to dressing rooms. Access to winners and place-getters immediately after the events was arranged by liaison officers who brought competitors straight to the interview rooms, with interpreters when necessary.

Three weeks before the Games, the Press Department was transferred from its city office to the Press Stand at the Main Stadium. Already about 50 overseas journalists had arrived.

Press conferences which had been held weekly with Olympic officials, were now staged daily in the Press Centre and attended by as many as 200 correspondents. At the request of journalists they were held in the morning one day and in the afternoon next day.

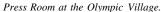
The conferences provided opportunities to announce official arrangements and to raise general problems. The Press Department arranged every day for newsworthy personalities to attend. Among these were the President of the International Olympic Committee, other International Olympic Committee and National Olympic Committee members and groups of athletes of international distinction.

Once the Games began, the conferences were discontinued.

# **Transport**

Overseas pressmen with official identity cards travelled free on all public trams, trains and buses and a special pool of hire cars was organized by the Transport Regulation Board to ensure that cars would be on call at all times for the press. Many journalists hired cars for their exclusive use for the whole period.







Reuters Agency at the Main Stadium.

A press car badge was issued to all journalists and photographers requiring them. These gave cars—and taxis occupied by pressmen—access along restricted routes and admitted them to car parks reserved at the Main Stadium and some other competition venues.

## Olympic Village

A month before the Games it was necessary to appoint one press liaison officer at the Village. He was joined by a second a week later, and during the Games three were on duty.

Hundreds of pressmen visited the Village every day. Some newspapers, and all the main news agencies had staff men permanently stationed there.

The main press room, outside the Village entrance, was equipped with working tables, typewriters and telephones. During the Games a second press office was manned within the Village to provide close liaison with the Village executive staff.

For the sake of the athletes, rules had to be laid down for the entry of press as well as other visitors. Press passes were available from 9.30 a.m. to 6 p.m. daily. Entry beyond these hours was allowed for special reasons, on proper authorization through the Press Officer, from the Commandant.

Accredited pressmen produced their identity cards at the Village entrance, where they were issued with badges to wear within the Village.

Unaccredited journalists were admitted if press liaison officers were satisfied they were on legitimate business.

Pressmen were permitted to interview athletes only by permission of team managers.

## Reception

Overseas journalists arriving in Melbourne found Australian pressmen eager to welcome them and make them feel at home.

Officials and members of the Australian Journalists' Association worked in co-operation with fellow journalists on the Press and Publicity Sub-Committee to provide amenities and organize hospitality for the visitors.

The Australian Journalists' Association organized a roster of members with cars to welcome visiting journalists at the airport with the Press Amenities Officer, drive them to their hotels and guide them to the Press Administration Office. At the office journalists were registered and received guide books, badges and other background data.

## Accommodation

One of the major tasks, provision of suitable accommodation for visiting accredited correspondents, although carefully planned well in advance, proved somewhat difficult to administer. The unavoidable problem was to obtain definite advice from the various countries and newspapers sending representatives of their hotel requirements, e.g., dates of arrival and departure and type of room required.

Although it is not normally the responsibility of the Organizing Committee to accept financial risks in the booking of hotel rooms for visitors, arrangements were made for tentative bookings for visiting press, photographic and television correspondents, at more than twenty-five hotels in the city and at one of the colleges of the University of Melbourne.

The Organizing Committee, tentatively reserving these rooms in advance, requested correspondents to pay deposits some months before the Games so that definite bookings could be made.

Whilst many of the associations and newspapers complied and assisted the Committee, a great many others did not, with the result that the Committee was ultimately forced to work on estimates of numbers of correspondents likely to attend. The Committee's estimates proved to be in excess of attendances and many hotels were left with empty rooms.

On the whole the accommodation booked proved generally satisfactory, but nevertheless had drawbacks. Correspondents, placed in most cases according to national grouping, often could not be informed where they were billeted until they arrived. A small number showed dissatisfaction at their allotted accommodation where the adjacent hotel was of higher standard, and they were willing to pay a higher tariff. In some instances, after staying at a hotel for some days, correspondents transferred to another hotel. This caused some dissatisfaction among hoteliers. Where correspondents had paid deposits and remained in the rooms allotted to them, these sums were refunded or used as part of the tariff payments.

On experience, the solution to the accommodation problem appears to be to centralize visiting accredited correspondents in one hotel or a few only of a consistent standard and for accredited correspondents to furnish definite advices to the Committee of the dates of anticipated arrival and departure well before the Games.

The Organizing Committee found that, except for special requests, it was not essential to place correspondents from one nation in rooms together. For their own convenience, however, there are advantages in having language groups in close contact.

At Ballarat, the modern premises of the Bowling Club were provided for the use of the Organizing Committee to ensure accommodation for correspondents. Hotel rooms were also reserved on behalf of agency journalists who covered rowing and canoeing, for periods of perhaps ten days. The arrangements at the Bowling Club premises, converted to serve as a Press Hostel, with three meals daily and stretcher beds, ensured that an elastic number of correspondents could be accommodated without need of prior reservation. The maximum housed at the hostel was 35.

The Press and Publicity Sub-Committee recommends that National Olympic Committees and accredited correspondents be told that booking dates for individual correspondents must be in the hands of the Organizing Committee no later than three months before the opening of the Games; that otherwise, visitors must arrange their own accommodation through other channels. This should be adhered to strictly.

#### Staff

The staff of the Press Department, until shortly before the Games, consisted of four press officers working under the Director, a conducting officer and three secretaries. The secretarial staff, expanded by six in the month before the Games, was rostered for night and day duty.

Fourteen experienced journalists, nine of them from the News and Information Bureau, were assigned as press liaison officers a week before the opening, to supervise press arrangements at the sundry venues.

## **Olympic Photo Association**

Any publishing organization was able to obtain a photographic coverage of the Games by becoming a full operating member of a specially organized Olympic Photo Association and sharing the benefits of the work of all other members, except those in its magazine segment; by arranging for a photo service from the appropriate segment of the Olympic Photo Association; by sending an accredited photographer to take pictures from vantage points outside the competition arenas, and by purchasing from Australian newspapers a service of photographs taken from outside the competition arenas.

Under Olympic Games conditions it is not possible to permit anything like the freedom of action sought as the ideal by the world press and picture organizations in arranging for "still" photographic coverage. Strict limitation, however unpopular, is inevitable to obviate interference with the running of the competitions.

The Organizing Committee tried to reconcile the needs of the press with the limitation of space.

Australian newspapers and representatives of international photo agencies conferred with the Organizing Committee to work out a system of pooling designed to provide the widest possible picture service from the limited number of photographic positions on the competition arenas.

From successive conferences emerged the Olympic Photo Association, a co-operative pooling body consisting of an Australian segment, a global segment and a magazine segment. An editorial liaison committee was appointed to control the Association.



Mr. Avery Brundage addresses a conference at the Press Centre, Main Stadium.

Under an agreement signed with the Organizing Committee early in 1955, all publication rights were assigned by the Committee to the Olympic Photo Association free of charge. The Committee retained the rights for the sale of photographs (without right of publication) to competitors, officials, and the general public.

Membership of the Olympic Photo Association was thrown open to any publishing organization prepared to subscribe to the agreement and to share the costs of setting up processing facilities and covering the Games. The closing date for membership of the Association was fixed as 31st December, 1955.

The pooling system applied only to photography from the operating positions on the actual competition arenas. Accredited press photographers were allowed full freedom of movement to take their own exclusive photographs from the surrounding public stands. The Press Department arranged for the construction of special platforms to be used as camera positions for accredited photographers operating outside the pool. Many overseas and Australian photographers took full advantage of this right and were able to secure excellent exclusive pictures with telephoto lenses.

Thirteen "still" photographic positions were made available on the arena at the Main Stadium—10 for black and white pictures and 3 for colour pictures. The 10 black and white positions were allotted on the following basis: Australian segment, 4; global segment, 3; magazine segment, 3. One colour position was allotted to every segment. Photographic positions available at other competition venues were shared.

Only Olympic Photo Association photographers were allowed to use these positions. They were required to wear armbands marked "P.P." (photo pool) and with the name of the venue or sport.

Processing departments were established by the global and Australian segments in a room of 2,432 square feet provided by the Organizing Committee at the Main Stadium. No charge was made for the premises but the Olympic Photo Association carried the cost of equipping them.

The Australian and global segments exchanged copies of all their photographs, but this requirement was waived in the case of the magazine segment. The two main segments also supplied one copy of every print to the Organizing Committee for official archives, and one for copying for resale to competitors, officials and the general public.

Completely equipped processing rooms were ready for the opening of the Games. The Olympic Photo Association carried out the coverage to the satisfaction of its subscribing members. It covered every competition venue. The editorial liaison committee assigned pool photographers every day to their operating positions.

Negatives from all outlying competition stadia were rushed by despatch riders back to the Main Stadium for processing and despatch.

The global segment radioed from Australia each day a full service of pictures to overseas points for wider international distribution. Other pictures were airmailed. The global segment was unable to meet requests made for the supply of prints on the spot in Melbourne other than those already mentioned. All arrangements for picture services had to be made through the London representatives of the Association, and services were channelled through London.

A fast picture service, supplied by picturegram to Australian metropolitan daily and New Zealand newspapers by the Australian segment, was followed up with airmail services.

Commercial photographers in Melbourne entered into an agreement with the Organizing Committee to handle the public sale of photographs from the pool on behalf of the Committee. Every day the commercial organization received copies of photographs taken by the pool, which it copied, displaying prints in the largest department store in the city, and at the Olympic Village. Sales of prints totalled 6,191.



Temporary Press Stand at the road cycling event, Broadmeadows.

# FILM AND TELEVISION

By the time the Games took place in Melbourne, television had made rapid strides, and had become big business in every sense of the phrase. On the other hand, television commenced full-scale operation in Melbourne only a week or two before the Games, about 5,000 sets having been sold by then, and television for other countries could be only by films sent by air and shown three to five days after the events took place.

The main difficulty was to decide what could justifiably be called news, rights to which would be granted for no fee, and what could be described as entertainment. A further difficulty arose owing to the fact that copyright in any film shown in a newsreel was lost once the film was shown, unless agreement to its restricted use was made in advance.

In the earlier discussions, the newsreel interests offered to make all their film coverage available to the Organizing Committee for production of the film required by the International Olympic Committee. This was found, on investigation, to be unsatisfactory as the International Olympic Committee requires film coverage of every final. Adequate coverage of all finals would more than double newsreel staff allocations. Shooting and, more particularly, cutting the exposed film for newsreel use would ruin it for International Olympic Committee purposes.

An option was granted, early in 1956, to a British firm on all television and theatrical film rights. The option was not taken up for business reasons, which are well-known to anyone familiar with the interests concerned.

At a meeting in New York in July, 1956, between the newsreel interests, the Chairman of the Organizing Committee and the Committee's overseas agents, the newsreels were offered the standard routine three minutes a day. An average of only two minutes had been used of the Helsinki Games. The only charge was to be a fair apportionment of the costs involved in constructing stands, pits, and other facilities. These costs were to be shared between theatrical newsreels, television newsreels, live television, a French feature-film unit, national requirements, and the documentary official film for the International Olympic Committee.


The theatrical newsreel interests regarded this offer as very fair; but, at a second meeting after lunch on the same day, the American television newsreel interests requested nine minutes a day, i.e., three minutes a day for each of the three news sessions.

On further investigation it was ascertained that no television entertainment departments and no film entrepreneurs would be interested in any Olympic coverage if more than the standard three minutes a day were granted to the newsreels.

The Organizing Committee, therefore, through no fault of its own, found itself in the midst of a battle royal between news gatherers and entertainment providers. Direct telecasts of sporting events in Great Britain and America had always been "entertainment but, because the Melbourne Olympic Games would be shown by film after the event took place, they were claimed as news.



Television camera in operation at the Main Stadium.





Sport is recognized as one of the best television features, but apparently it will be some time before agreement will be reached as to what is a fair payment to both television and the sport concerned. The Organizing Committee also realized that, if they departed from the recognized standard of three minutes daily free for newsreels, they might be setting a precedent for other sports and for future Olympic Games.

At a later meeting held in London between the newsreels and certain television authorities, it was decided not to accept the views of the Organizing Committee, as outlined above, and, therefore, not to have any further interest in films of the Games. Despite their previous verbal concurrence in the view of the Organizing Committee, the theatrical newsreels decided to support the American television interests and not participate. Three minutes a day over fifteen days would have resulted in a total of 45 minutes coverage. Few finished films of a documentary nature exceed this length when cut from all the film available.

Three months before the start of the Games the Organizing Committee decided to cover the Games in its own way—a decision that involved large-scale organization of facilities, film and cameramen. A Film Director was appointed and an independent sales organization set up to sell the film coverage to help offset the heavy costs involved in production.

The three minutes daily offer was left open for newsreels to co-operate if they so desired, but they remained firm in their decision.

There is no sizeable film industry in Australia and at the time of the Games television had just commenced in a small way. Staffs belonging to the two Australian operating newsreel enterprises represented more than 50 per cent. of those permanently employed in the exposure and cutting of film.

The Organizing Committee decided to restrict production to a 16 mm. colour plus black and white coverage, which would satisfy the requirements of the International Olympic Committee. A French Film Unit, however, undertook to make a feature length film in widescreen colour and at least two methods of coverage were to be undertaken.

Although the newsreel interests would not change their attitude, it was decided to keep the position open by producing six theatrical newsreels. A small unit of five New Zealanders undertook this task. The completed newsreels were screened in Australia only through independently owned theatres.

In addition to the world sales of 16 mm. and the French film, other sales were effected involving release of both 35 mm. and 16 mm. film, some for theatrical and television release in Britain, Germany, Japan, America, some Latin American countries, Australia, Singapore and a few Continental outlets.

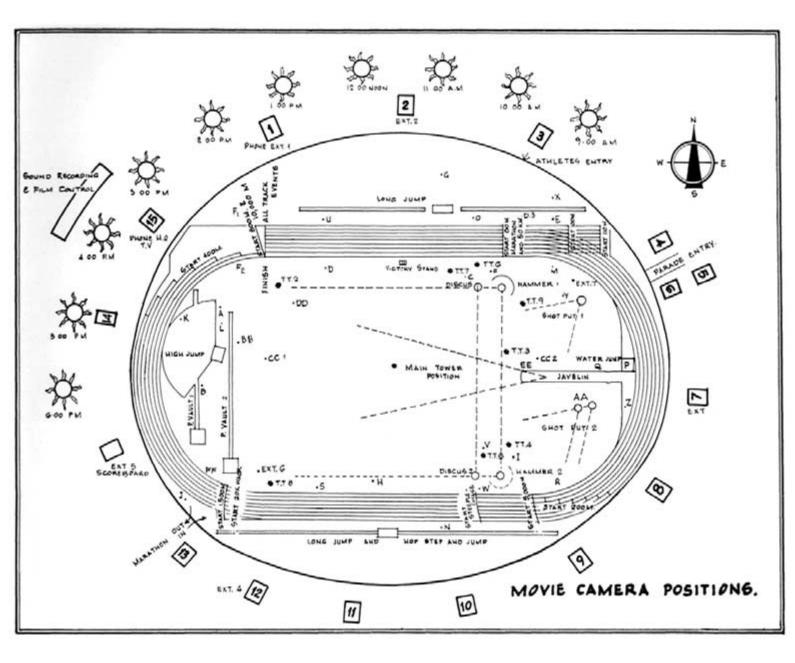
The Committee purchased all essential equipment and obtained the services of sufficient good independent technicians. It also obtained the co-operation of Melbourne's largest film servicing laboratory. It involved fast day and night work throughout the period of the Games.

A vital factor in the swift servicing of overseas interests was the close co-operation of overseas airlines. Special film censoring and Customs arrangements were quickly made.

The technical efficiency and numerical strength of the 16 mm. camera crews were strengthened a few days before the Games by the inclusion of four Americans, four Germans, one Dutch and one Indian photographer. The over-all crew was broken into segments and made responsible for individual sports and/or venues. The teams were small, the largest being that allocated to cover the Main Stadium. Individual and group briefings were held right up to the starting point.

At the Main Stadium administrative film control incorporating telephone contact with all important positions was established from an executive office, which contained also a dark room, film vault and interview studio. Close handy was a camera repair shop and a battery charging room. Transport, film issue, arena passes, briefing, equipment and clothes storage, staff control, actuality synchronous sound recording, last minute sale of film, &c., all took place from the one administration room.

The main camera position was slightly ahead of, and about two hundred and fifty feet back from the finishing line. From this point a perfect view of the entire ground was obtained and it was never backlit. An assistant, in the form of a shot-listing focus puller, looked after changing exposure through shadows.



Another key cameraman was placed inside the Scoreboard and an unnoticeable hole opened in that board through which the cameraman had another uninterrupted view of the entire arena. These two positions were occupied permanently. Around the arena were fifteen other locations which were used spasmodically depending on the time of day and the manner in which co-ordination of coverage of any particular event was to be conducted.

Three towers were provided inside the running track. It was found that the 25 feet tower in the centre, although useful (particularly for field sports), was by no means as valuable as had at first been envisaged. Two main troubles occurred. The tower needed stays to hold it rigid. The other trouble was that smooth operation of a camera photographing athletes over the entire circle of the track was found to be impossible, however good the tripod head. The right place for it was inside the arena but outside the running track. A satisfactory place could not be found where the tower would not obstruct the view of spectators.



Rowing events being filmed at Lake Wendouree. From left—French feature film, 35 mm. black and white newsreel and 16 mm. colour documentary.

Film material in both gauges was despatched every night for varying destinations. Six half-hour television programmes were made for presentation over American syndicated television during the currency of the Games. Japanese television and theatres carried a fair amount of film. England received newsreel footage in 35 mm. (exposed by

the small team co-opted from New Zealand at the last minute) and from it made a seventy-minute film which was released in Britain ten days after the Games concluded. From London copies of this footage were sent to various parts of the Continent. Each morning local television stations received, and used, a quarter hour of 16 mm. film (black and white produced from the colour) covering the preceding day's events. Special coverages were arranged for South African, Japanese, British, German and Australian contestants.

After the Games a small team settled down to produce, first, a one-hour colour documentary, and then record films of the various sports. The non-commercial rights of the colour documentary were sold for world showing, and copies of the film were sold to National Olympic Committees requiring them. More than 400 copies are in free circulation throughout the world.

## **Local Television**

Just prior to Opening Day the question of local televising of the Games was revived. The first two television stations in Melbourne and Sydney had been opened for transmission for only a few weeks.

Arrangements were made in the first instance for the stations to televise from any arena where seating had been fully sold out. Subsequently with the heavy sales at athletics, the Main Stadium was sold out and television companies were given the right to televise daily. For all practical purposes this resulted in full local television of the Games within the

Because only a very limited number of sets were in operation, a nominal payment only was required by the

Organizing Committee for these rights.

compass of the two Melbourne stations.

A 16 mm. film was sent to Sydney each night and was televised by Sydney stations.



Newsreel and documentary film cameramen cover a road event.

# COMMUNICATIONS AND BROADCASTING

#### COMMUNICATIONS AND BROADCASTING SUB-COMMITTEE

Mr. M. R. C. STRADWICK, Chairman

Mr. L. BENNETT Mr.

Mr. T. A. HOUSLEY

Mr. C. J. A. MOSES, C.B.E

Mr. L. A. FINCHER, Executive Officer

The Communications and Broadcasting Sub-Committee comprised representatives of the Olympic Organizing Committee, the Australian Post Office, the Overseas Telecommunications Commission (Australia), the Australian Broadcasting Commission, and the Australian Federation of Commercial Broadcasting Stations. Member organizations, in their respective fields, established internal organizations to meet Olympic needs. Based on preliminary investigation carried out part-time by member organizations, early in 1955 the Broadcasting Commission and the Post Office established internal co-ordinating committees and appointed full-time staffs which, gradually augmented in 1955 and 1956, expanded greatly as planning moved to installation.

Opening Day was marked by a large influx of operational personnel already trained in their special duties. At the end of the Games most of the operational staff disbanded, leaving elements of the original planning and installation personnel to dismantle and recover equipment. The communications project at times had occupied more than 1,000 people full-time.

## POSTAL SERVICES

Post offices were established at all venues. Post office staffs at Heidelberg and Ballarat Villages were selected for knowledge of languages.

A small post office within the Main Stadium primarily served press and broadcasting needs. To cater for the public, two post offices were set up in the surrounding park and in Olympic Park, in prefabricated structures of contemporary design.



From left—L. Bennett, C.J.A. Moses, M. R. C. Stradwick, L. A. Fincher, T. A. Housley, E. A. Doyle (Director, Press and Publicity).



Temporary post office at Main Stadium entrance.

At venues of contests of only one or two days' duration, mobile post offices were used—caravans equipped with postal equipment, teleprinters and two built-in public telephone cabinets. These were used also as supplementary offices at the Main Stadium and Olympic Park at busy times.

The Olympic post offices handled 615,827 letters and 419 parcels, more than half the letters and practically all the parcels through the Village offices. Stamp sales at the venues totalled £36,766; at the Philatelic Bureau, £64,704. First-day covers sold at the venues and the Bureau totalled 80,962. More than a quarter of a million first-day covers were handled at the Philatelic Bureau.

For visitors, an Olympic Postal Information Bureau, established at a large modern post office in the city, was staffed with officers trained in languages. A small office was set up at the International Air Terminal.

## **Special Stamps**

The first postage stamp featuring the Games (of two shillings denomination) was issued on 1st November, 1954. Its design was based on the Olympic poster and was printed in blue. This design was used again twelve months later but was then printed in green. The total distributed was 7,140,320.

From 31st October, 1956, Olympic stamps of other denominations were on sale; 119,309,880 of the 4d. series, 4,602,000 of the  $7\frac{1}{2}$ d. and 7,500,000 each of the 1s. and 2s. stamps were printed.

The 4d. design, showing the armorial crest of the City of Melbourne and the 71/2d. showing the Olympic torch and the Southern Cross, were designed and printed by the Commonwealth Bank Note Printing Branch. The 1s. and 2s. stamps, depicting Melbourne scenes, were produced in London and Switzerland respectively by multi-colour photogravure process from colour photograph designs.



Special Olympic stamps and postmarkers.

On 12th November, 1956, a commemorative aerogramme was issued, of which 4,377,789 were printed. Fifty-two pictorial hand postmarkers depicting sports or venues were provided at Olympic post offices and Philatelic Bureau.

## Mails

Incoming mails were handled at the General Post Office in the ordinary way.

Mails posted at the special letter receivers at the venues were usually cleared three times daily, postmarked at the venue post office and despatched to the General Post Office. Airmail increased 20 per cent., postings of newspapers and packets for overseas about 10 per cent.

Ten thousand Postal, Telegraph and Telephone Guide booklets, in English and French, were distributed through representative organizations, the Civic Committee and venue post offices.

# **Staffing**

For the Olympic post offices a selected staff of 60 was drawn from post offices in the metropolitan area. Additional telegraphists to operate the venue post office teleprinters were drawn from the Post Office Telecommunications Division.

Venue post offices remained open from the commencement of events until, if necessary, late at night. Only teleprinter operators were required after 10 p.m.

For official residents only, the Olympic Village post office from two weeks before the official opening of the Village on 29th October until a few days after the Games, was open daily 8 a.m. to 10 p.m.; for the public only during normal hours, 9 a.m. to 5 p.m. week days, and Saturday mornings. Here and at the Olympic Postal Information Bureau, counters bore plates showing officers' names and languages spoken. Special telephones also provided access to other interpreters.

## **TELECOMMUNICATIONS**

Telecommunications catered for administrative and event control requirements, competitor accommodation centres, press requirements, broadcasting organizations, international communications and all other organizations associated with the Games, and the public.

Early in 1955 the Australian Post Office surveyed line and terminal equipment requirements. Maximum telecommunications plant already installed was reserved for Olympic purposes and augmented by advancing normal development and adding temporary facilities. The lines and equipment thus assured reverted afterwards to normal usage.

An Olympic network was integrated with the normal telecommunications system through existing automatic telephone exchanges. Their capacity was increased, additional underground cables were laid and internal distribution of lines provided at venues. Main telegraph and telephone trunk channels linking Melbourne with the other Australian capitals and overseas telecommunications terminals were strengthened and stocks of telephones, switchboards, teleprinters and other equipment accumulated.

#### Main Stadium

Telephone requirements at the Main Stadium, as distinct from those required for control of arena events, comprised a manual P.B.X. (private branch exchange) with 12 exchange lines, 69 extensions and 28 direct lines to other venues and the Heidelberg Village. Direct exchange lines were provided also at twelve important points at the Main Stadium.

The Arena Manager was provided with a manual P.B.X. with 4 tie-lines to the Main Stadium P.B.X. and 2 lines to the public exchange. Twenty-eight extensions from the Arena Manager's P.B.X. were terminated on telephones for the use of officials responsible for arena events.

An "event control" magneto switchboard which provided for the collection and dissemination of results of the athletics, the marathon and the road walks, was installed near the Arena Manager's switchboard. Two lines from the "event control" switchboard terminated in the results room, 13 at points along the marathon route and 26 at field headquarters and other points on the arena. Single lines to the Main Stadium and Arena Manager's switchboards and the public exchange were also connected.

A network of underground plastic-covered cables was installed on the arena to plug-in points from which telephone leads were run to results recorders and scoreboards. The cable lay-out provided an alternative circuit in case of failure. Sunken waterproofed wooden boxes housing plug-in points and leads to telephones were painted grass-green.

Field service telephones fitted with double-receiver headsets were used on the arena.

A portable radio transceiver network provided alternative communication to the Arena Manager's office in the event of failure.

Track event results, carried by hand to field headquarters in a sunken building near the arena perimeter, were transmitted simultaneously by teleprinter to results room, Main Stadium Scoreboard and Arena Manager's office.



Field events results being recorded and telephoned to field headquarters and mobile arena Scoreboard.

For field events, the results recording official was associated with an Army orderly who telephoned results simultaneously via a multiple connexion to field headquarters and mobile arena Scoreboard. Final results were collated and passed to the teleprinters for onward transmission. Progress results from control points along road event routes were similarly handled. Connexions required for telephoning these results were established via the "event control" switchboard, the switching cords being pre-set each morning and afternoon for the combination of event positions and Scoreboard locations required to be connected to field headquarters.

Photo-finish controller, camera room and the three photo-processing rooms were linked by a loudspeaker intercommunication system.

The results room at the Main Stadium was the central point for dissemination of all official results. Results, transmitted to this room by teleprinter or telephone, duplicated in quantity, were distributed to officials, press and broadcasters. Results telephoned from minor venues were received via the Main Stadium administrative switchboard, the telephones in the results room being fitted with double-receiver headsets. Results from major venues were transmitted by teleprinter over direct lines to the results room.

Two circuits were also provided to the Village and two multipled from results room to Arena Manager and main Scoreboard. One spare teleprinter machine was available at each of the distant venues and two at the results room. Results received via teleprinter were stencilled directly by the receiving machine. In the event of failure of any part of the teleprinter network, results could be telephoned over the direct links between the venues and the Main Stadium switchboard. The results service was operated by Army Signal Corps personnel. A teleprinter maintenance technician from the Post Office was available full-time.

## Other Venues

Communication to control points along the road events routes was required to transmit exact starting time to timekeepers, receive progress results and enable the programme of events at the Main Stadium to be integrated with their finishes. Telephone lines from the "event control" switchboard terminated on magneto field telephones installed in Army radio vans at the control points. In addition, two radio networks were used. The first, controlled from the Main Stadium Arena Manager's office, comprised radio transceivers in the vans and the Road Events Manager's vehicle; the second, controlled by the Road Events Manager, included mobile and stationary officials.

The start signal was transmitted simultaneously over the telephone network and the fixed radio network, and results were transmitted by telephone. The fixed radio network was a standby in case of telephone failure; the mobile network was used for event control.

The cycle road race, some modern pentathlon events, shooting and other events similarly demanded special treatment, according to the nature of the event and of the venue.

A special case was yachting. Radio networks linked Naval vessels located in the centre of each of the three courses to the yachting headquarters at the Royal St. Kilda Yacht Club. Sailing craft were housed at various yacht club establishments and returned directly after races. Communication between clubs and the headquarters was via public exchange system, ten additional lines being provided at the clubhouses. At yachting headquarters, six public exchange lines were installed in the control room, one of these being known only to officials at the other yacht clubs. Results received over ship-to-shore radio were telephoned direct to the Main Stadium.

A manual switchboard was installed in the administrative offices near the finish line of the rowing and canoeing courses and connected by two lines to the Ballarat public exchange network. A direct line to the Main Stadium, two lines to the Ballarat Olympic Village and nineteen telephones located about the course, including the start area, were also connected to the switchboard. Intercommunication for control and timing between start and finish was by underwater and, in the event of failure, land cables.

# Olympic Villages

For the Olympic Village at Heidelberg 600 underground cable pairs were provided to the public automatic exchange. Official intercommunication was provided by a manual exchange with 140 local lines and 30 lines to the public automatic exchange.

At the Ballarat Olympic Village, telephones were not provided in the teams' quarters. Administrative requirements were met by a small table-type switchboard, with three lines to the Ballarat exchange from the switchboard and five direct from telephones.

## **Facilities for the Press**

For the International Agencies and the Australian Press special offices at the Main Stadium and at the press viewing seats, extensive telecommunications were necessitated. Telephones in some agency offices were connected to switchboards with lines to the public exchange and the press seats or work-rooms at the venues. Other press organizations relied on the public exchange. Several point-to-point circuits were used and some newspapers had connexions between the venues and their Melbourne office switchboards.

Of the telephones installed as required on press desks and in work-rooms at venues, several were equipped with headsets. Public telephones were provided in press work-rooms.

Six switchboards were installed in press offices at the Main Stadium, to which were connected 26 public exchange lines. Telephones leased by press interests were: Main Stadium, 139 office telephones, 66 press seat and/or work-room telephones; other venues, 206 press or work-room telephones; press hotels, 32 office telephones; a total of 443.

Machine telegraph equipment was widely used for press messages over direct channels to overseas destinations and within Australia. Most of these were installed at the Main Stadium. Some overseas press organizations which did not have offices at the Stadium operated radio-telegraph links from hotel rooms.

Overseas teleprinter channels could be leased on an hourly basis at the Main Stadium office of the Overseas Telecommunications Commission. Press telegrams could be lodged at telegraph offices at every venue, the more important being directly connected to overseas telegraph channels. Copy was collected at press hotels during the evenings.

Continuous direct overseas connexions by cable could not be provided for individual press agencies. The agencies formed the Combined Olympic Reporting Association (C.O.R.A.) which concentrated on the dissemination of results. C.O.R.A. operated from an office at the Main Stadium, linked directly with London by cable via Canada and the Trans-Atlantic cable. A network of receiving teleprinters in the various agencies' Main Stadium offices simultaneously received the messages as they were despatched to London.

Machine teleprinter equipment leased for press use at the Main Stadium, hotels, and Melbourne newspaper offices comprised 63 page teleprinters, 31 page printers with perforator, 17 typing reperforators and 40 tape transmitters.

Picture telegrams lodged at the Main Stadium were transferred by courier to the Chief Telegraph Office and the city offices of the Overseas Telecommunications Commission. At Ballarat and Olympic Villages portable picture transmitting units were installed at the post office. Three Sydney (New South Wales) newspapers operated their own picture-transmitting equipment at the Main Stadium. Although channels were available, private equipment was not used for overseas transmissions.

## **Broadcasting and Television**

The main requirement for broadcasting was an extensive network of programme channels linking the venues with the radio centre at the Main Stadium, which was also linked with the studios of "Radio Australia", the home studios of the Australian Broadcasting Commission, the control studios set up by the Federation of Commercial Broadcasting Stations for Olympic broadcasts and the Overseas Radio-telephone Exchange in Sydney. From some venues, broadcasting channels connected directly to the home service and commercial network studios. The programme network comprised 241 channels; 200 additional channels were held in reserve. Fifteen channels were reserved for overseas broadcasts via radio-telephone.

At each venue the microphone points were connected to local switching panels and, in addition to the programme circuits for each point, lines were provided for the distribution of public address announcements and "crowd noise" effects. At the Radio Centre, 48 studioettes were connected similarly to the Main Stadium broadcast switching centre.

The three Australian television stations used mobile vans linked by radio with their main studios, but each had "atmosphere" circuits connecting to the public address and "crowd noise" distributing amplifiers.

#### **International Communications**

The Overseas Telecommunications Commission began planning additional overseas services four years in advance. All international telephone and telegraph traffic from the Games had to be transmitted over radio and cable circuits, some of them the longest in the world. Construction of new overseas transmitting and receiving stations near Sydney, already provided for in the Commission's development programme, was accelerated, and channelling equipment for the Commission's radio transmissions from Sydney, Melbourne and Perth (Western Australia) purchased.

At the Commission's transmitting station near Melbourne high-powered transmitters were modified and five independent side-band exciter equipments installed. A fixed frequency transmitter was modified to provide frequency change. At Applecross, near Perth, two transmitters were substantially increased in power and a new independent side-band transmitter installed. At Perth also a new radio-telephone exchange supplemented the existing London channels to the radio-telephone exchange at Sydney.

A new radio link established between Sydney and Vancouver provided access to the telephone and telegraph systems of North America and connexions with London via the newly-opened Trans-Atlantic cable. Further capacity was provided by Army and Navy overseas radio-telephone links. Four transmitters borrowed from the Royal Australian Air Force were installed at the Commission's transmitting stations.

Teleprinter-on-cable working on the Pacific cable and land-line chain from Sydney to London, tested in 1955, was brought into operation before the Games. Teleprinter error detection with automatic correction was introduced on the Sydney-London radio-telegraph circuits, and equipment to provide four-channel radio-teleprinter working was brought into service in late 1956.

These and other steps facilitated distribution overseas and reduced overall transit times.

To transmit photo-telegrams overseas, two additional equipments were purchased. Two other portable transmitters were borrowed from the Australian Post Office. Seven picture transmissions were available simultaneously at Melbourne. The conversion of Melbourne transmitters for independent side-band operation, in effect, doubled the capacity for transmissions. During the Games photo-telegrams were transmitted to Canada (4), China (2), Denmark (1), Germany (35), Great Britain (540), India (5), Japan (1,027), New Zealand (143), Sweden (147), U.S.A. (193), U.S.S.R. (13); a total of 2,110.

Olympic Games telegraph traffic transmitted via the public international channels amounted to 2,897,357 words, distributed as follows:—

Destination.	Paid Words.	Destination.	Paid Words.
Austria Brazil British Guiana Canada Ceylon China, Republic of Czechoslovakia Denmark Egypt Fiji Finland France Germany Great Britain & Northern Ireland Greece Holland Hong Kong Hungary India Indonesia Iran Ireland Israel Italy Jamaica Japan	2,746 455 5,504 275,033 30,046 1,006 30,051 321 155 342 7 53,261 17,435 1,451,155 623 139 30,669 18 68,147 62 548 23,688 8,150 86,117 2,578 196,236	Kenya. Luxembourg. Malaya New Zealand. Nigeria Norway Pakistan Philippines Poland. Republic of Colombia Rumania Ryuku Island South Viet-Nam Sweden Switzerland Taiwan Thailand Trinidad Turkey Union of South Africa Uruguay United States of America U.S.S.R. Venezuela Yugoslavia	14,247 36 55,926 23,931 19,959 3,789 18,338 21,684 29 301 2,398 70 24 29,654 52 22 44 4,330 22,889 231,213 63 139,143 24,019 681 23

Incoming international messages received at the Olympic Villages totalled 9,664; at the Main Stadium 290.

Radio-telephone ordinary calls to and from Australia increased by nearly 40 per cent., the average calls weekly to Great Britain and Europe being 459, to United States of America 331, to New Zealand 542, and to Japan 130. Of this traffic, 2,046 connected calls to and from Melbourne were handled in the three weeks of the Games, representing more than twice normal. The most significant increase was in the Tokyo traffic—before the Games only a call or two a day. Radio-telephone channels were widely used for broadcast commentaries from the Main Stadium, 285 connexions being established.

At the Main Stadium the Overseas Telecommunications Commission set up an office to handle international press messages and control leased circuits.

The Commission established a small acceptance office at Olympic Park having one high-speed Morse channel and one teleprinter channel direct to Sydney. At the other venues, international messages were accepted by the Post Office and despatched over direct teleprinter circuits linking at Sydney with the overseas telegraph channels.

# **Ancillary Facilities**

To meet the needs of other organizations associated with the Games, 21 additional switchboards and 250 public exchange lines were installed. For example, the Police Department's special offices at the Main Stadium, Olympic Village, and Olympic Park, required an interconnecting telephone network; the Meteorological Bureau's special office at the Main Stadium was connected by teleprinter with the Australian weather network; the Civic Committee's offices at the Town Hall required public exchange lines and a switchboard, and its information centres required telephones.

#### **Public Telecommunications**

Telegraph offices established at Olympic post offices, primarily for press traffic, were available to the public. Forty-five teleprinters were connected to a switching panel at the Chief Telegraph Office, Melbourne, where direct connexions to other Australian Capital Cities were established as required. Telegraph machines at the Chief Telegraph Office were also connected. Telegraph channels on the main interstate routes from Melbourne were increased by 33.

Use of public telegraph facilities was not as great as expected mainly because of the leasing of private-wire teleprinter services by the press. Traffic at the Chief Telegraph Office increased about 10 per cent. Only two Telex lines were leased by the major press agencies. Phonogram traffic increased about 13 per cent.

Picturegram equipment at the Chief Telegraph Office was augmented by portable apparatus to five transmitters and two receivers. Picture transmissions to other Australian cities averaged 90 daily. From the Main Stadium 319 pictures were conveyed by courier, 91 for overseas. Eleven picturegrams were sent from Ballarat City Post Office. Privately operated picturegram equipment used by the Australian Press at the Main Stadium used 203 hours of Melbourne-Sydney telephone channels. Use of telephone trunk channels for picturegrams, overseas radio-telephone calls and broadcasts, was anticipated by increasing telephone circuits between Melbourne and Sydney by 29, to 136.

A total of 190 public telephones was provided at Olympic sites.

An Olympic Telephone Information Service could be dialled at MOLY 16 (Melbourne–Olympiad–16) for which 15 vacant switchboards were converted at the Central Exchange; 30,000 enquiries were received between 9th November and 14th December.

To staff the venue post offices with teleprinter operators, 40 personnel were rostered, including 25 temporarily transferred from elsewhere in Australia. Traffic did not reach expectations and more than half were returned. Phonogram operators were increased by 26.



Olympic Telephone Information Service—MOLY 16.

Seventy-two telephonists were transferred from country exchanges. Maintenance of telecommunications at venues required 120 Post Office technical personnel.

The Post Office prepared an Olympic Telephone Directory in French and English, listing 700 numbers at venues and the Villages; 6,000 were distributed.

## **BROADCASTING**

In planning broadcasting facilities jointly the Australian Broadcasting Commission provided programmes and the Post Office, technical services.

As at Helsinki, many broadcasting organizations were unable to indicate their needs clearly in advance.

Facilities installed at the venues were primarily for overseas broadcasters, Australian coverage being largely provided through established studio facilities in Melbourne. The Australian Broadcasting Commission utilized its normal sporting programme arrangements. The commercial stations, through the Australian Federation of Commercial Broadcasting Stations, established an independent Olympic control centre at a Melbourne commercial station.

Broadcasting accommodation was determined in 1954 for the Radio Centre at the Main Stadium and the technical equipment and interview rooms at other venues.

Seating was allotted by the Organizing Committee on a combined press and broadcasting basis.

Commentators were seated in good broadcasting positions either in front of or at one side of the press and broadcasting area. Microphone points, observers' seats and interview rooms at venues were :—

	Microphor	ne Points—	Observers'	Interview Rooms.	
Venue.	Overseas.	Australian.	Seats.		
Main Stadium	55	4	124	1	
Swimming Hockey Soccer Velodrome Basketball Wrestling/Weightlifting Fencing Rowing/Canoeing— Start Middle Finish	21 5 8 8 6 7 2 2 2 8	2 1 2 2 2 2 1  2 2 2	13 4 14 24 6 10 12  20	1  5 1 1 1 1  1	
Shooting— Williamstown Laverton			::	1 1	
Boxing Gymnastics Road Cycling Yachting Modern Pentathlon (Oaklands)	13 7 11 1	2 1 1 1	27 12 23 12	1 1 1 1	
Total	156	25	301	19	

The commentator and a technical assistant sat at an unenclosed desk with tape recorder, control unit and microphone. To reduce cross-talk from adjacent commentators and public address announcements, close-speaking microphones designed by the Australian Post Office and manufactured in Australia for the Games, were used. A low-level mixing circuit, incorporated in the control unit, facilitated the injection of "crowd noise" and public address announcements.

Broadcasts could be made from the microphone points or recorded at a studioette in the Radio Centre or, alternatively, the recording could be made at the microphone and tapes later transferred to the Radio Centre.

Each broadcasting organization was allotted its own broadcasting point at the Main Stadium but facilities could be booked at other venues.

In August, 1954, the entire mezzanine floor of a stand adjoining the microphone points—13,000 square feet of actual working space—was allotted at the Main Stadium for the Radio Centre, broadcasting administrative offices, 48 studioettes, switching centre, booking office,

technical operations office, tape recorder issue and maintenance, and information office. All aspects of the broadcasting work were controlled from this Centre jointly by the Australian Broadcasting Commission and the Post Office whose full-time staffs moved into the Centre some weeks before the Opening Day.

The Switching Centre, focal point of the entire broadcasting system, established necessary cross-connexions between microphone points, studioettes, and "Radio Australia" or radio-telephone channels. Distributing amplifiers for public address and "atmosphere" and programme splitting amplifiers, monitoring, teleprinter and other equipment were located in the Centre. To minimize installation time most of the switching equipment, prefabricated and tested in the Post Office to the exact lay-out of the final location, was transported in sections and reassembled in the Centre. Many of the amplifiers were of a design new to the National Broadcasting Service, so constructed as to be readily replaced in the event of failure. Electric power was obtained from the commercial mains supply which, if it failed, automatically brought into operation an emergency engine-driven alternator outside the Main Stadium.

Bookings for technical facilities totalled 1,598. Although based on an appraisal of the broadcasting interest likely to be offering at each venue and pre-disposition of personnel and equipment, a rule was adopted that bookings could be made at least twelve hours in advance. It proved possible to accept bookings only a few minutes before the broadcast was due. There was no failure to satisfy a booking.

The Australian Broadcasting Commission provided time on "Radio Australia" free to overseas broadcasting organizations. Allocation of transmission times, largely determined by correspondence before the Games, was often changed at the last minute.

During 1956, frequencies for Games broadcasts, free of interference from overseas stations and known to provide good signals in the countries to which the broadcasts were to be directed, were organized. Reception of the transmissions was a matter for the broadcasting organizations in the countries concerned but, to provide a choice of frequencies, two, and in some cases three, transmitters were coupled, particularly for transmissions over paths known to be difficult at the time requested. Before the Games, the British Broadcasting Corporation agreed to use two of its high-powered short-wave transmitters at Singapore to relay "Radio Australia" transmissions to Europe, but as a general rule the overseas organizations took their programme direct from "Radio Australia".

"Radio Australia" transmissions were naturally one-way only and the times available had to be shared between the overseas broadcasting organizations. For those requiring "talk-back" facilities or additional transmission time, the overseas radio-telephone service was available. Radio-telephone bookings were mostly pre-arranged with the Australian Post Office by telecommunications authorities in the countries concerned, charges being debited to the receiving organization.

Additional channels on the radio-telephone service were reserved to London (4), Vancouver, San Francisco (2), Singapore/Hong Kong (2) and Wellington (2). Commentators could also transmit simultaneously over "Radio Australia" and radio-telephone channels.



Studioette Control Unit and Recorders.

# Total hours and number of separate

	Radio Australia.		Radio Telephone.		Total.	
Nation.	Number of Transmissions.	Hours.	Number of Transmissions.	Hours.	Number of Transmissions.	Hours.
		h. m.		h. m.		h. m.
Argentine	21	10 30	• •	• •	21	10 30
Burma	16	4 00			16	4 00
China, Republic of	17	8 30			17	8 30
Canada C.B.C.	33	15 45			33	15 45
Canada C.K.O.M.	18	9 00			18	9 00
Canada C.K.L.G.	20	5 00			20	5 00
Colombia	16	7 00			16	7 00
Czechoslovakia	30	11 35	17	15 04	47	26 39
Ethiopia	7	1 10			7	1 10
France	32	12 15			32	12 15
Germany (West)	35	12 15	17	8 37	52	20 52
Germany (East)	17	8 30	28	22 17	45	30 47
Great Britain and Northern Ireland	15	15 00	38	45 52	53	60 52
Hungary			17	1 42	17	1 42
India	25	7 30			25	7 30
Indonesia	26	13 15			26	13 15
Israel	4	1 00	10		4	1 00
Italy	13	6 30	19	6 10	32	12 40
Japan N.H.K.	42	38 30	26	18 43	68	57 13
Japan N.A.B.	27	12 30	• •	• •	27	12 30



Commentators' positions at the Main Stadium.

# transmissions by overseas organizations.

	Radio A	Radio Australia.		Radio Telephone.		Total.	
Nation.	Number of Transmissions.	Hours.	Number of Transmissions.	Hours.	Number of Trans- missions.	Hours.	
Kenya Korea	18 29	9 00 10 00		 1 16	18 30	9 00 11 16	
Luxembourg	4	1 00			4	1 00	
Malaya	32	24 50			32	24 50	
Nigeria	9	1 30			9	1 30	
New Zealand	56	158 40			56	158 40	
Philippines	21	6 05			21	6 05	
Poland	22	8 00	26	16 45	48	24 45	
Rumania	16	8 00	18	10 21	34	18 21	
Radio Free Europe	20	5 00			20	5 00	
Scandinavia	45	47 35	29	40 12	74	87 47	
South Africa	15	5 00			15	5 00	
U.S.S.R.	41	24 30		• •	41	24 30	
Uganda	6	1 00	• •	• •	6	1 00	
U.S.A. V.O.A.	32	8 00	• •	• •	32	8 00	
U.S.A. M.B.S.	13	3 15		12 04	13	3 15	
U.S.A. N.B.C. and C.B.S.	19	3 25	49	12 04	68	15 29	
Yugoslavia	45	12 20	• •	• •	45	12 20	
Totals	857	536 55	285	199 03	1,142	735 58	

The hours shown represent programme time. Actual transmission time for all "Radio Australia" transmitters was 792.25 hours, due to the simultaneous transmission of some programmes on more than one frequency. Of the broadcasts 147 were made directly from venue microphone points, mostly to New Zealand and Japan.

Because of propagation conditions, no European or American organization could commence transmissions before 5.30 p.m. Because of time differences, times suitable for broadcasting did not necessarily coincide with times of Olympic events. Since commentaries had to be recorded and edited to make maximum use of the time, recorders and recording tapes had to be used extensively. The tapes used with the recorders at the microphone positions and in the studioettes were 1,200 feet in length, with a recording time capacity of 30 minutes; those used with miniature recorders, 600 feet long. Apart from the requirements of Australian broadcasters, visiting commentators used 1,300 of the long and 350 of the short tapes.

The major problem of supply of large quantities of specialized equipment was complicated by uncertainty of requirements at the stage when it was necessary to place orders. To obviate shipping delays and other difficulties and to make it possible to absorb equipment into the National Broadcasting Service or the Post Office telecommunications services after the Games, all equipment except recording tapes and a few amplifiers was manufactured in Australia.

The total quantities of major items of broadcasting equipment used were :-

Tape recorder " Byer 77 "	250
Lightweight tape recorder Type C.E.B	50
Studioette control units (associated amplifier shown separately)	70
Microphone point control unit	207
Lip microphone	175
Microphone, studio moving coil type, with stand	50
Microphone for " Atmosphere " pick-up	30
Microphone for use with lightweight recorders	50
Amplifiers—outside broadcast type	25
Amplifiers—for programme line amplification	158
Amplifiers—for programme splitting purpose (one amplifier per split)	106
Amplifiers—loudspeaker monitoring in studioettes and elsewhere	96
Amplifiers—for programme distribution	17
Field telephones	135
Magneto telephones (table-set)	75
Headphones—pairs of	400
Jacks of various types (for switchroom, studioettes, &c.)	6,000
Patch cords (various lengths)	1,200

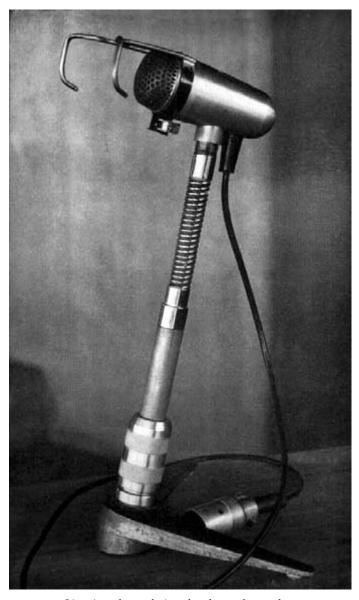
The Radio Centre Information Office was responsible for transport, accommodation and general information of commentators. The office handled telegrams and mail and provided for overseas telephone calls. Four utility trucks were used for carrying between venues and as a tape collection service; 176 tapes were sent, through the office, by air to 15 countries. Customs procedures were arranged to expedite despatch, and tapes handed in before 5.30 p.m. left Australia the same night.

A "Broadcasters' Handbook", prepared by the Australian Broadcasting Commission in English and French, was distributed.

The Supervising Engineer of the Post Office Olympic broadcasting staff began to develop his organization in July, 1955. Selected personnel were diverted to Olympic duties in progressive stages. The staff was provided by deferring annual leave, by overtime and curtailing normal activities. Technicians from the Post Office Engineering Division were selected for intensive training of 40 to 80 hours between December, 1955, and October, 1956.

It was found that after a few days close association with the commentators who did not speak English, signs and a few words of English or the appropriate foreign language, met essential requirements of technical staff. Prepared cartoon-type sketches proved valuable.

Post Office broadcasting staff engaged during the Games numbered 18 engineers and clerical officers and 244 technicians, including 54 supervisors.



Lip microphone, designed and manufactured in Australia for the Games.

The Australian Broadcasting Commission appointed a full-time Organizing Officer for Games broadcasting in April, 1955, and selected in October its staff for booking, technical operations, information offices and venue supervision, as well as guides for visiting broadcasting teams.

Five interpreters were stationed at the Radio Centre but most organizations sent at least one commentator who could speak English. Three organizations which needed continuous assistance had arranged to engage their own interpreters in Melbourne.

The Radio Centre results office was staffed voluntarily by members of the Victorian Education Department.

By the last week in September, 1956, the non-technical staff, numbering 20, moved into the Radio Centre to prepare for the influx and training of the major portion of the staff late in October, and intensive training of all staff commenced four weeks before the opening. By 1st November the staff had grown to 100, increasing by 37 during the following fortnight.

## TRANSPORT

## TRANSPORT SUB-COMMITTEE

Mr. F. P. MOUNTJOY, M.C, Chairman

Mr. J. L. ARROWSMITH
Mr. W. G. HOPKINS
Inspector R. J. BIRNEY
Mr. C. BRIEN
Mr. A. PRIEST

Mr. J. N. C. HARRY Inspector A. H. O. ROBINSON

Mr. G. ROGERS

Mr. O. HENSHALL, Secretary

Colonel C. C. Easterbrook, D.S.O., M.C., M.B.E., Transport Officer.

Early in 1955 the Transport Sub-Committee was formed to arrange transport for competitors and officials. It consisted of members of transport and traffic control authorities, all experts at their tasks, with one member from the Organizing Committee.

Its functions were to arrange transport from ship, train or plane to either Heidelberg or Ballarat Olympic Village; to provide necessary transport to training venues; to move the entire contingent on Opening Day; to provide daily transport during the competition period, and also on Closing Day; and finally to deliver the competitors and officials to their points of departure. During the arrival and departure periods the Sub-Committee also had to arrange transport of baggage.



From left (standing)—W. G. Hopkins, J. L. Arrowsmith, A. H. O. Robinson, R. J. Birney; (seated)—L. Murphy, C. C. Easterbrook, J. N. C. Harry, F. P. Mountjoy, C. Brien, W. E. Coombe (rep. G. Rogers) O. C. Henshall.

## **PUBLIC TRANSPORT**

State-owned trams, buses and trains could be used without charge within a ten-mile radius of Melbourne and in Ballarat on production of Olympic badge and identity card. This concession, available from 1st November to 15th December, applied to athletes, officials, pressmen and broadcasters.



The convoy of buses heads for the Main Stadium on Opening Day.

#### SPECIAL TRANSPORT

A fleet of buses, varying in size and individual capacity according to need, was provided to operate from the Village. The maximum number of 167 was used on Opening Day, and a daily average of 79.

#### **Arrivals**

As arrivals were almost exclusively by air, with comparatively short prior notice of arrival—in some cases it was only a matter of minutes—vehicles had to be kept on immediate call at any time of day or night for transport from Airport to Village.

The intention had been to move the rowing and canoeing competitors directly from plane to Ballarat, but in many cases this was impracticable due to time of arrival or necessity to re-arrange baggage, and these competitors were routed through the Heidelberg Village and moved on when convenient.

# **Daily Services**

For daily services, a bus fleet was used in two ways; on a regular service basis calling at all venues at stated intervals, and on "demand" basis. In the latter case, the transport was placed at the exclusive use of the team to which it was allotted.

The special regular service was timed to leave the extremities of the route at the half-hour and on the hour; it passed all venues and stopped only at designated points and to ensure that this service was not over-crowded nor used by unauthorized persons, it left from the Heidelberg Village Transport Office. The half-hour service proved adequate.

A Transport Office and Bus Assembly area was established. The provision of special transport to individual teams required close liaison between the Transport and Training Allocation staffs, whose offices were adjoining.

Most requests for transport were made between 6 p.m. and 10 p.m. and the staff was regularly employed through the night co-ordinating the requests into vehicle loads to separate venues. Where practicable, composite loads were made for small parties; when time of training, nations, and venues could not be reconciled, small vehicles of 8 to 15 seats were used. The normal buses varied from 31 seaters to 45 seaters.

The total mileage covered was 228,876 and journeys made exceeded 15,000. Demands for transport lessened after 1st December and the service finally ceased on 22nd December.

The above services were covered by the accommodation charge, but for recreation purposes buses were made available on a hire basis.

A transport documentation system was evolved to provide nomination of training place and time, request for transport to it, work ticket, which was also the driver's instruction, and costing document which raised an account on behalf of the owner and was paid by the Organizing Committee.

#### **Problems**

Transport problems were set which could not be resolved by adherence to any set plan. In the wrestling competitions, for instance, the closing time could not be accurately estimated because of the practice for competitors to continue until a fall is recorded and not to a round time-limit. This could entail transport requirements up to 3 a.m. instead of the programmed 11 p.m. The solution was two-fold. Spectator-competitor loading was met at 11 p.m. or at latest, midnight, and after midnight a responsible check was made of competitors and official personnel remaining and a last bus detail was provided.

The modern pentathlon training and competition create transport problems in relation to the siting of training and competition. In Melbourne the venues were widely separated. The situation was aggravated by the sparsity of contestant nations. Transport could not be planned on a large group basis, because individuals and nations insisted on implementing their own training ideas. Eventually, volunteer private car owners were invited to pick up selected persons or groups and deliver them at arranged times and places.

# **Airport Services**

To cope with the arrival of athletes and officials at Melbourne Airport (at Essendon) buses were provided for national groups and teams.

Estimates as to the time of handling proved unreliable, human factors tending to unforseen delay. Planes were often delayed at places far from Melbourne but once an aircraft was overhead, the remaining portion of the movement was a matter of schedule.

The Transport Office and Bus Assembly Area staffs got vehicles in place on time, once an aircraft was reported to the control tower, approximately one hour after touchdown.

Movement from Airport to Village, despite reconnaissance of an acceptable route, police escorts and careful timing at legal speeds, was complicated by the public interest both in the arrivals and in the Olympic Village. Every day the procession of people and private cars swelled until at week-ends traffic problems called for police intervention and more than normal control. Traffic on roads from city to Village and Airport more than trebled, journeys normally of 30 minutes increasing to 90 minutes.

The return journey from the Village to the Airport was not so spectacular because as competitions ended, odd parties left the Village to visit other parts of Australia before joining aircraft to return to their homes.

Individual teams had to wait until air transport companies could provide aircraft. Most of the arrivals had taken place between 15th October and 15th November. The departures went on from 8th December to late December and at all hours.

#### **Identification of Vehicles**

To simplify identification of vehicles, registration numbers were disregarded and each vehicle entering service was issued with a number (worn on the windscreen) and was afterwards known only by that number.

To mark stopping places or loading points, if used for one purpose only, it was found that a symbol indicating the sport concerned could be adopted. A series was designated by numbers; letters could not be used because of language variations and alphabet. Transport supervisory officials were installed at stopping places to scrutinize the authority carried by "person in charge of party" and direct loading to the appropriate bus, whose driver by reference to his work ticket could identify his party.

#### Railway Traffic

The role of the Victorian Railways, with the exception of two special train movements between Melbourne and Ballarat, was to cope with the increases in traffic among the resident and floating population.

Railway traffic increased by more than one million passenger journeys during the Games, the greatest concentration of traffic being between 19th November and 1st December. There was no disruption. Additional trains were run to and from other States. Over 32,000 students from country centres were transported by 54 special trains.

In some instances students entrained at home stations 250 miles from Melbourne at 3 a.m. and were conveyed direct to Jolimont Station, adjacent to the Main Stadium in time to witness the whole of the day's programme. The return journeys terminated in the small hours of the following day.

In addition to the special trains carrying competitors from Ballarat to Richmond for the Opening Ceremony and to the Village for the final movement, special trains between Melbourne and Ballarat carried the public for the rowing and canoeing events. The Railways Department granted concessional fares on travel from country centres.

For the consistent traffic offered, principally at Richmond and Jolimont adjacent to the Main Stadium, in addition to scheduled specials, relief trains were brought into running to clear platforms. In most cases dispersal from the Main Stadium began toward the end of the evening peak; on occasions it extended beyond 7 p.m. Regular trains were run with full loads throughout the Games.

The special timetable designed for Opening Day, 22nd November, a public holiday, operated satisfactorily, conveying nearly half of the 100,000 spectators who had booked out the Main Stadium.



Passes, pennants and number plate for official cars.



The Chef de Mission for Indonesia, Mr. R. Maladi, confers with his volunteer driver.

#### PERSONAL TRANSPORT

For the first time, a pool of cars was provided for personal and exclusive use of important officials. The motor industry generously lent without charge 121 new cars which were driven by uniformed volunteer lady drivers. Two drivers were allotted to each car, one to be on duty from 8 a.m. to 4 p.m. and the other from 4 p.m. until required. These cars had special Olympic number plates and pennants. The car met the official on his arrival and stayed with him until his departure. They were allocated to International Olympic Committee members, senior members of the Organizing Committee, principal officers of International Sporting Federations and to some senior members of National Olympic Committees. The number of available cars did not unfortunately permit full allocation in the last category.

These cars averaged 2,300 miles per vehicle and total mileage was 281,088. Petrol and oil was donated by a leading oil company.

The Sub-Committee also arranged for a pool of hire cars which were available on a fixed rate, and could be hired by visitors, officials and to any person requiring the use of a car.

#### GENERAL ARRANGEMENTS

Selected agents shifted all baggage of teams. The agents, entirely lacking precedent for a bulk movement of baggage of such proportions from aircraft, reported a smooth and successful operation. In most cases their loaded trucks were able to leave the Airport within half an hour of the buses carrying competitors and visitors. Their difficulty was the delayed arrival of most aircraft, only about one in ten of the direct overseas arrivals being on time. In the case of baggage which had gone astray before the owners reached Melbourne, prompt enquiry ensured complete recovery.

# **Transport of Armed Services**

The corps of marshals, members of the Armed Services whose duty required their attendance at the venues before the arrival of the public, together with members of the military, naval and air force bands, approximately 1,500 daily, had to be provided with transport from ships and barracks to the venues. Planning for this detail was the special task of a group of officers of the Victorian Transport Regulation Board which obtained vehicles under contract.

# Parking of Vehicles

A Parking Planning Sub-Committee was set up. This comprised, apart from Transport Sub-Committee members, Melbourne City Councillors, Melbourne and Richmond traffic engineers and by-law officers, the Melbourne Superintendent of Parks and Gardens, representatives of the Victorian St. John Ambulance, and Melbourne and Metropolitan Fire Brigade.

Parking facilities at venues were adequate, Melbourne being fortunate in that the main competition venues were sited within parklands and adjacent to wide roadways capable of handling heavy traffic. At some places, bottlenecks demanded spot control to ensure free movement.

Apart from the basic groups requiring privileged parking were—

Official cars responsible for International Olympic Committee, International Sporting Federations, National Olympic Committees, host city Governmental representatives

Essential services, such as cars actively used on Olympic organization work, transport control cars, public utilities, emergency medical services, catering service to the Games

Police and Fire Brigade vehicles (which required no marking, since they already enjoyed traffic preference and were identifiable by colour and markings)

Individuals with rights and privileges of entry to otherwise prohibited areas who might regularly travel by private car or taxi cab, or use more than one car on several occasions

World press as a group and as individuals.

The Sub-Committee grouped separately official cars, essential services, and individual cars with special traffic passes.

Marking of the large-capacity buses proved necessary to enable competitors, police and transport traffic officials to identify them. Every such vehicle carried on front, rear and sides the words "Olympic Special" in coloured letters 8 inches high.

For the vehicles used officially on the Opening Day an area in Yarra Park of six acres was set aside. For daily use, an area of about two acres was set aside, capable of parking 60 vehicles in readiness for dispersal.



Athletes return to the Olympic Village after the Opening Ceremony.

At other venues, a section of roadway—in the case of Olympic Park, Batman avenue—was closed to general traffic and held by police traffic blocks so that competitor vehicles, together with official and essential service cars could be handled without public hindrance. At the two main venues—the Main Stadium and Olympic Park—special parking areas were set aside, within 200 yards of the main entrance, for official cars and essential service cars.

Melbourne's taxi and hire-car fleet proved adequate to handle public traffic and visitors.

# AIR TRAFFIC

Two hundred airliners from twenty world airlines brought 10,729 passengers in time for the opening. This total included 4,276 athletes and officials and 600 journalists, photographers and broadcasters. From 133 airliners 6,421 passengers passed through clearance channels in Sydney and then on to Melbourne by domestic transport. At Melbourne Airport 73 airliners carrying 4,308 passengers were cleared. In the three weeks' programme period 3,500 passengers crossed the Tasman Sea from New Zealand, and for twelve days the crossings averaged 7½ a day.

The regular internal airlines were also increased. Peak traffic was reached on 21st November when Melbourne handled 247 aircraft and Sydney 230 aircraft. In Melbourne during a ten-hour period a plane was handled every 3.8 minutes and for one hour this increased to one every 2.2 minutes.

The Reception Office was concerned with members of the International Olympic Committee, the International Sporting Federations, the National Olympic Committees and the National Teams. Unless they had some Olympic significance, other visitors were received by the Civic Committee.

The duties covered arrangements for accommodation, information, official functions and invitations for members of the International Olympic Committee and senior international officials, and for reception at the Airport of all Guests of Honour and of the national teams.

The Reception Office began work eighteen months before the Games and at once contacted individual members of the International Olympic Committee, and headquarters of National Olympic Committees and International Sporting Federations. The primary concern was the provision of accommodation.

Since hotels insisted on guarantees, all members of the National Olympic Committees and International Sporting Federations (other than technical delegates) who requested accommodation, were asked to furnish deposits on their bookings. Many who requested bookings did not comply and did not come to the Games. Members of the International Olympic Committee were not asked for deposits; the Organizing Committee provided a subsidy of 20 per cent. of the room charge.

An information office, situated on the ground floor of a leading hotel was set up to attend to requests of members of the International Olympic Committee and was connected by direct line with Reception and Transport Offices.

A suite at the hotel was engaged as a board-room for preliminary executive deliberations during the period 17th to 22nd November. The board-room later became an International Olympic Committee reception room.

# I.O.C. Congress

For the Congress of the International Olympic Committee the Lord Mayor and Councillors of Melbourne placed their Council Chambers at the Committee's disposal.

To the Solemn Opening of the Congress, held in the Melbourne Town Hall 2,500 people were invited. Guests included Ambassadors, Members of Parliament, Consuls-General and Consuls, Presidents, Secretaries and other representatives of the National Olympic Committees and International Sporting Federations, members of national teams, sports officials and press representatives.

A choir of 200 voices and an orchestra of 100 performed. Before the stage a guard of twelve fencers in uniform, white jackets and knee breeches, was mounted.

The satchels for the conference papers of members of the International Olympic Committee were made in black leather, 15 in. x 10½ in., fully lined, and with an interior pocket on each side. The satchels carried all invitations and programmes and writing tablets printed for the occasion with the superscription "Melbourne, 1956", and the Olympic rings. Currency converters, guide books, maps of Melbourne, tourist pamphlets and booklets issued by the official bank of the Organizing Committee, and other material were included.





Guests arrive for the International Olympic Committee banquet.

From left—H.R.H. the Duke of Edinburgh, His Excellency the Governor of Victoria, Sir Dallas Brooks and the Prime Minister, the Rt. Hon. R. G. Menzies.

From left—Mrs. Mary Prieto, Mrs. Antonio Genato and the Hon. Jorge B. Vargas, I.O.C. Member in the Philippines.

#### Official Functions

Luncheons were arranged for the International Olympic Committee and for representatives of the various Sporting Federations taking part in the Games. These were each for 150, comprising a head table for ten leading officials, and fourteen other tables of ten guests.

The International Olympic Committee luncheon was given on the day of the Solemn Opening; the guest list included International Olympic Committee parties and leading Australian Olympic officials. To a second luncheon on the following day, all technical delegates, leading members of the International Sporting Federations, as well as members of the technical and executive staff were invited. The Chairman of the Organizing Committee and the Chief Executive Officer were the respective hosts.

A banquet was given to the International Olympic Committee by the Australian Olympic Federation on the evening of 22nd November in the presence of His Royal Highness the Duke of Edinburgh. Five hundred guests including members of the International Olympic Committee and their families, leading Olympic officials, representative leading citizens and appropriate members of the National Olympic Committees and the Chefs de Mission of all countries, with their wives, attended.

The Farewell Party, intended for 8,000 guests, was held at the Exhibition Building, from 8 p.m. until midnight on the final day of the Games. Invitations were not issued; instead, entree cards were used. Every visiting official and member of a team was invited to bring a guest. All members of the staff of the Organizing Committee who were working with the organization thirty days before the commencement of the Games were given two tickets.

Executives of the Organizing Committee were given ten tickets. The Chairman of the Committee, the Chairman and Secretary of the Australian Olympic Federation, the Chief Executive Officer and other leading officials were given tickets in larger numbers for distribution to members of their families and people who, they felt, had helped to ensure the success of the Games. Some 7.500 were issued.


Four months before the party, decoration, band provision, and hostessing had been handed over to a committee of sportswomen, in the charge of a member of the Organizing Committee. Music in the main building was provided by the Royal Australian Air Force Central Band and in the ball-room, by a dance orchestra.

# **Airport Reception**

Representatives were appointed at Darwin, Sydney and Perth to meet aircraft carrying Olympic teams, and advise the Airport Reception Officer in Melbourne by telegram of times of anticipated arrival there. The Airport Reception Officer kept the Chief Executive Officer, the Reception Officer, Village Commandant and the press advised of anticipated arrivals, by the issue of a schedule 48 hours in advance, giving particulars of the group responsible for meeting them.

As it was not possible for one officer to meet every team official on arrival in Melbourne, leading citizens who had helped the Games at their inception, by invitation of the Organizing Committee, met members of the International Olympic Committee and other officials on its In the case of teams, one member of the staff acted as welcoming officer and escorted them to the Village. In both cases, the Attache for the country concerned accompanied the welcoming officer with the Consul of the country if resident in Melbourne.

A permanent staff of four officers was maintained at the Airport under the Airport Reception Officer to supply a substitute in place of a member of the welcoming panel who could not attend.



Night scene at Melbourne Airport.

# MEDICAL SERVICES

#### MEDICAL SUB-COMMITTEE

Dr. H. G. FURNELL, C.B.E., D.S.O., E.D., Chairman

Dr. R. D. BARTRAM, M.C.
Sir ALBERT COATES, O.B.E.
Air Vice-Marshal E. A. DALEY, C.B.E., O.ST.J.
Group Captain R. DAVIS
Dr. J. G. HAYDEN, C.B.E., E.D.
Dr. W. W. LEMPRIERE, D.S.O., E.D.

Dr. CHARLES W. LITTLEJOHN, C.B.E., M.C, C. de G. BELGE. Surgeon Rear-Admiral L. LOCKWOOD, M.V.O., D.S.C. Dr. NORMAN LONG, E.D. Dr. R. F. MAY
Major-General W. D. REFSHAUGE, O.B.E. Dr. GEORGE SWINBURNE, E.D.

To ensure the health, well being, and physical fitness of highly trained athletes the Organizing Committee formed a Sub-Committee to be responsible for the Medical Services at the Villages and venues. This Sub-Committee comprised Melbourne doctors and the Directors of Medical Services of each of the three Armed Services. The Sub-Committee worked almost completely as a separate organization but maintained the closest liaison with the Housing and Catering, and Technical Departments.

# Broadly the medical commitment was:

At the Villages: To ensure that all possible hygienic steps were taken to maintain the health of residents, and to provide a continuous medical service

At Competition Venues: To provide a fully-equipped and staffed medical room

At Training Venues: To provide first aid equipment and arrange for nearby doctors to be on call

Hospital Service: To ensure that all likely hospital requirements were available, including provision for any emergency or epidemic

Through the Medical Journal of Australia, an appeal was sent to doctors to offer their services, with a request that each volunteering doctor state the number of sessions he was prepared to give. As continuity was desirable, appointments were made from those applicants who could give their services for a reasonable number of sessions. One hundred and twenty doctors were obtained. The Royal Australian Air Force provided an officer to act as Medical Superintendent at the Heidelberg Village Medical Centre. Two full-time resident medical officers at the Village were senior registrars, made available in turn by the teaching hospitals of Melbourne.

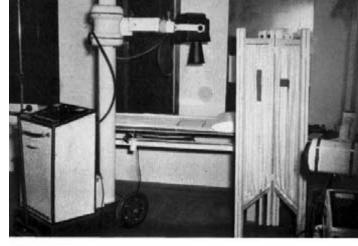
The nursing and orderly staff was more difficult to arrange due to a general shortage. Owing to the very temporary nature of the service, civilian staff could not be expected to be available, and the Armed Services were asked to assist. All the nurses at Heidelberg Village were members of the Australian Army and Royal Australian Air Force Nursing Services. The clerical staff and nursing orderlies were also provided by the Services.

Medical services at Ballarat were controlled by Dr. Neil Pesscott assisted by local volunteer doctors and dentists. Nursing orderlies were drawn from the Services, and one private nursing sister was engaged for night duty.

Medical rooms at the venues were staffed by orderlies from the Services. At the Main Stadium and the Swimming Pool private nursing sisters gave free service in the medical rooms at all times when women were competing.



Physiotherapy, X-ray and chiropody facilities at the Village Medical Centre.





# **Equipment**

The Armed Services were the Sub-Committee's stand-by in provision of equipment. To set up the Village medical centres, and the medical rooms at the venues, the Services supplied, without charge, every item necessary to the equipment tables.

One electrical firm lent and installed free of charge the X-ray and physiotherapy equipment. Others gave X-ray film and chemicals, examination couches, and large quantities of expendable medical supplies. The Red Cross Society supplied many requirements.

Without this generous help, the cost of setting up the Medical Service would have been tremendous, and with the equipment being on loan no action for disposal was necessary.

#### **Information**

One of the first tasks of the Sub-Committee was to include a medical paragraph in a circular sent to all invited nations. On a suggestion in another circular many national medical officers wrote to the Chairman and the contacts so made proved most helpful.

Instructions were also circulated regarding vaccination and inoculation requirements. These proved somewhat difficult to explain concisely as there was a difference in sea and airway travel requirement and also there was the possibility of compulsory last-minute inoculation if an epidemic occurred whilst the teams were in transit. This referred particularly to cholera areas.



From left: L. Lockwood, W. D. Refshauge, E. A. Daley, C. W. Littlejohn, H. G. Furnell, Sir Albert Coates, R. D. Bartram, N. Long, R. F. May.

# Heidelberg Village Medical Centre

In addition to medical and X-ray treatment, dental, physiotherapy and chiropody services were available. Charges were made for physiotherapy. All other services were free.

The medical centre at the Village occupied two blocks, each of four flats and four houses. The Village hospital occupied separate houses, 24 beds being available but never fully occupied.

The treatment portion of the centre was divided into examination and treatment rooms, X-ray and physiotherapy rooms, chiropody room, &c. A separate dental centre was provided nearby. Several examination rooms were equipped and made available to medical officers accompanying national teams. The larger teams were able to set aside portion of their accommodation for the use of their own medical officers. More than 70 doctors were in residence with visiting teams.

No serious outbreak of disease occurred. Two senior Health Inspectors kept kitchen cleanliness and sanitary arrangement under continuous review.

For the medical needs of the Village staff, a house in the medical centre was manned by entirely separate medical and nursing staffs.

#### Medical Rooms at Venues

Medical rooms were provided at each venue as near as possible to the arena. They were fully equipped and staffed during all competitions. Orthopaedic or general surgeons were on duty, depending upon the type of sport, with female doctors being provided for female competitors.

# **Training Venues**

Each training venue was supplied with a first-aid kit, furnished with all essential needs and arrangements were made with nearby doctors that they would immediately answer any calls for their services.

## **Hospital Service**

The purpose of the Village hospital was to provide treatment for minor or short-term ailments. Any serious cases were to be evacuated to a civil hospital. For ease of administration, arrangements were made for any patient with a serious condition to be evacuated to St. Vincent's Hospital, one of Melbourne's principal hospitals, where a small ward and several rooms were made available. Separate arrangements were made for infectious diseases. Bacteriological and pathological services were provided by the Austin Hospital which was close to the Village.

Fortunately the Village was only about a mile from the Heidelberg Repatriation Hospital which had a well-equipped physiotherapy department and gymnasium. Both of these were made available every afternoon and evening. This hospital also kept several wards ready to be taken over in case of any epidemic or emergency. There was also a reserve of nursing staff.

#### **Ambulances**

One Civil Ambulance service covers all Melbourne with radio-equipped ambulances. This service provided two ambulances permanently stationed at the Main Stadium, and as soon as one or both of these were used replacements were obtained by radio.

The Royal Australian Air Force provided three motor ambulances for the road events, and also kept one permanently stationed at the Village medical centre.

# **Prescriptions**

The Government of Australia has a scheme for free dispensing of essential drugs and all Village residents were included in this scheme. Any drugs and prescriptions not included were provided at the expense of the Organizing Committee and dispensed by local pharmacists.

# First Aid

The St. John Ambulance Brigade, Victoria District, gave characteristic first-aid service during the Games.

The Brigade is comprised of men and women who give honorary service. As the Games covered many normal working days, they arranged time-off from their employment to attend the venues. Governmental and semi-Governmental bodies, as well as some private employers co-operated generously in arranging time-off without loss of pay or leave privileges. In addition, many members had arranged for their annual leave to be taken over the period.

Personnel on duty daily at all venues numbered 150; the total number of man-hours of duty performed was 17,000.

The number of casualties treated at casualty rooms at the Main Stadium and the adjacent area was 1,870. At all other venues the total was 300. Many hundreds of other cases were given assistance on the spot and not recorded.

On 22nd November some 400 members, on duty on the route of the Royal Progress and the route of the Olympic Torch bearer, treated casualties.



St. John Ambulance personnel carry an injured hockey player off the field.

# TREATMENTS OF COMPETITORS AND OFFICIALS

Sport.	Male.	Female.	Totals.
Athletics Basketball Boxing Canoeing Cycling Fencing Football Gymnastics Hockey Modern Pentathlon Rowing Shooting Swimming Weightlifting Wrestling Yachting Officials	291 37 110 66 54 62 41 24 171 15 216 21 126 24 179 25 107	26 5 6 43 5	317 37 110 71 54 71 41 30 171 15 216 21 169 24 179 25 112
Total	1,569	94	1,663

<sup>[</sup>Particulars of sport are not available in respect of officials. These figures do not include as treatments, 102 males in hospital for 546 days, average stay 5-4 days; and 17 females in hospital for 51 days, average stay 3-0 days.]

# TREATMENTS OF COMPETITORS AND OFFICIALS BY INTERNATIONAL CLASSIFICATION OF DISEASE OR INJURY

Code.	Classification.	Competitors.		Officials.		Totals.
		Male.	Female.	Male.	Female.	Totals.
C11	All other diseases classified as infective and					
CII	parasitic	16	1			17
C13	Benign neoplasms and neoplasms of unspecified					
	nature	1				1
C14	Allergic disorders	41	• •	4		45
C18	Anaemias	1	1		• •	2
C19	Psychoneuroses and Psychoses	9			• •	9
C21 C22	Diseases of eye	37 68	6	6	• •	49 76
C22 C25	Diseases of ear and mastoid process Arteriosclerotic and degenerative heart disease		0	2 4	• •	4
C27	Diseases of veins	7		•	• •	7
C28	Acute nasopharangitis (common cold)	65	11	4	1	81
C29	Acute pharyngitis and tonsilitis and hypertrophy	03	11	•	1	01
	of tonsils and adenoids	51	3	9		63
C30	Influenza	7				7
C31	Pneumonia	9		3		12
C34	All other respiratory diseases	63	2	18		83
C35	Diseases of the stomach and duodenum except	_				
~*.	cancer	9		1		10
C36	Appendicitis	5		• •	• •	5
C38	Diarrhoea and enteritis	27	1	• •	• •	28
C39 C40	Diseases of gallbladder and bile ducts	1	3		• •	53
C40 C42A	Other diseases of digestive system Diseases of male genital organs	44	_	6	• •	33
C42A C44	Boil, abscess, cellulitis and other skin infections	114	7	10	• •	131
C45	Other diseases of skin	44	3	4	2	53
C46	Arthritis and rheumatism, except rheumatic			•	_	
0.0	fever	43	2	3		48
C47	Diseases of bones and organs of movement	36		3		39
C48	Congenital malformations	1				1
C49	Other specified and ill-defined diseases	127	18	11		156
C50	Accidental injury	633	25	19	2	679
	Totals	1,462	89	107	5	1,663

# **Medical Statistics**

Medical statistics were collected by the Central Statistics Bureau of the Royal Australian Air Force.

13

# FINE ARTS

#### FINE ARTS SUB-COMMITTEE

Professor G. W. PATON, Chairman

Professor J. T. BURKE, O.B.E.

Mr. C. W. H. GRANT

Mr. V. E. GREENHALGH

Professor Sir BERNARD HEINZE

The Rev. Dr. PERCY JONES

Sir DARYL LINDSAY

Mr. K. MACKAY

Professor I. MAXWELL

Sir JOHN MEDLEY

Mr. E. J. H. HOLT, C.B.E.

Mr. G. F. JAMES

Mr. E. WESTBROOK

#### FESTIVAL SUB-COMMITTEE

Professor Sir BERNARD HEINZE, Chairman

Mr. G. CARROLL, O.B.E.
Mr. R. B. QUENTIN
Mr. E. CHAPPLE
Mr. H. CRAWFORD
Mr. H. CRAWFORD
Mr. H. HUNT
Mr. C. J. A. MOSES, C.B.E.

Mr. C. J. A. MOSES, C.B.E.

The holding of an Arts Festival instead of an Art Competition was endorsed by the International Olympic Committee at its Congress in Athens in May, 1954, when it was also decided that the Festival should be of a national rather than international character.

In March, 1955, it was decided that the Fine Arts Sub-Committee, which was originally formed in November, 1953, a sub-committee of the Organizing Committee, should come under the control of the Olympic Civic Committee of the Melbourne City Council, with Organizing Committee representation. The Civic Committee created the additional Festival Sub-Committee.



From left (standing)—I. Maxwell, K. Mackay, E. Westbrook, E. Chapple, G. F. James, Councillor J. D. Cox (Melbourne City Council), Rev. Dr. P. Jones, C. W. H. Grant, H. T. Mill (Executive Officer); (seated)—C. J. A. Moses, Councillor M. A. Nathan (Civic Committee), G. W. Paton, Sir Bernard Heinze, Councillor W. A. Comeadow (Melbourne City Council).



Fine earthenware hand-thrown cocktail set; turquoise glaze with red-brown inside. (John A. B. Knight.)

The Festival was divided into two sections: (a) Visual Arts and Literature and (b) Music and Drama.

#### VISUAL ARTS AND LITERATURE

The exhibition of Visual Arts and Literature, organized by the Fine Arts Sub-Committee, was formally opened on Saturday, 17th November by His Excellency the Governor of Victoria, and continued until 15th December.

# Architecture and Sculpture


The exhibition of Architecture and Sculpture was held at the University in the newly-built Wilson Hall, itself an example of modern Australian architecture. The work of selecting exhibits was shared by the Royal Victorian Institute of Architects and the Victorian Sculptors Society.

# Painting and Drawing

The exhibition of Painting and Drawing was held at the National Gallery and the National Museum, by courtesy of the Trustees. The aim was to show the development of Australian art since its beginning and to give a representative selection of modern works.

# **Graphic Arts**

The Graphic Arts exhibition was held in the Art School of the Royal Melbourne Technical College and embraced industrial design, commercial art and ceramics.



J. Carrington Smith's portrait of Professor A. L. McAulay.

# Literature

The Literature exhibition, held in the Public Library, included early Australiana of historical interest, books by Australian authors and notable examples of book production in Australia.

An attractive volume entitled *The Arts Festival*: A Guide to the Exhibition with Introductory Commentaries on the Arts in Australia, the frontispiece being a coloured photograph of the mural in Wilson Hall, was produced. The volume contained more than forty pages of illustrations and a complete catalogue of exhibits, together with commentaries on architecture, sculpture, paintings and drawings, aboriginal art, commercial art, industrial design, ceramics, literature, music, opera and drama.

The change from a competition to a Festival was widely welcomed, since the Festival provided a significant commentary on Australia's contribution to the Arts.

The Organizing Committee provided a sum of £4,000 to the Civic Committee towards the expenses of the Fine Arts Festival.

# MUSIC AND DRAMA

Music and Drama, organized by the Festival Sub-Committee, was divided into three broad sections—the theatre, orchestral concerts and chamber music concerts.

#### **Theatre**

Opera.—With the co-operation of the Australian Elizabethan Theatre Trust, an opera season consisting of four Mozart operas (the bi-centenary celebrations of Mozart's birth being current) was the main theatrical undertaking of the sub-committee. These operas formed part of a national circuit, the Trust planning to make the Melbourne season coincide with the Olympic Games. However, to lend added distinction to the Melbourne season, the Civic Committee subsidized the opera in order to engage two distinguished overseas artists—Sena Jurinac and Sesto Bruscantini.

The opera season opened some weeks before the official opening of the Games, and continued through the first week.

Drama.—Again in conjunction with the Australian Elizabethan Theatre Trust, The Summer of the Seventeenth Doll, by Ray Lawlor was presented in the second week of the Games.


During the opera season, an Australian puppet show, *The Tintookies*, was presented for day-time performances.

#### Orchestral

The orchestral activities were of two types: The first consisted of four concerts presented in the Melbourne Town Hall, two by the Victorian Symphony Orchestra and two by the Sydney Symphony Orchestra. The first concert by the Victorian Symphony Orchestra consisted of works by Brahms, Sibelius, Le Gallienne and the Schumann Pianoforte Concerto (soloist—Nancy Weir). The second concert was a presentation of Handel's *Messiah*, in conjunction with the Royal Melbourne Philharmonic Society. Sir Bernard Heinze conducted both these performances. The first concert by the Sydney Orchestra, conducted by Joseph Post, consisted of works by Bach, Holst, Elgar and the Pianoforte Concerto No. 1 of Tschaikovsky (soloist—Jacob Lateiner). At the second concert, conducted by Kurt Woess, Sena Jurinac was the soloist, the programme consisting of works by Beethoven, Brahms, Verdi and Prokofieff.

The second type of orchestral activity, more popular in character, comprised three concerts, open to the public without charge. Two were open-air concerts in the Botanic Gardens on the Sunday afternoons, 25th November and 9th December, by the Australian Symphony Orchestra conducted by Hector Crawford (soloists, Glenda Raymond and New Australian artists in Swiss, French, Italian, Welsh and Austrian groups).

A special feature of the orchestral concerts was the concert in the new Swimming Pool, in which the Victorian and Sydney Symphony Orchestras were combined under the direction of Sir Bernard Heinze. The concert consisted of works by Handel, Beethoven, Borodin, Verdi and Rossini (soloist—Glenda Raymond), and the Australian composer Clive Douglas. For this concert the stage was constructed over the water of the diving pool.



 ${\it The \ or chestral \ concert \ in \ the \ Olympic \ Swimming \ Stadium.}$ 

#### Chamber Music

The Chamber music consisted of five recitals—one choral by the Oriana Madrigal Choir, one wind ensemble by the Sydney Sinfonietta Group, one by the Paul McDermott String Quartet, and two by the Musica Viva Society at which both string and woodwind chamber works were performed. These last two programmes included two works by Australian composers—Margaret Sutherland and Dorian Le Gallienne. These concerts were held in the Melba Hall, University Conservatorium.

Attendances at the opera performances suffered from the general air of celebration and the social gatherings incidental the Games. The orchestral concerts by the Victorian and Sydney orchestras were presented to capacity houses, the concert in the Swimming Pool especially striking the popular imagination. Few people attended the chamber music concerts who would not have supported these at any other time.

The programmes presented by the orchestras sought to represent as many nations participating in the Games as possible. A number of Australian works were presented, and both the orchestras and the chamber music groups did present to overseas visitors the finest aspects of Australian music.

# OLYMPIC CIVIC COMMITTEE

On 28th July, 1954, the Lord Mayor of Melbourne, Councillor R. H. Solly, convened a meeting of civic leaders to form an Olympic Civic Committee to prepare Melbourne for its task as host city. Councillor M. A. Nathan was appointed Chairman of the Committee, and the Melbourne City Council made available funds which eventually totalled £100,000.

The specific functions undertaken by the Committee were accommodation of visitors other than those directly connected with the Games organization and who were provided for by the Organizing Committee; the decoration of the city; the establishment of information centres; provision of hospitality to visitors; the organization of the Arts Festival; and social and other functions normally undertaken by the civic authorities.

#### Accommodation

Provision of accommodation was organized in city and suburban hotels, private homes, and in University Colleges. A system of hotel bookings was evolved at a series of conferences with hotel proprietors; 495 overseas visitors were booked directly by the Committee into city hotels, and some 1,500 more accommodated by private arrangement. A pool of 167 suburban hotels provided 1,205 beds.

It was, however, the provision of accommodation in private homes which was most helpful. In response to an appeal launched by His Excellency the Governor of Victoria, Sir Dallas Brooks, and supported by publicity through posters on railway stations, brochures, screen advertising, and the co-operation of schools and public utilities, no fewer than 6,000 householders offered approximately 15,000 beds to the Committee, almost without exception without consideration of personal gain on the part of the householder.

More than 5,600 homes were assessed and graded.

Finally, group accommodation was arranged for parties which required housing together in a place convenient to the city. This was secured by a special arrangement with the Colleges of the University of Melbourne, which provided 400 beds at a charge of £2 a day, including 10s. as the cost of additional telephone installations and laundry, linen, and other special requirements.

Visitors were not indiscriminately allotted to private homes. Due regard was had to business, social, and sporting interests and the general compatability of visitors and host. It is believed that this system of matching compatabilities is the first of its kind ever adopted, and the Committee has some earnest of its success in the fact that many Melbourne hosts entertained visitors beyond their original undertakings by arranging week-end and day excursions, picnics to the hills and beaches, and other hospitality.

Of the 8,806 people booked by the Committee into private homes, 2,002 came from New Zealand, 948 from United States of America, 731 from other overseas countries, and 5,125 from various parts of Australia. A voluminous correspondence was entailed—the Secretariat's outward mail amounted to 60,000 separate despatches in the two years during which the Civic Committee functioned.



The scene in the Melbourne Town Hall during the Civic Ball.

The Secretariat was geared to cope with the last-minute rush of applications, both through the post and personally. Many visitors gave no warning of their intention before arrival, and the co-operation of many householders, who had assumed that their accommodation would not be required, had to be sought at short notice. They responded well in spite, sometimes, of great personal inconvenience, and every overseas or interstate visitor arriving without notice was accommodated on the day of arrival.

#### **Decorations**

The Committee selected focal points, within the city, for special decorative treatment. Shopkeepers, property owners, and business houses added bunting, flags, and other festive adornments. To ensure the highest imaginative and architectural standards, a design panel of leading Melbourne architects and industrial designers, eight in number, was appointed on a professional basis to design and supervise the erection and demolition of the decorations at the selected points. Citizens co-operated so that private contributions did not clash with the main decorative scheme, and transport, police, fire brigade, and other public organizations readily lent their aid in putting it into operation.

#### Information

At a main Information Centre set up in the lower Melbourne Town Hall, experts in taxation, migration, customs duties, travel, Olympic data, or statistics of national, industrial, or commercial development—all of them volunteers, or seconded freely by Government or public organizations—answered thousands of enquiries.

Ten supplementary Centres were established by voluntary organizations at strategic points throughout the city and suburbs.

# **Hospitality**

A "Meet the Australians" plan enabled Melbourne people to offer hospitality to visitors. Excursions to country and beaches, sojourns at sheep stations and other inland properties, visits to industrial plants, farms, and orchards were timed for the few weeks before the Games, and more than 1,000 offers were registered and given among visitors at private houses and hotels.

The invitation to "Meet the Australians" was supported by a visitor's badge attached to a card of welcome, brochures, a communications guide in French and English, maps, a diner's guide, and other literature.

A feature of the information service was the series of coaching courses organized for the staff and helpers. The Junior Chamber of Commerce joined in conducting a "Be Courteous to Olympic Visitors" campaign based on the visitor's badge, which was issued in thousands and retained as a souvenir.

The Civic Committee's activities covered, also, the arts exhibition and musical festival, covered by the report of the Fine Arts Sub-Committee.



Melbourne Town Hall, the Civic Centre of the host city.

# I.O.C. MEETING IN MELBOURNE

The first meeting of the 52nd Session of the International Olympic Committee took place on 19th November. Subsequent sittings were held on 20th and 21st November and a supplementary one on 4th December. Thirty-eight members from twenty-nine countries were present.

The Solemn Opening Ceremony of the Session was held in the Melbourne Town Hall on 19th November, in the presence of members of the International Olympic Committee as well as representatives of International Federations and National Olympic delegations.

The Right Honourable R. G. Menzies, President of the Games, welcoming the Olympic visitors, expressed his satisfaction that the City of Melbourne had been given the right to stage the Games. Mr. Menzies remarked semi-humourously that if he were not the leader of the Commonwealth Government, he would certainly congratulate it for having cast aside for the time being its financial principles, and for having given its support to the Games in such a generous manner.

Mr. Avery Brundage, President of the International Olympic Committee, replying, closed with the words :—

"We are happy to be here in Australia to witness the demonstration of Olympic ideas on another continent. Australia, one of the few countries that heeded the call of Baron de Coubertin in 1896, has participated in every Games since. This early devotion to the cause, and continued loyalty, despite the huge cost in both time and money, was one of the reasons for accepting Melbourne's invitation to stage the Games. We are now assured that they will be a great success."

During the Session many items were discussed having general relation to Olympic affairs. Both Vice-Presidents, Mr. Armand Massard (France) and the Marquess of Exeter (Great Britain), were re-elected. Two new members were elected to the Executive Board, General Vladimir Stoïtcheff (Bulgaria) and Sir Arthur Porritt (New Zealand).

The Committee resolved unanimously:—

"On the eve of the opening of the Melbourne Games, the International Olympic Committee, at its first sitting, learned officially from its President, Mr. Avery Brundage, that a small number of nations had withdrawn from the Games for reasons other than sport. The International Olympic Committee, an organization concerned solely with sport, expresses its sorrow and regret at these withdrawals, considering that they are not in keeping with the Olympic ideal."

The resolution was forwarded to the National Olympic Committees of Holland, Spain, Switzerland, Lebanon, Iraq and the People's Republic of China.

A delegation from the Italian Olympic Committee presented its first printed report on the plans and progress of preparations for the Games of the XVII Olympiad.



The Right Honourable R. G. Menzies, President of the Games, delivering his address at the Solemn Opening.

It was decided to meet in 1957 in Sofia and to stage the 1958 Session in Tokyo.


The political crisis which took place in Hungary immediately before the Games was not of a character to encourage the Olympic spirit. Mr. Brundage announced :—

"The 52nd Session of the International Olympic Committee points out that for almost 1,200 years EKECHERIA (truce) was proclaimed during the Olympic Games in Ancient Greece. The promotion of this ideal is still one of our objectives, and the International Olympic Committee on behalf of the tens of millions of supporters of the Olympic Movement throughout its 89 member countries, wishes to draw world attention to this fact, and also to the friendly atmosphere of goodwill which prevailed among athletes, officials, and spectators from more than three score different nations who observed the amateur sport rules of fair play in Australia during the Games of the XVI Olympiad in Melbourne."

On 4th December the Session ended.



Melbourne, the Host City, on the eve of the Games. Left—The scene at the intersection of Flinders and Swanston streets where a huge Torch was suspended over the roadway. Below—Bourke street. The Post Office building with the clock tower on the left was the headquarters of the Organizing Committee.





Waiting for the flame to kindle.

# TORCH RELAY

The Olympic Games are indelibly associated with Greece, the country of their origin. This association is acknowledged on each Opening Day by giving premier position to the Greek team, and also by the ceremonial raising of their flag to the playing of their National Anthem.

To these tributes from 1936 has been added a further link by bringing from Olympia, the birth-place of the Games, a flame to kindle the cauldron in the Main Stadium. On its first journey to the Southern Hemisphere the plan accepted was to carry the flame by runners from Olympia, in Elis, to Athens whence Qantas Airlines would give it safe passage to Darwin, its first stop in Australia. A Royal Australian Air Force plane would carry it across the north of the continent to Cairns, on the north-east coast, which was to be the starting point in Australia of a relay of 2,830 runners who would carry it day and night to arrive at the Main Stadium at 4.32 on the afternoon of 22nd November.

Cairns had been chosen as the starting point of the Australian relay, as the route would then pass through two of the State capitals, Brisbane and Sydney, and also the Federal capital, Canberra.

The relay was planned in reverse, from point and time of arrival, which, with the place of kindling, were the only three known factors. From these, through months of patient planning and international co-operation, the details of the journey of the flame gradually took form.

The planning of the first stage from Olympia to Athens was the simplest for the Organizing Committee due to the co-operation of the Hellenic Olympic Committee, who accepted the responsibility of arranging the ceremonial kindling and the relay of 350 runners to Athens.

The urn being carried from the Temple of Jupiter to the Temple of Hera.




At 9.30 on the morning of 2nd November at Olympia, in the north-west of Pelopponese, the historic ceremony took place. A torch was held in the hot spot of a parabolic reflector. After the torch flared it was placed in an urn and carried from the Stadium by the Vestal Virgin of the Temple of the Olympian Jupiter, attended by three priestesses, who, in procession, approached the Temple of Hera, where the urn enshrining the flame was set on the altar.

The first runner holding a torch then appeared, ran to the altar, where he knelt while the Priestess lit his torch and handed it back to start on the first stage of its 350 kilometres journey to the Acropolis, in Athens. Here, as the last runner reached the entrance, the way was barred by two soldiers in the uniform of Marathon Warriors. The runner raised his torch with the cry "I am bringing the Flame of Olympia", and at once was allowed to enter. As he ascended the sacred rock a choir of hundreds of students sang the Olympic Hymn of Samaras as an invocation to the immortal Greek spirit to bless the flame. After the ritual, the torch was handed to the President of the Hellenic Olympic Committee who transferred the flame to the Miner's Lamp (presented by the Saar Olympic Committee), which was then handed by His Royal Highness the Crown Prince Constantine of Greece to the Australian Consul-General (Mr. J. J. B. Cliffe). It is estimated that at least 6,000 people witnessed the Ceremony.

The first Torch is kindled from the urn and given to the first runner.







Captain Young takes charge of the flame.

The Miner's Lamp was then taken by car to Athens Airport where it was formally handed over to Qantas at mid-day on Saturday, 3rd November. A last-minute alteration in schedule had to be made and the flame remained overnight at Athens and departed at 7 a.m. on the 4th. The plane also carried 200 kilograms of philatelic mail.

During the journey, large receptions were held at Calcutta, Bangkok, Singapore, Djakarta and at Darwin, its first landing in Australia, where it arrived in the evening of the 6th November. The Miners' Lamps (a spare had been carried) were then handed to the Commanding Officer of the R.A.A.F. Station, Darwin.

The successful journey from Olympia to Darwin was due to the co-operation of many people, and in particular, the Organizing Committee expresses its thanks to the Hellenic Olympic Committee, the Greek Ministry of Communications and Directorate of Posts, the Australian Consul-General in Athens and his staff, and to the British European Airways staff. Great credit is due to Qantas for acting as custodian of the flame.

After a civic reception at Darwin, the flame was carried 909 miles to Cairns by a Canberra jet bomber of the Royal Australian Air Force. Heavy rain and low-lying clouds had raised doubts whether the bomber would be able to land, and it was a tense group of people who waited at the Airport. While it was still above the clouds the whine of the aircraft engines was recognized, and then suddenly to everyone's relief it appeared on the runway. The flame had arrived.

The Miner's Lamp was carried past the Guard of Honour and handed over to the Mayor of Cairns (Alderman W. J. Fulton), who uncovered the minute Olympic flame, and with a taper lighted the torch for the first runner, an Australian-born Greek, who set out on the first stage at 1.40 p.m. exactly on time. The second runner was an Australian aboriginal.

Arriving at Cairns.





The first runner leaves Cairns Airport.

The flame was attended by a convoy of vehicles sent from Melbourne. This convoy comprised both civilian and Army vehicles. The civilian vehicles, lent by a leading motor manufacturer, were driven by students of Melbourne University under the direction of Mr. M. A. H. Marsden, who was responsible for the co-ordination of the convoy and Relay.

The task of the convoy was to ensure that each runner was supplied with a torch and to collect it from him at the end of his mile. Each of the 110 torches purchased for the Australian section of the Relay had to be used many times, and two trucks were equipped as mobile workshops to service the torches. The convoy also carried the commemorative medals which were issued to each runner *en route*.

The team travelling with the convoy, in addition to supplying and servicing torches, assisted at receptions, but had no responsibility for the organization of the runners. This had been planned quite separately and the route had been subdivided into four major sectors, namely:—

Sector. Honorary Organizers.

North Queensland .. C. de G. Williams
South Queensland .. G. Bezant, J. B. Barlow
New South Wales.. J. Howlin
Victoria A. A. Jamieson

The sectors were further subdivided for local organization.

In view of the climatic conditions varying from tropical to temperate, the times allowed a mile were :—North Queensland—7 minutes, South Queensland—6½ minutes, New South Wales and Victoria—6 minutes.

The Honorary Organizers had to measure and mark the route in their sectors into one-mile lengths. In some areas, the mile posts were already available, but long stretches had to be specially marked.

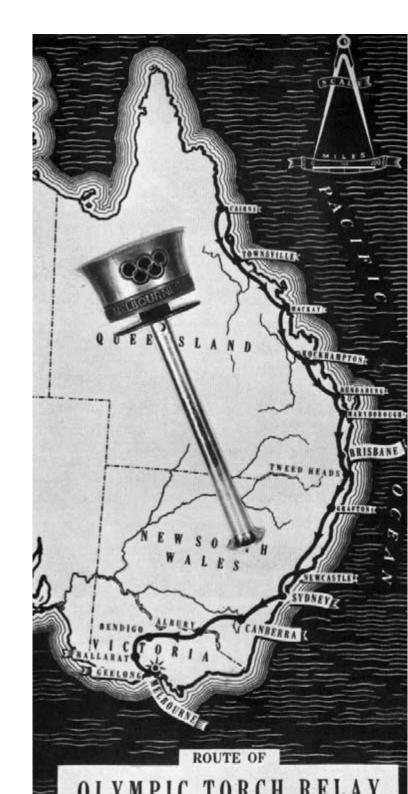
With these mileage figures as a basis, the skeleton time schedule had been drawn up by calculating backwards. It was decided that the flame would have to arrive at Cairns Airport at 1 p.m. on Friday, 9th November and then be taken 4 miles to Cairns to leave at 2.39 p.m. on its journey of 2,830 miles, travelling day and night for 13 days, 1 hour, 53 minutes. The route was planned and timed to the minute.

The selection of runners was no easy task as there was strong competition for inclusion. All branches of amateur sport were represented.

As the Relay continued day and night, the convoy was divided into three parties. Each party remained with the flame for eight hours, then went ahead a suitable distance, and after eating and sleeping, was ready to resume duty as the flame caught up. In practice many difficulties arose, particularly in the areas of sparser population where accommodation was limited and some parties, particularly controlling staff, had little rest for several days at a time.

Heavy traffic was always a hazard not only for the risk of accident but also for the possibility of the vehicles being separated from the torchbearer. This happened several times, but luckily caused no serious harm.

Every athlete was on his mark early and the front truck, running a mile or two ahead of the flame, was scheduled to arrive with five or ten minutes to spare. attendant on the truck then checked the runner's identity, gave him a torch instructed him how to light it from the preceding runner's torch. The flame arrived, was transferred, and the runner was off on his On completion and after lighting the succeeding torch, the runner gave his torch to the attendant in the rear truck which had followed immediately behind him, and was then presented with a commemorative medal. The attendant, wearing asbestos gloves, doused the torch in a bucket of sand, removed





The Reception at Cairns City Hall.

the burnt fuel canister and set the torch to cool on the rack. As far as he was able, the rear truck attendant also cleaned and refuelled the empty torches and prepared them for further use. A strict watch had to be kept on the Miners' Lamps, each of which was kept in a separate truck in a spring-loaded housing to protect it over bad roads.

The flames in the Miners' Lamps were carried throughout the Relay as a precaution against failure of the torch flame. However, they were not required.

When the leading truck had exhausted its supply of torches the rear truck went ahead and continued the issue.

The convoy commander held a roving commission with the added duty of moving ahead when possible to towns where civic receptions were to be held, to finalize details and at the same time present commemorative medals to civic dignitaries in appreciation of the part they played in the organization of the Relay.

For several weeks before the arrival of the flame, very heavy rain had fallen over most of the route, and in the northern section flooding was serious, roads and bridges being under water. The convoy was able to continue except over one river, where arrangements had to be made to carry the flame and vehicles by train over a higher bridge. This involved delay, as the trucks had to be loaded in pitch darkness, but the over-all loss of time, 65 minutes, was soon recovered.

Shortly afterwards flooding caused a further setback, necessitating a long detour through uninhabitated country which added an extra 22 miles. As it was impossible to arrange for extra runners many volunteered to run twice, but despite this, and the very unpleasant conditions, the 257 miles of this stretch were run in exactly the time allowed for the original route of 235 miles.

Civic receptions were planned in all major centres and times varying up to half an hour were allotted. The Organizers had to outline procedure and make arrangements for preserving the flame. In most cases, a special urn was built.


Great welcomes awaited the flame along the entire route. In many towns, business ceased, everyone packing the main streets to attend the ceremonies and watch the flame go by. Day or night the enthusiasm remained.

At dawn the train is ready to leave.





By night and day
the flame progressed
through town and country.








## XVI OLYMPIAD

The greater the population the greater the interest and at Brisbane, the first capital city reached, the scene was amazing with people swarming over every possible vantage point. The flame was received by the Lord Mayor (Alderman T. R. Groom), who, after sending the next runner on his way, unveiled a plaque commemorating the event. Memorable scenes followed the passage of the runner out of the city and it was remarkable that there was no serious hold-up in the schedule. In northern New South Wales between Newcastle and Swansea, the road was blocked with cars crawling along in both directions for miles. The police escort forced the cars into the roadside enabling the torch to pass through. It was a nerve-racking experience for the convoy personnel. There were about 8 miles of banked cars.

Brisbane.






The flame reaches Canberra.

After this experience, the mobile police moved about a mile ahead and all on-coming traffic was directed to the roadside until the runner had passed.

Sydney represented a real hazard. The traffic was blocked from about 15 miles north of the city, and thousands packed the area in front of the Town Hall. To relieve the pressure, the reception was cut short and the runner sent off early. The minutes saved were soon lost as the athletes literally had to struggle out of the city.

On the next day, 19th November, Canberra was reached. A most impressive reception was held in a semi-circular area surrounded by the flags of all the competing nations. In the centre of a mosaic of different coloured gravel stood the urn to hold the flame during its brief stop. The Greek Consul-General was present with attendants in national costume.



The Mayor of Ballarat (Cr. K. C. Webb) lights the cauldron.

At Albury, at 1.36 a.m. on 21st November, the flame reached the Victorian border and was given a tumultuous welcome as it crossed the River Murray on its last triumphant lap.

The runners moved on through Wangaratta, Benalla and Shepparton receiving great receptions. By now the people were absolutely infected with "Olympic fever". Out of Shepparton a flooded area added 3 miles to the route, and the runners had to make up 20 minutes. Bendigo, however, was reached exactly on time—a great effort. The flame was cheered on by thousands and at 11.30 p.m. Castlemaine, gaily illuminated, was passed. Through the early hours of the morning across hilly, winding roads, the traffic was still very heavy, and in the early dawn at 5.6 a.m. Ballarat, host city for Olympic rowing and canoeing was reached. From the torch the Mayor kindled a flame in a miniature of the Main Stadium's cauldron, which was to burn until the closing of the Games.

On to Geelong, the second city of Victoria, and the last before Melbourne. For 2 miles, the highway was lined by cheering school children, and it was estimated that 12,000 people were at the City Hall for the arrival at 11.6 a.m.

Thousands were streaming down the highway from Melbourne and only by using a greatly-strengthened police escort could the way be cleared. The runners ran in almost inspired fashion through the mid-day sunshine—perfect weather for the Opening Ceremony.

Dense crowds were massed from the outskirts of the city, and amid scenes of wild excitement, the heart of Melbourne was reached and the Town Hall passed. The runner for the last mile reached the entrance to the Main Stadium through cheering crowds at 4.20 p.m. exactly on time, after a road journey of nearly 3,000 miles.

So the longest Relay in Olympic history reached its climax, successful not only in its organization but also in bringing to hundreds of thousands of people a share in the great festival of sport . . the XVI Olympiad.

The Torch is borne around the arena.





The Australian junior mile world record holder, Clarke, took over the flame at the entrance to the Stadium, and carrying a special Ceremonial Torch—now in the International Olympic Committee Museum at Lausanne—circled the track and climbed the steps to the cauldron to light the flame.

The flame, fed by gas held in cylinders, was tended day and night by ten students from Melbourne University.






## OPENING CEREMONY

The general planning of The Opening Ceremony was the responsibility of the Technical Director, Mr. E. J. H. Holt, whose experience over many years in International Amateur Sport and as one of the main organizers in the London Games 1948, was one of the major factors in the success of the Melbourne Games.

The Richmond Cricket Ground, situated only 500 yards from the Stadium, proved an ideal place in which to assemble the march. It had the advantage of adequate car parking immediately adjacent so that it was possible to bring the convoy of athletes directly to a point of easy access, without delay, to the Stadium. The march was to proceed from Richmond to the Main Stadium across open parkland, over a path temporarily enclosed within a mesh fencing 8 feet high with crush barriers outside. This proved a sound precaution as on the Opening Day there seemed to be as many people outside the Stadium as within.

In timing the march, it was decided the parade would consist of about 75 per cent. of the numbers at Helsinki. The same spacing as at Helsinki was adopted—every team was divided into two sections, men and women; a gap of 20 metres was left between teams. led by guides who bore their country's name board. The guides, though not in uniform, were supplied by the Army from its Officer Cadet School and School of Apprentices. Army supplied also a control staff of about 50 officers and men to marshal the parade, control the entrances to the arena and assist in various ways in the "off-stage" management of the These were all extensively briefed and rehearsed. ceremony. Several rehearsals of the guides were held, as much to show them precisely what was required of them as for precision in timing. On the afternoon before the Opening Day, the Chefs de Mission or officials deputising for them, and the Olympic Attaches, acting where necessary as interpreters, were rehearsed as far as was possible without the teams. All major points on the ground were marked either by paint or by discs of metal and the flags to be carried in the parade were provided, complete with holsters, along with the name boards which were lettered in a dull brick-red on white. The maximum size of the board was 4 ft. x 15 in. (3 ft. 6 in. x 15 in. for countries with small names) and the size of letter 11 inches. The total available frontage of the parade when drawn up in the centre of the ground was 378 ft. 6 in. and this permitted the teams to march in teams of 3 to 15, in single file; in teams of 16 to 53, in ranks of two abreast; in teams of 54 to 143, three abreast; 144 to 184, four abreast; 185 to 244, five abreast and over 244, six abreast.



The Greek Team leads the Parade along the pathway from the assembly area.

Two factors caused last minute difficulties in planning the parade. One was the late introduction by the International Olympic Committee of the rule that only three non-competitors should be permitted to march with each team, replacing the standing instruction specifying 10 per cent. of the team. In fact, although these instructions were issued to all teams as carefully as possible, in a number of cases more than three non-competitors marched. The last-minute withdrawal of several teams was the second disconcerting factor. Until the last moment, the Organizing Committee was unaware exactly how many teams would compete. To the very minute of assembly for the march, a further team was expected.

15 225

Instructions for those taking part in the march were issued to all teams but these, unfortunately, could not be furnished complete on one paper. Lack of definitive information up to the last moment precluded this desirable provision. In fact, details as to embussing points at the Village had to be issued as a separate instruction.

Prevention of shuffling or breaking from one step into another as the teams entering the arena came within hearing of the playing band gave some concern. Massed bands were playing in the centre of the arena; one or two amplifiers relaying to the teams, would, it was thought, enable them to pick up the march step before they actually entered. Experiment showed this would have produced two separate steps as there would have been a time lag between the arena music and its amplification. Fortunately there did not appear to be any noticeable shuffling or changing of step. It was observed however that the teams, although led by a guide, would not remain marching down the centre of the track but tended to move towards the outside. Although every guide was instructed to keep to the centre, almost invariably he seemed to wander towards the outside. This, while it did not matter much in the smaller teams, tended to crowd the larger teams outward. It is a common fault in long marching columns. This one was more than a mile long.

The musical programme consisted firstly of a display of marching by the band of the Royal Australian Navy which, on the arrival of His Royal Highness the Duke of Edinburgh, combined with the massed bands of the Australian Army under the baton of Major A. R. Newman, Army Director of Music, to play the National Anthem. There then followed a display by the massed bands of the Australian Army representing all Commands, and numbering 220 players. One formation in the display which won special applause was the presentation of simultaneous marching and playing which resolved into a design of the five interlocking rings of the Olympic symbol.

Before the teams arrived, the Navy and Army bands recombined and took up position on the far side of the ground inside the track, facing the Royal Box and remained in this position during the entire march. The playing of continuous march music by large bands so that all teams could hear it was a major factor in achieving the high standard of marching by the competitors.


The last part of the musical presentation was the choral and orchestral programme. The choir comprised members of the Royal Melbourne Philharmonic Society, City of Brighton Philharmonic Society, City of Camberwell Philharmonic Society, Royal Victorian Liedertafel, Myer Choral Society, Choral Association of Victoria and Melbourne University Choir, totalling 1,200—sopranos, 600; altos, 200; tenors, 200; basses, 200. The choir was placed in the main outer stand opposite the Royal Box and the rostrum. Immediately in front of the stand was a platform which accommodated the band of the Royal Australian Air Force under its Commanding Officer, Squadron Leader L. H. Hicks. The choir and the band were conducted by Sir Bernard Heinze, Ormond Professor of Music, Melbourne University. The trumpeters of the Royal Australian Air Force band played also the Olympic fanfare for the raising of the Olympic flag. This fanfare was composed for the occasion by Squadron Leader Hicks.

Difficulty in the planning of the actual ceremony arose from the fact that a short time before the date of the Games a significant change in instructions was promulgated by the International Olympic Committee. Hitherto, the dignitary opening the Games had, on arrival, been escorted on to the arena where he was met by the President of the International Olympic Committee and the Chairman of the Organizing Committee, and the members of the International Olympic Committee and the Organizing Committee were presented to him. The latest instruction laid down that the officiating dignitary could not have the members of the International Olympic Committee and the Organizing Committee presented to him on the arena. Filling in a period of nearly 20 minutes between the arrival of the dignitary, in this case the Duke of Edinburgh, and the next portion of the ceremony became a problem. It was solved by arranging a display of massed bands during the presentation of the Committees within a stand of the Main Stadium. This meant that for about 20 minutes the programme presented was not truly part of the traditional Opening Ceremony of the Games as laid down by precedent.

The planning of the actual Torch Relay had been timed back to Olympia (Greece) from the arrival of the torch at the Main Stadium which was, from the outset, fixed at 4.32 p.m.

The name of the final runner had been kept as secret as possible. A final rehearsal of his run was held on the morning of the ceremony and few people saw him. It was not generally known that Ron Clarke, holder of the unofficial world mile junior record had been given the honour.


The building up of the pressure from the gas bottles to that required in the bowl for the lighting of the flame when the runner applied the torch, had been rehearsed and timed several times and it was possible to assess within a few seconds what time would be needed.



Ten students from Melbourne University tended the Flame night and day.



Scenes at the assembly ground. Panama, shown by nameboard, was expected but did not arrive.



The teams were to leave the Olympic Village at Heidelberg at 1 p.m. Movement was to be in one convoy and buses, to be loaded in time, had to be ready at 12 noon, loading to be completed by 12.45 p.m. The team of every country was notified of the exact position of its leading bus and of the number of buses allotted to it. Every bus was marked with a number, and on the roadside adjacent to the bus was placed a disc bearing the same number. Every team was told the street name and bus numbers in that street. No hitch occurred in the loading. The convoy left on time and arrived at the Richmond Cricket Ground without incident, at 1.45 p.m. There was, however, the added problem of having to move, in addition to the contingent housed at Heidelberg, the rowing and canoeing contingent from Ballarat. The distance of about 80 miles posed a greater problem because of the longer time involved. This contingent left Ballarat Village at 11 a.m. and went by train to Melbourne, which involved changing trains at the Spencer street terminal of the Ballarat line, for Richmond station, where the contingent arrived on time at 1.45 p.m., and walked a matter of 5 or 10 minutes from the station to the assembly area. Some protests had been raised, however, in both Villages at the time involved in attending the ceremony and the interruption to training. the numbers coming from Ballarat were rather disappointing, many of the leading athletes absenting themselves, maintaining that the excision of a complete day from their training at that stage could not be afforded. Both contingents were at the assembly area before 2 p.m. and were not required until 3.15 p.m. having therefore a wait of about one and a half hours. This did give rise to adverse comment. The delay could perhaps have been lessened but any breakdown in transport arrangements which was an attendant risk to such an alteration, would have had disastrous results.

The parade was drawn up in lines across the assembly ground, each team's position marked by its name board. There was no difficulty in making up the assembly and only 15 to 20 minutes were taken up in forming the whole parade. The controller of the march, Major J. W. Willis, with his assistant, Major N. P. Farquhar, was located in an office in the Main Stadium with telephone communication to all points, and issued orders for the parade from there. This was exactly on schedule and no hitch occurred.

In the meantime, the Duke of Edinburgh on arrival, had been driven around the arena, on the track. The 25 minutes allowed for the arrival and presentation proved to be ample and teams were able to enter precisely on time. The interval allowed for teams to take up positions was 50 minutes; this estimate was found rather conservative. The front team took up position 8 minutes late, the delay being caused largely by teams not maintaining the 20 metres interval (in some cases they dragged almost to 30 metres). The teams tended also to spread and the specified spacing of 2 metres and 4 metres had in some cases more than doubled.

As the teams entered the arena they turned right along the straight and in the centre of the straight were approximately level with the Royal Box. Two flags had been placed on the side of the track and the athletes were requested to salute, on passing the Royal Box, according to the custom of their respective countries. The leaders of all the teams were requested to give the order "eyes right" on arrival at the first flag and "eyes front" on arrival at the second flag. There was no difficulty in the giving of the orders or in the making of the flag salutes.

The march was not actually counted but its numbers were estimated to be 3,500. As soon as the last team was in position, the Chairman of the Organizing Committee, The Hon. W. S. Kent Hughes, from the rostrum said:

"Here in the land of the Southern Cross in the colourful city of Melbourne, we await the arrival of the Olympic flame, the symbolic emblem of true sportsmanship. Our fervent desire is that it may kindle in the hearts and minds, not only of those of us gathered together in this vast multitude, but also of all peoples in all countries—kindle a warm enthusiasm and a burning desire to uphold and strengthen the true ideals and the high standard of the Olympic Games.

In the hushed stillness of this huge amphitheatre the youth of the world stand ready to play their part in these inspiring ceremonies.

From the plains of Olympia in Greece, one of the oldest civilizations in history, the torch has been borne aloft by human hands and by the modern wings of Daedelus. Through the ancient city of Athens, over mountains and plains, over rivers and oceans, through many lands and acclaimed by many peoples, the torch has come at last to one of the youngest nations and youngest cities of our present era.

This is a proud period in the short history of Australia and a memorable moment in the history of the Games. This is the first occasion on which the honour of the Olympic site has been granted to the southern hemisphere or to any city outside Europe or the United States of America. In 1896 and to every Olympic Games during the intervening 60 years, young Australian sportsmen and women have set out across the highways of the world to take part in the Games. To-day, Australia greets their counterpart on her own home soil. From 68 nations you have travelled the highways, the skyways and the seaways of the world. Across the northern polar icecaps, over equatorial jungles and over many lands and seas you have winged your way to be here with us in Melbourne. To one and all—welcome and warm greetings.

Your Royal Highness, you have travelled half-way around the world to honour the Olympics in the city of Melbourne by graciously accepting our invitation. On behalf of all amateur sportsmen and women I tender to you, Sir, our very humble gratitude. We would ask you to convey to our Patron of the Games, Her Gracious Majesty, the Queen, the warmest of all greetings from every man, woman and child present at this feast of sport and festival of international goodwill. Your presence here to-day is indicative of the high place the Olympics hold in the hearts of many millions of men and women, wherever they may live and whatever language they may speak.


To you, Mr. President, and members of the International Olympic Committee, we give grateful thanks for your guardianship of the high ideals of the Olympics. It is no easy task to translate that trust into the rules and regulations which control the conduct of the Games. And so, to-day, in the Olympic story begins a new chapter full of promise. We are all inheritors of a noble and magnificent tradition. In Melbourne, we make our contribution with both pride and humility not only as heirs of a splendid past but also, we trust, as builders for a still more splendid future. May the 1956 Olympic Games give increased strength and renewed hope to all mankind in their struggle for a closer understanding between all men."



Some rested.

The Parade ready to move.





The scene in the Main Stadium. The march-in has been completed and the flag-bearers have advanced to form a semi-circle around the rostrum waiting for Landy of Australia to take the Oath.



The President of the International Olympic Committee, Mr. Avery Brundage, introduced by the Chairman of the Organizing Committee, formally invited His Royal Highness the Duke of Edinburgh to open the Games. His Royal Highness made the pronouncement—

" I declare open the Olympic Games of Melbourne, celebrating the XVI Olympaid of the modern era."

Immediately, a fanfare of trumpets was sounded and the Olympic flag was raised. Five thousand pigeons were released from the arena side. A salute of 21 guns was fired. At the arranged time the torch bearer entered the arena, circled the track, climbed to the top of the stand and lighted the flame in the cauldron.

The pigeons released.



Athletes had been particularly requested to refrain from breaking ranks during the arrival of the torch and from taking photographs (cameras had in fact been forbidden).

The Olympic Hymn was sung by the choir, accompanied by the band. The words are:

Happy the man chosen for fame;
The palm of victory on his brow
Shows him to the crowd's acclaim.
He shall taste for his reward the joys divine:
Let the Muses set a crown upon his head
And let an immortal song
Add to the glory of Triumph and to the beauty of Youth
The Victor's name.

The Dedication Address by His Grace, the Lord Archbishop of Melbourne, Dr. J. J. Booth, followed. Dr. Booth said :

"In 1896 the nations of the world re-lit the torch in the land of Greece. longer did the stadium ring with Attic voices. Men and women from all the world joined together, joined by the inspiration of Baron de Coubertin, who, after years of unfailing devotion, touched the torch to flame not for Greece alone but for citizens throughout the world, linking them in friendship and esteem. No longer do we dedicate these Games to the honour of Zeus as in days of old. Nevertheless, each competitor makes an inward vow to keep the Olympic rule, each of us at this very moment may dedicate ourselves to Him who is the Father of us all. may be moved to dedicate ourselves to finer service of the land of our birth. may see the wide horizons of human need and commit ourselves to the relief of suffering, the development of better relationships. We may take this Olympic emblem of interlocking rings, symbols of the five continents, and dedicate ourselves to the great purpose of bringing a deeper sympathy and a richer understanding amongst our fellows everywhere. We may interpret the Olympic motto—Swifter, Higher, Stronger—as we will. But it has wider implication for life and duty than merely the joy of play—it holds a spiritual content, rich and It is a challenge to us all, not only in the Games, but in the ordinary duties of ordinary life. As Pierre de Coubertin said, 'The main thing is to build a stronger and more valiant and, above all, a more scrupulous and more generous humanity." With such thoughts in our minds, we dedicate these Games to the promotion of goodwill between the nations who are called to be members of one family under Him who is the God and Father of us all."

The *Hallelujah Chorus*, sung by the choir, was the cue for the flag bearers of all the teams to form a semi-circle around the rostrum. There was a slight delay in this movement as the flag marker, for some reason, waited for several seconds before marching forward. There was no means of communicating with him from the control point (a similar incident was to happen in the Closing Ceremony and it is a question whether or not everyone who is vitally concerned in any movement in such circumstances should not be under some control either by telephone or visually from the control centre).



Landy takes the Oath.

The oath was taken by the captain of the Athletic Section of the Australian team, John Landy, the world mile record holder.

The *National Anthem* was played by the Royal Australian Air Force band and sung by the choir. The march-out commenced. The athletes did not parade around the track as they had done when entering but marched forward, turned right and proceeded by the shortest route out of the arena. Although the march-in had taken longer than the planned time, as discussed above, some of the lost time had been recovered during other parts of the ceremony which in fact concluded only 7 minutes over time.

On arrival back in the assembly area the teams, after the flags and name boards had been collected, boarded their buses to return to the Olympic Village. This time, there was no attempt to keep the teams together. The buses were drawn up in one line and when loaded to capacity returned to the Village, not in convoy. The members of the Ballarat contingent returned as they had come, walking to the Richmond railway station and changing trains at Spencer street for Ballarat. They dined on the train and reached the Village on return, about 8.30 p.m.



Greece, followed by Afghanistan, enter the arena.

Argentine, Austria, and Bahamas.





Belgium.

Bermuda.



British Guiana and Bulgaria.





Burma.



Brazil and Bulgaria.



Canada.

Ceylon.



Chile.





Republic of China.



Colombia.



Cuba.




Czechoslovakia. Denmark.



Ethiopia.











Germany.



Great Britain and Northern Ireland.



Hong Kong.



Hungary.



India.




In done sia.





Ireland.



Israel.





Italy.

Jamaica.



Japan.





Kenya. Korea.



Malaya.





Mexico.

Norway.





New Zealand.



Puerto Rico.

Rumania.




Singapore.







Philippines.



Poland and Portugal.



Thail and.



Turkey,

Uganda.






South Africa.



Sweden, Thailand and Trinidad.



Uruguay.



U.S.A.



U.S.S.R.



Venezuela.

Viet-Nam.






Yugoslavia.

## Australia.





The scene from the Royal Box with H.R.H. the Duke of Edinburgh taking the Salute, accompanied by Mr. Avery Brundage.



Standing. From left—A. T. Rose, F. H. Levy, J. C. Pollack, F. H. Pizzey, W. D. Curtis, E. A. Dedman. Sitting. From left—A Kerr, J. Carter, L. B. Curnow, L. G. Varcoe, A. Knott.

Arena Managers were appointed for each sport by their respective Federations in conjunction with the Organizing Committee. They were as follows:—

Mr. L. B. Curnow

Athletics

Mr. F. H. Pizzey (Deputy)
Mr. J. Carter
Mr. J. A. V. Castle
Mr. L. G. Varcoe
Mr. E. A. Dedman
Mr. J. C. Pollack
Mr. A. Kerr
Dr. W. D. Curtis
Mr. F. H. Levy
Mr. W. McB. Williams
Mr. N. W. Cairnes
Brigadier E. E. Grant
Mr. W. Berge Phillips
Mr. M. C. Keipert
Mr. A. Knott
Mr. A. T. Rose

# ANALYSIS OF

	Ath	letics				noe-		Fen	cing		Gyn ti	ınas- cs					Sw	im- ing	50				Totals	
Country	Men	Women	Basketball	Boxing	Men	Women	Cycling	Men	Women	Football	Men	Women	Hockey	Modern Pentathlon	Rowing	Shooting	Men	Women	Weightlifting	Wrestling	Yachting	Men	Women	Grand Totals
Afghanistan													12									12		12
Argentine	1	1		10				1						1		4			2	2	6	27	1	28
Australia	55	21	12	9	7	1	11	17	3	11	6	3	12	3	26	12	29	16	7	15	11	243	44	287
Austria	1	2		1	6	1	4		1		1				4			1	2	4	1	24	5	29
Bahamas	1																				3	4		4
Belgium	6			1	2		7	6					13		7	2	3	3	1	3	1	52	3	55
Bermuda																					3	3		3
Brazil	6		12	2			1							3	5	4	5	1	2		3	43	1	44
British Guiana	1	1																	2			3	1	4
Bulgaria			11	2						14	3	3							2	8		40	3	43
Burma	1			4															3		3	11		11
Canada	11	7	12	6	9		3	1			1	1			13	5	3	7	3	2	8	77	15	92
Ceylon	1			2																		3		3
Chile	5	1	11	3			2							3	3	3	1					31	1	32
China (Republic of)	4		12	1												1			3			21		21
Colombia	4						8	6								3	3		2			26		26
Cuba	1	1									1				9		2				2	15	1	16
Czechoslovakia	11	5		5	5		6				6	6		1	11	4	1	1	1			51	12	63
Denmark	2			3	6	1	2		1						7	2	1	2			4	27	4	31
Ethiopia	8						4															12		12
Fiji	1			2																	1	4		4
Finland	19			3	5	1	1	2			6			3	5	4	2		1	10	3	64	1	65
France	23	5	11	6	5	1	11	15	3		3	2		1	13	5	11	7	3	3	8	118	18	136
Germany	28	14		8	9	1	10	1		11	6		11		12	2	19	9	2	6	10	135	24	159
Gt. Britain and N. Ireland	44	11		7	2	1	12	7	2	12	2	1	14	3	12	6	21	11	5	4	12	163	26	189
Greece	6														1	2				2	2	13		13
Hong Kong																	2					2		2
Hungary	17	2		2	12	1		16	2		2	6		3	4	5	20	9		8		89	20	109
Iceland	2																					2		2
India	7	1								17	3		17			2	2		3	7		58	1	59
Indonesia	3							1		13						1	1	2	1			20	2	22
Iran	2																		7	8		17		17
Ireland	2	1		7																1	1	11	1	12
Israel	1																1	1				2	1	3
Italy	15	6		8			12	17	2			6		1	21	5	15	1	4	5	12	115	15	130

# COMPETITORS

	Athl	etics			Can	oe-		Fen	cing		Gym	nas-					Sw	na	gı			Т	`otals	
Country	Men	Women	Basketball	Boxing	Men	Women	Cycling	Men	Women	Football	Men	Women	Hockey	Modern Pentathlon	Rowing	Shooting	Men	Women	Weightlifting	Wrestling	Yachting	Men	Women	Grand Totals
Jamaica	6																					6		6
Japan	17	3	11	3			1	1		11	6	6			9	6	16	7	5	8		94	16	110
Kenya	8												14			2		1				24	1	25
Korea	7		10	5			2									2			6	3		35		35
Liberia	4																					4		4
Luxembourg	3						1	4			1	1					1					10	1	11
Malaya	6	1											17			3	2		3			31	1	32
Mexico	1						4	2	1					3	1	3	5	2	1	1		21	3	24
New Zealand	5	4		2			6						13		8		1	4	1	1	5	42	8	50
Nigeria	10																					10		10
North Borneo	2																					2		2
Norway	5				1											5				1	6	18		18
Pakistan	17			6			4						14			2	3		3	6		55		55
Peru																8						8		8
Philippines	2	2	12	5												5	6	2	2	3		35	4	39
Poland	16	7		9	3	1		6				6			8	2		1	5			49	15	64
Portugal																					5	5		5
Puerto Rico	7															3						10		10
Rumania	3	2		4	5				2			6		3		4	10	1		4		33	11	44
Singapore	2	2	10										13				10		3		5	43	2	45
South Africa	7	2		7			6				2			3		2	4	4	3	4	6	44	6	50
Sweden	15	2		3	6		4	5			2	6		3	9	8	1	6	1	10	7	74	14	88
Thailand	8		12	5						11											2	38		38
Trinidad	3						1												2			6		6
Turkey																				14	-	14		14
Uganda	3																					3		3
U.S.S.R.	51	23	12	10	8	1	12	17	3	18	6	6		3	25	11	24	7	7	16	11	231	40	271
U.S.A.	63	19	12	8	12		10	15	3	11	6	6	13	3	26	8	30	18	7	15	13	252	46	298
Uruguay	1		12				5	1							2							21		21
Venezuela	4			2			4									9						19		19
Viet-Nam							6															6		6
Yugoslavia	5	2					1			14					1	1	8	1		2		32	3	35
Total	570	148	172	161	103	10	161	141	23	143	63	65	163	40	242	156	263	125	105	176	154	2,813	371	3,184
Number of Countries	59	27	15	34	17	10		20	11	11	18	15	12	16	25	37	33	26	34	30				67



# INTERNATIONAL AMATEUR ATHLETIC FEDERATION

## OFFICERS AND JURY OF APPEAL

President: The Marquess of Exeter, K.C.M.G. (Great Britain and Northern Ireland)

Hon. Secretary: D. T. P. Pain (Great Britain and Northern Ireland)

D. J. Ferris (U.S.A.) B. Zauli (Italy) N. Kalinin (Ú.S.S.R.)

K. Knenicky (Czechoslovakia)

# AMATEUR ATHLETIC UNION OF AUSTRALIA

President: H. R. Weir, O.B.E. Vice-President: C. R. Aitken Hon. Secretary-Treasurer: A. J. Hodsdon

#### INTERNATIONAL WALKING JUDGES

G. Oberweger (Italy) A. Fruktov (U.S.S.R.) I. Ionescu (Rumania) A. Issurin (U.S.S.R.) E. Linde (Sweden) J. J. Cummins (Australia) B. Fehervari (Hungary) M. Moroney (Australia) F. Simek (Hungary) J. A. Larkin (Australia)

ARENA MANAGER

# L. B. Curnow

#### DEPUTY ARENA MANAGER

F. H. Pizzey

Technical Manager: C. W. H. Grant Chief Surveyor: A. H. Campbell Equipment Manager: H. A. Engel Controller of Officials: D. F. Bell

> **Track** Field

Chief Field Referee .. T. B. Dodds Referee D. C. Rapley Deputy Referee R. Clemson Referees, Throwing .. H. W. McSweeney F. W. Humphreys .. W. T. Gay Chief Steward C. H. F. Morgan Chief Judge T. F. Hantke Referees, Jumping Chief Timekeeper Chief Umpire R. Barnes F. T. Treacy J. P. Metcalfe

A. Libotte (Switzerland)

#### Starters

S. A. Embling J. L. Patching (Chief) M. A. Belshore

#### Announcers

English French K. Hudson M. Petit K. W. McPhail P. J. Bloome

#### **Road Events**

Manager A. E. Robinson N. L. Goble Assistant Manager Referee Marathon and Deputy Referee Walks C. H. Gardiner Chief Walk Judge and Referee Walks A. Libotte (Switzerland)

## ATHLETICS

As in previous Olympic Games, the International Amateur Athletic Federation invited its member from the host country to provide a team of officials for the Games. The genesis of planning was the appointment by the Amateur Athletic Union of Australia, of a co-ordinating committee comprising Messrs. L. B. Curnow (Chairman), F. H. Pizzey, T. B. Dodds, S. A. Embling and C. W. H. Grant.

This appointment was wise as athletics in Australia, a continent of six States, is controlled firstly by constituent bodies in each State, with the Union as the governing body. Naturally there was keen competition for selection as officials, and the co-ordinating committee had the over-all power and the difficult task of making final selection from all States.

There was a total of three hundred and fifteen Australian officials whose demeanour and efficiency in the field earned the highest praise. The only overseas officials, apart from the Jury, were seven Walking Judges.



Judges, recorders and lap scorers watch Kouts winning 5,000 metres.

### Track and Field Layout

The track had seven circular lanes with eight in the straight, also a steeplechase course. For the field events there were three shot put areas, two hammer and two discus circles, two long jump areas and one high jump area.

Care was taken in the layout of the field event areas to ensure that competitors did not jump into the sun, suffer undue impediment from the prevailing winds, or run or jump through shadows. Wherever practicable, close spectator background was avoided. An innovation was the use of two pole vault, shot put and long jump areas for the decathlon competition. This ensured that the various competitions were finished before darkness.

The track had two straights of 85.04 metres (93 yards) and easily contained a hockey and soccer field, lengths of the run-ups for the various field events being—

Long jumps—to the take-off boards, 47.86 metres (157 feet), men; 39.63 metres (130 feet), women

Hop, step and jump—39.63 metres (130 feet) to the take-off board

Javelin throw—36.58 metres (120 feet) with a further extension over the track of 8.13 metres (28 feet) if required

Pole vaults—45.72 metres (150 feet)

High jump—15.24 metres (50 feet)

All running events had a common finishing point, most desirable for the use of photo-finish equipment. Track and field event measurements and levels were in accordance with the rules of the I.A.A.F. The interiors of the discus and hammer throw circles were concrete, and that of the shot putting circle specially treated en-tout-cas.

## Track Composition

Foundation of the track was laid in November, 1955, and then re-turfed to permit the playing of the winter game of Australian football. This allowed the base to become thoroughly consolidated.

The en-tout-cas mixture which was to form the top surface of the track had been imported from England. Laying of this began on 17th September, 1956, and was completed by mid-October.

Criticism was written at the time that the track was unsatisfactory, but this seems to be belied by the Olympic records broken. In spite of a drying wind, at times most trying to the competitors, the track held up well to the eight days running and the surface improved throughout the week.

Maintenance of the track was carried out by the suppliers and the marking was done by the Amateur Athletic Union of Australia.

## Warming-up Ground

Immediately adjacent to the Main Stadium a warming-up ground was provided, comprising a 200-metres circular cinder track with necessary field event areas and equipment.

Some difficulty was experienced in the first days of the competition, as the contestants had to make their way through spectators as they were passing to and from the Stadium, and through the ever present autograph hunters. The position was alleviated by erecting temporary barriers, altering the ingress and egress doors and providing police assistance.

#### **Dressing Rooms**

The number of dressing rooms provided, 27 for men and 14 for women, proved adequate. Unfortunately many of the amenities provided, such as blankets and pillows, disappeared on the first day, as did replacements. In future, nations could perhaps be requested to provide their own blankets.

## Equipment

In accordance with the I.A.A.F. rules, the only privately owned equipment which could be used in the actual competition were vaulting poles and starting blocks.

A complete set of testing gauges was made by the Royal Melbourne Technical College with an accuracy of 1/10,000 of an inch. This equipment made the task of testing simple and quick. Administrators of athletic competitions would save themselves trouble and time with the aid of such gauges.

To guard against the possibility of wet weather, a track drying machine comprising a geared-down jet engine mounted on a low vehicle was designed and produced by the Royal Australian Air Force, but there was no need for it to be used.



The 8-lane marking machine in operation.

## **Photographers**

Limited numbers of photographers were permitted on the arena, and on one or two occasions they caused some interference. One cine-operator used a noisy camera to the distraction of competitors and caused several starts to be held up. In view of modern developments in photography, increased use could perhaps be made of telescopic lenses which should overcome the necessity for photographers to enter the arena. Many excellent pictures were taken from outside the boundary fence.

## **Photo-Finish**

Omega and the Race Finish Recording Company combined to install and efficiently operate the electric timing and photo-finish equipment.

## **Public Interest**

Spectator enthusiasm and public interest were even greater than expected and a near capacity crowd attended each day. Over the eight days more than 660,000 people paid for admission, which exceeded the attendances at any previous Games.

The start of the 2nd Semi-Final of the 110 metres Hurdles, showing starter and assistants, two seated and one standing with flags.



## **Starting**

Two starters and a reserve with five assistants were appointed and they received helpful information from the 1948 and 1952 starters. Three assistants acted at each event. Their duties were to check and assemble competitors in the rear, place in correct lanes and then hand them over to the starter.

The chief assistant had three flags, green used to indicate an unsteady competitor or any other incident which did not mean a "false start"; yellow, one "false start"; red, two "false start" and disqualification. All assistants had 1/10 second stop watches and took the times for statistical information.

Circulars were sent to all team managers giving details of procedure to be adopted, and the starters assisted at training grounds during the ten days prior to the Games.

Procedure.—The starter, wearing an orange-coloured coat always stood in front of the competitors—sometimes on an 18-in. high platform—with the check starter behind him operating a red and white disc 24 inches in diameter mounted on a pole 7 feet high and also holding a third pistol. The check starter recorded the time between "set" and firing the pistol.

Near the track referee, an official held a red and white disc similar to that held by the check starter. He turned the disc to show white when the referee was ready. The starter when ready instructed the check starter to turn his disc to show the white side to the referree, at the same time blowing his whistle to indicate that he was ready to start the race. At all staggered starts the starter used a microphone which operated loudspeakers placed adjacent to each competitor.



Starter, S. A. Embling, with microphone equipment, prepares to start a circular event.

#### **Statistics**

Total number of events started	149
Average time between " on your marks " and "set "	17.7 secs.
Average time between "set" and firing the pistol	1.86 secs.
False starts (" breaks ")	10
(Included in the above were 4 recalls by pistol)	
" Stand-ups " (unsteady competitors)	39
" Stand-ups " (other causes)	6
Disqualifications	Nil

#### **Competitors**

From 59 countries came 718 competitors (570 men and 148 women) which by coincidence exactly agrees with the basis of planning (i.e., 75 per cent. of the Helsinki total of 957), although there were two more countries represented than at Helsinki.

The largest men's team (63) came from the U.S.A. followed by Australia (55), U.S.S.R. (51) and Great Britain and Northern Ireland (44). There was a reversal of order in the women's teams of which U.S.S.R. (23) sent the biggest group with Australia again second (21) and U.S.A. third (19). There was then a drop to Germany with 14 and Great Britain and Northern Ireland sending 11.

The track and field events were held at or from the Main Stadium over eight days commencing on Friday, 23rd November, and concluding on Saturday, 1st December, with no competition on Sunday. The weather was consistently fine and warm throughout, no rain falling. On some days there was a cool wind particularly during the morning preliminaries, and this was especially noticeable on Thursday, 29th November. The temperature over the period was between 56 degrees and 86 degrees Fahrenheit (13 degrees and 30 degrees Centigrade).

## Records

Standards of performance again showed no sign of reaching the peak, and World records were set in the javelin and 4 x 100 metres relay for men. New Olympic records were established in 17 men's events, records being broken in 200, 800, 1,500, 5,000 and 10,000 metres and equalled in 100 metres. The records were bettered in both hurdle races, the steeplechase and 4 x 100 metres relay. With the exception of the long jump, Olympic records were broken in all field events.

New world marks for women in the  $4 \times 100$  metres relay and high jump were established, with the long jump record being equalled. The Olympic record book was rewritten for eight out of nine events, the exception being the 200 metres in which the record was equalled.

Disregarding the two road walks and the marathon, new Olympic records were made in twenty-five out of thirty events with two others being equalled. Only in the 400 metres,  $4 \times 400$  metres relay and the long jump did performances fall below previous best.

Four out of twelve competing champions kept their titles, O'Brien, Ferreira da Silva, Richards and Strickland while eight, Barthel, Ashenfelter, Csermák, Young, Zátopek, Ponomareva, Zátopková and Zybina were defeated.

Gold Medal winners came from 11 of the 59 countries represented, Silver and Bronze Medallists from 19 countries. Olympic champions came from U.S.A. (17), U.S.S.R. (5), Australia (4), Brazil, Czechoslovakia, France, Great Britain and Northern Ireland, Ireland, New Zealand, Norway and Poland all one each.

Each Olympic Games produces a star, a particular memory, and that star and memory associated with Melbourne was undoubtedly Kouts, not only because he won both 5,000 and 10,000 metres in record time but because of the confident manner in which he went about his task—completely the winner from first to last stride.

#### Men's Events—Track

100 Metres.—Morrow, Baker and Murchison in winning their heats showed that the U.S.A. was unlikely to relinquish its hold on the short events, and when Morrow and Murchison both equalled the Olympic record in the second round with Baker only one-tenth of a second behind them, there were prospects of an all-American victory, but in a slower final Hogan (Australia) was able to peg Murchison back to fourth place. It was the first time an Australian had won a sprint medal.

Finish of heat 4, 2nd round 200 metres, from left—Barteney (U.S.S.R.), Pohl (Germany) Khaliq (Pakistan), Goldoványi (Hungary), Agostini (Trinidad), Schmidt (Poland).



200 Metres.—Sixty-eight competitors were divided into twelve heats, one heat being a walk-over. Khaliq (Pakistan) produced the best first round time of 21.1 secs. and with Agostini (Trinidad) and Stanfield (U.S.A.) all with similar time headed the second round. Khaliq however could not produce the same form in the first semi-final and was eliminated. The strength of the U.S.A. trio was shown in the semi-finals, and in the final all ran inside 21 secs. Morrow, in clocking 20.6 secs, broke Owens' (1936) and Stanfield's (1952) joint record of 20.7 secs. Owens was watching from the Press Stand and Stanfield equalled his record in running second. U.S.A. with the first three placings, repeated their Helsinki success and Morrow was the first American since Owens to win both the 100 and 200 metres.

400 Metres.—The first round of eight heats produced no surprises but in the second round Lea (U.S.A.), World record holder for 440 yards, was below his best form and was eliminated. The second semi-final was the fastest race of the series. Gosper (Australia) fourth, was eliminated in a time which was three-fifths of a second faster than the winner of the first semi-final. In the final, Jones (U.S.A.), the World record holder, went into the lead from the start with Ignatiev (U.S.S.R.) second, but they had both made their efforts too early and were passed in the home straight by Jenkins (U.S.A.), who went ahead to win from Haas (Germany) with Hellsten (Finland) catching Ignatiev on the tape and sharing third place. Jones was fifth and Spence (South Africa) sixth.

800 Metres.—The five first round heats worked out as expected. The first semi-final was run in the slow time of 1 min. 53.6 secs., the second was faster and two favoured competitors, the British champion Rawson and Bailey (Australia) were eliminated, the latter being obviously unwell and later scratched from the 1,500 metres. Nielsen (Denmark), winner of heat 4, withdrew from the semi-finals reserving himself for the 1,500 metres. The final was delayed by two false starts but immediately the field was away Courtney (U.S.A.) took the lead to be passed almost at once by Sowell (U.S.A.) who was still leading at the bell from Courtney, Boysen (Norway), Johnson (Great Britain and Northern Ireland), Spurrier (U.S.A.) and Farrell (Great Britain and Northern Ireland). A furlong from the tape, Courtney passed Sowell followed by Boysen and Johnson. Johnson was shut in by Courtney and Sowell in front, with Boysen on his right, when a gap opened between the two Americans allowing Johnson to take the lead. With twenty-five yards to go Johnson was a shade ahead of Courtney, who in a tremendous effort and in the last stride gained the most spectacular victory of the Games to win in a new Olympic time of 1 min. 47.7 secs. The first four place-getters all beat the previous record and the fifth equalled it. Courtney's effort was so great that the Victory Ceremony had to be considerably delayed to allow him to recover.

1,500 Metres.—With three heats and only four runners to qualify from each, there was to be no easy way to the final, and interest commenced in the first heat with the elimination of World record holder Rózsavölgyi (Hungary) and 1952 winner Barthel (Luxembourg). The second heat went to Lincoln (Australia) in a time only one-fifth of a second outside the Olympic record. The third heat held greatest interest for the Australian spectators for it was to show whether Melbourne-born World mile record holder Landy had recovered from tendon trouble. A third place in the slowest heat qualified him for the final. The line up for the final included three Britishers, two Australians, two New Zealanders, and one contestant each from Ireland,



Heat 3 of 1,500 metres. From left—Landy (Australia), Herrmann (Germany), Walters (U.S.A.), Papavassiliou (Greece), Hewson (Great Britain and Northern Ireland), Nielsen (Denmark), hidden—Fontecilla (Chile), Baraldi (Italy), Scott (New Zealand), Waern (Sweden).

Hungary, Czechoslovakia, Denmark and Germany. It was probably the greatest field ever to contest this distance, five having run the mile under four minutes, and a new record seemed From the start Halberg (New Zealand) went to the front and led for the first lap, passing the 400-metre mark in 58.9 secs. At the 800-metre post the order had changed, Lincoln led in 2 mins. 00.3 secs, followed closely by Boyd (Great Britain and Northern Ireland), Halberg, Jungwirth (Czechoslovakia), Scott (New Zealand), Hewson (Great Britain and Northern Ireland) and Landy in the unfamiliar position of last. The bell saw Lincoln still in the lead in 2 mins. 46.8 secs. but with the rest so near to his heels it was obvious that the race was just beginning. No change on the corner, but down the back straight Hewson made an effort which opened up the field, Landy still well back. In the home turn the field again bunched, and from the centre in a terrific burst came Delany (Ireland) to take a four-yard lead. Richtzenhain (Germany) went after him and then from nowhere and right around the field came Landy to get within inches of Richtzenhain but yards from Delany. Times were taken only for the first eight, all of whom easily beat the Olympic record.

5,000 Metres.—Late withdrawals reduced the 34 entries to 23 starters which made the running of three heats appear unnecessary. The withdrawals included 1952 first and second place-getters Zátopek (Czechoslovakia) and Mimoun (France) which with Landy and Larsen (Norway) also not running took almost all interest out of the heats. Chromik (Poland) quite out of condition was the only unexpected elimination. In quality of finalists this race rivalled the 1,500 metres, it included three who had held the World record—Kouts (U.S.S.R.), Chataway (Great Britain and Northern Ireland), and Pirie (Great Britain and Northern Ireland)—the last two with Schade (Germany) had been in the first five at Helsinki. Kouts took the lead in the first few strides and completed the initial lap in 61.8 secs. followed by Pirie and Ibbotson (Great Britain and Northern Ireland), in which order they finished the race. In the meantime only

Chataway had made any impression on the three, each looked right from the start as if he would finish where he did. Kouts ran with tremendous power and energy but Pirie kept with him for more than half the distance, but failed during the last four laps whilst Kouts was surging ahead. A disappointment was the run by Chataway who was with Pirie and Ibbotson at the 3,000-metre mark then unfortunately suffered stomach pains and dropped right back. Kouts' time was almost half a minute better than Zátopek's 1952 record and was only 2.8 secs. outside the World record. The first five were all within the 1952 record time of 14 min. 06.6 secs.

10,000 *Metres.*—This was the first final to be decided and 25 contestants faced the starter. Kouts, the only man in the race to have bettered twenty-nine minutes, was expected to win. Withdrawal of Zátopek, champion in 1948 and 1952, was a disappointment but Mimoun, second to Zátopek on both occasions, was in the field. Kouts was in the lead on reaching the first turn and by the second lap he and Pirie, a yard or two behind him, were on their own. It was obvious that Kouts was the only one to beat, and although for sixteen laps Pirie looked a danger, it was Kouts who dictated the pace. After the half distance Kouts alternately sprinted and slowed up and in the twentieth lap forced the reluctant Pirie to take the lead, only to turn on a blistering sprint, and Pirie showing the first sign of weakening, fell back and almost stopped running, finishing eighth whilst Kouts forged ahead. Kovács (Hungary) and Lawrence (Australia), in finishing second and third became the fourth and fifth ever to beat twenty-nine minutes. Lawrence's time bettered his previous best by nearly half a minute. The first three were all ahead of Zátopek's 1952 record of 29 mins. 17.0 secs.

Marathon.—An innovation which greatly assisted competitors in the road events, both in training and competition, was the painting on the road of a bright green broken line over the whole of the route. This ensured that they never got "off course". It overcame language difficulties when training, for competitors did not need to ask directions as to the route. It also permitted accurate measurement. The day of the marathon was hot and sunny with a temperature of 86 degrees Fahrenheit (30 degrees Centigrade). There was a medium breeze on the return journey.

For the first time in Olympic history the runners were re-called at the first attempt to start, but at the second try the 46 runners were away. Two and a half laps and they left the Main Stadium led by a group running very fast. Nineteen hundred and fifty-two winner Zátopek was given a special cheer but few noticed the only Frenchman, Mimoun, who although two years older than Zátopek was like him in 1952, an experienced long-distance athlete but a marathon novice. At the age of 36 he was perhaps considered too old.

At 5 kilometres the field had spread out and in the lead after 16 mins. 25 secs. were Kanuti (Kenya), Lee (Korea) and Davies (South Africa). On their heels was a second group consisting of the two Russians, Filine and Ivanov, with Kotila and Oksanen of Finland, and Mimoun and F. Norris of Great Britain and Northern Ireland.

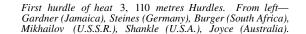
By the 10-kilometre post Kotila was in the lead ahead of Filine, Ivanov, Mimoun, Karvonen (Finland), Norris and Kanuti; behind this group came Oksanen, Perry (Australia), Mihalic (Yugoslavia), Zátopek, Lee, Nilsson and Nyberg of Sweden.

Another 5 kilometres and the leaders had changed again, the groups had come together, with Filine, Mimoun and Kelley (U.S.A.) in the lead but thirteen other runners were in close touch with them. The time at 15 kilometres was 50 mins. 37 secs.

The turning point was approached up a long ascent and on this hill Mimoun made a decisive effort, took the lead and stayed there for the rest of the race. At the 25-kilometre mark, only Karvonen and Mihalic were left of the leading group, and they were a minute behind Mimoun, 20 seconds later came a Japanese, Kawashima (who from forty-fourth position at 5 kilometres had run steadily through the field), then Nyberg closely followed by Zátopek. At 30 kilometres, Mimoun at 1 hr. 41 mins. 47 secs. was 72 seconds in front of Karvonen, Mihalic and Kawashima. Zátopek was fifth, 2 mins. 3 secs. behind Mimoun. Nyberg was falling back but Lee was advancing. The 35-kilometre post was passed by Mimoun in 1 hr. 59 mins. 34 secs., second was Mihalic, 8 seconds ahead of Karvonen but 38 seconds ahead of Kawashima. Zátopek was still fifth, sixth being Lee.

At 40 kilometres the leading place-getters were clearly defined and each divided by about a minute. Mimoun in 2 hrs. 17 mins. 30 secs. was 1 min. 14 secs. in front of Mihalic with Karvonen 53 seconds behind. Kawashima was a similar distance behind in fourth position—Lee and Zátopek had changed positions. Filine followed and then Nyberg and Nilsson.

Into the Main Stadium the leaders each completed their lap before the next runner appeared. Lee finished very strongly and passed Kawashima on the home stretch of the road. Thirty-three finished the course and only the last man was outside three hours. Trios from two countries finished particularly well, the Finnish three in third, tenth and thirteenth positions and the Swedish closely bunched in eighth, ninth and eleventh positions.







The three Medal winners of the 5,000 m. display their Medals after the award ceremony. From left—Pirie, Kouts and Ibbotson.

110 and 400 Metres Hurdles.—These races again confirmed the complete superiority of the American contestants, who made a clean sweep of the six medals. In the shorter distance, J. Davis for the second time shared the honour of a new Olympic record—in 1952 with Dillard and on this occasion with Calhoun—but each time received only a Silver Medal.

The longer race brought a new Olympic record time of 50.1 secs. established by Southern, who hurdled beautifully, in the first semi-final. Despite a strong breeze Glenn Davis equalled this time in the final.

3,000 Metres Steeplechase.—Twenty-three participants were divided into two heats, both of which were very keenly contested. The first saw the title-holder H. Ashenfelter (U.S.A.) fail to qualify. It was won by Rozsny6i (Hungary), World title-holder, and Disley (Great Britain and Northern Ireland) together in 8 mins. 46.6 secs. only one and a fifth seconds outside the 1952 record. The second heat winner was Shirley (Great Britain and Northern Ireland) by a yard or so from a former World record holder Rjichine (U.S.S.R.). Chromik (Poland) unfortunately had to withdraw.

The British three appeared the danger in the final. From the start Disley went to the front but Larsen (Norway) sprinted past to a lead of ten yards. At the bell Rozsnyói was in front with Larsen and Brasher (Great Britain and Northern Ireland) together on his heels. Taking the hurdle on the back straight, Brasher passed between the other two, opened up a gap, and running very strongly won by about fifteen yards in a new Olympic record time of 8 mins. 41.2 secs. and a personal best by six seconds. The first six all beat the previous record. The referee however, ruled that Brasher had caused interference to Larsen on the last lap and disqualified him. An appeal to the Jury was upheld on the grounds that the contact between the two was unintentional and did not affect their running. Brasher was therefore declared the winner. Brasher's win was probably the most surprising of the Games, both his teammates being considered more likely medallists, and it was his first win in any event of importance.

Relays.—In neither relay could any serious opposition be seen to the U.S.A. teams, and in winning the 4 x 100 metres race, for the ninth time, they created a new World and Olympic record of 39.5 secs. U.S.S.R. in finishing second equalled the previous best standing to the 1936 U.S.A. team.

Jamaica, 1952 winners of the 4 x 400 metres title, was represented by a completely new team which was unfortunately disqualified in the final for cutting in. The interest in this race lay in the minor placings in which there was a surprise in Australia taking second place and putting the more favoured British and German teams back to third and fourth.

Walks.—For the first time two road walks were held, the previous 10,000 metres race being substituted by a 20 kilometres road race, which was held over eight laps of road adjoining the Main Stadium in conditions which were ideally fine and mild with a light breeze. The clean sweep of medals by the U.S.S.R. trio was rather expected from their previous times. All three walked with excellent judgment and reserved their efforts for the crucial last few kilometres Ljunggren (Sweden) and Vickers (Great Britain and Northern Ireland) both made most determined efforts but could not challenge the leaders. Seventeen walkers representing seven countries finished, and four were disqualified.

The longest event of the Games, the 50 kilometres walk, was held in very warm weather, a hot north-westerly wind stirred up an appreciable amount of dust and the day was too hot for really fast times. The race started slowly. After 2 kilometres Read (New Zealand) took the lead for a short distance, but by 5 kilometres Maskinskov (U.S.S.R.) began to force the pace, and at 20 kilometres Allsopp (Australia) trying to keep with the leaders was disqualified. Maskinskov at 20 kilometres was nearly two minutes ahead of fellow Russian Lavrov and Italian Pamich. At the turn, Read had displaced Pamich in third position. Near to 35 kilometres, Lavrov was disqualified which put Read in second place, 2 mins. 18 secs. behind Maskinskov. Read now started his effort, and at 40 kilometres had reduced the deficit to 47 seconds. Soon after, he passed Maskinskov and was more than a minute ahead at 45 kilometres and walking very strongly continued to increase his lead right to the tape. Second place-getter Maskinskov was two and a quarter minutes behind, followed two minutes later by Ljunggren. Only six competitors bettered five hours which gives an indication of the trying conditions.



Heat 2, 1st round, 4 X 100 metres Relay. Australia, Germany and France.

#### Field

Decathlon.—From the first events it appeared that the struggle would lie between the two Americans, Campbell, and the World record holder Johnson. Campbell showed all-round greater ability and in seven events scored the higher points. His score of 1,124 for the time of 14 seconds in the 110 metres hurdles deserves particular mention. In two events—the pole vault, which was Campbell's only serious weakness, and javelin—they were both headed by third place-getter, Kouznetsov (U.S.S.R.). The margin between second and third was little more than 100 points and Johnson's early lead, gained in the two jumps and two runs, was being rapidly overtaken by Kouznetsov in the hurdles, discus, pole vault and javelin, but almost equal times in the 1,500 metres gained the Silver Medal for Johnson.

Campbell easily bettered Mathias' Helsinki record of 7,887.


An interesting entrant was Richards, the pole vault champion who withdrew after scoring in nine events.

High Jump.—Twenty-eight contestants met on the morning of the first day of the athletic contests and 22 cleared the qualifying height of 1.92 metres (6 ft. 3½ in.), to meet again in the afternoon. All cleared 1.86 metres (6 ft. 1 in.), but three failed at 1.92 (6 ft. 3½ in.) which they had cleared in the morning. Three more failed at 1.96 (6 ft. 5 in.) which was the highest jump for six other competitors. The field was now reduced to 10, half of whom failed above 2.00 metres (6 ft. 6¾ in.) and with 5 left, the contest began in earnest.

An unusual shot of the two pole vaults both in use, during the Decathlon competitions. At left can be seen the portable arena Scoreboard, and in foreground film unit personnel.



Darkness had fallen before High Jump Medals were presented.



Dumas (U.S.A.), who had already exceeded 7 feet in previous competition, was favourite but was challenged by Porter (Australia) and Kachkarov (U.S.S.R.) who, with Pettersson (Sweden) all cleared 2.06 metres (6 ft. 9 in.) and bettered the previous record. This was Pettersson's best but the three others all cleared the next rise to 2.08 metres (6 ft. 9¾ in.) but after then, Porter and Dumas were alone.

The bar went to 2.10 metres (6 ft. 10½ in.) and in the gathering darkness Dumas hit the bar, but was over clearly at the second try; Porter failed twice, struck the bar with his arm on the third try—it shivered, but stayed. Another two centimetres, two tries from each and two failures. Dumas at his third attempt was over; Porter with one try left took seven minutes before jumping—the bar shuddered and fell. So ended nearly seven hours of competition.

Dumas had one try at 2.14 metres (7 ft. 01/4 in.) but in the darkness he failed and gave up.

Long Jump.—The qualifying distance of 7.15 metres (23 ft. 5½ in.), although 5 centimetres less than at Helsinki, was beyond the capacity of more than half the 32 starters and only 13 took part in the competition proper. The two Americans, Bell and Bennett, out-jumped the field. Performances were generally higher than at Helsinki but did not endanger Owens' 1936 Olympic record.

Hop, Step, and Jump.—With 1952 Gold Medallist and World record holder Ferreira da Silva (Brazil) defending his title and from recent form better than four years before, the result appeared inevitable, but he was to receive a decided check from Einarsson (Iceland) and it was only by a superlative effort that he was able to keep his championship with Einarsson only 9 centimetres (3½ inches) behind. They both bettered Ferreira da Silva's 1952 record.

Pole Vault.—Five contestants from the field of 19 did not pass the qualifying height of 4.15 metres (13 ft. 7 inl/4). In the final trials one of the 14 qualifiers failed to record a jump, one was eliminated at 4 metres (13 ft. 11/2 in.), four at the qualifying height and a further four at 4.25 metres (13 ft. 111/4 in.). Three Americans and one Greek were left to dispute the four top placings—Richards, title-holder, improved on his previous record of 4.55 metres (14 ft. 111/4 in.) to take a successive Gold Medal. Gutowski at 4.53 metres (14 ft. 101/4 in.) was second and Roubanis (Greece) took the third place at 4.50 metres (14 ft. 9 in.). Mattos was fourth. The superior standard of the U.S.A. in this event was very pronounced.

Discus.—Again an all-American first, second, and third. Pharaoh (Great Britain and Northern Ireland) was able to get within inches of the third place-getter Koch, but all other competitors were several feet behind. The percentage of qualifiers was rather higher in this than in other field events. Only four out of twenty failed the qualifying distance of 47 metres (154 ft. 2¼ in.).

Hammer.—This event produced results far above Helsinki standard and the first six all bettered the record for that year which at the time was also a World record. Connolly (U.S.A.) was the winner (the first American to take the title since 1924), by the narrow margin of 16 centimetres (6 inches) over Krivonossov (U.S.S.R.).

Javelin.—Another set of remarkable results. Young (U.S.A.), the Helsinki winner, was eleventh and the first five all improved on his record. Danielsen (Norway), with a World record throw of 85.71 metres (281 ft. 2 in.) was 5.73 metres (18 ft. 9½ in.) in front of Sidlo (Poland) and established a new Olympic record by 11.93 metres (39 ft. 1½ in.). This and the hop, step, and jump were the only men's field event Gold Medals not won by contestants from the U.S.A.

Shot.—O'Brien (U.S.A.) broke his own 1952 record six times, commencing with his first effort, before finally winning with a put of 18.57 metres (60 ft. 11 in.) bettering the previous record by 1.16 metres (3 ft. 9½ in.). Neider (U.S.A.) was second and Skobla (Czechoslovakia) divided the American trio by taking third place from Bantum. All four improved on O'Brien's Helsinki record.



Kamamoto (Japan).



Olowu (Nigeria).





Chile). Tsakanikas (Greece).





Shirley Strickland with vociferous autograph seekers.

#### Women's Events—Track

100 Metres.—As the U.S.A. dominates the men's sprints, so from Australia comes a continuing line of women sprinters. In the second heat, Australia's Marlene Mathews equalled the Olympic record, and, in the next, 18-year-old Australian Betty Cuthbert had reduced this by one-tenth of a second to 11.4 secs. The World record holder, Shirley Strickland, was eliminated in her heat.

In the final, Cuthbert showed her finishing power and was a clear winner but Stubnick (Germany) and Mathews crossed the line almost together, Stubnick gaining the verdict.

200 *Metres*.—This was a repetition of the shorter sprint, the three placings were identical. Cuthbert was again a clear winner and equalled Marjorie Jackson's 1952 record. Australian Norma Croker was fourth.

80 Metres Hurdles.—The quality of the contestants was shown in the first heat when Centa Gastl (Germany) equalled the Olympic record. The next heat showed that Strickland's elimination in the 100 metres was no reflection on her hurdling ability, and in bettering the Olympic time of 10.9 secs. she dispelled any doubt as to fitness, although in the fourth heat Norma Thrower (Australia) equalled Strickland's time. In the first semi-final Strickland and Gisela Kohler (Germany) returned 10.8 secs. again. In the final, Strickland was ahead in the first few yards and, hurdling perfectly, reduced the Olympic time to 10.7 secs. Kohler and Thrower, second and third, were both one-tenth of a second slower than in their preliminaries.

4 x 100 *Metres Relay.*—Nine teams competed, divided into two heats of five and four. Heat 1 produced a tremendous struggle between Australia and Germany, both returning 44.9 secs. breaking World and Olympic records. Heat 2 was slower but Great Britain and Northern Ireland were able to beat the holders, U.S.A., by a yard.

The final was a great race. At the half-way mark, June Paul (Great Britain and Northern Ireland) was sent away in the lead. Germany was out of the race through poor change-overs. Into the home straight, Heather Armitage (Great Britain and Northern Ireland) was slightly ahead but Cuthbert's tremendous finishing sprint carried Australia into the lead in a new World and Olympic time of 44.5 secs. Both Great Britain and Northern Ireland in second place with a time of 44.7 secs., and U.S.A. third in 44.9 secs. were within the previous world best. Only Germany in sixth place was outside the 1952 Olympic record. So Australia took all sprint Gold Medals and Betty Cuthbert joined Marjorie Jackson and Fanny Blankers-Koen as one of the best-ever women sprinters.

#### Field

There was criticism that the qualifying standards set for these events were too low and from the few eliminations there would seem to be grounds for this criticism. This however did not apply to the discus.

High Jump.—The morning preliminaries eliminated one competitor only, although in the afternoon 8 of the field of 18 were eliminated at or very near to the qualifying height. The ten remaining competitors were all eliminated at three heights—three at 1. 64 metres (5 ft. 4½ in.), six at 1.67 metres (5 ft. 5¾ in.) which left only one competitor, Mildred McDaniel (U.S.A.), who showed great superiority as she went on alone to clear 1. 76 metres (5 ft. 9¼ in.), a new World and Olympic record.

Long Jump.—World record holder Elzbieta Krzesinska (Poland) equalled her own record of 6.35 metres (20 ft. 10 in.) to take first place 26 centimetres (10 inches) ahead of Willie White (U.S.A.). With the exception of Krzesinska, the standard was lower than was expected.

Discus.—In this event there were some surprise eliminations. Nina Ponomareva (U.S.S.R.), led in the first round but was immediately replaced by Earlene Brown (U.S.A.) and then Irina Begliakova (U.S.S.R.) took the lead. Olga Fikotova (Czechoslovakia) produced an excellent fifth throw of 53.69 metres (176 ft. 1½ in.) which gave her the Gold Medal. The first three all improved on Ponomareva's 1952 record.

Javelin.—This event produced several unexpected results. Inessa Iaounzem (U.S.S.R.) in her first throw in the afternoon headed the list with a fine throw of 51.63 metres (169 ft. 4½ in.) establishing a new Olympic record. She was not displaced from the lead and subsequently twice improved on her record, and with a last throw of 53.86 metres (176 ft. 8 in.), easily won the Gold Medal from Marlene Ahrens (Chile), who was one of the surprises of the competition. In the third place was World record holder Nadejda Koniaeva (U.S.S.R.) whose throw of 50.28 metres (164 ft. 11½ in.) was 5.20 metres (17 feet) less than her record. Dana Zatopková (1952 Gold Medallist) was fourth.

Shot.—1952 record holder, Galina Zybina (U.S.S.R.) was defending her title and her first throw in the competition proper beat her own record. When she subsequently twice improved on this throw it seemed that she would again win the contest. However, her fellow countrywoman Tamara Tychkevitch, in the last shot of the competition, produced an extraordinary effort with a put of 16.59 metres (54 ft. 5 in.). Marianne Werner (Germany) with 15.61 metres (51 ft. 2½ in.) beat Zinaida Doinikova (U.S.S.R.) by the small margin of 7 centimetres (2¾ inches) for third place.




Olga Gyarmati (Hungary) competing in her third Olympiad.

Centa Gastl (Germany) World record holder, leads over last hurdle in her heat of the 80 metres.



# LAY-OUT OF ATHLETIC ARENA



# KEY TO ARENA

A B C	<ul> <li>110 m. Hurdles start</li> <li>100 m. start</li> <li>80 m. Hurdles, 50 km. Walk and Marathon start</li> <li>Finish of all races and start of 400 m., 800 m., and 10,000 m.</li> </ul>	E F G H J	1,500 m. start 3,000 m. Steeplechase start 200 m., 5,000 m. start Water Jump High Jump Pole Vault	L M N O P	Long Jump Long Jump—Hop, Step, and Jump Discus Throw Hammer Throw Shot Put Javelin Throw
1 2	Parade Entrance Flame	3	Scoreboard	4	Royal Box

# TIME-TABLE FOR TRACK AND FIELD EVENTS

	Friday, 23rd November		Wednesday, 28th November
10 a.m. 10 a.m. 2.30 p.m. 2.30 p.m. 3.10 p.m. 4.10 p.m. 4.15 p.m. 5.05 p.m. 5.40 p.m. 6.00 p.m.	High Jump—Qualifying Trials Discus (Women)—Qualifying Trials 400 m. Hurdles—1st round High Jump Final 100 m.—1st round Discus (Women)—Final 800 m.—1st round 100 m.—2nd round 400 m. Hurdles—2nd round 10,000 m.—Final	10 a.m. 10 a.m. 2.30 p.m. 2.30 p.m. 2.50 p.m. 3.00 p.m. 3.30 p.m. 4.05 p.m. 4.45 p.m. 5.15 p.m. 5.35 p.m.	Shot Put—Qualifying Trials Javelin (Women)—Qualifying Trials 110 m. Hurdles—Semi-finals Shot Put—Final 20 km. Walk—Start 400 m.—1st round Javelin (Women)—Final 110 m. Hurdles—Final 5,000 m.—Final 80 m. Hurdles (Women) 400 m.—2nd round
	Saturday, 24th November		Thursday, 29th November
10 a.m. 10 a.m. 10 a.m. 1.30 p.m. 2.30 p.m. 2.45 p.m. 3.45 p.m. 3.50 p.m. 4.00 p.m. 4.40 p.m. 5.10 p.m. 5.30 p.m.	Pole Vault—Qualifying Trials Hammer Throw—Qualifying Trials Long Jump—Qualifying Trials 50 km. Walk—Start 400 m. Hurdles—Semi-finals Hammer Throw—Final 100 m. (Women)—1st round 100 m. Semi-finals Long Jump—Final 800 m. Semi-finals 100 m. (Women)—Semi-finals 400 m. Hurdles—Final 100 m.—Final	10 a.m. 11 a.m. 2.15 p.m. 3.00 p.m. 3.20 p.m. 4.00 p.m. 4.00 p.m. 4.30 p.m. 5.30 p.m. 5.30 p.m.	100 m.—Decathlon Long Jump—Decathlon (2 pools) Shot Put—Decathlon (2 pools) 400 m.—Semi-finals 200 m. (Women)—1st round High Jump—Decathlon Steeplechase—Final 1,500 m.—1st round 400 m.—Final 200 m. (Women)—Semi-finals 400 m.—Decathlon
	Monday, 26th November		Friday, 30th November
10 a.m. 1.30 p.m. 2.30 p.m. 3.25 p.m. 3.30 p.m. 3.50 p.m. 5.20 p.m. 5.40 p.m.	Javelin—Qualifying Trials Pole Vault—Final 200 m.—1st round Javelin—Final 800 m.—Final 5,000 m.—1st round 100 m. (Women)—Final 200 m.—2nd round	9 a.m. 10 a.m. 10 a.m. 1.15 p.m. 3.00 p.m. 4.35 p.m. 4.35 p.m. 5.15 p.m. 6.30 p.m.	110 m. Hurdles—Decathlon Discus—Decathlon Shot Put (Women)—Qualifying Trials Pole Vault—Decathlon (2 pools) Shot Put (Women)—Final 4 x 100 m. Relay—1st round Javelin—Decathlon 4 x 400 m. Relay—1st round 200 m. (Women)—Final 1,500 m.—Decathlon
1.30 p.m. 2.30 p.m. 3.25 p.m. 3.30 p.m. 3.50 p.m. 5.20 p.m.	Pole Vault—Final 200 m.—1st round Javelin—Final 800 m.—Final 5,000 m.—1st round 100 m. (Women)—Final	10 a.m. 10 a.m. 1.15 p.m. 3.00 p.m. 3.30 p.m. 4.15 p.m. 4.35 p.m. 5.15 p.m.	Discus—Decathlon Shot Put (Women)—Qualifying Trials Pole Vault—Decathlon (2 pools) Shot Put (Women)—Final 4 x 100 m. Relay—1st round Javelin—Decathlon 4 x 400 m. Relay—1st round 200 m. (Women)—Final

# 100 METRES

## Previous Olympic Winners

			sec.				sec.
1896	T. E. Burke	U.S.A.	12.0	1924	H. M. Abrahams	Great Britain	10.6
1900	F. W. Jarvis	U.S.A.	11.0	1928	P. Williams	Canada	10.8
1904	A.Hahn	U.S.A.	11.0	1932	E.Tolan	U.S.A.	10.3
1908	R. E. Walker	South Africa	10.8	1936	J.Owens	U.S.A.	10.3
1912	R. C. Craig	U.S.A.	10.8	1948	H.Dillard	U.S.A.	10.3
1920	C. W. Paddock	U.S.A.	10.8	1952	L.Remigino	U.S.A.	10.4

World Record: 10.1 secs. —

W. J. Williams (*U.S.A.*), Berlin, 1956 I. J. Murchison (*U.S.A.*), Berlin, 1956

Olympic Record: 10.3 secs.— E. Tolan (*U.S.A.*), 1932 J. Owens (*U.S.A.*), 1936 H. Dillard (*U.S.A.*), 1948

There were 73 entries from 34 nations; 65 participants from 31 nations

## FIRST ROUND

The first two in each heat qualified for the second round.

I	HEAT 1				HEAT 2	
<ol> <li>Murchison, I. J.</li> <li>Jarzembowski, J.</li> <li>Thorbjörnsson, H.</li> <li>Colarossi, M.</li> <li>Ahumada Rodriguez, R.</li> <li>Raja Azlam, B.N.A.</li> </ol>	U.S.A. Poland Iceland Italy Mexico Malaya	sec. 10.5 10.7 10.9 10.9 11.1 11.2	2. 3. 4. 5.	Agostini,M. Gnocchi,L. Erinle, T. A. Machado de Barros, J. Voradilok,V. Nigousse Robba	Trinidad Italy Nigeria Brazil Thailand Ethiopia	sec. 10.7 10.7 10.9 10.9 11.5 11.8
I	HEAT 3				HEAT 4	
<ol> <li>Rae,M.L.</li> <li>Khaliq, A.</li> <li>Steinbach,M.</li> <li>Romero,R.</li> <li>Iglesias, E.</li> </ol>	NewZealand Pakistan Germany Venezuela Cuba	10.7 10.8 10.8 10.9 11.3	2. 3. 4.	Nduga,B.K. Box,K.J. Ushio, K. Kesavan,S. Parrington, J. D.	Uganda Gt. Britain and N. Ireland Japan Singapore Canada	10.7 10.7 11.0 11.4 11.6
I	HEAT 5				HEAT 6	
<ol> <li>Foik, M.</li> <li>Tokarev,B.</li> <li>Galbiati,F.</li> <li>Robinson,T.A.</li> <li>Gosal, J.E.W.</li> <li>Roberts, J.</li> </ol>	Poland U.S.S.R. Italy Bahamas Indonesia Liberia	10.5 10.6 10.9 10.9 10.9 11.3	2. 3. 4. 5.	Germar,M. Land,R.C. Gardner, K. A. St. H. David, A. Putu,E. LegesseBeyene	Germany Australia Jamaica France Liberia Ethiopia	10.7 10.8 11.1 11.1 11.3 11.8
I	HEAT 7				HEAT 8	
<ol> <li>Bartenev, L.</li> <li>Goldoványi, B.</li> <li>Bonas, C.</li> <li>Carragher, C.</li> <li>Obi, T.</li> <li>Nilsen, B. H.</li> </ol>	U.S.S.R. Hungary Venezuela Australia Nigeria Norway	10.7 10.8 10.9 10.9 11.0	2. 3.	Hogan, H.D. Bonino, R. Varasdi, G. Kiyofuji, A.	Australia France Hungary Japan	10.5 10.8 10.8 10.8
I	HEAT 9			I	IEAT 10	
<ol> <li>Baker, W.T.</li> <li>Turton, E.</li> <li>Karuppiah, S.</li> <li>Tan, E.Y.</li> </ol>	U.S.A. Trinidad Malaya Singapore	10.7 11.1 11.3 11.4	2. 3. 4. 5.	Levenson, S. A. Fütterer, H. Pires Sobrinho, J. Goddard, J. Hunter, O. S. Raziq, G.	Canada Germany Brazil Trinidad British Guiana Pakistan	10.8 10.9 11.0 11.1 11.1 11.2
HI	EAT 11			H	IEAT 12	
<ol> <li>Ajado, E. A.</li> <li>Sandstrom, E. R.</li> <li>Harding, R. R.</li> <li>Sharif, M.</li> <li>Hailou Abbebe</li> <li>Wongchaoom, S.</li> </ol>	Nigeria Gt. Britain and N. Ireland Canada Pakistan Ethiopia Thailand	10.8 10.8 11.0 11.1 11.3 11.8	2. 3. 4.	Morrow, B. Konovalov, I. Segal, D. H. Vacharabhan, P. Lee, K. F.	U.S.A. U.S.S.R. Gt. Britain and N. Ireland Thailand Malaya	10.4 10.6 10.9 11.3 11.6

## SECOND ROUND

The first three in each heat qualified for the Semi-finals.

	The just inice in	· cocon .	can quantificat jor inc sen	ii jinterisi				
	HEAT 1	HEAT 2						
<ol> <li>Morrow, B.</li> <li>Agostini, M.</li> <li>Rae, M. L.</li> <li>Goldoványi, B.</li> <li>Fütterer, H.</li> <li>Land, R. C.</li> <li>Wind velocity :</li> </ol>	U.S.A. Trinidad NewZealand Hungary Germany Australia 1.4 metres/sec. opposing.	sec. 10.3§ 10.5 10.6 10.8 10.8 11.0	<ol> <li>Murchison, I. J.</li> <li>Khaliq, A.</li> <li>Konovalov, I.</li> <li>Gnocchi, L.</li> <li>Turton, E.</li> <li>Nguda, B. K.</li> <li>Wind v.</li> </ol>	U.S.A. Pakistan U.S.S.R. Italy Trinidad Uganda velocity: 0 metres/sec.	sec. 10.3§ 10.5 10.7 10.8 11.2 12.8			
	HEAT 3			HEAT 4				
<ol> <li>Hogan, H. D.</li> <li>Tokarev, B.</li> <li>Levenson, S. A.</li> <li>Jarzembowski, J.</li> <li>Ajado, E. A.</li> <li>Box, K. J.</li> </ol>	Australia U.S.S.R. Canada Poland Nigeria Gt. Britain and N. Ireland	10.5 10.7 10.8 10.8 10.9 11.3	<ol> <li>Baker, W. T.</li> <li>Germar, M.</li> <li>Foik, M.</li> <li>Bartenev, L.</li> <li>Bonino, R.</li> <li>Sandstrom, E. R.</li> </ol>	U.S.A. Germany Poland U.S.S.R. France Gt. Britain and N. Irela	10.4 10.6 10.6 10.6 10.8 nd 10.9			

## **SEMI-FINALS**


 ${\it The first three in each heat qualified for the Final.}$ 

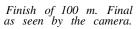
	SEMI-FINAL 1		SEMI-FINAL 2						
<ol> <li>Murchison, I. J.</li> <li>Agostini, M.</li> <li>Germar, M.</li> <li>Khaliq, A.</li> <li>Levenson, S. A.</li> <li>Konovalov, I.</li> </ol>	U.S.A. Trinidad Germany Pakistan Canada U.S.S.R.	sec. 10.5 10.5 10.6 10.6 10.7 10.8	<ol> <li>Morrow, B.</li> <li>Baker, W. T.</li> <li>Hogan, H. D.</li> <li>Rae, M. L.</li> <li>Foik, M.</li> <li>Tokarev, B.</li> <li>Wind velocity</li> </ol>	U.S.A. U.S.A. Australia NewZealand Poland U.S.S.R. 7: 1.1 metres/sec. oppor	sec. 10.3§ 10.4 10.5 10.5 10.6 10.7 sing.				


# **FINAL**

		sec.
1. MORROW, B.	U.S.A.	10.5
2. <b>BAKER, W. T.</b>	U.S.A.	10.5
3. <b>HOGAN, H. D.</b>	Australia	10.6
4. Murchison, I. J.	U.S.A.	10.6
5. Germar, M.	Germany	10.7
6. Agostini, M.	Trinidad	10.7
8 Equals Ob	vmnic Record	

100 m. Final. From left—Hogan (2), Germar (14), Morrow (55), Baker (54), Agostini (50), Murchison (56).







## 200 METRES

Previous Olympic Winners

			sec.
1900	J. W. B. Tewkesbury	U.S.A.	22.2
1904	A. Hahn	U.S.A.	21.6
1908	R. Kerr	Canada	21.6
1912	R. C. Craig	U.S.A.	21.7
1920	A. Woodring	U.S.A.	22.0
1924	J. V. Scholz	U.S.A.	21.6
1928	P. Williams	Canada	21.8
1932	E. Tolan	U.S.A.	21.2
1936	J. Owens	U.S.A.	20.7
	M. Patton	U.S.A.	21.1
1952	A. Stanfield	U.S.A.	20.7

World Record: 20 secs.—

D. W. Sime (U.S.A.), California, 1956

Olympic Record: 20.7 secs.— J. Owens (U.S.A.), 1936 A. Stanfield (U.S.A.), 1952

There were 81 entries from 36 nations; 67 participants from 32 nations.

### FIRST ROUND

The first two in each heat qualified for the second round.

	HEAT 1			HEAT 2	
<ol> <li>Telles da Conceicao, J.</li> <li>Germar, M.</li> <li>Ahumada Rodriguez, R.</li> <li>Spence, Melville</li> <li>Goudeau, J. P.</li> </ol>	Brazil Germany Mexico Jamaica France	sec. 21.5 21.8 21.9 21.9 22.0	<ol> <li>Haas, K.</li> <li>Janecek, V.</li> <li>Winston, D. F.</li> <li>Milkha Singh</li> <li>Ushio, K.</li> </ol>	Germany Czechoslovakia Australia India Japan	sec. 21.4 21.7 22.0 22.3 22.4
	HEAT 3			HEAT 4	
<ol> <li>Agostini, M.</li> <li>Lombardo, V.</li> <li>Konovalov, I.</li> <li>Trousil, J.</li> <li>Legesse Beyene</li> <li>Bumroongpruck, M. Roberts, J.</li> </ol>	Trinidad Italy U.S.S.R. Czechoslovakia Ethiopia Thailand Liberia	21.6 21.8 22.0 22.3 23.4	<ol> <li>Stanfield, A. W.</li> <li>D'Asnasch, S.</li> <li>Sharif, M.</li> <li>Hammer, F.</li> <li>Nigousse Robba Solorzano. A.</li> </ol>	U.S.A. Italy Pakistan Luxembourg Ethiopia Venezuela	21.5 22.2 22.2 22.7 23.7
	HEAT 5			HEAT 6	
<ol> <li>Khaliq, A.</li> <li>Rae, M. L.</li> <li>Pires Sobrinho, J.</li> <li>Robinson, T. A.</li> </ol>	Pakistan NewZealand Brazil Bahamas	21.1 21.4 21.6 21.6	<ol> <li>Akagi, K.</li> <li>Machado de Barros, J.</li> </ol>	Javan Brazil	22.1 22.2
<ul><li>5. Jakabfy, S.</li><li>6. Spence, Malcolm</li></ul>	Hungary Jamaica	21.8 21.7	‡	Time not taken. Disqualified.	

## FIRST ROUND—continued

	HEAT 7	sec.		HEAT 8	sec.
<ol> <li>Baker, W. T.</li> <li>Goldoványi, B.</li> <li>Nilsen, B. H.</li> <li>Hunter, O.</li> <li>Ghiselli, G.</li> <li>Hailou Abbebe</li> </ol>	U.S.A. Hungary Norway British Guiana Italy Ethiopia	21.8 21.9 22.2 22.4 22.5 23.0	<ol> <li>Mandlik, V.</li> <li>Hogan, H. D.</li> <li>Segal, D. H.</li> <li>Foreman, J. F.</li> <li>Kesavan, S.</li> <li>Lee, L. K. F.</li> </ol>	Czechoslovakia Australia Gt. Britain and N. Ireland Canada Singapore Malaya	21.6 21.8 d 22.1 22.2 23.0 23.7
	HEAT 9			HEAT 10	
1. Morrow, B. 2. Schmidt, E. 3. Gipson, G. C. 4. Kiyofuji, A. 5. Aziz, A.	U.S.A. Poland Australia Japan Pakistan	21.8 21.9 22.0 22.5 22.9	1. Tokarev, B. 2. Shenton, B. 3. Romero, R. 4. Jarzembowski, J. 5. Goddard, J. 6. Kivelä, E. O. 7. Nduga, B. K.	U.S.S.R. Gt. Britain and N. Irelan Venezuela Poland Trinidad Finland Uganda	21.6 d 21.7 21.8 21.9 22.3 22.5 †
	HEAT 11			HEAT 12	
1. Lissenko, C. 2. Rodriguez, I. 3. Sandstrom, E. R. 4. Rekola, P. J. 5. Parrington, J. D. 6. Srinaka, M. 7. Putu, E.	France Puerto Rico Gt. Britain and N. Ireland Finland Canada Thailand Liberia	21.8 21.9 d 22.1 22.1 22.4 †	<ol> <li>Pohl, L.</li> <li>Bartenev, L.</li> <li>Camus, Y.</li> <li>Vacharabhan, P.</li> <li>Estick, R. C.</li> </ol>	Germany U.S.S.R. France Thailand Jamaica	21.6 21.8 22.2 23.8 25.5

† Time not taken.

200 m. Final. Morrow (55) wins from Stanfield (88) with Agostini (50) fourth and Tokarev (59) fifth.





The six finalists near the finishing line.

### SECOND ROUND

The first three in each heat qualified for the Semi-finals.

	HEAT 1		HEAT 2	
1. Khaliq, A.	Pakistan	sec. 21.1	1. Stanfield, A. W. U.S.A.	sec. 21.1
2. Agostini, M.	Trinidad	21.1	2. Tokarev, B. U.S.S.R.	21.2
3. Pohl, L.	Germany	21.3	3. Telles da Conceicao, J. Brazil	21.3
4. Bartenev, L.	U.S.S.R.	21.4	4. Lombardo, V. Italy	21.4
<ol><li>Goldoványi, B.</li></ol>	Hungary	21.5	5. Akagi, K Japan	21.9
6. Schmidt, E.	Poland	21.6	Lissenko, C.	Retired
	HEAT 3		HEAT 4	
1. Baker, W. T.	U.S.A.	21.2	1. Morrow, B. U.S.A.	21.9
2. Mandlik, V.	Czechoslovakia	21.3	2. Rae, M. L. New Zealand	22.0
3. Haas, K.	Germany	21.5	3. Shenton, B. Gt. Britain and N. Ire	land 22.1
4. Hogan, H. D.	Australia	21.7	4. Janecek, V. Czechoslovakia	22.2
<ol><li>Rodriguez, I.</li></ol>	Puerto Rico	21.9	5. Machado de Barros, J. Brazil	23.7
6. D'Asnasch, S.	Italy	22.6		

## **SEMI-FINALS**

The first three in each heat qualified for the Final.

SE	MI-FINAL 1	,	SE	MI-FINAL 2	
1. Baker, W. T.	U.S.A.	sec. 21.1	1. Stanfield, A. W.	U.S.A.	sec. 21.2
2. Morrow, B.	U.S.A.	21.3	2. Agostini, M.	Trinidad	21.3
3. Telles da Conceicao,	J. Brazil	21.4	3. Tokarev, B.	U.S.S.R.	21.3
4. Khaliq, A.	Pakistan	21.5	4. Pohl, L.	Germany	21.5
5. Haas, K.	Germany	21.5	<ol><li>Mandlik, V.</li></ol>	Czechoslovakia	21.6
6. Rae, M. L.	New Żealand	21.5	6. Shenton, B.	Gt. Britain and N.	Ireland 21.9

## FINAL

		SCC.
1. MORROW, B.	U.S.A.	20.6*
2. STANFIELD, A. W.	U.S.A.	20.7
3. BAKER, W. T.	U.S.A.	20.9
4. Agostini, M.	Trinidad	21.1
5. Tokarev, B.	U.S.S.R.	21.2
6. Telles da Conceicao, J.	Brazil	21.3

\*New Olympic Record.

19 289



The four 400 m. Medallists.

## 400 METRES

### Previous Olympic Winners

			sec.
1896	T. E. Burke	U.S.A.	54.2
1900	M. W. Long	U.S.A.	49.4
1904	H. L. Hillman	U.S.A.	49.2
1908	W. Halswell	Great Britain	500
1912	C. D. Reidpath	U.S.A.	48.2
1920	B. G. D. Rudd	South Africa	49.6
1924	E. H. Liddell	Great Britain	47.6
1928	R. Barbutti	U.S.A.	47.8
1932	W. Carr	U.S.A.	46.2
1936	A. F. Williams	U.S.A.	46.5
1948	A. Wint	Jamaica	46.2
1952	G Rhoden	Iamaica	15.0

World Record: 45.2 secs.—

L. J. Jones (U.S.A.), California, 1956

Olympic Record: 45.9 secs.— V. G. Rhoden (Jamaica), 1952 H. McKenley (Jamaica), 1952

There were 56 entries from 27 nations; 42 participants from 23 nations.

### FIRST ROUND.

The first three in each heat qualified for the second round.

	HEAT 1			HEAT 2	
<ol> <li>Jones, L. W.</li> <li>Cockburn, M.</li> <li>Khan, A.</li> <li>Gratchev, K.</li> <li>Legesse Beyene Akagi, K.</li> </ol>	U.S.A. Canada Pakistan U.S.S.R. Ethiopia Japan	sec. 48.1 49.0 49.0 49.4 50.7 ‡	1. Tobacco, C. T. 2. Degats, J. 3. Lea, J. G. 4. Bartonjo Rotich 5. Aparicio, J. 6. Somblingo, P. 7. Perera, K.	Canada France U.S.A. Kenya Colombia Philippines Malaya	sec. 47.9 48.3 48.3 48.8 49.0 49.4 †
	HEAT 3			HEAT 4	
<ol> <li>Spence, M. C.</li> <li>Kühl, J.</li> <li>Jenkins, C. L.</li> <li>Hailou Abbebe</li> <li>Amu, A-K. O.</li> </ol>	South Africa Germany U.S.A. Ethiopia Nigeria	47.7 48.7 48.7 49.0 49.4	1. Hellsten, V. V. 2. Wheeler, M. K. V. 3. Kibet, B. 4. Sloan, L. de L. 5. Tongaram, S.	Finland Gt Britain and N. Ireland Kenya Canada Thailand	48.4 49.3 49.3 50.0 53.4
	HEAT 5			HEAT 6	
<ol> <li>Haas, K.</li> <li>Gipson, G. C.</li> <li>Salisbury, J. E.</li> <li>Milkha Singh</li> </ol>	Germany Australia Gt. Britain and N. Ireland India	47.2 47.7 447.7 48.9	<ol> <li>Ignatiev, A.</li> <li>Kerr, G. E.</li> <li>Haarhoff, P.</li> <li>Wanyoke, K. G.</li> </ol>	U.S.S.R. Jamaica France Kenya	48.6 49.7 49.8 50.6
	HEAT 7			HEAT 8	
<ol> <li>Gosper, R. K.</li> <li>Spence, Malcolm</li> <li>Rodriguez, I.</li> <li>Rasquin, G.</li> <li>Rahim Bin Ahmad, A.</li> <li>Johnson, G.</li> </ol>	Australia Jamaica Puerto Rico Luxembourg Malaya Liberia	48.0 48.2 48.8 50.6 50.8 54.8	<ol> <li>Higgins, F. P.</li> <li>Spence, Melville</li> <li>Martin du Gard, JP.</li> <li>Goodman, J. W.</li> <li>Bayene Ayanew</li> </ol>	Gt. Britain and N. Ireland Jamaica France Australia Ethiopia	47.9 47.9 48.3 48.5 51.3

<sup>†</sup> Time not taken. ‡ Disqualified.

### **SECOND ROUND**

The first three in each heat qualified for the Semi-finals.

	- · · · · · · · · · · · · · · · · · · ·		4 j j j		
	HEAT 1			HEAT 2	
<ol> <li>Jones, L. W. Salisbury, J. E.</li> <li>Rodriguez, I.</li> <li>Tobacco, C. T.</li> <li>Kühl, J.</li> </ol>	U.S.A. Gt. Britain and N. Puerto Rico Canada Germany	sec. 47.4 Ireland 47.4 47.5 47.7 48.0	<ol> <li>Ignatiev, A.</li> <li>Spence, Malcolm</li> <li>Higgins, F. P.</li> <li>Gipson, G. C.</li> <li>Degats, J.</li> <li>Cockburn, M.</li> </ol>	U.S.S.R. Jamaica Gt. Britain and N. Australia France Canada	sec. 46.8 47.4 Ireland 47.4 47.4 48.7 49.5
	HEAT 3			HEAT 4	
<ol> <li>Hellsten, V. V.</li> <li>Spence, M. C.</li> <li>Spence, Melville</li> <li>Haarhoff, P.</li> <li>Lea, J. G.</li> <li>Kibet, B.</li> </ol>	Finland South Africa Jamaica France U.S.A. Kenya	46.8 47.1 47.3 47.6 48.1 49.1	<ol> <li>Gosper, R. K.</li> <li>Haas, K.</li> <li>Jenkins, C. L.</li> <li>Kerr, G. E.</li> <li>Wheeler, M. K. V.</li> <li>Martin du Gard, JP</li> </ol>	Australia Germany U.S.A. Jamaica Gt. Britain and N. . France	46.7 47.3 47.5 47.7 Ireland 47.9 48.2

### **SEMI-FINALS**

The first three in each heat qualified for the Final.

SEMI-FINAL 1			SEMI-FINAL 2		
<ol> <li>Ignatiev, A.</li> <li>Spence, M. C.</li> <li>Jones, L. W.</li> <li>Spence, Melville</li> <li>Higgins, F. P.</li> <li>Rodriguez, I.</li> </ol>	U.S.S.R. South Africa U.S.A. Jamaica Gt. Britain and N. Puerto Rico	sec. 46.8 47.2 47.3 47.5 Ireland 47.7 47.7	<ol> <li>Jenkins, C. L.</li> <li>Hellsten, V. V.</li> <li>Haas, K.</li> <li>Gosper, R. K.</li> <li>Salisbury, J. E.</li> <li>Spence, Malcolm</li> </ol>	U.S.A. Finland Germany Australia Gt. Britain and N Jamaica	sec. 46.1 46.1 46.2 46.2 7. Ireland 47.3 47.4

## FINAL

1.	JENKINS, C. L.	U.S.A.	sec. 46.7
2.	HAAS, K.	Germany	46.8
3.	IGNATIEV, A.	U.S.S.R.	47.0
	HELLSTEN, V. V.	Finland	47.0
5.	Jones, L. W.	U.S.A.	48.1
6.	Spence, M. C.	South Africa	48.3

Finish of 400 m. Final. From left—Jenkins, Haas, Jones, Hellsten and Ignatiev.



### 800 METRES

### Previous Olympic Winners

			m.	
1896	E. H. Flack	Australia	2	11.0
	A. E. Tysoe	Great Britain	2	01.4
1904	J. D. Lightbody	U.S.A.	1	56.0
1908	M. W. Sheppard	U.S.A.	1	52.8
1912	J. E. Meredith	U.S.A.	1	51.9
1920	A. G. Hill	Great Britain	1	53.4
1924	D. G. A. Lowe	Great Britain	1	52.4
1928	D. G. A. Lowe	Great Britain	1	51.8
1932	T. Hampson	Great Britain	1	49.8
1936	J. Woodruff	U.S.A.	1	52.9
1948	M. Whitfield	U.S.A.	1	49.2
1952	M. Whitfield	U.S.A.	1	49.2

World Record: 1 m. 45.7 secs. .. R. Moens (*Belgium*), Oslo, 1955 Olympic Record: 1 m. 49.2 secs. .. M. Whitfield (*U.S.A.*), 1948 and 1952

There were 47 entries from 29 nations; 38 participants from 24 nations.

#### FIRST ROUND

The first three in each heat qualified for the Semi-finals.

	HEAT 1			HEAT 2
1. Boysen, A. 2. Rawson, M. A.	Norway Gt. Britain and N. Ireland	m. 1 1	s. 52.0 52.1	1. Courtney, T. W. <i>U.S.A.</i> I 52.7 2. Farrell, M. A. <i>Gt. Britain and N.</i> 1 52.8 <i>Ireland</i>
<ol> <li>Muroya, Y.</li> <li>Rasquin, G.</li> <li>Constantinidis, D.</li> <li>Rivera Paniagua, F.</li> <li>Mamo Wolde</li> </ol>	Japan Luxembourg Greece Puerto Rico Ethiopia	1 1 1 1	52.3 52.7 52.7 56.4 58.0	3. Depastas, E. Greece 1 53.1 4. MacMillan, D. R. T. Australia 1 53.4 5. Suzuki, S. Japan 1 54.1 6. Schmidt, P. Germany 1 55.6 7. Hari Chandra, M. Malaya 8. Clement, D. B. Canada 9. Jaiswang, P. Thailand
	HEAT 3			HEAT 4
1. Bailey, J. J. 2. Sowell, A. 3. Leva, E. 4. Sohan Singh 5. Fontecilla, E. 6. Dohrow, G. 7. Kiptalam, A. K. 8. Bayene Ayanew	Australia U.S.A. Belgium India Chile Germany Kenya Ethiopia	1 1 1 1 1	51.1 51.3 52.0 52.4 52.8 53.7	1. Nielsen, N. G.       Denmark       1 51.2         2. Spurrier, L. V.       U.S.A.       1 51.5         3. Butchart, B. E.       Australia       1 51.6         4. Baraldi, G.       Italy       1 51.9         5. Khan, A.       Pakistan       1 52.6         6. Sim, S. O.       Korea       1 55.5         7. Johnson, G.       Liberia       †
9. Perera, Kenneth	Malaya		†	† Time not taken.

Turning into the final straight, Sowell leads from Courtney (153), Johnson (137), Boysen (148), Spurrier (155) and Farrell (136).





Courtney wins by inches from Johnson, with Boysen third.

SEMI-FINAL 1

#### HEAT 5

		~ ~			m.	S
1.	Johnson, D. J. N.	Gt. Britain	and	Ν.	1	50.8
		Ireland				
	Djian, R.	France			1	51.1
3.	Szentgáli, L.	Hungary			1	51.8
4.	Sandoval, R.	Chile			1	51.9
5.	Richtzenhain, K. W.	Germany			1	53.3
6.	Mahmud, J.	Pakistan			1	59.5

## **SEMI-FINALS**

The first four in each heat qualified for the Final.  ${\tt SEMI-FINAL\ 2}$ 

		m.	S.			m.	S.
1. Courtney, T. W.	U.S.A.	1	53.6	1. Sowell, A.	U.S.A.	1	50.0
2. Spurrier, L. V.	U.S.A.	1	53.6	2. Boysen, A.	Norway	1	50.0
3. Farrell, M. A.	Gt. Britain and N.	1	53.7	3. Johnson, D. J. N.	Gt. Britain and N	V. 1	50.2
	Ireland				Ireland		
4. Butchart, B. E.	Australia	1	53.8	4. Leva, E.	Belgium	1	50.4
<ol><li>Szentgáli, L.</li></ol>	Hungary	1	53.9	5. Rawson, M. A.	Gt. Britain and N	<i>I</i> . 1	50.4
6. Muroya, Y.	Japan	1	54.5		Ireland		
				6. Djian, R.	France	1	50.7
				7. Bailey, J. J.	Australia	1	51.4
				8. Depastas, E.	Greece		†

#### **METRES** 1,500

## Previous Olympic Winners

			m.	S.				m.	S.
1896	E. H. Flack	Australia	4	33.2	1924	P. Nurmi	Finland	3	53.6
1900	C. Bennett	Great Britain	4	6.2	1928	H. E. Larva	Finland	3	53.2
1904	J. D. Lightbody	U.S.A.	4	5.4	1932	L. Beccali	Italy	3	51.2
1908	M. W. Sheppard	U.S.A.	4	3.4	1936	J. E. Lovelock	New Zealand	3	47.8
1912	A. N. S. Jackson	Great Britain	3	56.8	1948	H. Eriksson	Sweden.	3	49.8
1920	A. G. Hill	Great Britain	4	1.8	1952	J. Barthel	Luxembourg	3	45.2

World Record: 3 m. 40.6 secs.—

I. Rózsavölgyi (Hungary), Hungary, 1956

Olympic Record: 3 m. 45.2 sec.— J. Barthel (*Luxembourg*) 1952 R. McMillen (*U.S.A.*) 1952

There were 45 entries from 25 nations; 37 participants from 22 nations.

#### FIRST ROUND


The first four in each heat qualified for the Final.

HEAT 1		The first for	our	in each	heat qualified for the Final.			
1. Richtzenhain, W. K.   Germany   3   46.6   2. Wood, K.   Gt. Britain and N.   3   45.4		HEAT 1				HEAT 2		
4. Halberg, M. G.       New Zealand       3 47.2       4. Tábori, L.       Hungary       3 48.0         5. Rózsavölgyi, I.       Hungary       3 49.4       5. Ericsson, I. A. H.       Sweden       3 49.0         6. Ballieux, A.       Belgium       3 49.8       6. Sokolov, E.       U.S.S.R.       3 49.2         7. Jazy, M.       France       3 50.0       7. Depastas, E.       Greece       3 52.0         8. Wheeler, T. S.       U.S.A.       3 50.0       9. Dohrow, G.       Germany       3 58.0         10. Barthel, J.       Luxembourg       3 50.0       9. Dohrow, G.       Germany       3 58.0         11. Mamo Wolde       Ethiopia       3 51.0       11. Bowden, D. P.       U.S.A.       4 00.0         12. Leva, E.       Belgium       4 06.0       13. Sim, S.O.       Korea       4 09.0         1. Scott, N. I.       New Zealand       3 48.0       15. Srisombati, S.       Thailand       4 30.0         1. Scott, N. I.       New Zealand       3 48.6       5. Srisombati, S.       Thailand       4 30.0         2. Hewson, B. S.       Gt. Britain and N. 3 48.6       5. Srisombati, S.       Thailand       4 30.0         3. Sukhanov, S.       Luxe, E.       Sweden       3 48.6       5. Srisombati, S. <td>2. Jungwirth, S.</td> <td>Czechoslovakia</td> <td>3</td> <td>46.6 46.6</td> <td></td> <td>Gt. Britain and I</td> <td>3</td> <td>45.4</td>	2. Jungwirth, S.	Czechoslovakia	3	46.6 46.6		Gt. Britain and I	3	45.4
11. Mamo Wolde Ethiopia 3 51.0 11. Bowden, D. P. U.S.A. 4 00.0 12. Leva, E. Belgium 4 06.0 13. Sim, S.O. Korea 4 09.0 14. Mahmud, J. Pakistan 4 15.0 15. Srisombati, S. Thailand 4 30.0 15. Srisombati, S. Thailand 4 30.0 15. Waern, D. J. R. Sweden 3 48.6 5. Waern, D. J. R. Sweden 3 48.8 6. Baraldi, G. Taliulu 3 52.0 7. Soukhanov, S. U.S.S.R. 3 53.0 8. Walters, J. D. U.S.A. 3 55.0 9. Papavassiliou, G. Greece 3 57.0 10. Fontecilla, E. Chile 3 58.0	5. Rózsavölgyi, I. 6. Ballieux, A. 7. Jazy, M. 8. Wheeler, T. S. 9. Pipine, P-I.	New Zealand Hungary Belgium France U.S.A. U.S.S.R.	3 3 3 3	49.4 49.8 50.0 50.0 50.0	4. Tábori, L. 5. Ericsson, I. A. H. 6. Sokolov, E. 7. Depastas, E. 8. Salsola, O. A. T. 9. Dohrow, G.	Hungary Sweden U.S.S.R. Greece Finland Germany	3 3 3 3 3 3	48.0 49.0 49.2 52.0 55.0 58.0
1. Scott, N. I.       New Zealand       3 48.0         2. Hewson, B. S.       Gt. Britain and N. 3 48.0         Ireland       Ireland         3. Landy, J. M.       Australia 3 48.6         4. Nielsen, N. G.       Denmark 3 48.6         5. Waern, D. J. R.       Sweden 3 48.8         6. Baraldi, G.       Italy 3 52.0         7. Soukhanov, S.       U.S.S.R. 3 53.0         8. Walters, J. D.       U.S.A. 3 55.0         9. Papavassiliou, G.       Greece 3 57.0         10. Fontecilla, E.       Chile 3 58.0		Ethiopia			<ol> <li>Bowden, D. P.</li> <li>Leva, E.</li> <li>Sim, S. O.</li> <li>Mahmud, J.</li> </ol>	U.S.A. Belgium Korea Pakistan	4 4 4 4	00.0 06.0 09.0 15.0
4. Nielsen, N. G.       Denmark       3 48.6         5. Waern, D. J. R.       Sweden       3 48.8         6. Baraldi, G.       Italy       3 52.0         7. Soukhanov, S.       U.S.S.R.       3 53.0         8. Walters, J. D.       U.S.A.       3 55.0         9. Papavassiliou, G.       Greece       3 57.0         10. Fontecilla, E.       Chile       3 58.0	2. Hewson, B. S.	Gt. Britain and N. Ireland	3	48.0	15. Srisombati, S.	Thailand	4	30.0
11011 III alii, 5. Germany ++	4. Nielsen, N. G. 5. Waern, D. J. R. 6. Baraldi, G. 7. Soukhanov, S. 8. Walters, J. D. 9. Papavassiliou, G. 10. Fontecilla, E.	Denmark Sweden Italy U.S.S.R. U.S.A. Greece Chile	3 3 3 3 3	48.6 48.8 52.0 53.0 55.0 57.0 58.0				

## FINAL

		m.	S.
1. DELANY, R. M.	Ireland	3	41.2*
2. RICHTZENHAIN, W. K.	Germany	3	42.0
3. LANDY, J. M.	Australia	3	42.0
4. Tábori, Ĺ.	Hungary	3	42.4
5. Hewson, B. S.	Gt. Britain and N. Ireland	3	42.6
6. Jungwirth, S.	Czechoslovakia	3	42.6
7. Scott, N. I.	New Zealand	3	42.8
8. Boyd, I. H.	Gt. Britain and N. Ireland	3	43.0
9. Wood, K.	Gt. Britain and N. Ireland		†
10. Nielsen, N. G.	Denmark		+
11. Halberg, M. G.	New Zealand		+
12. Lincoln, M. G.	Australia		†
* New O	Olympic Record.		
	· 1		

<sup>†</sup> Time not taken. ‡‡ Did not finish.



The 1,500 metres field bunched for the sprint for the tape. From left—Landy, Richtzenhain, Hewson, Scott, Lincoln, Delany, Halberg.

1. Pirie, D. A. G.

HEAT 1

Ireland

Yugoslavia U.S.A.

Gt. Britain and N. 14 25.6

#### 5,000 **METRES**

#### Previous Olympic Winners

			m.	S.
1912	H. Kolehmainen	Finland	14	36.6
1920	J. Guillemot	France	14	55.6
1924	P. Nurmi	Finland	14	31.2
1928	V. Ritola	Finland	14	38.0
1932	L. Lehtinen	Finland	14	30.0
1936	G. Höckert	Finland	14	22.2
1948	G. Reiff	Belgium	14	17.6
1952	E.Zátopek	Czechoslovakia	14	6.6

World Record: 13 m. 36.8 secs. .. D. A. G. Pirie (Great Britain), Bergen, 1956 Olympic Record: 14 m. 6.6 secs. .. E. Zátopek (Czechoslovakia), 1952

There were 34 entries from 19 nations; 23 participants from 13 nations.

#### FIRST ROUND

The first five in each heat qualified for the Final.

HEAT 2

Australia U.S.S.R.

1. Lawrence, A. C.

4. Ibbotson, G. D.

Kouts, V.
 Tábori, L.

s. 14.6 15.4 18.6

18.8

14





Kouts leads from the three Englishmen, Pirie, Ibbotson and Chataway (hidden).

## FINAL

\* New Olympic Record. ‡‡ Did not finish.

71 G G B	m.	S.
	13	39.6*
Gt. Britain and N. Ireland	13	50.6
Gt. Britain and N. Ireland	13	54.4
Hungary	14	03.4
Australia	14	04.6
Hungary	14	09.8
Kenya	14	19.0
Denmark	14	21.0
U.S.S.R.	14	22.4
U.S.S.R.	14	22.4
Gt. Britain and N. Ireland	14	28.8
Germany	14	31.8
U.S.A.	:	‡‡
Yugoslavia	Í	‡‡
	Hungary Australia Hungary Kenya Denmark U.S.S.R. U.S.S.R. Gt. Britain and N. Ireland Germany U.S.A.	U.S.S.R. Gt. Britain and N. Ireland Gt. Britain and N. Ireland 13 Gt. Britain and N. Ireland 13 Hungary 14 Hungary 14 Kenya 14 Denmark 14 U.S.S.R. 14 U.S.S.R. 14 Gt. Britain and N. Ireland 14 Germany 14 U.S.A.



The start of the 10,000 metres.

#### 10,000 **METRES**


#### Previous Olympic Winners

			m.	s.
1912	H. Kolehmainen	Finland	31	20.8
1920	P. Nurmi	Finland	31	45.8
1924	V. Ritola	Finland	30	23.2
1928	P. Nurmi	Finland	30	18.4
1932	J. Kusocinski	Poland	30	11.4
1936	I. Salminen	Finland	30	15.4
1948	E. Zátopek	Czechoslovakia	29	59.6
1952	E. Zátopek	Czechoslovakia	29	17.0

World Record: 28 m. 42.8 sees. .. S. Iharos (Hungary), Hungary, 1956

Olympic Record: 29 m. 17.0 sees. .. E. Zátopek (Czechoslovakia), 1952

There were 35 entries from 19 nations; 25 participants from 15 nations.



\* New Olympic Record. † Time not taken.

## Did not finish.



Mr. Avery Brundage presents the Medals.



## MARATHON

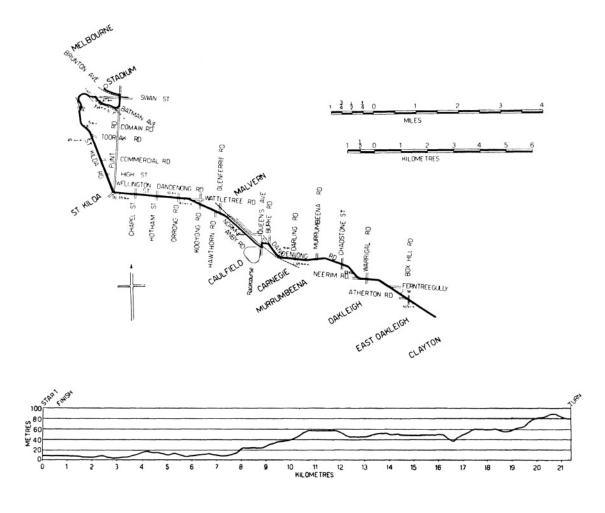
Previous Olympic Winners

			h.	m.	s.
1896	S. Louis	Greece	2	58	50.0
1900	M. Theato	France	2	59	45.0
1904	T. J. Hicks	U.S.A.	3	28	53.0
1908	J. J. Hayes	U.S.A.	2	55	18.4
1912	K. K. McArthur	South Africa	2	36	54.8
1920	H. Kolehmainen	Finland	2	32	35.8
1924	A. Stenroos	Finland	2	41	22.6
1928	El Ouafi	France	2	32	57.0
1932	J. C. Zabala	Argentine	2	31	36.0
1936	K.Son	Japan	2	29	19.2
1948	D. Cabrera	Argentine	2	34	51.6
1952	E. Zátopek	Czechoslovakia	2	23	3.2

There is no official world record for this event.

Olympic Record: 2 h. 23 m. 3.2 sec. .. E. Zátopek (Czechoslovakia), 1952.

#### MAP OF COURSE





The Marathon field on the track before leaving the Stadium.

# RESULT

There were 48 entries from 24 nations; 46 participants from 23 nations.

				h.	m.	s.
1.	MIMOUN, A.	France		2	25	00
	MIHALIC, F.	Yugoslavia		2	26	32
	KARVONEN, V. L.	Finland			27	47
	Lee, C. H.	Korea		$\frac{7}{2}$	$\overline{28}$	45
	Kawashima, Y.	Japan		2 2 2 2 2	29	19
	Zátopek, E.	Czechoslovakia		$\tilde{2}$	29	34
	Filine, I.	U.S.S.R.		2	30	37
	Nyberg, J. E.	Sweden		$\overline{2}$	31	12
9.	Nilsson, T. H.	Sweden		2	33	33
	Oksanen, E. I.	Finland		$\bar{2}$	36	10
	Waide, A.	Sweden		2	36	21
	Choi, C. S.	Korea		2	36	53
	Kotila, P. E.	Finland		2	38	59
14.	Davies, M. J.	South Africa		2 2 2 2 2 2 2 2 2	39	48
	Hicks, H. J.	Gt. Britain and N. I	reland	2	39	55
16.	Hamamura, H.	Japan		2	40	53
17.	Richards, A. W.	New Zealand		2	41	34
	Russell, J.	Australia		2 2 2 2	41	44
	Beckert, L.	Germany		2	42	10
	Costes, N.	U.S.A.		2	42	20
21.	Kelley, J. J.	U.S.A.		2 2 2 2 2 2 2	43	40
	Aslam, M.	Pakistan		2	44	33
	Gruber, A.	Austria		2	46	20
	Van Den Driessche, A.	Belgium		2	47	18
	Ollerenshaw, K.	Australia		2	48	12
	Myitung, N.	Burma		2	49	32
27.	Kantorek, P.	Czechoslovakia		2	52	05
	Hartung, K.	Germany		2	52	14
	Bashay Feleke	Ethiopia		2	53	37
	Rashid, A.	Pakistan		2 2 2	57	47
	Kanuti, A. S.	Kenya		2	58 58	42 49
	Gebre Birkay	Ethiopia		3		
33.	Hiroshima, K. Lavelli, G. F.	Japan Malu		3	04	17
	Barnard, J. H.	Italy South Africa			##	
	Clark, R. S.	Gt. Britain and N. I	reland			
	Fontecilla, E.	Chile	reiuna		44	
	Baghbanbashi, A.	Iran			##	
	Grichaev, B.	U.S.S.R.			++	
	Perry, L. J.	Australia			‡‡ ‡‡	
	Silva, J.	Chile			++	
	Ivanov, A.	U.S.S.R.			##	
	Porbadnik, K.	Germany			++	
	Norris, F.	Gt. Britain and N. I	reland		## ## ##	
	Lim, W. D.	Korea			##	
	Thackwray, D. A.	U.S.A.			‡‡	
		++ Did not finish.			77	

‡‡ Did not finish.



One lap completed . . . the field strings out.

## PLACINGS AND TIMES AT EACH 5 KILOMETRES

	5 Kilometres				10 Kilometres				15 Kilometres		
1.	Kanuti, A. Lee, C.	m. 16 16	s. 25 25		Kotila, P. Mimoun, A.	m. 33 33	s. 30 32		Mimoun, A. Filine, I.	m. 50 50	s. 37 37
,,	Davies, M.	16	25	,,	Filine, I.	33	32	,,	Kelley, J.	50	37
4.	Kotila, P.	16	28		Ivanov, A.	33	32	4.	Kotila, P.	50	38
,,	Mimoun, A.	16	28	5.	Norris, F.	33	34	,,	Norris, F.	50	38
,,	Filine, I.	16	28	,,	Karvonen, V.	33	34	,,	Mihalic, F.	50	39
,,	Ivanov, A.	16	28		Kanuti, A.	33	34	,,	Ivanov, A.	50	39
,,	Norris, F.	16	28	8.	Mihalic, F.	33	35	,,	Nyberg, J.	50	39
,,	Oksanen, E.	16	28	,,	Oksanen, E.	33	35	9.	Karvonen, V.	50	40
10.	Karvonen, V.	16	30		Perry, L.	33	35	,,	Fontecilla, E.	50	40
,,	Mihalic, F.	16	30		Nyberg, J.	33	37	11.	Zátopek, E.	50	42
,,	Perry, L.	16	30		Zátopek, E.	33	37	1,2	Oksanen, E.	50	42
,,	Kelley, J.	16	30		Nilsson, T.	33	37		Perry, L.	50	44
,,	Barnard, J.	16	30		Lee, C.	33	37		Kantorek, P.	51	06
1,0	Russell, J.	16	30	15.	Kelley, J.	33	47		Ollerenshaw, K.	51	12
	Nyberg, J.	16	31	,,	Kantorek, P.	33	47		Kanuti, A.	51	16
1/.	Zátopek, E. Nilsson, T.	16 16	34 34	12	Hiroshima, K. Ollerenshaw, K.	33 33	47 49		Lim, W. Hiroshima, K.	51 51	17 21
,,	Hicks, H.	16	34	10.	Hicks, H.	33	49		Silva, J.	51	24
,,	Beckert, L.	16	34	,,	Beckert, L.	33	49		Nilsson, T.	51	25
,,	Grichaev, B.	16	34	21	Fontecilla, E.	33	51		Lee, C.	51	31
,,	Waide, A.	16	34		Silva, J.	33	51	21.	Costes, N.	51	31
,,	Hartung, K.	16	34	,,	Davies, M.	33	51	23	Davies, M.	51	32
24.	Kantorek, P.	16	36	24.	Grichaev, B.	34	00		Choi, C.	51	43

### ATHLETICS

5 Kilometres—continued			10 Kilometres—continued			15 Kilometres—continued	15 Kilometres—continued		
	m. s			m.	s.		m.	s.	
25. Ollerenshaw, K.	16 3	7 24.	Barnard, J.	34	00	25. Hicks, H.	51	52	
" Bagbanbashi, A.	16 3	_	Lim, W.	34	02	26. Beckert, L.	51	57	
27. Hiroshima, K.	16 3	3	Waide, A.	34	02		52	00	
" Silva, J.	16 3		Thackwray, D.	34	02	" Grichaev. B.	52	00	
" Fontecilla, E.	16 3		Costes, N.	34	09	29. Russell, J.	52	05	
"Lim, W.	16 3		Choi, C.	34	09	30. Barnard, J.	52	09	
" Clark, R.	16 3		Russell, J.	34	13	31. Kawashima, Y.	52	10	
" Bashay Feleke	16 3	• • • • • • • • • • • • • • • • • • • •	Clark, R.	34	13	" Thackwray, D.	52	10	
" Gebre Birkay	16 3	- ,,	Bagbanbashi, A.	34	13	33. Van Den Driessche, A.	52	58	
34. Thackwray, D.	16 40		Van Den Driessche, A.	34	15	34. Clark, R.	52	59	
35. Van Den Driessche, A.	16 4		Lavelli, G.	34	15	" Hamamura, H.	52	59	
36. Choi, C.	16 40		Kawashima, Y.	34	59	36. Bagbanbashi, A.	53	13	
37. Costes, N.	16 49	, "	Hartung, K.	34	59	37. Richards, A.	53	14	
38. Aslam, M.	16 59	50.	Hamamura, H.	35	00		53	26	
39. Lavelli, G.	17 00	•••	Richards, A.	35	00	39. Porbadnik, K.	53	27	
40. Richards, A.	17 1		Porbadnik, K.	35	10	40. Myitung, N.	53	59	
" Myitung, N.	17 1		Bashay Feleke	35	11		54	08	
" Rashid, A.	17 1	72.	Myitung, N.	35	17		54	48	
43. Porbadnik, K.	17 18		Rashid, A.	35	24		55	29	
44. Kawashima, Y.	17 20		Gebre Birkay	35	37		55	33	
45. Hamamura, H.	17 20		Aslam, M.	36	18		55	42	
46. Gruber, A.	17 24	,,	Gruber, A.	36	18	46. Gebre Birkay	57	11	



## Placings and Times at Each 5 Kilometres—continued

Crossing the Yarra River. From left: Davies (32), Kanuti (24), Bashay Feleke (43), Barnard (31), Filine (39), Kotila (11), Mimoun (13), Mihalic (42), Waide (35), Ivanov (41) Lee (26), Berry (2), Fontecilla (6), Hiroshima (23).





The field enters St. Kilda Road.

The leading group at 15 kilometres.





Zátopek receives encouragement.

Approaching the turn. Mimoun about to take the lead from Kelley.



## Placings and Times at each 5 Kilometres—continued

35 Kilometres			40 Kilometres				
35 Kilometres  1. Mimoun, A. 2. Mihalic, F. 3. Karvonen, V. 4. Kawashima, Y. 5. Zátopek, E. 6. Lee, C. 7. Filine, I. 8. Nyberg, J. 9. Nilsson, T. 10. Choi, C. 11. Oksanen, E. 12. Davies, M. 13. Waide, A. 14. Kotila, P. 15. Costes, N. 16. Richards, A. 17. Hicks, H. 18. Van Den Driessche, A.	h. 1 2 2 2 2 2 2 2 2 2 2 2 2 2 2 2 2 2 2	m. 59 00 00 01 01 02 03 05 05 06 08 08 09 09 10 11	s. 34 50 58 36 56 52 05 39 05 46 17 12 36 40 51 32 35 42		h. 2 2 2 2 2 2 2 2 2 2 2 2 2 2 2 2 2 2 2	m. 17 18 19 20 20 21 22 22 25 26 27 28 30 30 31 31 32 32	s. 30 44 37 35 56 15 35 58 11 34 29 10 02 36 10 55 18 26
21. Grichaev, B. 22. Russell, J. 23. Kelley, J. 24. Ollerenshaw, K. 25. Kantorek, P. 26. Myitung, N. 27. Aslam, M. 28. Barnard, J. 29. Gruber, A. 30. Rashid, A. 31. Hartung, K. 32. Bashay Feleke 33. Gebre Birkay 34. Kanuti, A. 35. Hiroshima, K.	2 2 2 2 2 2 2 2 2 2 2 2 2 2 2 2 2 2 2	12 13 13 16 16 16 17 17 19 21 21 24 25 31	18 06 37 11 24 31 11 56 53 39 56 58 24 30	22. Aslam, M. 23. Van Den Driessche, A. 24. Gruber, A. 25. Ollerenshaw, K. 26. Myitung, N. 27. Kantorek, P. 28. Hartung, K. 29. Bashay Feleke 30. Rashid, A. 31. Kanuti, A. 32. Gebre Birkay 33. Hiroshima, K.	2 2 2 2 2 2 2 2 2 2 2 2 2 2 2 2 2 2 2	36 37 37 38 39 40 42 44 46 48 48 53	15 01 47 34 03 29 56 05 00 20 56 59



Karvonen, Mimoun and Mihalic with their awards.

## 110 METRES HURDLES

#### Previous Olympic Winners

			sec.
1896	T. P. Curtis	U.S.A.	17.6
1900	A. C. Kraenzlein	U.S.A.	15.4
	F. W. Schule	U.S.A.	16.0
1908	F. C. Smithson	U.S.A.	15.0
1912	F. W. Kelly	U.S.A.	15.1
	E. Thomson	Canada	14.8
	D. Kinsey	U.S.A.	15.0
1928	S. J. M. Atkinson	South Africa	14.8
1932	G. Saling	U.S.A.	14.6
1936	F. G. Towns	U.S.A.	14.2
1948	W. Porter	U.S.A.	13.9
1952	H. Dillard	U.S.A.	13.7

World Record: 13.4 secs.—

J. W. Davis (U.S.A.), California, 1956

Olympic Record: 13.7 secs.—

H. Dillard (U.S.A.), 1952

J. Davis (U.S.A.), 1952

There were 25 entries from 16 nations; 24 participants from 15 nations. The event was over 10 flights of hurdles each 3 ft. 6 in. (106 cm.) high.

### FIRST ROUND

The first three in each heat qualified for the Semi-finals.

HE	EAT 1		HEAT 2			
1. Davis, J. W. 2. Roudnitska, E. 3. Raziq, G. 4. Kinsella, E. F. 5. Doubleday, K. L.	U.S.A. France Pakistan Ireland Australia	s. 14.0 14.3 14.5 14.6 14.8	<ol> <li>Calhoun, L. Q.</li> <li>Lorger, S.</li> <li>Bernard, J-C.</li> <li>Parker, F. J.</li> </ol>	U.S.A. Yugoslavia France Gt. Britain and N. Ireland	s. 14.1 14.6 14.7 14.8	
6. Guillermo Zapata	Colombia	15.3	<ul><li>5. Chittick, J.</li><li>6. Kalim, K.</li></ul>	Australia Pakistan	14.9 16.1	
HE	AT 3		HEAT 4			
<ol> <li>Shankle, J. W.</li> <li>Steines, B.</li> <li>Burger, M. D.</li> <li>Mikhailov, A.</li> <li>Gardner, K. A. St. H.</li> <li>Joyce, J. R.</li> </ol>	U.S.A. Germany South Africa U.S.S.R. Jamaica Australia	14.0 14.3 14.4 14.5 14.6 14.7	<ol> <li>Lauer, M.</li> <li>Iglesias, E.</li> <li>Stoliarov, B.</li> <li>Hildreth, P. B.</li> <li>Cambadellis, J.</li> <li>Siri Chand Ram</li> </ol>	Germany Cuba U.S.S.R. Gt. Britain and N. Ireland Greece India	14.2 14.3 14.3 14.5 15.1 15.2	

#### **SEMI-FINALS**

The first three in each heat qualified for the Final.

SEMI-FINAL 2

SEMI-FINAL 1

		e			c
1. Davis, J. W.	U.S.A.	14.0	<ol> <li>Calhoun, L. Q.</li> </ol>	U.S.A.	1 <sup>s</sup> .(
2. Lauer, M.	Germany	14.4	2. Shankle, J. W.	U.S.A.	14.0
3. Lorger, S.	Yugoslovia	14.6	3. Stoliarov, B.	U.S.S.R.	14.5
1 Inlesias F	Cuba	14.6	1 Steines R	Germany	14.5

<sup>4.</sup> Iglesias, E.5. Roudnitska, E.6. Burger, M. D. 4. Steines, B.5. Raziq, G.6. Bernard, J-C. Cuba Germany France South Africa Pakistan France

### FINAL

		S.
1. CALHOUN, L. Q.	U.S.A.	13.5*
2. DAVIS, J. W.	U.S.A.	13.5*
3. SHANKLE, J. W.	U.S.A.	14.1
4. Lauer, M.	Germany	14.5
5. Lorger, S.	Yugoslavia	14.5
6. Stoliarov. B.	U.S.S.R.	14.6

Wind velocity: 1.9 metres sec. opposing.

<sup>\*</sup> New Olympic Record.



Over the second Hurdle. From left—Lauer, Davis, Stoliarov, Lorger, Calhoun and Shankle



### 400 METRES HURDLES

#### Previous Olympic Winners

		sec.
J. W. B. Tewkesbury	U.S.A.	57.6
H. L. Hillman	U.S.A.	53.0
C. J. Bacon	U.S.A.	55.0
F. F. Loomis	U.S.A.	54.0
F. M. Taylor	U.S.A.	52.6
Lord Burghley	Great Britain	53.4
R. M. N. Tisdall	Ireland	51.8
G. Hardin	U.S.A.	52.4
R. Cochran	U.S.A.	51.1
C. Moore	U.S.A.	50.8
	C. J. Bacon F. F. Loomis F. M. Taylor Lord Burghley R. M. N. Tisdall G. Hardin R. Cochran	H. L. Hillman C. J. Bacon F. F. Loomis C. J. W.S.A. F. M. Taylor Lord Burghley Great Britain G. Hardin U.S.A.

World Record: 49.5 secs.—G. Davis (U.S.A.), Los Angeles, 1956.

Olympic Record: 50.8 secs.—C. Moore (U.S.A.), 1952.

There were 32 entries from 20 nations; 28 participants from 18 nations. The event was over 10 flights of hurdles, each 3 ft. (91.4 cm.) high.

#### FIRST ROUND

The first two in each heat qualified for the Semi-finals.

HEAT 1			HEAT 2			
1. Davis, G. A. 2. Lean, D. F. 3. Ogushi, K. 4. De Jesus, O. 5. Somblingo, P.	U.S.A. Australia Japan Puerto Rico Philippines	51.3 51.4 53.2 54.0 54.5	<ol> <li>Southern, S. E.</li> <li>Kane, H.</li> <li>Goodacre, G. C.</li> <li>Kalim, K.</li> <li>Jagdev Singh</li> </ol>	U.S.A. Gt. Britain and N. Ireland Australia Pakistan India	51.3 51.8 52.5 55.1 55.2	
HEAT 3			H	EAT 4		
<ol> <li>Culbreath, J.</li> <li>Cury, G.</li> <li>Aparicio, J.</li> <li>Farrell, T. S.</li> <li>Yaqub, M.</li> <li>Tsai Cheng-Fu</li> </ol>	U.S.A. France Colombia Gt. Britain and N. Ireland Pakistan Republic of China	50.9 51.6 52.0 52.7 53.1 54.6	<ol> <li>Parker, R.</li> <li>Cambadellis, J.</li> <li>Francis, A.</li> </ol>	Australia Greece Puerto Rico	53.5 53.7 54.3	
HEAT 5			Н	EAT 6		
<ol> <li>Litouev, I.</li> <li>Potgieter, G. C.</li> <li>Mildh, S. O.</li> <li>Yankoff, A.</li> <li>Lambrechts, M.</li> </ol>	U.S.S.R. South Africa Finland France Belgium	51.6 52.0 52.1 53.1 54.0	<ol> <li>Iouline, A.</li> <li>Savel, I.</li> <li>Shaw, R. D.</li> <li>Laurindo dos Santos, U.</li> </ol>	U.S.S.R. Rumania Gt. Britain and N. Ireland Brazil	52.1 52.2 52.5 53.8	

#### **SEMI-FINALS**

 ${\it The first three in each Semi-final qualified for the Final.}$ 

SEN	1I-FINAL 1		SEMI-FINAL 2			
1. Southern, S. E. 2. Davis, G. A. 3. Potgieter, G. C. 4. Cury, G. 5. Iouline, A. 6. Parker, R.	U.S.A. U.S.A. South Africa France U.S.S.R. Australia	\$0.1* 50.7 51.3 51.5 51.7 52.6	<ol> <li>Culbreath, J.</li> <li>Lean, D. F.</li> <li>Litouev, I.</li> <li>Savel, I.</li> <li>Kane, H.</li> <li>Cambadellis, J.</li> </ol>	U.S.A. Australia U.S.S.R. Rumania G1. Britain and N. Ireland Greece	50.9 51.4 51.8 52.0 52.7	

### FINAL

1. DAVIS, G. A.	U.S.A.	50.18
2. SOUTHERN, S. E.	U.S.A.	50.8
3. CULBREATH, J.	U.S.A.	51.6
4. Litouev, I.	U.S.S.R.	51.7
5. Lean, D. F.	Australia	51.8
6. Potgieter, G. C.	South Africa	56.0
* N O1	· D i	

<sup>\*</sup> New Olympic Record. § Equals Olympic Record.



Davis in the lead from Southern.





Heat 1. Rozsnyói, Larsen and Disley through the water for the last time.

# 3,000 METRES STEEPLECHASE

### Previous Olympic Winners

			m.	S.
1920	P. Hodge	Great Britain	10	0.4
1924	V. Ritoľa	Finland	9	33.6
1928	T. A. Loukola	Finland	9	21.8
1932	V. Iso-Hollo	Finland	10	33.4
1936	V. Iso-Hollo	Finland	9	3.8
1948	T. Sjöstrand	Sweden	9	4.6
1952	H. Åshenfelter	U.S.A.	8	45.4

World Record: 8 m. 35.6 secs.—S. Rozsnyói (Hungary), Budapest, 1956.

Olympic Record: 8 m. 45.4 secs.—H. Ashenfelter (U.S.A.), 1952.

There were four flights of hurdles each 3 ft. (91.4 cm.) high and one water jump in each lap.

There were 24 entries from 13 nations; 23 participants from 13 nations.

## FIRST ROUND

The first five in each heat qualified for the Final.

HEAT 1				HEAT 2			
		m.	S.		m.	s.	
<ol> <li>Rozsnyói, S.</li> </ol>	Hungary	8	46.6	1. Shirley, E. Gt. Britain and	8	52.6	
2. Disley, J. I.	Gt. Britain	and 8	46.6	N. Ireland			
•	N. Ireland			2. Rjichine, S. U.S.S.R.	8	53.0	
3. Larsen, E.	Norway	8	46.8	3. Laufer, H. Germany	8	53.0	
4. Jones, C. N.	US.A.	8	47.4	4. Brasher, C. W. Gt. Britain and	8	53.8	
5. Krzyszkowiak, Z.	Poland	8	48.0	N. Ireland			
<ol><li>Ashenfelter, H.</li></ol>	U.S.A.	8	51.0	5. Robbins, N. J. Australia	8	55.4	
7. Vlasenko, V.	U.S.S.R.	8	55.0	6. Tjörnebo, G. Sweden	9	02.0	
8. Papavassiliou, G.	Greece	8	55.6	7. Auer, I. K. Finland	9	04.0	
9. Kadiaikine, E.	U.S.S.R.	9	09.6	8. Jeszenszki, L. Hungary	9	04.2	
10. Thomas, G. E.	Australia	9	09.8	9. Coleman, P. Y. U.S.A.	9	10.0	
11. Rinteenpää, O. O.	Finland	9	10.0	10. Blackney, R. L. Australia	9	16.0	
Herman, F.	Belgium		<b>‡</b> ‡	Fontecilla, E. Chile		##	

‡‡ Did not finish.





Presentation of the Steeplechase Medals.

## FINAL

1. BRASHER, C. W.	Gt. Britain and N. Ireland	m. s. 8 41.2*
2. ROZSNYOI, S.	Hungary	8 43.6
3. LARSEN, E.	Norway	8 44.0
4. Laufer, H.	Germany	8 44.4
5. Rjichine, S.	U.S.S.Ř.	8 44.6
6. Disley, J. I.	Gt. Britain and N. Ireland	8 44.6
7. Robbins, N. J.	Australia	8 50.0
8. Shirley, E.	Gt. Britain and N. Ireland	8 57.0
9. Jones, C. N.	U.S.A.	9 13.0

<sup>\*</sup> New Olympic Record.

## 4 x 100 METRES RELAY

#### Previous Olympic Winners

		sec.
1912	Great Britain	42.4
1920	U.S.A.	42.2
1924	U.S.A.	41.0
1928	U.S.A.	41.0
1932	U.S.A.	40.0
1936	U.S.A.	39.8
1948	U.S.A.	40.6
1952	U.S.A.	40.1

World Record: 39.8 secs. 1936 U.S.A. (J. C. Owens, R. H. Metcalfe, F. Draper, F. C. Wykoff). Olympic Record: 39.8 secs. , U.S.A. (J. C. Owens, R. H. Metcalfe, F. Draper, F. C. Wykoff).

There were 115 entries from 19 nations; 72 participants from 18 nations.

#### FIRST ROUND

The first three teams in each heat qualified for the Semi-final.

HEAT 1		HEAT 2	2	HEAT 3		HEAT 4	
	s.		S.		S.		s.
1. <i>U.S.A</i> .	40.5	1. Australia	40.6	1. <i>U.S.S.R</i> .	40.7	<ol> <li>Poland</li> </ol>	40.9
2. Great Britain and	41.2	2. France	40.8	2. Italy	40.9	2. Hungary	41.5
N. Ireland		3. Germany	40.8	3. Brazil	41.6	3. Japan	42.2
3. Pakistan	41.3	4. Thailand	44.2	4. Canada	41.7	Nîgeria	<b>‡</b>
4. Venezuela	42.0			5. Ethiopia	44.3	· ·	•
5. Liberia	47.7			•			

#### **SEMI-FINALS**

The first three teams in each Semi-final qualified for the Final.

SEMI-FI	NAL 1	SEMI-FINAL 2			
<ol> <li>U.S.A.</li> <li>Poland</li> <li>Italy</li> <li>France</li> </ol>	40.3 41.0 41.1 41.3	<ol> <li>U.S.S.R.</li> <li>Germany</li> <li>Gt. Britain and N. Ireland</li> </ol>	s. 40.3 40.5 40.6		
5. Hungary	41.5	4. Australia	40.8		
6. Brazil	43.8	<ol><li>Pakistan</li></ol>	40.8		
		6. Japan	41.3		

#### TEAM MEMBERS

Australia :	Brazil:	Canada :	Ethiopia :	France:	Germany:
Carragher, G.	Facanha de Sa, A.	Foreman, J. F.	Bekele Haile	Bonino, R.	Futterer, H.
Hogan, H. D. Land, R. C.	Machado de Barros, J. Pires Sobrinho, J.	Harding, R. R. Levenson, S. A.	Hailou Abbebe Legesse Beyene	David, A. Delecourt, J.	Germar, M. Knorzer, L.
McGlynn, E. F.	Telles da Conceicao, J.	Parrington, J. D.	Nigousse Robba	Lissenko, C.	Pohl, L.
•			C		
Great Britain and		Tr 1	T	T:1	37.
Northern Ireland :	Hungary :	Italy :	Japan :	Liberia :	Nigeria :
Box, K. J.	Csanyi, G.	Chiselli, G.	Akagi, K.	Johnson, G.	Ajado, E. A.
Sandstrom, E. R.	Goldoványi, B.	Galbiati, F.	Kiyofuji, A.	Martins, E.	Amu, A-K.
Segal, D. H.	Jakabfy, S.	Gnocchi, L.	Tajima, M.	Putu, E.	Erinle, T. A.
Shenton, B.	Varasdi, G.	Lombardo, Y.	Ushio, K.	Roberts, J.	Oluwa, R. A.
Pakistan :	Poland :	Thailand :	U.S.A.	U.S.S.R.	Venezuela :
Aziz, A.	Baranowski, Z.	Srinaka, M.	Baker, W. T.	Bartenev, L.	Bruno, A.
Butt, S.	Foik, M.	Vacharabhan, P.	King, L.	Konovalov, I.	Bonas, C.
Khaliq. A.	Jarzembowski, J.	Voradilok, V.	Morrow, B. J.	Soukharev, V.	Romero, R.
Raziq, G.	Schmidt, E.	Wongchaoom, S.	Murchison, I. J.	Tokarev, B.	Solorzáno, A.

‡ Disqualified.



Morrow breaks the tape for the U.S.A. team.

## FINAL

1. U.S.A.	39.5**
2. U.S.S.R.	39.8
3. GERMANY	40.3
4. Italy	40.3
5. Gt. Britain and N. Ireland	40.6
6. Poland	40.6

<sup>\*\*</sup> New World Record and New Olympic Record.



The winning U.S.A. team. From left—Murchison, King, Baker and Morrow.

## 4 x 400 METRES RELAY

### Previous Olympic Winners

		m.	S.
1912	U.S.A.	3	16.6
1920	Great Britain	3	22.2
1924	U.S.A.	3	16.0
1928	U.S.A.	3	14.2
1932	U.S.A.	3	8.2
1936	Great Britain	3	9.0
1948	U.S.A.	3	10.4
1952	Jamaica	3	3.9

World Record: 3 m. 3.9 sec., Jamaica (A. G. Wint, L. A. Laing, H. H. McKenley, V. G. Rhoden), 1952. Olympic Record: 3 m. 3.9 sec., Jamaica (A. G. Wint, L. A. Laing, H. H. McKenley, V. G. Rhoden), 1952.

There were 110 entries from 18 nations; 60 participants from 15 nations.

The first two teams in each heat qualified for the Final.

HEAT 1			HEAT 2				
<ol> <li>Canada</li> <li>United States of America</li> <li>Czechoslovakia</li> <li>Finland</li> </ol>	3	s. 10.6 10.6 10.8 11.4	2. 3. 4. 5.	Germany Australia France Japan Puerto Rico Colombia		3 3 3	s. 09.8 10.4 11.8 13.8 13.8 27.4
			HEAT 3				

	Gt. Britain	and	N.	Ireland	m. 3	s. 08.8
2.	Jamaica				3	11.0
3.	U.S.S.R.				3	11.2
4.	Kenya				3	17.6
5.	Ethiopia				3	30.0

Jenkins hands over to Courtney for the final lap.





The twelve Medallists look pleased with the results.

# FINAL

		111.	S.
1.	UNITED STATES OF AMERICA	3	04.8
2.	AUSTRALIA	3	06.2
3.	GT. BRITAIN AND N. IRELAND	3	07.2
4.	Germany	3	08.2
5.	Canada	3	10.2
	Jamaica		‡

‡ Disqualified.

### **TEAM MEMBERS**

Australia :	Canada :	Colombia:	Czechoslovakia :	Ethiopia :
Gipson, G. C.	Clement, D. B.	Aparicio, J.	Janecek, V.	Beyene Ayanew
Gosper, R. K.	Cockburn, M.	Muñoz, A.	Jirásek, J.	Hailou Abbebe
Gregory, L. S.	Sloan, L.	Sierra, C.	Mandlík, V.	Legesse Bayene
Lean, D. F.	Tobacco, C. T.	Zapata, G.	Trousil, J.	Mamo Wold
Finland :	France :	Germany :	Great Britain and Northern Ireland:	Jamaica :
Hellsten, V.	Degats, J.	Haas, KF.	Higgins, F. P.	Gardner, K.
Kivelä, E.	Goudeau, JP.	Kühl, J.	Johnson, D. J. N.	Kerr, G.
Mildh, S. O.	Haarhoff, P.	Oberste, W.	Salisbury, J. E.	Spence, Malcolm
Rekola, P.	Martin du Gard, JP.	Poerschke, M.	Wheeler, M. K. V.	Spence, Melville
Japan :	Kenya :	Puerto Rico :	U.S.A.	U.S.S.R.
Akagi, K.	Bartonjo Rotich	De Jesus, O.	Courtney, T. W.	Gratchev, K.
Muroya, Y.	Kibet, B.	Delgado, I.	Jenkins, C. L.	Iouline, A.
Ogushi, K.	Kiptalam, A. K.	Rivera Paniagua, F.	Jones, L. W.	Ignatiev, A.
Suzuki, S.	Wanyoke, K. G.	Rodriguez, I.	Mashburn, J. W.	Litouev, I.

## 20 KILOMETRES WALK

This event was included in the Olympic programme for the first time. There is no official World Record for this road event.

There were 24 entries from 11 nations; 21 participants from 10 nations.

		h. m. s.
1. SPIRINE, L.	U.S.S.R.	1 31 27.4
2. MIKENAS, A.	U.S.S.R.	1 32 03.0
3. IOUNK, B.	U.S.S.R.	1 32 12.0
4. Ljunggren, J. A.	Sweden	1 32 24.0
5. Vickers, S. F.	Gt. Britain and N. Ireland	1 32 34.2
6. Keane, D. M.	Australia	1 33 52.0
7. Coleman, G. W.	Gt. Britain and N. Ireland	1 34 01.8
8. Hardy, R.	Gt. Britain and N. Ireland	1 34 40.4
9. Dordoni, G.	Italy	1 35 00.4
10. Allsopp, E. J.	Australia	1 35 43.0
11. Pamich, A.	Italy	1 36 03.6
12. Laskau, H. H.	U.S.A.	1 38 46.8
13. Crawford, R.	Australia	1 39 35.0
14. Paraschivescu, D.	Rumania	1 39 57.4
15. Barbu, I.	Rumania	1 41 37.8
16. MacDonald, B. D.	U.S.A.	1 43 25.6
17. Hewson, J. E.	U.S.A.	1 46 24.8
Dolezal, J.	Czechoslovakia	<b>‡</b>
Oakley, A. H.	Canada	* * *
Lindner, D.	Germany	‡
Hindmar, L. E.	Sweden	‡
	‡ Disqualified.	-



In the Stadium. From right—Oakley (4), Iounk (22), Keane (3), Lindner (7), Vickers (9), Hindmar (15), Coleman (10), Dordoni (11), Spirine (24), Laskau (20), Ljunggren (16), Mikenas (23).

At 5 kilometres.



## PLACINGS AND TIMES AT EACH 5 KILOMETRES

#### 5 Kilometres

		m.	s.
1.	Dordoni, G.	22	45
	Vickers, S.	22	45
	Coleman, G.	22	45
4.	Ljunggren, J.	22	46
,,	Hindmar, L.	22	46
6.	Mikenas, A.	22	52
7.	Keane, D.	22	53
8.	Dolezal, J.	23	14
,,	Spirine, L.	23	14
,,	Iounk, B.	23	
	Lindner, D.	23	15
12.	Hardy, R.	23	18
13.	Paraschivescu, D.	23	
14.	Pamich, A.	23	49
15.	Allsopp, E.	24	15
,,	Laskau, H.	24	15
,,	Crawford, R.	24	15
,,	Barbu, I.	24	
	MacDonald, B.	24	
,,	Hewson, J.	24	49


#### 10 Kilometres

		m.	s.
1.	Ljunggren, J.	45	36
	Dordoni, G.	45	36
3.	Mikenas, A.	45	37
4.	Vickers, S.	45	41
,,	Coleman, G.	45	41
6.	Hindmar, L.	45	56
7.	Keane, D.	46	14
8.	Dolezal, J.	46	23
9.	Spirine, L.	46	25
,,	Iounk, B.	46	25
11.	Hardy, R.	46	52
12.	Pamich, A.	47	32
13.	Paraschivescu, D.	47	54
14.	Allsopp, E.	48	31
15.	Laskau, H.	48	34
16.	Crawford, R.	48	46
17.	Barbu, I.	49	22
18.	MacDonald, B.	50	33
19.	Hewson, J.	51	42

### 15 Kilometres

		h.	m.	s.
1.	Mikenas, A.	1	08	27
2.	Ljunggren, J.	1	08	34
	Spirine, L.	1	08	44
4.	Vickers, S.	1	08	52
5.	Dolezal, J.	1	08	58
6.	Iounk, B.	1	09	06
7.	Coleman, G.	1	09	16
8.	Hindmar, L.	1	09	19
9.	Dordoni, G.	1	09	27
10.	Keane, D.	1	09	36
11.	Hardy, R.	1	10	29
12.	Pamich, A.	1	10	48
13.	Allsopp, E.	1	12	20
14.	Paraschivescu, D.	1	13	05
15.	Laskau, H.	1	13	27
16.	Crawford, R.	1	14	31
17.	Barbu, I.	1	15	22
18.	MacDonald, B.	1	16	30
19.	Hewson, J.	1	19	23

On the last lap. In the lead, Spirine, followed by Mikenas, Ljunggren, Iounk and Vickers.



### 50 KILOMETRES WALK

### Previous Olympic Winners

| h. m. s. | light | h. m. s. | h. m. s. | light | li

There is no official World Record for this road event.

Olympic Record: 4 h. 28 m. 7.8 sec., G. Dordoni (Italy), 1952.

There were 23 entries from 11 nations; 21 participants from 10 nations.

1. READ, N. R. 2. MASKINSKOV, E. 3. LJUNGGREN, J. 4. Pamich, A. 5. Róka, A. 6. Smith, R. C. 7. Weinacker, A. 8. Johnson, A. 9. Hall, E. W. 10. Barbu, I. 11. Denman, E. 12. Sjogren, L. A. 13. Crawford, R. Skront, M. Dolezal, J. Klimov, G. Somogyi, J. Paraschivescu, D. Thompson, D. J. Allsopp, E. J. Lavrov, M.	A. Sweden Italy Hungary Australia U.S.A. Gt. Britain and N. Ireland Gt. Britain and N. Ireland Rumania U.S.A. U.S.A. Australia Czechoslovakia Czechoslovakia U.S.S.R Hungary Rumania Gt. Britain and N. Ireland Australia U.S.S.R	h. m. s. 4 30 42.8 4 32 57.0 4 35 02.0 4 39 00.0 4 50 09.0 4 56 08.0 5 00 16.0 5 02 19.0 5 03 59.0 5 08 33.6 5 12 14.0 5 12 34.0 5 22 36.0  ‡‡ ‡‡ ‡‡ ‡‡ ‡‡
	not finish. ‡ Disqualified.	7

Second time round the track. From left—Read (10), Ljunggren (13), Skront (4), Crawford (2), Dolezal (5), Pamich (9), Smith (3), Johnson (7), Paraschivescu (12), Sjogren (17), Somogyi (23).



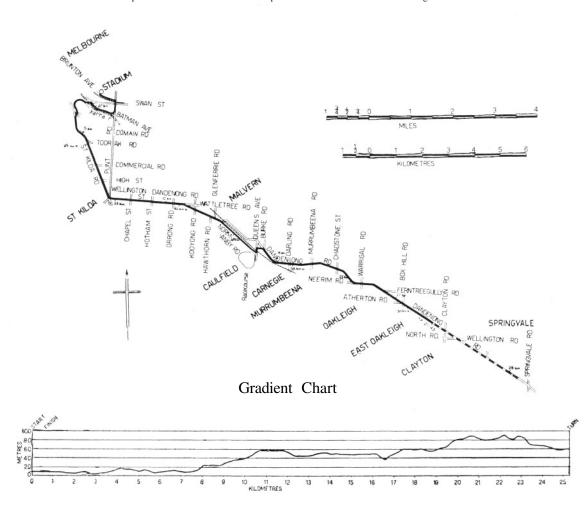
# 50 KILOMETRES WALK

# PLACINGS AND TIMES AT EACH 5 KILOMETRES

5 Kilometres		10 Kilometres		15 Kilometres	
1. Maskinskov, E. 2. Dolezal, J. 3. Ljunggren, J. 4. Pamich, A. 4. Lavrov, M. 5. Skront, M. 7. Allsopp, E. 6. Klimov, G. 7. Smith, R. 7. Read, N. 7. Thompson, D. 7. Crawford, R. 7. Johnson, A. 7. Hall, E. 7. Róka, A. 7. Paraschivescu, D. 7. Paraschivescu, D. 7. Paraschivescu, D. 7. Barbu, I. 7. Denman, E.	m. s. 25 48 25 49 25 49 25 50 25 50 25 50 25 51 25 51 25 51 26 11 26 38 26 38 26 38 26 46 27 04 27 18 27 44 27 50 28 17 29 34	1. Maskinskov, E. 2. Dolezal, J. 3. Ljunggren, J. 4. Lavrov, M. 5. Pamich, A. 6. Read, N. ,, Allsopp, E. , Skront, M. 9. Klimov, G. 10. Smith, R. 11. Thompson, D. 12. Crawford, R. 13. Róka, A. 14. Johnson, A. 15. Hall, E. 16. Somogyi, J. 17. Sjogren, L. 18. Paraschivescu, D. 19. Weinaker, A. 20. Barbu, I. 21. Denman, E.	h. m. s. 51 21 51 22 51 23 51 24 51 25 51 26 51 26 51 26 51 27 51 36 52 41 53 24 53 25 53 26 53 27 53 54 54 55 55 23 55 45 1 00 05	1. Maskinskov, E. 2. Dolezal, J. 3. Pamich, A. 4. Read, N. 5. Lavrov, M. 6. Ljunggren, J. 7. Klimov, G. 8. Allsopp, E. 9. Smith, R. 10. Skront, M. 11. Thompson, D. 12. Somogyi, J. 13. Róka, A. 14. Hall, E. 15. Johnson, A. 16. Weinaker, A. 17. Sjogren, L. 18. Paraschivescu, D. 19. Crawford, R. 20. Barbu, I. 21. Denman, E.	h. m. s. 1 16 53 1 17 11 1 17 12 1 17 13 1 17 22 1 17 29 1 17 52 1 18 01 1 18 30 1 18 51 1 20 00 1 20 37 1 20 43 1 21 28 1 22 25 1 23 21 1 23 49 1 24 07 1 24 24 1 31 27
20 Kilometres		25 Kilometres		30 Kilometres	
1. Maskinskov, E. 2. Lavrov, M. 3. Pamich, A. 4. Dolezal, J. 5. Read, N. 6. Klimov, G. 7. Ljunggren, J. 8. Smith, R. 9. Thompson, D. 10. Somogyi, J. 11. Róka, A. 12. Johnson, A. 13. Hall, E. 14. Weinaker, A. 15. Sjogren, L. 16. Paraschivescu, D. 17. Barbu, I. 18. Crawford, R. 19. Denman, E.	h. m. s.  1 42 16 1 44 05 1 44 07 1 44 12 1 44 18 1 45 21 1 45 33 1 46 57 1 47 56 1 48 15 1 48 34 1 51 02 1 52 07 1 52 37 1 54 01 1 54 19 1 55 39 2 03 14	1. Maskinskov, E. 2. Lavrov, M. 3. Read, N. 4. Pamich, A. 5. Dolezal, J. 6. Klimov, G. 7. Ljunggren, J. 8. Thompson, D. 9. Smith, R. 10. Somogyi, J. 11. Róka, A. 12. Johnson, A. 13. Hall, E. 14. Weinaker, A. 15. Paraschivescu, D. 16. Barbu, I. 17. Sjogren, L. 18. Crawford, R. 19. Denman, E.	h. m. s.  2 08 38 2 10 56 2 11 06 2 11 27 2 12 11 21 2 12 32 2 15 41 2 16 10 2 16 57 2 17 14 2 17 15 2 20 35 2 21 41 2 23 00 2 24 04 2 24 21 2 24 33 2 26 53 2 34 44	1. Maskinskov, E. 2. Lavrov, M. 3. Read, N. 4. Klimov, G. 5. Pamich, A. 6. Dolezal, J. 7. Thompson, D. 8. Ljunggren, J. 9. Róka, A. 10. Smith, R. 11. Somogyi, J. 12. Johnson, A. 13. Hall, E. 14. Weinaker, A. 15. Barbu, I. 16. Paraschivescu, D. 17. Sjogren, L. 18. Crawford, R. 19. Denman, E.	h. m. s. 2 35 50 2 37 02 2 38 19 2 41 26 2 41 41 2 43 44 2 45 10 2 45 23 2 46 46 2 47 35 2 48 48 2 52 08 2 53 38 2 54 27 2 56 15 2 57 01 2 57 52 2 59 49 3 07 54
35 Kilometres		40 Kilometres		45 Kilometres	
1. Maskinskov, E. 2. Read, N. 3. Klimov, G. 4. Pamich, A. 5. Ljunggren, J. 6. Thompson, D. 7. Róka, A. 8. Smith, R. 9. Somogyi, J. 10. Johnson, A. 11. Weinaker, A. 12. Hall, E. 13. Barbu, I. 14. Sjogren, L. 15. Crawford, R. 16. Paraschivescu, D. 17. Denman, E.	h. m. s. 3 03 07 3 05 24 3 08 55 3 11 49 3 13 06 3 13 32 3 16 29 3 18 13 3 22 45 3 23 19 3 24 24 3 25 21 3 28 13 3 30 42 3 33 29 3 35 04 3 40 04	1. Maskinskov, E. 2. Read, N. 3. Klimov, G. 4. Ljunggren, J. 5. Pamich, A. 6. Thompson, D. 7. Róka, A. 8. Smith, R. 9. Johnson, A. 10. Weinaker, A. 11. Hall, E. 12. Barbu, I. 13. Sjogren, L. 14. Crawford, R. 15. Denman, E.	h. m. s. 3 32 09 3 32 56 3 39 07 3 40 41 3 42 09 3 42 22 3 48 45 3 51 1? 3 54 46 3 56 32 3 59 50 4 04 09 4 04 42 4 11 00 4 13 12	1. Read, N. 2. Maskinskov, E. 3. Ljunggren, J. 4. Pamich, A. 5. Thompson, D. 6. Róka, A. 7. Smith, R. 8. Weinaker, A. 9. Johnson, A. 10. Hall, E. 11. Barbu, I. 12. Sjogren, L. 13. Denman, E. 14. Crawford, R.	h. m. s. 4 01 00 4 02 22 4 07 38 4 10 03 4 11 53 4 20 14 4 23 57 4 28 54 4 29 14 4 33 08 4 36 38 4 40 11 4 43 13 4 47 04

### DIAGRAM OF COURSE

Competitors walked two and a half laps of the stadium track before leaving the arena.



Nearing 10 kilometres. From left—Ljunggren (13), Read (10), Skront (4), Dolezal (5), Maskinskov (21), Lavrov (20), Allsopp (1).





## HIGH JUMP

Previous Olympic Winners

			ft. in.	m.
1896	E. H. Clark	U.S.A.	5 111/4	1.81
1900	I. K. Baxter	U.S.A.	6 23/4	1.90
1904	S. S. Jones	U.S.A.	5 11	1.80
1908	H. F. Porter	U.S.A.	6 3	1.90
1912	A. W. Richards	U.S.A.	6 4	1.93
1920	R. W. Landon	U.S.A.	6 41/4	1.94
1924	H. M. Osborn	U.S.A.	6 6	1.98
1928	R. W. King	U.S.A.	6 41/4	1.94
1932	D. McNaughton	Canada	6 5⅓	1.97
1936	C. C. Johnson	U.S.A.	6 8	2.03
1948	J. Winter	Australia	6 6	1.98
1952	W. F. Davis	U.S.A.	6 81/4	2.04

World Record: 7 ft. 01/2 in. (2.15 m.), C. Dumas (U.S.A.), Los Angeles, 1956.

Olympic Record: 6 ft. 81/4 in. (2.04 m.), W. F. Davis (U.S.A.), 1952

There were 32 entries from 22 nations; 28 participants from 19 nations.

The competition began at 1.70 m. and continued at 1.78, 1.82, 1.88, and 1.92 m. 1.92 m. was the qualifying height. All competitors who cleared this height took part in the final, where the commencing height was 1.80, then 1.86, 1.92, 1.92, 2.00, 2.03, 2.06, and then by 2 cm. rises.

			m.		t.i	n.
	DUMAS, C. E.	U.S.A.	2.12		6	111/4*
2.	PORTER, C. M.	Australia	2.10		6	101/2
3.	KACHKAROV, I.	U.S.S.R.	2.08		6	93/4
	Pettersson, S. R. H.	Sweden	2.06		6	9
5.	Money, K. E.	Canada	2.03		6	73/4
	Sitkine, V.	U.S.S.R.	2.00		6	
	Reavis, P. M.	U.S.A.	2.00		6	6¾ Lequal
	Ridgeway, C. E.	Australia	2.00		6	6¾ 7th
9.	Chigbolu, J. O.	Nigeria	2.00		6	63/4
	Wilson, V. T.	U.S.A.	2.00		6	63/4
	Fournier, M.	France	1.96		6	5
	Etolu, P.	Uganda			6	5 LEqual
	Ishikawa, Y.	Japan	1.96		6	5 12th
14.	Ajit Singh	India	1.96		6	5
	Haisley, E. L. O.	Jamaica	1.96		6	5 5
	Wells, P.	Gt. Britain and N.	1.96		6	5
		Ireland				
17.	Baronda, C.	Philippines	1.92		6	31/2
18.	Joseph, L. S.	Kenya	1.92		6	31/2
	Gabriel, V. I.	Nigeria	1.92		6	31/2
	Yang, CK.	Republic of China	1.86		6	1
	Ethirveerasingam, N.	Ceylon	1.86		6	1   Equal
	Telles da Conceicao, J.	Brazil	1.86		6	1 1 21st
	Wirjodimedjo, M.	Indonesia		<b>§</b> §		-
	Nilsson, N. B.	Sweden		§§		
	Vernon, J. B.	Australia				
	Poliakov, V.	U.S.S.R.		<b>§</b> ‡ §§		
	Roveraro, G.	Italy		§§		
	Oka Mona, I. G. P.	Indonesia		8‡		
01			ел. т			1:£4:-

Dumas effortlessly clears 1.88 m. (6 ft. 2 in.) in the preliminary round.





## LONG JUMP

Previous Olympic Winners

			ft. in.	m.
1896	E. H. Clark	U.S.A.	20 10	6.35
1900	A. C. Kraenzlein	U.S.A.	23 63/4	7.18
1904	M. Prinstein	U.S.A.	24 1	7.35
1908	F. C. Irons	U.S.A.	$24 6\frac{1}{2}$	7.48
1912	A. L. Gutterson	U.S.A.	24 111/4	7.60
1920	W. Pettersson	Sweden	23 51/2	7.15
1924	D. H. Hubbard	U.S.A.	24 5	7.44
1928	E. B. Hamm	U.S.A.	$25  4\frac{1}{2}$	7.73
1932	E. L. Gordon	U.S.A.	25 03/4	7.64
1936	J. Owens	U.S.A.	26 5¾	8.06
1948	W. Steele	U.S.A.	25 8	7.825
1952	J. Biffle	U.S.A.	24 10	7.57

World Record: 26 ft. 81/4 in. (8.13 m.), J. C. Owens (U.S.A.), Ann Arbor, 1935.

Olympic Record: 26 ft. 5% in. (8.06 m.), J. Owens (U.S.A.), 1936.


There were 40 entries from 25 nations; 32 participants from 21 nations.

Each competitor had three attempts at the qualifying distance of 7.15 m. All competitors who attained this distance took part in the Final.

Bell, the winner in the final series.







 $Valkama\ .\ .\ .\ third.$ 

Bennett . . . second.

2. 3. 4. 5. 6. 7. 8. 9. 10. 11.	BELL, G. C. BENNETT, J. D. VALKAMA, J. R. Bondarenko, D. Olowu, K. A. B. Kropidlowski, K. Price, N. G. Fedosseev, O. Cruttenden, A. R. Grabowski, H. Wilmshurst, K. S. D. Donazar, F. Ter-Ovanesian, I. Bruce, I. B. Tajima, M. Wahlander, T. E. G. O. Földessy, O. Facanha de Sa, A. Moroney, M. M. Rashid, M. Suh, Y. J. Hammer, F. Jack, H. R. Porrassalmi, J. W. Oluwa, R. A. Ram Mehar Ling, TS. Ogwang, L. Sonoda, Y. Ramzan, A. Kushnir, D. Martins, E.	U.S.A. U.S.A. Finland U.S.S.R. Nigeria Poland South Africa U.S.S.R. Gt. Britain and N. Ireland Poland Gt. Britain and N. Ireland Uruguay U.S.S.R. Australia Japan Sweden Hungary Brazil Australia Pakistan Korea Luxembourg Australia Finland Nigeria India Republic of China Uganda Japan Pakistan India Republic of China Uganda Japan Pakistan Israel Liberia	m. 7.83 7.68 7.48 7.44 7.30 7.28 7.15 7.14 6.57 \$\\$\\$\\$\\$\\$\\$\\$\\$\\$\\$\\$\\$\\$\\$\\$\\$\\$\\$	ft. in. 25 81/4 25 21/4 24 61/2 24 43/4 23 111/4 23 101/2 23 51/2 23 5 21 61/2
L NT.	Martins, E.		§§	17:1
FNC	or misced in Binsl : tailed to re	ecora a ilimn — 88 Failed	to quality t	∩r Hınal

## POLE VAULT

## Previous Olympic Winners

		ft. in.	m.
1896 W. W. Hoyt	U.S.A.	10 93/4	3.30
1900 I. K. Baxter	U.S.A.	10 93/4	3.30
1904 C. E. Dvorak	U.S.A.	11 6	3.50
1908 A. C. Gilbert	U.S.A.	12 2	3.71
LE. I. Cooke	U.S.A.	) 12 2	
1912 H. S. Babcock	U.S.A.	12 111/2	3.95
1920 F. K. Ross	U.S.A.	13 5	4.09
1924 L. S. Barnes	U.S.A.	12 111/2	3.95
1928 S. W. Carr	U.S.A.	13 91/2	4.20
1932 W. W. Miller	U.S.A.	14 1%	4.31
1936 E. Meadows	U.S.A.	14 31/4	4.35
1948 O. Smith	U.S.A.	14 11/4	430
1952 R. Richards	U.S.A.	14 111/4	4.55

World Record: 15 ft. 7¾ in. (4.77 m.), C. Warmerdam (U.S.A.), California, 1942.

Olympic Record: 14 ft. 111/4 in. (4.55 m.), R. Richards (U.S.A.), 1952.

There were 19 entries from 12 nations; 19 participants from 12 nations.

The competition began at 3.70 m. and continued at 3.85, 4.00, 4.10, and 4.15 m. 4.15 m. was the qualifying height. All competitors who cleared this height took part in the Final, where the rises were from 3.70 m. by 5 cms. to 4.50 m., then by 3 cms.

		m.	ft.	in.
1. RICHARDS, R. E.	U.S.A.	4.56	14	111/2*
2. GUTOWSKI, R.	U.S.A.	4.53		101/4
3. ROUBANIS, G.	Greece	4.50		9
4. Mattos, G. F.	U.S.A.	4.35	14	31/4
5. Lundberg, T. R.	Sweden	4.25		111/4
6. Wazny, Z.	Poland	4.25	13	111/4
7. Landström, E. E.	Finland	4.25	13	111/4
8. Preussger, M.	Germany	4.25	13	111/4
9. Boulatov, V.	U.S.S.R.	4.15	13	71/4   Equal
Chiesa, G.	Italy	4.15	13	
11. Petrov, A.	U.S.S.R.	4.15	13	71/4
12. Janiszewski, Z.	Poland	4.15	13	71/4
13. Tchernobai, V.	U.S.S.R.	4.00	13	11/2
Sutinen, M.	Finland	8‡		1,2
Denton, P. L.	Australia	88		
Cruz, R.	Puerto Rico	88		
Peever, B.	Australia	88		
Sillon, V.	France	#+ 49, 49, 49, 49, 49, 49, 49, 49, 49, 49,		
Ditta, A.	Pakistan	\$\$		
* ** ** ** ** **				

- \* New Olympic Record.
- §‡ Not placed in Final; failed to record a jump.
- §§ Failed to qualify for Final.


Gutowski well over the bar.





Richards just clears the bar.

Roubanis makes a jump in the final round.



## HOP, STEP, AND JUMP

### Previous Olympic Winners

			ft.	in.	m.
1896	J. B. Connolly	U.S.A.	44	113/4	13.71
1900	M. Prinstein	U.S.A.	47	$5\frac{1}{2}$	14.47
1904	M. Prinstein	U.S.A.	47	1	14.35
1908	T. J. Ahearne	Great Britain	48	$11\frac{1}{4}$	14.92
1912	G. Lindblom	Sweden	48	51/4	14.76
1920	V. Tuulos	Finland	47	7	14.50
1924	A. W. Winter	Australia	50	$11\frac{1}{4}$	15.53
1928	M. Oda	Japan	49	$10\frac{3}{4}$	15.21
1932	C. Nambu	Japan	51	7	15.72
1936	N. Tajima	Japan	52	5%	16.00
1948	A. Ahman	Sweden	50	61/4	15.40
1952	A. Ferreira da Silva	Brazil	53	21/2	16.22

World Record: 54 ft. 3\% in. (16.56 m.), A. Ferreira da Silva (Brazil), Mexico City, 1955

Olympic Record: 53 ft. 21/2 in. (16.22 m.), A Ferreira da Silva (Brazil), 1952.

There were 35 entries from 22 nations; 32 participants from 20 nations.

Each competitor had three attempts at the qualifying distance of 14.8 m. All competitors who attained this distance took part in the Final.

			m.	ft. in.
1.	FERREIRA DA SILVA, A.	Brazil	16.35	53 71/2*
	EINARSSON, V.	Iceland	16.26	53 4
	KREER, V.	U.S.S.R.	16.02	52 61/2
4.	Sharpe, W. J.	U.S.A.	15.88	52 1
	Rehák, M.	Czechoslovakia	15.85	52 0
6.	Cherbakov, L.	U.S.S.R.	15.80	51 10
7.	Sakurai, K.	Japan	15.73	51 71/4
8.	Kogake, T.	Japan	15.64	51 33/4
9.	Wilmshurst, K. S. D.	Gt. Britain and N. Ireland	15.54	50 113/4
10.	Malcherczyk, R.	Poland	15.54	50 113/4
11.	Davis, I. S.	U.S.A.	15.40	50 61/4
12.	Shaw, G. D.	U.S.A.	15.33	50 31/2
	Shibata, H.	Japan	15.25	50 01/4
14.	Rahkamo, K. T.	Finland	15.21	49 103/4
	Mohinder Singh	India	15.20	49 101/4
16.	Battista, E.	France	15.15	49 81/4
	Engo, P. B.	Nigeria	15.03	49 33/4
	Lehto, T.	Finland	14.91	48 11
	Rantala, H. K.	Finland	14.87	48 91/4
	Ogwang, L.	Uganda	14.72	48 31/2
21.	Choi, Y. K.	Korea	14.65	$48  0\frac{3}{4}$
	Esiri, P.	Nigeria	<b>§</b> ‡	
	Rashid, M.	Pakistan	§§	
	Wu, CT.	Republic of China	§§	
	Gray, R.	Australia	§§	
	Gabuh, B. P.	North Borneo	§§	
	Herssens, W.	Belgium	§§	
	Rich, M. W.	Australia	\$ 000000000000000000000000000000000000	
	Tan, E.Y.	Singapore	§§	
	Oliver, B. T.	Australia	§§	
	Ramzan, A.	Pakistan	§§	
	Sium, B. D.	North Borneo	§§	


<sup>\*</sup> New Olympic Record.

<sup>§‡</sup> Not placed in Final; failed to record a jump.

<sup>§§</sup> Failed to qualify for Final.



Einarsson, the Silver Medallist.



Ferreira da Silva gains his second Gold Medal.

Kreer, Ferreira da Silva and Einarsson after the presentation.



## PUTTING THE SHOT

#### Previous Olympic Winners



#### Olympic Record:

57 ft. 1½ in. (17.41 m.), W. P. O'Brien, Jnr. (U.S.A.), 1952.

#### World Record:

62 ft. 6¼ in. (19.06 m.), W. P. O'Brien, Jnr. (U.S.A.), Oregon, 1956.

There were 18 entries from 11 nations; 14 participants from 10 nations.

Each competitor had three attempts at the qualifying distance of 15 m.

All competitors who attained this distance took part in the Final.

		m.	ft. in.
1. O'BRIEN, W. P.	U.S.A.	18.57	60 11*
2. NEIDER, W. H.	U.S.A.	18.18	59 73/4
3. SKOBLÁ, J.	Czechoslovakia	17.65	57 103/4
4. Bantum, K. O.	U.S.A.	17.48	57 4
<ol><li>Baliaev, B.</li></ol>	U.S.S.R.	16.96	55 73/4
6. Uddebom, E.	Sweden	16.65	54 71/2
7. Wegmann, KH.	Germany	16.63	54 63/4
8. Tsakanikas, G.	Greece	16.56	54 33/4
9. Donath, B. W.	Australia	16.52	54 21/4
10. Meconi, S.	Italy	16.28	53 43/4
11. Hanlin, R. P.	Australia	16.08	52 9
12. Palmer, W. B.	Gt. Britain and N. Ireland	15.81	51 101/4
13. Lochilov, V.	U.S.S.R.	15.62	51 23/4
14. Thomas, R.	France	15.31	50 23/4

<sup>\*</sup> New Olympic Record.







The three Discus place-getters—all from U.S.A.

# THROWING THE DISCUS

### Previous Olympic Winners

			ft. in.	m.
1896	R. S. Garrett	U.S.A.	95 73/4	29.15
1900	R. Bauer	Hungary	118 3	36.04
1904	M. J. Sheridan	U.S.A.	128 101/2	39.28
1908	M. J. Sheridan	U.S.A.	134 2	40.89
1912	A. R. Taipale	Finland	148 4	45.21
1920	E. Niklander	Finland	146 71/4	44.68
1924	C. Houser	U.S.A.	151 5	46.15
1928	C. Houser	U.S.A.	155 3	47.32
1932	J. Anderson	U.S.A.	162 4 <b>½</b>	49.49
1936	K. Carpenter	U.S.A.	165 11/2	50.48
1948	<ul> <li>A. Consolini</li> </ul>	Italy	173 2	52.78
1952	S. Iness	U.S.A.	180 61/2	55.03

World Record: 194 ft. 6 in. (59.28 m.), F. E. Gordien (U.S.A.), Pasadena, 1953.

Olympic Record: 180 ft. 61/2 in. (55.03 m.), S. Iness (U.S.A.), 1952.

There were 22 entries from 16 nations; 20 participants from 15 nations.

Each competitor had three attempts at the qualifying distance of 47 m. All competitors who attained this distance took part in the Final.

# **RESULT**

		III.	Iι.	111.
1. OERTER, A. A.	U.S.A.	56.36	184	101/2*
2 GORDIEN, F. E.	U.S.A.	54.81	179	91/2
3. KOCH, D. D.	U.S.A.	54.40	178	$5\frac{1}{2}$
4. Pharaoh, M.	Gt. Britain and N. Ireland	54.27	178	01/2
<ol><li>Grigalka, O.</li></ol>	U.S.S.R.	52.37	171	91/2
<ol><li>Consolini, A.</li></ol>	Italy	52.21	171	31/2
7. Klics, F.	Hungary	51.82	170	0
8. Radosevic, D.	Yugoslavia	51.69	169	7
<ol><li>Matveev, B.</li></ol>	U.S.S.R.	51.38	168	61/2
10. Carr, G. A.	Gt. Britain and N. Ireland	50.72	166	$4\frac{1}{2}$
11. Kruse, G.	Argentine	49.89	163	8
12. Boukhantsov, K.	U.S.S.R.	48.58	159	$4\frac{1}{2}$
13. du Plessis, S. J.	South Africa	48.49	159	1
14. Uddebom, E.	Sweden	48.28	158	$4\frac{1}{2}$
15. Rakura, M.	Fiji	47.24	154	$11\frac{1}{2}$
16. Haddad, H.	Chile	46.00	150	11
Balodis, V.	Australia	§§		
Ayub, M.	Pakistan	§§		
Alard, P.	France	§§		
Rut, T.	Poland	\$\$ \$\$ \$\$ \$\$		

\* New Olympic Record. §§ Failed to qualify for Final.



Oerter during Final series.

## THROWING THE JAVELIN

## Previous Olympic Winners

			ft.	in.	m.
1908 E.	V. Lemming	Sweden	179	101/2	54.83
	V. Lemming	Sweden	189	$11\frac{1}{2}$	60.64
	Myyrä	Finland	215	93/4	65.78
1924 J.		Finland	206	63/4	62.96
	H. Lundqvist	Sweden	218	6	66.60
1932 M.	Järvinen 1	Finland	238	7_	72.71
1936 G.	Stoeck	Germany	235	8¾	71.84
1948 K.	Rautavaara	Finland		101/2	69.77
1952 C.	Young	U.S.A.	242	03/4	73.78

World Record ; 274 ft. 5½ in. (83.66 m.), J. Sidlo (*Poland*), Milan, 1956. Olympic Record : 242 ft. 0¾ in. (73.78 m.), C. Young (*U.S.A.*), 1952.



Sidlo congratulates Danielsen after presentation of awards.

Danielsen makes a new World and Olympic Record throw.

There were 21 entries from 12 nations; 21 participants from 12 nations.

Each competitor had three attempts at the qualifying distance of 66 m.

All competitors who attained this distance took part in the Final.

	m.	ft.	in.
1. DANIELSEN, E.	Norway		
	85.71	281	2**
2. SIDLO, J.	Poland	201	-
	79.98	262	41/2
3. TSIBOULENKO, V.	U.S.S.R.		
	79.50	260	91/2
4. Koschel, H.	Germany		
	74.68	245	0
5. Kopyto, J.	Poland		
	74.28	243	8
6. Lievore, G.	Italy		
	72.88	239	1
7. Macquet, M.	France		
	71.84	235	81/2
8. Gorchkov, A.	U.S.S.R.		
	70.32	230	81/2
9. Will, H.	Germany		
	69.86	229	2
10. Conley, P. R.	U.S.A.		
	69.74	228	91/2
11. Young, C. C.	U.S.A.		
	68.64	225	2
12. Kouznetsov, V.	U.S.S.R.		
	67.14	220	3
13. Krasznai, S.	Hungary		
	66.33	217	7
14. Nawaz, M.	Pakistan	205	21/
	62.55	205	21/2
Garcia, B. B.	U.S.A.		§‡
Oliver Martinez, R.	Puerto Rico		8+
Syrovatsky, L.	France		<b>§</b> §
Achurch, J. D.	Australia		§§
Jalal, K.	Pakistan		§§
Cullen, P. S.	Gt. Britain and		22
, <b></b>	N. Ireland		88
Grant, R. J.	Australia		§§
			00

<sup>\*\*</sup> New World Record and New Olympic Record. §‡ Not placed in Final; failed to record a fair throw.

§§ Failed to qualify for Final.



## THROWING THE HAMMER

### Previous Olympic Winners

			ft. in.	m.
1900	J. J. Flanagan	U.S.A.	163 13/4	49.73
1904	J. J. Flanagan	U.S.A.	168 1	51.23
1908	J. J. Flanagan	U.S.A.	170 41/4	51.92
1912	M. J. McGrath	U.S.A.	179 7	54.74
1920	P. Ryan	U.S.A.	173 51/2	52.87
1924	F. D. Tootell	U.S.A.	174 101/4	53.29
1928	P. O'Callaghan	Ireland	168 71/4	51.39
1932	P. O'Callaghan	Ireland	176 111/8	53.92
1936	K. Hein	Germany	185 41/4	56.49
1948	I. Nemeth	Hungary	183 111/4	56.07
1952	J. Csermák	Hungary	197 113/4	60.34

World Record; 217 ft. 9 in. (66.38 m.), M. Krivonossov (U.S.S.R.), Minsk, 1956.

Olympic Record: 197 ft. 11¾ in. (60.34 m.), J. Csermák (Hungary), 1952.

There were 23 entries from 14 nations; 22 participants from 14 nations.

Each competitor had three attempts at the qualifying distance of 54 m. All competitors who attained this distance took part in the Final.

			m.	ft.	in.
1.	CONNOLLY, H. V.	U.S.A.	63.19	207	31/2*
2.	KRIVONOSŚOV, M	U.S.S.R.	63.03	206	91/2
	SAMOTSVETOV, A.	U.S.S.R.	62.56	205	3
4.	Hall, A. N.	U.S.A.	61.96	203	3
5.	Csermák, J.	Hungary	60.70	199	11/2
6.	Racic, K.	Yugoslavia	60.36	198	0
7.	Egorov, D.	U.S.S.R.	60.22	197	$6\frac{1}{2}$
8.	Strandli, S.	Norway	59.21	194	
	Allday, P. C.	Gt. Britain and N. Ireland	58.00	190	3
10.	Niklas, A.	Poland	57.70	189	31/2
	Iqbal, M.	Pakistan	56.97	186	$10\frac{1}{2}$
	Anthony, D. W. J.	Gt. Britain and N. Ireland	56.72	186	1
	Husson, G.	France	55.02	180	6
14.	Rut, T.	Poland	53.43	175	31/2
	Asplund, K. B.	Sweden	§‡		
	Morris, C. J.	Australia	§§		
	Diaz, A.	Chile	§§		
	Crowe, M. F.	Australia	§§		
	Kamamoto, F.	Japan	§§		
	Song, K. S.	Korea	§§		
	Gadsden, N. E.	Australia	# # # # # # # # # # # # # # # # # # #		
	Kojima, Y.	Japan	§§		

<sup>\*</sup> New Olympic Record.

<sup>§‡</sup> Not placed in Final; failed to record a fair throw.

<sup>§§</sup> Failed to qualify for Final.



Connolly begins a throw.

Krivonossov, second place-getter, completes a throw.



Bronze Medallist, Samotsvetov.



### DECATHLON

#### Previous Olympic Winners

1912 H. Weislander	Sweden	5,377 points	1932 J. Bausch	U.S.A.	6,568 points
1920 H. Loevland	Norway	5,190 points	1936 G. E. Morris	U.S.A.	7,310 points
1924 H. M. Osborn	U.S.A.	6,163 points	1948 R. Mathias	U.S.A.	6,386 points
1928 P. Yrjölä	Finland	6,246 points	1952 R. Mathias	U.S.A.	7,887 points

World Record: 7,985 points, R. Johnson (U.S.A.), California, 1955.

Olympic Record: 7,887 points, R. Mathias (U.S.A.), 1952.


There were 18 entries from 10 nations; 15 participants from 8 nations.

Competitor	Country	100 m.	Long Jump	Shot	High Jump	400 m.	110 m. Hurdles	Discus	Pole Vault	Javelin	1,500 m.	Total Points
1. CAMPBELL, M.	U.S.A.	10.8 990	7.33 898	14.76 850	1.89 886	48.8 940	14.0 1,124	44.98 775	3.40 476	57.08 668	4.50.6 330	7,937*
2. JOHNSON, R. L.	U.S.A.	10.9 948	7.34 902	14.48 819	1.83 806	49.3 900	15.1 788	42.17 688	3.90 695	60.27 738	4.54.2 303	7,587
3. KOUZNETSOV, V.	U.S.S.R.	11.2 834	7.04 798	14.49 820	1.75 711	50.2 828	14.9 840	44.33 754	3.95 720	65.13 854	4.538	7,465
4. Palou, O.	U.S.S.R.	11.5 737	6.65 681	13.39 709	1.89 886	50.8 786	15.4 716	40.38 637	3.60 556	61.59 768	4.35.6 454	6,930
5. Lauer, M.	Germany	11.1 870	6.83 734	12.86 659	1.83 806	48.2 995	14.7 894	39.38 609	3.10 364	50.66 540	4.43.8 382	6,853
6. Meier, W.	Germany	11.3 800	6.80 725	12.99 671	1.86 845	49.3 900	16.1 575	37.59 562	3.70 596	47.97 492	4.20.6 607	6,773
7. Lassenius, L. T.	Finland	11.8 650	6.62 672	13.45 715	1.70 656	50.8 786	15.9 612	41.36 664	3.80 645	59.33 717	4.36.2 448	6,565
8. Yang, C. K.	Republic of China	11.2 834	6.90 755	11.56 544	1.95 976	51.3 751	15.0 813	33.92 469	3.30 438	57.88 685	5.00.8 256	6,521
9. Leane, P. F.	Australia	11.4 768	6.79 722	13.26 696	1.86 845	51.0 772	16.4 523	38.86 595	3.50 516	58.83 706	4.56.8 284	6,427
10. Cann, J.	Australia	10.9 948	6.57 659	12.18 598	1.70 656	49.3 900	15.6 673	38.76 592	2.70 226	57.89 686	4.49.2 340	6,278
11. Bruce, I. B.	Australia	11.7 678	6.62 672	12.30 609	1.83 806	51.3 751	15.9 612	36.62 536	3.40 476	51.38 554	4.50.4 331	6,025
12. Farabi, NR.	Iran	12.1 572	6.25 575	11.31 524	1.70 656	52.3 684	17.4 372	28.73 347	3.30 438	41.23 375	4.24.8 560	5,103
Did Not Finish:												
Richards, R. E.	U.S.A.	11.7 678	6.39 610	12.52 628	1.75 711	52.3 684	16.8 458	37.77 566	4.45 1,023	44.09 423		5,781
Koutenko, I.	U.S.S.R.	11.6 707	6.64 678	14.46 817		50.5 807	15.8 632	47.57 861	4.10 795			5,297
Herssens, W.	Belgium	11.8 650	6.56 656	11.12 509	1.80 770							2,585

The Decathlon is an Athletic Contest of ten events, three running, three jumping, three throwing, and one hurdling, each competitor taking part in all events and being awarded points for his relative performances, points being on a fixed scale. Each competitor is allowed three attempts in jumping and throwing events. In running and hurdles events competitors are grouped by drawing lots, and awarded points on their individual times. The Scale approved by the International Amateur Athletic Federation awards 1,000 points for each of the following performances:—

100 metres Long Jump	10.5 secs. 7.70 m.	Pole Vault High Jump	4.20 m. 1.97 m.	110 metres Hurdles 1,500 metres	14.6 secs. 3 min. 54.0 secs.
Shot Discus	15.70 m. 48.99 m.	400 metres	48.0 secs.	Javelin	69.98 m.
Discus	40.99 m.				

<sup>\*</sup> New Olympic Record





Johnson well clear of the bar in the Pole Vault event of the Decathlon.

Kouznetsov crosses the line in the first 100 m. event.




Johnson about to break the tape in the sprint.



Lauer leading Kouznetsov over the last hurdle.

Three Medals well earned. Centre—Campbell; Left—Johnson; Right—Kouznetsov.





## 100 METRES (WOMEN)

#### Previous Olympic Winners

			sec.
1928	E. Robinson	U.S.A.	12.2
1932	S. Walasiewicz	Poland	11.9
1936	H. H. Stephens	U.S.A.	11.5
1948	F. Blankers-Koen	Netherlands	11.9
1952	M. Jackson	Australia	11.5

World Record: 11.3 sec.—S. Strickland de la Hunty (Australia), Warsaw, 1955.

Olympic Record: 11.5 sec.—H. Stephens (U.S.A.), 1936.

M. Jackson (Australia), 1952.

There were 37 entries from 18 nations; 34 participants from 16 nations.

### FIRST ROUND

The first two in each heat qualified for the Semi-finals.

	HEAT 1			HEAT 2	
<ol> <li>Leone, G.</li> <li>Krepkina, V.</li> <li>Faggs, M.</li> <li>Fluchot, M.</li> <li>Jesudason, J. E. Rao, M.L.</li> </ol>	Italy U.S.S.R. U.S.A. France Singapore India	sec. 11.8 11.9 12.2 12.4 13.2 ‡‡	<ol> <li>Mathews, M. J.</li> <li>Rezchikova, G.</li> <li>Williams, L.</li> <li>Kusion, M.</li> <li>Rever, M.</li> <li>Peggion, F.</li> <li>Klass, M. B.</li> <li>Wind velocity: 0</li> </ol>	Australia U.S.S.R. U.S.A. Poland Canada Italy Singapore .6 metres/sec. assisting.	sec. 11.5 11.8 12.0 12.2 12.2 12.4 12.6
	неат 3.			HEAT 4	
1. Cuthbert, B. 2. Daniels, I. F. 3. Pashley, A. 4. Lerczak, B. 5. Musso, M. 6. Matheson, D. E. Wind velocity	Australia U.S.A. Gt. Britain and N. Ireland Poland Italy Canada : 1.25 metres/sec. opposing.	11.4* 11.6 11.7 12.2 12.2 12.4	1. Armitage, H. J. 2. Köhler, G. I. 3. Strickland, S. B. 4. Haslam, E. 5. Richter, H. J. 6. Kyle, M. Wind velocity: 2	Gt. Britain and N. Ireland Germany Australia Canada Poland Ireland 4 metres/sec. assisting.	11.5 11.7 11.9 11.8 12.2 12.3
Willia velocity	11 6		ř	6	
<ol> <li>Popova, G.</li> <li>Capdevielle, C.</li> <li>Fuhrmann, I.</li> <li>Choong, A.</li> </ol>	HEAT 5 U.S.S.R. France Germany Malaya	11.6 11.7 12.2 12.5	<ol> <li>Stubnick, C.</li> <li>Paul, J.</li> <li>Stuart, M. F.</li> <li>Winter, E. M.</li> <li>Masdammer, C. I.</li> </ol>	HEAT 6 Germany Gt. Britain and N. Ireland New Zealand South Africa British Guiana	11.7 11.9 12.3 12.5 12.7

#### **SEMI-FINALS**

The first three in each semi-final qualified for the Final.

SEMI-FINAL 1		SEMI-FINAL 2			
		sec.			sec.
1. Stubnick, C.	Germany	11.9	1. Mathews, M. J.	Australia	11.6
2. Cuthbert, B.	Australia	12.0	2. Armitage, H. J.	Gt. Britain and N.	11.6
3. Leone, G.	Italy	12.1		Ireland	
4. Paul, J.	Gt. Britain and N.	12.1	3. Daniels, I. F.	U.S.A.	11.7
	Ireland		4. Köhler, G. I.	Germany	11.9
5. Popova, G.	U.S.S.R.	12.2	5. Krepkina, V.	U.S.S.R.	11.9
6. Capdevielle, C.	France	12.4	6. Rezchikova, G.	U.S.S.R.	12.1

### FINAL

			sec.
1.	CUTHBERT, B.	Australia	11.5
2.	STUBNICK, C.	Germany	11.7
3.	MATHEWS, M. J.	Australia	11.7
4.	Daniels, I. F.	U.S.A.	11.8
5.	Leone, G.	Italy	11.9
6.	Armitage, H. J.	Gt. Britain and N. Ireland	12.0

Wind velocity: 2.3 metres/sec. opposing.

\* New Olympic Record.

‡‡ Did not finish.

# 200 METRES (WOMEN)

### Previous Olympic Winners

1948 F. Blankers-Koen Netherlands 24.4 1952 M. Jackson Australia 23.7

World Record: 23.2 sec., B. Cuthbert (Australia), Sydney, 1956.

Olympic Record: 23.4 sec., M. Jackson (Australia), 1952.

There were 30 entries from 13 nations; 27 participants from 12 nations.

#### FIRST ROUND

The first two in each heat qualified for the Semi-finals.

HEAT 1	-		HEAT 2	
Australia U.S.A. Canada Singapore Ireland	sec. 23.5 24.9 25.7 26.3 26.4	<ol> <li>Itkina, M.</li> <li>Köhler, G. I.</li> <li>Rudolf, W. G.</li> <li>Minicka, G.</li> </ol>	U.S.S.R. Germany U.S.A. Poland	sec. 24.1 24.4 24.6 25.0
HEAT 3			HEAT 4	
Germany Australia Italy U.S.A.	24.5 24.9 25.6 26.3	<ol> <li>Paul, J.</li> <li>Iougova, V.</li> <li>Bertoni, L.</li> <li>Masdammer, C. I.</li> </ol>	Gt. Britain and N. Ireland U.S.S.R. Italy British Guiana	23.8 24.9 25.2 25.4
HEAT 5			HEAT 6	
Gt. Britain and N. Ireland Poland France Canada	24.8 24.8 25.0 25.3	<ol> <li>Mathews, M. J.</li> <li>Scrivens, J. E.</li> <li>Fuhrmann, I.</li> <li>Fluchot, M.</li> </ol>	Australia Gt. Britain and N. Ireland Germany France	24.0 24.3 24.7 24.9 26.1
	Australia U.S.A. Canada Singapore Ireland  HEAT 3 Germany Australia Italy U.S.A.  HEAT 5 Gt. Britain and N. Ireland Poland France Canada	Australia 23.5 U.S.A. 24.9 Canada 25.7 Singapore 26.3 Ireland 26.4  HEAT 3 Germany 24.5 Australia 24.9 Italy 25.6 U.S.A. 26.3  HEAT 5 Gt. Britain and N. 24.8 Ireland Poland 24.8 France 25.0 Canada 25.3	Australia       23.5       1. Itkina, M.         U.S.A.       24.9       2. Köhler, G. I.         Canada       25.7       3. Rudolf, W. G.         Singapore       26.3       4. Minicka, G.         Ireland       26.4       1. Paul, J.         HEAT 3       24.5       1. Paul, J.         Australia       24.9       24.9         Italy       25.6       2. Iougova, V.         U.S.A.       26.3       3. Bertoni, L.         4. Masdammer, C. I.       4. Masdammer, C. I.         HEAT 5       1. Mathews, M. J.       2. Scrivens, J. E.         Poland       24.8       1. Mathews, M. J.       2. Scrivens, J. E.         Poland       24.8       7. Scrivens, J. E.       25.0       3. Fuhrmann, I.         Canada       25.3       4. Fluchot, M.	Australia         23.5         1. Itkina, M.         U.S.S.R.           U.S.A.         24.9         2. Köhler, G. I.         Germany           Canada         25.7         3. Rudolf, W. G.         U.S.A.           Singapore         26.3         4. Minicka, G.         Poland           Ireland         26.4         1. Paul, J.         Gt. Britain and N.           HEAT 3         Ireland         Ireland         U.S.S.R.           Italy         25.6         2. Iougova, V.         U.S.S.R.           Italy         25.6         2. Iougova, V.         Italy           U.S.A.         26.3         3. Bertoni, L.         Heart 6           HEAT 5         Australia         Australia           Gt. Britain and N.         24.8         1. Mathews, M. J.         Australia           Ireland         24.8         2. Scrivens, J. E.         Gt. Britain and N.           Ireland         Ireland         Gt. Britain and N.         Ireland           Poland         24.8         3. Fuhrmann, I.         Germany

Final of 200 m. From left—Stubnick (2nd), Köhler (6th), Croker (4th), Cuthbert (1st), Paul (5th) and Mathews (3rd).





The three Medallists with their awards. Mathews, Cuthbert, and Stubnick.

## **SEMI-FINALS**

 $The {\it first three in each semi-final qualified for the Final.}$ 

SEMI-FINAL 1			SEMI-FINAL 2		
		sec.			sec.
1. Cuthbert, B.	Australia	23.6	1. Paul, J.	Gt. Britain and N.	24.2
<ol> <li>Stubnick, C.</li> <li>Croker, N. W.</li> </ol>	Germany Australia	23.9 24.3	2. Mathews, M. J.	Ireland Australia	24.3
4. Itkina, M.	U.S.S.R.	24.3	3. Köhler, G. I.	Germany	24.3
5. Scrivens, J. E.	Gt. Britain and N. Ireland	24.4	4. Armitage, H. J.	Gt. Britain and N. Ireland	24.7
<ol><li>Lerczak, B.</li></ol>	Poland	25.2	5. Faggs, M.	U.S.A.	24.8
			6. Iougova, V.	U.S.S.R.	24.9

# FINAL

	sec.
Australia	23 .4§
Germany	23.7
Australia	23.8
Australia	24.0
Gt. Britain and N. Ireland	24.3
Germany	24.3
	Germany Australia Australia Gt. Britain and N. Ireland

§ Equals Olympic Record.



Strickland leads over the last hurdle. On right is Köhler (2nd) and left, Thrower (3rd).

# 80 METRES HURDLES (WOMEN)

Previous Olympic Winners

			sec.
1932	M. Didrikson	U.S.A.	11.7
1936	T. Valla	Italy	11.7
1948	F. Blankers-Koen	Netherlands	11.2
1952	S. Strickland de la Hunty	Australia	10.9

World Record: 10.6 secs, C. Gastl (Germany), Frenchen, 1956.

Olympic Record: 10.9 secs, S. Strickland de la Hunty (Australia), 1952.

There were 25 entries from 14 nations; 22 participants from 11 nations.

The event was over eight flights of hurdles each  $\ 2\,\text{ft.}\ 6$  in. (76.2 cm) high.

### FIRST ROUND

 $The {\it first three in each heat qualified for the Semi-finals}.$ 

HEAT I			HEAT 2		
		sec.			sec.
1. Gastl, C.	Germany	10.9	1. Strickland, S. B.	Australia	10.8
2. Díaz, B.	Cuba	11.4	2. Golubnichaia, M.	U.S.S.R.	11.1
3. Quinton, C. L.	Gt. Britain and N.	11.4	3. Stuart, M. F.	New Zealand	11 .3
	Ireland		4. Darnowski, C. S.	U.S.A.	11.9
4. Mueller, B. A.	U.S.A.	11.6	<ol><li>Wainwright, P.</li></ol>	Gt. Britain and N.	11.9
5. Greppi, M.	Italy	12.3		Ireland	

Wind velocity: 0.8 metres/sec. assisting. Wind velocity: 1.5 metres/sec. opposing.

	HEAT 3			HEAT 4	
1. Köhler, G. I.	Germany	11.0	1. Thrower, N. C.	Australia	10.8
2. Winter, E. M.	South Africa	11.1	2. Bystrova, G.	U.S.S.R.	10.9
3. Cooke, G. J.	Australia	11.4	3. Lambert, M.	France	10.9
4. Picado, A.	France	11.5	4. Sander, M.	Germany	11.1
5. Bessedina, N.	U.S.S.R.	11.5	5. Sanopal, F.	Philippines	11.8
6. Robertson, I. R.	U.S.A.	11.9	•	**	
7. Cinco, M.	Philippines	12.1	Wind velocity	: 3 metres/sec, assisting	ng.

### **SEMI-FINALS**

The first three in each semi-final qualified for the Final.

SEMI-FINAL 1			SEMI-FINAL 2		
		sec.			sec.
1. Strickland, S. B.	Australia	10.8	1. Bystrova, G.	U.S.S.R.	11.0
2. Köhler, G. I.	Germany	10.8	2. Thrower, N. C.	Australia	11.0
3. Golubnichaia, M.	U.S.S.R.	11.0	3. Cooke, G. J.	Australia	11.1
4. Lambert, M.	France	11.1	4. Gastl, C.	Germany	11.1
5. Díaz, B.	Cuba	11.2	5. Winter, E. M.	South Africa	11.3
6. Quinton, C. L.	Gt. Britain and N. Ireland	11.4	6. Stuart, M. F.	New Zealand	11.3

Wind velocity: 0.9 metres/sec, assisting.

## FINAL

		sec.
1. STRICKLAND, S. B.	Australia	10.7*
2. KÖHLER, G. I.	Germany	10.9
3. THROWER, N. C.	Australia	11.0
4. Bystrova, G.	U.S.S.R.	11.0
5. Golubnichaia, M.	U.S.S.R.	11.3
6. Cooke, G. J.	Australia	11.4

Wind velocity: 1.3 metres/sec, opposing.

\* New Olympic Record.

The finish of the 80 m. Hurdles. From left—Strickland (1st), Thrower (3rd), Bystrova (4th), Golubnichaia (5th), Cooke (6th) and Köhler (2nd).



# 4 x 100 METRES RELAY (WOMEN)

#### Previous Olympic Winners

		sec.
1928	Canada	48.4
1932	U.S.A.	47.0
1936	U.S.A.	46.9
1948	Netherlands	47.5
1952	U.S.A.	45.9

World Record: 45.2 sec, U.S.S.R. (V. Krepkina, M. Itkina, O. Kocheleva, I. Botchkareva), Kiev, 1956.

Olympic Record: 45.9 sec—U.S.A. (M. Faggs, B. Jones, J. Moreau, C. Hardy), 1952.

Germany (U. Knabe, M. Sander, H. Klein, M. Petersen), 1952.

There were 58 entries from 9 nations; 36 participants from 9 nations.

#### FIRST ROUND

The first three teams in each heat qualified for the Final.

HEAT 1 HEAT 2

1. Australia 2. Germany 3. Italy 4. France 5. Canada	sec. 44.9 44.9 45.9 46.3 46.6	<ol> <li>Gt. Britain and N. Ireland</li> <li>U.S.A.</li> <li>U.S.S.R.</li> <li>Poland</li> </ol>	sec. 45.3 45.4 46.1 46.5
--	--	--	--------------------------------------

## FINAL

	sec.
1. AUSTRALIA	44.5*
2. GT. BRITAIN AND N. IRELAND	44.7
3. U.S.A.	44.9
4. U.S.S.R.	45.6
5. Italy	45.7
6. Germany	47.2

<sup>\*\*</sup> New World Record and New Olympic Record.

#### **TEAM MEMBERS**

Australia:	Canada:	France :	Germany:	Gt. Britain and N. Ireland:
Croker, N. W. Cuthbert, B. Mellor, F. N. Strickland, S. B.	Haslam, E.	Capdevielle, C.	Köhler, G. I.	Armitage, H. J.
	Kozak, D. E.	Fluchot, M.	Mayer, B.	Pashley, A.
	Matheson, D. E.	Henry, S.	Sander, M.	Paul, J.
	Rever, M.	Picado, A.	Stubnick, C.	Scrivens, J. E.

Italy:	Poland:	<i>U.S.A.:</i>	U.S.S.R. :
Bertoni, L.	Kusion, M.	Daniels, I. F.	Botchkareva, I.
Greppi, M.	Lerczak, B.	Faggs, M.	Itkina, M.
Leone, G.	Minicka, G.	Matthews, M. R.	Krepkina, V.
Musso, M.	Richter, H. J.	Rudolf, W. G.	Rezchikova, G.



The last change-over. Paul of the British team hands over in the lead to Armitage, but Cuthbert prepares to challenge.

The Australian team. From left—Mellor, Croker, Cuthbert and Strickland.





The British team. From left—Scrivens, Pashley, Paul and Armitage.

The U.S.A. team. From left— Matthews, Rudolf, Faggs and Daniels.



# HIGH JUMP (WOMEN)

#### Previous Olympic Winners

			It.	ın.	m.
1928	E. Catherwood	Canada	5	$2\frac{1}{2}$	1.59
1932	J. Shiley	U.S.A.	5	51/4	1.65
1936	<ol> <li>Csak</li> </ol>	Hungary	5	3	1.60
1948	A. Coachman	U.S.A.	5	6 <b>%</b>	1.68
1952	E. Brand	South Africa	5	53/4	1.67

World Record: 5 ft. 8¾ in. (1.75 m.), Y. Balas (Rumania), Bucharest, 1956

Olympic Record: 5 ft. 61/8 in. (1.68 m.)—A. Coachman (U.S.A.), 1948.

D. Tyler (Great Britain), 1948.

There were 20 entries from 13 nations; 19 participants from 12 nations.

The competition began at 1.40 m. and continued at 1.50, 1.55, and 1.58 m. 1.58 m. was the qualifying height. All competitors who cleared this height took part in the Final, starting at 1.40 m. then 1.50, 1.55, 1.60, 1.64, 1.67, 1.70, then in 2 cms. rises.

		m.	It.	ın.
1. McDANIEL, M. L.	U.S.A.	1.76	5	91/4**
2. HOPKINS, T. E.	Gt. Britain and N. Ireland	1.67	5	5¾ Equal
PISSAREVA, M.	U.S.S.R.	1.67	5	53/4 2nd
4. Larking, G. M.	Sweden	1.67	5	53/4
5. Balas, I.	Rumania	1.67	5	53/4
6. Mason, M. M.	Australia	1.67	5	53/4
7. Donaghy, J. M.	New Zealand	1.67	5	5 <sup>3</sup> / <sub>4</sub>
8. Geyser, H. L.	South Africa	1.64	5	4½ Equal
Voborilova, J.	Czechoslovakia	1.64	5	$4\frac{1}{2}$ 8th
<ol><li>Modrachova, O.</li></ol>	Czechoslovakia	1.64	5	$4\frac{1}{2}$
11. Ballod, V.	U.S.S.R.	1.60	5	3
12. Knapp, R.	Austria	1.60	5	3 Legual
Tyler, D. J. B.	Gt. Britain and N. Ireland	1.60	5 5 5	3 12th
14. Bernoth, C. E.	Australia	1.60	5	3
15. Cooper, J.	Australia	1.55	5	1
16. Bennett, A. E.	Gt. Britain and N. Ireland	1.55	5	1 \ Equal
Whitty, A. A.	Canada	1.55	5	1 16th
18. Kilian, I.	Germany	1.55	5	1 *
Flynn, A. M.	U.S.A.	\$	§	

\*\* New World Record and New Olympic Record.

§§ Failed to qualify for Final.

Hopkins, equal second, competing in the Final series.






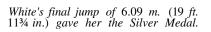
Mildred McDaniel, winner of the High Jump.



An unusual Victory Ceremony with no Bronze Medallist.



Krzesinska makes a leap of 6.35 m. (20 ft. 10 in.) to win the Long Jump.



# LONG JUMP (WOMEN)

### Previous Olympic Winners

1948 O. Gyarmati *Hungary* 18 8½ 5.69 1952 Y. Williams *New Zealand* 20 5¾ 6.24

World Record: 20 ft. 10 in. (6.35 m.), E. Krzesinska (*Poland*), Budapest, 1956. Olympic Record: 20 ft. 5¾ in. (6.24 m.), Y. Williams (*New Zealand*), 1952.

There were 22 entries from 12 nations; 19 participants from 11 nations.

Each competitor had three attempts at the qualifying distance of 5.70 m. All competitors who attained this distance took part in the Final

			111.		ıı.	111.
1.	KRZESINSKA, E.	Poland	6.35		20	10*
2.	WHITE, W. B.	U.S.A.	6.09		19	$11\frac{3}{4}$
3.	DVALIĆHVILI, N.	U.S.S.R.	6.07		19	11
4.	Fisch, E.	Germany	5.89		19	33/4
5.	Lambert, M.	France	5.88		19	31/2
6.	Chaprounova, V.	U.S.S.R.	5.85		19	21/4
7.	Weigel, B. D. E.	New Zealand	5.85		19	21/4
8.	Borwick N.	Australia	5.82		19	1
9.	Kusion, M.	Poland	5.79		18	$11\frac{3}{4}$
10.	Hoffmann, H.	Germany	5.73		18	91/2
11.	Gyarmati, O.	Hungary	5.66		18	63/4
12.	Minicka, G.	Poland	5.64		18	6
	Kozak, D. E.	Canada		§§		
	Hoskin, S.	Gt. Britain and N. Ireland		§§ §§		
	Willis, E. M.	Australia		88		
	Takahashi, Y.	Japan		\$ \$ \$ \$ \$ \$		
	Johnson, M.	Australia		<b>§</b> §		
	Matthews, M. R.	U.S.A.		§§		
	Hopkins, T. E.	Gt. Britain and N. Ireland		§§		

- \* New Olympic Record.
- || Equals World Record.
- §§ Failed to qualify for Final.

Krzesinska and White after the announcement of results.





# THROWING THE DISCUS (WOMEN)

Previous Olympic Winners

			ft. in.	m.
1928	H. Konopacka	Poland	129 1134	39.62
1932	L. Copeland	U.S.A.	133 2	40.58
1936	G. Mauermayer	Germany	156 31/4	47.63
1948	M. Ostermeyer	France	137 6½	41.92
1952	N. Romashkova	U.S.S.R.	168 81/2	51.42

World Record: 187 ft. 1½ in. (57.04 m.), N. Dumbadze (*U.S.S.R.*), U.S.S.R., 1952. Olympic Record: 168 ft. 8½ in. (51.42 m.), N. Romashkova (*U.S.S.R.*), 1952.

There were 22 entries from 12 nations; 22 participants from 12 nations.

Each competitor had three attempts at the qualifying distance of 42 m. All competitors who attained this distance took part in the Final.

			m.	ft.	in.
1.	FIKOTOVA, O.	Czechoslovakia	53.69	176	11/2*
2.	BEGLIAKOVA, I.	U.S.S.R.	52.54	172	$4\frac{1}{2}$
3.	PONOMAREVA, N.	U.S.S.R.	52.02	170	8
4.	Brown, E.	U.S.A.	51.35	168	$5\frac{1}{2}$
5.	Elkina, A.	U.S.S.R.	48.20	158	11/2
	Avellan, I. E.	Argentine	46.73	153	
7.	Voborilová, J.	Czechoslovakia	45.84	150	$4\frac{1}{2}$
8.	Mertová, S.	Czechoslovakia	45.78	150	2
	Manoliu, L.	Rumania	43.90	144	0
10.	Werner, M.	Germany	43.34	142	2
11.	Paternoster. P.	Italy	42.83	140	6
	Kotlusek, N.	Yugoslavia	4216	138	31/2
13.	Jackman, L.	Australia	40.84	133	$11\frac{1}{2}$
	Brömmel, A.	Germany	§§		
	Cotton, S. V.	Australia	§§		
	Yoshino, T.	Japan	§§		
	Allday, S.	Gt. Britain and N. Ireland	§§		
	Lafrenz, AK.	Germany			
	Lawrence, V. D.	Australia	§§ §§		
	MacDonald, J.	Canada	§§		
	Larney, M. L.	U.S.A.	§§		
	Kurrell, P. J.	U.S.A.	§§		

\* New Olympic Record.

§§ Failed to qualify for Final.



Ponomareva in the Final of the Discus.

### PUTTING THE SHOT (WOMEN)

### Previous Olympic Winners

ft. in. m.
1948 M. Ostermeyer France 45 1½ · 13.75
1952 G. Zybina U.S.S.R. 50 1½ · 15.28

World Record: 54 ft. 8¼ in. (16.67 m.), G. Zybina (U.S.S.R.), U.S.S.R., 1955.

Olympic Record: 50 ft. 1½ in. (15.28 m.), G. Zybina (U.S.S.R.), 1952.

There were 19 entries from 10 nations; 18 participants from 9 nations.

Each competitor had three attempts at the qualifying distance of 13 m. All competitors who attained this distance took part in the Final.



Tychkevitch makes a shot during the Final.

			m.	ft.	in.
1.	TYCHKEVITCH, T.	U.S.S.R.	16.59	54	5 *
2.	ZYBINA, G.	U.S.S.R.	16.53	54	23/4
3.	WERNER, M.	Germany	15.61	51	21/2
	Doinikova, Z.	U.S.S.R.	15.54	50	113/4
5.	Sloper, V. I.	New Zealand	15.34	50	33/4
6.	Brown, E.	U.S.A.	15.12	49	71/4
	Branner, R.	Austria	14.60	47	$10\frac{3}{4}$
	Kotlusek, N.	Yugoslavia	14.56	47	91/4
	Usenik, M.	Yugoslavia	14.49	47	61/4
	MacDonald, J.	Canada	14.31	46	111/4
	Lüttge, J.	Germany	13.88	45	61/4
12.	Lafrenz, AK.	Germany	13.72	45	0
13.	Lawrence, V. D.	Australia	13.12	43	$0^{1/2}$
	Testa, L. A.	U.S.A.	13.06	42	10
15.	Allday, S.	Gt. Britain and N. Ireland	12.71	41	81/4
	Deubel, P.	U.S.A.	88		
	Breen, M. P.	Australia	§§ §§		
	Woodlock, M. J.	Australia	§§		

\* New Olympic Record.

§§ Failed to qualify for Final.



 $\label{thm:prop:second} \textit{Zybina, second place-getter, completes a throw.}$ 

Women Shot Put victors with their Medals.



## THROWING THE JAVELIN (WOMEN)

#### Previous Olympic Winners

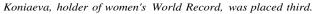
			π.	ın.	m.
1932	M. Didrikson	U.S.A.	143	4	43.68
1936	T. Fleischer	Germany	148	23/4	45.18
1948	H. Bauma	Austria	149	6½	45.57
1952	D. Zátopková	Czechoslovakia	165	7	50.47

World Record: 182 ft. (55.48 m.), N. Koniaeva (*U.S.S.R.*), Kiev, 1954. Olympic Record: 165 ft. 7 in. (50.47 m.), D. Zátopková (*Czechoslovakia*), 1952.

There were 19 entries from 12 nations; 19 participants from 12 nations.

Each competitor had three attempts at the qualifying distance of 43 m. All competitors who attained this distance took part in the Final.

		m.	ft. in.
1. IAOUNZEM, I.	U.S.S.R.	53.86	176 8*
2. AHRENS, M.	Chile	50.38	165 3
3. KONIAEÝA, N.	U.S.S.R.	50.28	164 111/2
4. Zátopková, D.	Czechoslovakia	49.83	163 51/2
5. Almqvist, I. M.	Sweden	49.74	163 2
6. Figwer, U.	Poland	48.16	158 0
7. Vigh, E.	Hungary	48.07	157 81/2
8. Anderson, K. L.	U.S.A.	48.00	157 51/2
<ol><li>Wojtaszek, A.</li></ol>	Poland	46.92	153 11
10. Raue, E.	Germany	45.87	150 51/2
11. Larney, M. L.	U.S.A.	45.27	148 6
12. Shida, Y.	Japan	44.96	147 6
13. Brömmel, A.	Germany	44.67	146 61/2
14. Wershoven, A.	U.S.A.	44.29	145 31/2
Paternoster, P.	Italy	§ §	
Innis, H.	Australia	§§	
George, I. M.	Canada	§§	
Heath, J. M.	Australia	§§	
Wright, M. F.	Australia	§§	







### FEDERATION INTERNATIONALE DE BASKETBALL AMATEUR

President: Willard N. Greim (U.S.A.)

Secretary-General: R. William Jones (Gt. Britain)

### AMATEUR BASKETBALL UNION OF AUSTRALIA

President: F. Logue Hon. Secretary: K. B. Watson

#### JURY OF APPEAL

Chairman: Willard N. Greim

S. Bessonov (U.S.S.R.)

R. Lescaret (France)

I. Raposo (Brazil)

M. Maeda (Japan)

#### TECHNICAL COMMITTEE

R. William Jones

Dr. F. Hepp (Hungary) Dr. I. Burge (Australia)

#### REFEREES

W. Kostine (U.S.S.R.)

P. Reverberi (Italy)

R. Blanchard (France)

R. Strath (Australia)

B. Harvey (New Zealand)

C. Sien (Singapore)

S. Siniakov (U.S.S.R.)

D. Hughes (Australia)

S. Gasaki (Japan)

P. Wiltshire (Australia)

B. K. Marsh (New Zealand)

U. Simri (Israel)

C. Jones (Australia)

D. Thomas (Australia)

W. D. Annells (Australia)

A. Gomelskii (U.S.S.R.)

#### ARENA MANAGER

J. J. Carter

#### ASSISTANT ARENA MANAGER

F. Logue


#### **BASKETBALL**

Melbourne being a city in which very few stadia are available for the conduct of indoor sports, the Organizing Committee was faced with a problem in providing a suitable site for the basketball competition. Eventually an annexe to the Exhibition Building constructed for the purpose provided an excellent playing area. Spectator accommodation was adequate except at night sessions when it was much overtaxed.

Training sessions were arranged at four halls, through the Training Allocation Office at the Olympic Village.

As only fifteen countries entered for the basketball event, it was not necessary to play eliminating matches.

The fifteen entrants were divided into three groups of four teams and one group of three teams. Every team played every other team within its group and the best two teams from every group—eight teams in all—went on to the semi-finals in two groups of four teams. The best two teams from each of these semi-final groups went on to play for placings 1-4; the remaining four teams from the semi-finals played for placings 5-8. In the finals, the top team in semi-final group A played the second team in group B; the top team in group B played the second team in group A. The winning teams of these two matches then played off to decide 1-2 places; the two losers played to decide 3-4 places. The lower group from the semi-finals played in a similar way for positions 5-6 and 7-8.



Byung Hyun Cho (8) tries to intercept as Pickel (11) passes to Brinham (5) during the Canada - Korea match.


Simultaneously with the Olympic tournament a consolation competition was played on the same lines among the seven teams eliminated in the first round. This proved satisfactory since it provided all teams with matches throughout the entire tournament and made possible the grading of all teams from 1-15. Keen interest was shown by spectators and teams alike in the final grading of the teams from 9-15.

The styles of play used by teams from different areas were studied with interest by the spectators. Perhaps the team which appealed most to the Australian audience was that from Uruguay, some of whose matches were close and full of incident. The fast, neat and clever ball-handling of the far Eastern teams was at all times a delight to watch; the systematic effectiveness of the tall, fast and agile U.S.A. team consistently evoked admiration.


The qualifying matches quickly determined that two teams in each group were oustanding, but this did not prevent a regular parade of keenly contested and interesting matches. Probably the best match in these early rounds was that in which Uruguay defeated Bulgaria 70-65 after an excellent contest.


The following eight teams survived the qualifying matches and progressed to the semi-finals, which they contested in two groups. Group A consisted of Uruguay, France, Chile and Philippines; Group B of Bulgaria, Brazil, U.S.S.R. and U.S.A.

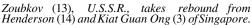
Itoyama (3) of Japan and Saitang (11) of Thailand go up for the ball together.




Jones (5) of U.S.A. scores against the Philippines.









Tsu-Li Chen (12) of China shoots for the basket. Bumbers of Australia trying to intercept.

These semi-finals provided some exciting matches particularly in Group A. Philippines were involved in two tied games; the first with Uruguay at 68-68, only to lose 79-70. In their second match they tied 55-55 with France, on this occasion winning eventually 65-58. Entering the last round of matches, in group A Uruguay had two wins, France and Philippines one each, and Chile were without a victory. Philippines therefore appeared to have an excellent chance of entering the finals. This golden opportunity was lost and they were defeated by Chile 88-69. France defeated Uruguay in an exciting match 66-62, to enter the finals with Uruguay. Results in the other group of semi-finalists were much more clear-cut and U.S.A. and U.S.S.R. survived these matches to enter the finals. These two teams did not meet until the final round of matches in the semi-finals, by which time both teams were assured of entering the finals, and a general impression was gathered that neither side exerted itself to the full extent in this their first meeting in the competition. U.S.A. won comfortably 85-55.

In the finals for positions 1-4, U.S.S.R. defeated France in a keen match 56-49; in the other match U.S.A. had an easy win over Uruguay 101-38. It appeared that the opponents of U.S.A. considered their task hopeless from the outset and put up only token resistance.

Uruguay and France meeting to decide third place similarly put up a match typical of the teams, all players giving their utmost and providing a most entertaining session. The scores were at all times close, with Uruguay generally in front; Uruguay eventually ran out winners by 9 points, 71-62 and so won the Bronze Medals.

The final for first position was at no time an exciting match. U.S.A. appeared to have complete control throughout the game; at half-time U.S.A. led by 29 points, which was increased to 34 points by the conclusion of the match. The very tall men of the U.S.S.R. team were too slow to counter the equally tall but faster and much more agile men of the U.S.A. team. In winning the Gold Medal match 89-55, U.S.A. proved itself the outstanding team of the competition. Just how good this team was could not be gauged on results alone, as its members were never really under pressure or fully extended in any match.

The spirit of the teams was throughout friendly and co-operative. All matches were played with a sportsmanship which reflected credit on every team which participated.

Unfortunately, few teams had a referee with them to officiate at the Games. Of the sixteen referees on the roster, six were provided by Australia, three by U.S.S.R., one each by France, Japan and Singapore, while the remaining four referees came from countries not represented by teams in the competition, two from New Zealand and one each from Israel and Italy. Thus, ten teams represented in the competition did not provide a referee. This shortage of referees from various countries created difficulties in the rostering of referees for the seven matches which were played daily.

That the competition proceeded so smoothly was due to the efficient work of all officials, the co-operation of all teams and the guiding hand of the Federation Internationale de Basketball Amateur. Basketball proved a great success.

Previous Olympic Winners
1936 U.S.A. 1948 U.S.A. 1952 U.S.A.

There were 202 entries from 17 nations; 174 participants from 15 nations.

#### PRELIMINARY GROUPS

### 22nd to 26th November

Group A	P	W	L	F	A	Pts.	Group C	P	W	L	F	A	Pts.
U.S.A.	3	3	0	320	122	6	Uruguay	3	3	0	238	187	6
Philippines	3	2	1	185	226	5	Bulgaria	3	2	1	242	199	5
Japan	3	1	2	171	225	4	Republic of China	3	1	2	216	249	4
Thailand	3	0	3	123	226	3	Korea	3	0	3	194	255	3
Group B							Group D						
France	3	3	0	236	183	6	Brazil	2	2	0	167	125	4
U.S.S.R.	3	2	1	255	177	5	Chile	2	1	1	137	134	3
Canada	3	1	2	206	234	4	Australia	2	0	2	122	167	2
Singapore	3	0	3	154	257	3							

#### QUARTER-FINALS

#### 27th to 29th November

	To	p 8	Гeams				Lowe	er 7	Team	S			
Group A	P	W	L	F	A	Pts.	Group C	P	W	L	F	Α	Pts.
France Uruguay Chile Philippines	3 3 3 3	2 2 1 1	1 1 2 2	195 221 221 204	187 209 220 225	5 5 4 4	Republic of China Australia Singapore Thailand	3 3 3	3 2 1 0	0 1 2 3	218 258 200 150	189 208 215 214	6 5 4 3
Group B U.S.A. U.S.S.R. Bulgaria Brazil	3 3 3 3	3 2 1 0	0 1 2 3	283 208 182 192	150 209 224 282	6 5 4 3	Group D Canada Japan Korea	2 2 2	2 1 0	0 1 2	147 143 130	123 140 157	4 3 2



Timing clock, Scoreboard and plastic backboard as at each end of the court.

#### **SEMI-FINALS**

#### 30th November

			3011 1101	CHIOCI	
	To	op 8 Teams		Lower 7 Teams	
Brazil	defeated	Chile	89-64	Singapore bye	
Bulgaria	,,	Philippines	80-70		1-47
U.S.S.R.	,,	France	56-49	,,	2-61
U.S.A.	••	Uruguay	101-38	Canada " Australia 83	3-38

#### **FINALS**


### 1st December

Top 8 Tear	ns	Lower 7 Teams
Uruguay " France	75-68 for 7th place 64-52 for 5th place 71-62 for 3rd place 8. 89-55 for 1st place	Canada defeated Japan 75-60 for 9th place Republic of China , Australia 87-70 for 11th place Singapore , Korea 92-79 for 13th place Thailand placed 15th

#### FINAL **PLACINGS**

- 1. U.S.A.
  2. U.S.S.R.
  3. URUGUAY
  4. France
  5. Bulgaria
  6. Brazil
  7. Philippines
  8. Chile
  9. Canada
  10. Japan
  11. Republic of China
  12. Australia
  13. Singapore
- 13. Singapore 14. Korea
- 15. Thailand

369 24



The enthusiastic play by the South American teams from Brazil, Chile and Uruguay added colour and enjoyment to the tournament.

W. Marques (Brazil) takes the ball as he leaps past J. Ostoic (Chile).


#### TEAM PERSONNEL

The following players took part in every match for their team :-

Australia P. Demos G. Heskett P. Bumbers S. Dargis I. Friedenfelds C. J. Burdett J. O. Dancis P. J. Sutton	Canada D. de F. MacIntosh M. Brown D. S. Brinham L. E. Wild R. Bissett C. A. Osborne G. W. Stulac R. A. Stuart B. Pickel	France R. Haudegand C. Baltzer R. Monclar R. Veyron G. Sturla H. Rey R. Antoine H. Grange Y. Gominon	Philippines  R. Manulat  R. Campos, jr.  C. Badion  L. Carbonel  M. Urra  R. Barretto  L. Marquicias  A. Villamor	U.S.S.R.  V. Mouijnieks M. Valdman V. Torban S. Stonkous K. Petkiavitchous A. Botchkarev I. Kroumigne M. Semenov

#### BASKETBALL

Brazil	Chile	Japan	Singapore	U.S.A.
<ul> <li>Z. de Azevedo</li> <li>N. Marques Lisboa</li> <li>W. Marques</li> <li>A. Bonfietti</li> <li>J. Gedeao</li> <li>W. Bombarda</li> <li>J. C. Dortas Oliveiri</li> <li>M. Facci</li> <li>E. Bispo dos Santos</li> <li>J. L. Santos Azevedo</li> <li>F. Sucena Rasga Filho</li> <li>A. A. Pasos</li> </ul>	L. Salvadores J. Ostoic M. Garafulic P. Araya R. Bernedo V. Mahana O. Silva R. Urra H. Raffo O. Etcheverregaray J. Arredondo R. Etchepare	T. Itoyama M. Fujita T. Sugiyama R. Arai H. Saito S. Shoji H. Konno T. Noborisaka K. Imaizumi R. Ohira S. Nara	K. G. Ong L. S. Ho T. C. Ko C. M. Lee K. P. Wong T. K. Yee G. H. Yeo S. F. Chen T. S. Wee J. Henderson	C. C. Cain W. M. Houghland K. C. Jones W. F. Russel J. P. Walsh W. B. Evans B. E. Haldorson R. P. Tomsic R. J. Boushka G. Ford R. E. Jeangerard C. F. Darling
Bulgaria	Republic of China	Korea	Thailand	Uruguay
A. V. Atanassov V. S. Slavov I. G. Mirtchev V. B. Radev G. S. Kanev V. P. Mantchenko G. M. Panov K. K. Totev T. R. Savov L. I. Panov N. V. Ilov	J. H. Ling C. P. Hoo H. C. Chien S. F. Tong Y. J. Wang W. Chu Y. A. Wu P. H. Yung L. K. Lai T. L. Chen J. Yap H. K. Loo	B. S. An Y. S. Kim B. H. Cho Y. K. Kim S. T. Ko N. C. Paik H. I. Kim T. K. Choi Y. S. Ahn C. P. Kim	K. Chatvalwong V. Chivacharern V. Imnoi S. Julmanichoti M. Ounanulom S. Rukpanich C. Sailee K. Sailee K. Saitang A. Saranont C. Sonthong T. Sriratana	C. Blixen R. Cortes H. Costa N. Chelle N. Demarco H. García Otero C. González S. Matto O. Moglia R. Mera A. Olascoaga M. Scarón



The U.S.A. team used their height and agility to the best advantage. W. F. Russel (6) outjumps A. Laouritenas (U.S.S.R.) to take a rebound.



G. F. Darling (U.S.A.) playing in glasses shoots for the basket.

## DETAILED RESULTS OF MATCHES


QUALIFYING ROUND

	<b>GROUP</b>	A
Philippines d. Thailand	55-44	(Half-time score: 34-24)
Referee: W. Kostine (U.S.S.R.)		Umpire: D. Hughes (Australia)
U.S.A. d. Japan	98-40	(Half-time score: 33-20)
Referee: D. Thomas (Australia)		Umpire: S. Siniakov (U.S.S.R.)
U.S.A. d. Thailand	101-29	(Half-time score : 54-12)
Referee: D. Hughes (Australia)		Umpire: B. Marsh (New Zealand)
Philippines d. Japan	76-61	(Half-time score: 37-29)
Referee: R. Blanchard (France)		Umpire: A. Gomelskii (U.S.S.R.)
Japan d. Thailand	70-50	(Half-time score: 35-20)
Referee: S. Siniakov (U.S.S.R.)		Umpire: B. Harvey (New Zealand)
U.S.A. d. Philippines	121-53	(Half-time score: 66-23)
Referee: C. Sien (Singapore)		Umpire: P. Wiltshire (Australia)
	<b>GROUP</b>	В
U.S.S.R. d. Canada	97-59	(Half-time score: 46-20)
Referee: P. Reverberi (Italy)		Umpire: D. Thomas (Australia)
France d. Singapore	81-54	(Half-time score: 44-22)
Referee: R. Strath (Australia)		Umpire: U. Simri (Israel)
Canada d. Singapore	85-58	(Half-time score: 51-30)
Referee: W. Anello (Australia)		Umpire: B. Harvey (New Zealand)
France d. U.S.S.R.	76-67	(Half-time score: 24-18)
Referee: P. Reverberi (Italy)		Umpire: R. Strath (Australia)
U.S.S.R. d. Singapore	91-42	(Half-time score : 40-21)
Referee: D. Thomas (Australia)		Umpire: S. Sasaki (Japan)
France d. Canada	79-62	(Half-time score: 43-35)
Referee: P. Reverberi (Italy)		Umpire: R. Strath (Australia)
	GROUP	C
Republic of China d. Korea	83-76	(Half-time score: 42-28)
Referee: R. Blanchard (France)	03 70	Umpire: R. Strath (Australia)
Uruguay d. Bulgaria	70-65	(Half-time score : 38-35)
Referee: R. Blanchard (France)	70 05	Umpire: S. Sasaki (Japan)
Uruguay d. Republic of China	85-62	(Half-time score : 39-36)
Referee: W. Kostine (U.S.S.R.)		Umpire: P. Wiltshire (Australia)
Bulgaria d. Korea	89-58	(Half-time score : 47-33)
Referee: D. Thomas (Australia)		Umpire: C. Sien (Singapore)
Bulgaria d. Republic of China	88-71	(Half-time score: 47-35)
Referee: R. Blanchard (France)		Umpire: C. Jones (Australia)
Uruguay d. Korea	83-60	(Half-time score: 35-25)
Referee: D. Hughes (Australia)		Umpire: A. Gomelskii (U.S.S.R.)
	GROUP	
Brazil d. Chile	78-59	(Half-time score : 39-34)
Referee: P. Reverberi (Italy)	10-39	Umpire: C. Sien (Singapore)
Brazil d. Australia	89-66	(Half-time score : 50-35)
Referee : U. Simri (Israel)	07-00	Umpire: S. Siniakov (U.S.S.R.)
Chile d. Australia	78-56	(Half-time score: 37-27)
Referee: W. Kostine (U.S.S.R.)	10-30	Umpire: U. Simri (Israel)
(3.8.6.)		2

### **SEMI-FINALS**

### (Top 8 Teams) GROUP A

France d. Chile Referee: W. Kostine (U.S.S.R.)	71-60	(Half-time score: 37-23) Umpire: R. Strath (Australia)
Uruguay d. Philippines	79-70	(Half-time score : 42-39) (†)
Referee: U. Simri (Israel)		Umpire: C. Jones (Australia)
Uruguay d. Chile	80-73	(Half-time score: 40-25)
Referee: P. Reverberi (Italy)		Umpire: D. Hughes (Australia)
Philippines d. France	65-58	(Half-time score : 30-26) (†)
Referee: W. Kostine (U.S.S.R.)		Umpire: D. Thomas (Australia)
Chile d. Philippines	88-69	(Half-time score: 42-32)
Referee: W. Kostine (U.S.S.R.)		Umpire: D. Hughes (Australia)
France d. Uruguay	66-62	(Half-time score: 38-31)
Referee: U. Simri (Israel)		Umpire: P. Wiltshire (Australia)



France and Uruguay scramble for a rebound.

### GROUP B

U.S.A. d. Bulgaria Referee: C. Sien (Singapore)	84-44	(Half-time score: 48-19) Umpire: W. Annells (Australia)
U.S.S.R. d. Brazil Referee: P. Reverberi (Italy)	87-68	(Half-time score: 37-28) Umpire: D. Thomas (Australia)
U.S.S.R. d. Bulgaria Referee: R. Blanchard (France)	66-56	(Half-time score: 37-32) Umpire: P. Wiltshire (Australia)
U.S.A. d. Brazil Referee: R. Strath (Australia)	113-51	(Half-time score: 50-22) Umpire: S. Sasaki (Japan)
U.S.A. d. U.S.S.R. Referee: R. Strath (Australia)	85-55	(Half-time score: 39-32) Umpire: S. Sasaki (Japan)
Bulgaria d. Brazil Referee: R. Blanchard (France)	82-73	(Half-time score: 38-36) Umpire: D. Thomas (Australia)

### **SEMI-FINALS**

# (Lower 7 Teams) GROUP C

O O	ROUI	C
Australia d. Thailand	87-48	(Half-time score: 48-23)
Referee: A. Gomelskii (U.S.S.R.)		Umpire: B. Harvey (New Zealand)
Republic of China d. Singapore	67-64	(Half-time score : 26-23)
Referee: S. Sasaki (Japan)		Umpire: B. Marsh (New Zealand)
Singapore d. Thailand	62-50	(Half-time score: 29-26)
Referee: A. Gomelskii (U.S.S.R.)		Umpire: B. Harvey (New Zealand)
Republic of China d. Australia	86-73	(Half-time score: 39-40)
Referee: U. Simri (Israel)		Umpire: C. Sien (Singapore)
Republic of China d. Thailand	65-52	(Half-time score: 35-31)
Referee: C. Jones (Australia)		Umpire: B. Harvey (New Zealand)
Australia d. Singapore	98-74	(Half-time score: 48-36)
Referee: S. Siniakov (U.S.S.R.)		Umpire: B. Marsh (New Zealand)
G	ROUP	D

#### GROUP D

Canada d. Korea	74-63	(Half-time score : 32-31) (†)
Referee: R. Blanchard (France)		Umpire: D. Hughes (Australia)
Japan d. Korea	83-67	(Half-time score: 36-23)
Referee: S. Siniakov (U.S.S.R.)		Umpire: C. Jones (Australia)
Canada d. Japan	73-60	(Half-time score: 40-26)
Referee: W. Annells (Australia)		Umpire: A. Gomelskii (U.S.S.R.)

### FINAL ROUND


### (Top 8 Teams)

Brazil d. Chile	89-64	(Half-time score: 55-33)
Referee: S. Siniakov (U.S.S.R.)		Umpire: D. Hughes (Australia)
Bulgaria d. Philippines	80-70	(Half-time score: 50-43)
Referee: P. Reverberi (Italy)		Umpire: U. Simri (Israel)
U.S.S.R. d. France	56-49	(Half-time score: 25-19)
Referee: D. Thomas (Australia)		Umpire: S. Sasaki (Japan)
U.S.A. d. Uruguay	101-38	(Half-time score: 51-10)
Referee: R. Strath (Australia)		Umpire: C. Sien (Singapore)

### FINAL ROUND

### (Lower 7 Teams)

(Lower / Teams)				
Korea d. Thailand 61-47 (Half-time score: 33-28)				
Referee: W. Annells (Australia) Umpire: B. Marsh (New Zealand)				
Japan d. Republic of China X2-61 (Half-time score: 3X-32)				
Referee: P. Wiltshire (Australia) Umpire: B. Harvey (New Zealand)				
Referee: P. Wiltshire (Australia) Canada d. Australia Referee: R. Blanchard (France)  Umpire: B. Harvey (New Zealand) (Half-time score: 30-18) Umpire: A. Gomelskii (U.S.S.R.)				
Referee: R. Blanchard (France) Umpire: A. Gomelskii (U.S.S.R.)				
Match for 13th and 14th Places				
Singapore d. Korea 92-79 (Half-time score : 45-39) Referee : C. Jones (Australia) Umpire : B. Harvey (New Zealand)				
Referee: C. Jones (Australia) Umpire: B. Harvey (New Zealand)				
Match for 11th and 12th Places				
Republic of China d. Australia 87-70 (Half-time score : 46-32) Referee : A. Gomelskii (U.S.S.R.) Umpire : S. Sasaki (Japan)				
Match for 9th and 10th Places				
Canada d. Japan 75-60 (Half-time score : 39-34) Referee : S. Siniakov (U.S.S.R.) Umpire : D. Hughes (Australia)				
Match for 7th and 8th Places				
Philippines d. Chile 75-68 (Half-time score : 33-38) Referee : P. Wiltshire (Australia) Umpire : C. Sien (Singapore)				
Match for 5th and 6th Places  Pulgaria d Prozil  (Half time access 27.26)				
Bulgaria d. Brazil 64-52 (Half-time score : 27-26) Referee : S. Sasaki (Japan) Umpire : D. Thomas (Australia)				
Match for 3rd and 4th Places  Very description of France (Helf time score : 27.20)				
Uruguay d. France 71-62 (Half-time score : 37-29) Referee : W. Kostine (U.S.S.R.) Umpire : P. Reverberi (Italy)				
Match for 1st and 2nd Places				
U.S.A. d. U.S.S.R. 89-55 (Half-time score : 56-27)				
Referee: R. Blanchard (France)  Umpire: R. Strath (Australia)				
(t) = With one extra period.				
= will one extra period.				




Beugnot (14) of France defends against Moglia of Uruguay.




The U.S.A. team make a concentrated attack against U.S.S.R.

Semenov of U.S.S.R. (right) goes for a free ball.



Russel (6) of U.S.A. again uses his height.





### ASSOCIATION INTERNATIONALE DE BOXE AMATEUR

President of Honour:

Maj.-Gen. W. R. E. Murphy, D.S.O., M.C., M.A. (Ireland)

President: Emile Gremaux (France)

Hon. Life President: H. G. H. Chandley (Great Britain)

Vice-Presidents:

M. Grandgagnage (Belgium) R. Lisowski (Poland) Bruno Rossi (Italy)

Hon. Secretary-Treasurer: Lt.-Col. R. H. Russell

#### JURY OF APPEAL

President: E. Gremaux (France)

B. Rossi (*Italy*)
R. H. Russell (*Gt. Britain*)
G. R. Johnstone (*Scotland*)
N. J. Barack (*U.S.A.*)
N. Nikiforov-Denisov (*U.S.S.R.*)
E. Bohm (*West Germany*)

#### AMATEUR BOXING UNION OF AUSTRALIA

President: L. E. Duff

Hon. Secretary-Treasurer: A. Tunstall Arena Manager: J. A. V. Castle

#### COMMISSION OF REFEREEING AND JUDGING

President: B. Rossi (Italy)

K. Gradopolov (*U.S.S.R.*) D. G. Obeyesekere (*Ceylon*) K. P. Kuka (*India*) R. Vaisberg (*France*) C. L. Thompson (*Gt. Britain*)

### REFEREES AND JUDGES

A. Gilardi (Italy)

J. Henderson (Scotland)

H. Hedger (England) G. McLaughlin (Canada)

J. Neuding (Poland) D. P. Sommerville (New Zealand)

A. V. Timoshin (*U.S.S.R.*) E. M. Devery (*U.S.A.*) H. Hertel (*East Germany*)


#### **JUDGES**

I. Gruia (*Rumania*) S. J. Chuu (Korea)

K. Kovacz (Hungary)

Basir Ali Shaika (Pakistan)

W. Burns (Australia) Vongse Hiranyalekha (Thailand) A. L. Tanner (Australia)



Lucas (right) of Chile and Wojciechowski of Poland during Light Heavyweight Quarter-final, won by Lucas.

### **BOXING**

Preparations for the Olympic boxing events began, under the direction of the Amateur Boxing Union of Australia, fifteen months before the Games.

The Union appointed its principal officers to co-operate with the Technical Department in the organization immediately advice was received from the Association Internationale de Boxe Amateur.

The President of the Australian Union was appointed Director for the contests, with an Assistant Director and an Arena Manager.

Plans were drawn up for five training venues, and portable rings, heavy and medium punching bags, speed balls, boxing gloves, skipping ropes, &c., were obtained. Of the five training venues, four were situated in a large Army drill hall, with dividing walls to ensure privacy. The fifth was at the Russell-street police gymnasium.

Two hundred sets of boxing gloves were obtained from England, under the supervision of the A.I.B.A. Bandages, sponges, drinking mugs, plastic water buckets, resin, red and blue distinguishing waistbands, number patches, and spare laces, were provided by the Organizing Committee. From sample copies supplied by the A.I.B.A. competitors' weighing cards, medical cards and judges' scoring sheets were printed by the Organizing Committee.

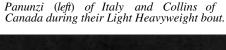
For the actual staging of the boxing programme, in the new stadium at West Melbourne, about 100 officials were appointed.

Measures to remedy defects in the portable aluminium ring, in hand before the Games, were withheld pending an inspection by M. Gremaux and Colonel Russell, who regarded it as satisfactory in respect of rigidity. The A.I.B.A. had objected to a rigid ring and struts under the ring were considered unnecessary by M. Gremaux and Colonel Russell. They did, however, decide that the plastic covered steel ropes did not comply with their regulations, and these were duly replaced by hemp ropes covered with a canvas binding.

The Stadium just completed, with seating for 7,000, was ideal for the staging of Olympic boxing. The ring, situated in the centre of the Stadium, was easily visible to the press, who were situated on one side of the Stadium on a raised platform 5 feet from the floor and 20 feet from the ring. Here they had direct contact with the Main Stadium facilities for press coverage and radio hook-ups throughout the world. A separate press interview room was provided.

Twenty separate cubicles were set aside for the teams. Every room was equipped with locker, rubbing-down table and warm blanket; hot showers and toilets were within easy access.

A big equipment room close to the gloving and warming-up rooms, and to the entrance, made the handling and escorting of the boxers to the ringside easy. The teams arrived at the Stadium and were escorted by marshals under the direction of the officer-in-charge of the dressing room marshals, who had a sheet with every team's dressing room listed. Each dressing room bore the name of the team's country on the door, printed on replaceable cards.





When it was time for a competitor to be prepared for a bout, two marshals went to the dressing room and escorted him, with his trainer, to the gloving room. Here, issued with bandages, and closely watched while these were placed around his hands, he was supplied with gloves and these having been laced, he was then escorted to the warming-up room, still in the company of two marshals.

At all times, while one set of competitors was being gloved up, one bout was being staged in the ring and two bouts held in reserve. While the winner of one bout was being named, two marshals were escorting the next competitors to the ringside, accompanied by another marshal carrying two fresh buckets of clean water, a sponge and towel. During the boxing, the marshals sat at the ringside waiting to escort the competitors back to the dressing rooms after the contest. The A.I.B.A. officials expressly recorded their satisfaction with the marshalling, gloving and other ringside arrangements, which resulted in a pair of boxers always being ready to succeed another pair without any pause, even when a succession of bouts had ended prematurely. They also made a test check among the boxers as to their reactions to the gloves, ring and other arrangements; the result was unanimously favourable.

The medical examination of competitors took place two days before the opening of the boxing programme. This examination, which included heart, blood pressure, &c., was held in the amenities hall at the Olympic Village at which every contestant was issued with a medical examination and weigh-in card. Further medical examinations and weigh-ins took place every morning. The first weigh-in of all competitors before the draw was held in the hall the morning of the commencing day of boxing.

Twelve weighing machines were available, one scale for every division, two for test weighing. With the exception of the initial weigh-in where procedure was departed from at the request of the A.I.B.A. with some consequent confusion, the weighing-in went smoothly and finished before scheduled time.

A total of 164 competitors entered from 35 nations, of whom 161 from 34 nations weighed-in and boxing was held 8 nights and 5 afternoons.

The contests were carried out in the highest traditions of Olympic sportsmanship.

Provision was made at the ringside for an unobstructed view of the ring for the President, Honorary Secretary and Jury of the A.I.B.A., chairs and tables being provided. At one corner was situated the timekeeper, at another the two announcers (English and French), four seats around the ring being supplied for the judges. Just back from the ring, a block of thirty seats was made available for international referees and judges, to enable easy access to the ringside. For the first time in Olympic boxing, an Australian referee and judges officiated.

The presentation of medals was held after each final on the closing night, the victory dais being lifted into the ring after every contest. Medals were presented by Mr. Brundage and other members of the International Olympic Committee.

Flyweight.—The first Gold Medal went to Spinks (Great Britain and Northern Ireland) who defeated Dobrescu (Rumania). This was a very keenly contested bout. Spinks showing his superiority in the earlier eliminations, proved a worthy champion of this division. Third place was shared by Caldwell (Ireland) and Libeer (France).

Bantamweight.—This division was won by Behrendt (Germany), with Song (Korea) second, and Gilroy (Ireland) and Barrientos (Chile) third. Behrendt had three fights before reaching the final round, defeating Song with his better punching and timing.

Featherweight.—As the 1952 champion, Zachara (Czechoslovakia) was defending his title, this division held great interest. He was, however, defeated in his first contest in the second round of the series by Chung (Korea) on points. The eventual winner was Safronov (U.S.S.R.), defeating Nicholls (Great Britain and Northern Ireland) who put up a good showing, but Safronov seemed the more experienced boxer. Third placings were taken by Niedzwiedzki (Poland) and Hämäläinen (Finland).

Lightweight.—In this weight Great Britain and Northern Ireland won a second Gold Medal with McTaggart, who was eventually awarded the Val Barker Cup for being the most stylish and efficient boxer of the 1956 Olympic Games series. McTaggart fought in the true English tradition of amateur boxing. To reach the final he defeated Jayasuriya (Ceylon), Vairolatto (France), Laguetko (U.S.S.R.) and finally Kurschat (Germany), a very good boxer who had to be content with second place. Third placings went to Byrne (Ireland) and Laguetko.

Light Welterweight.—In this class Enguibarian (U.S.S.R.) gained a Gold Medal by defeating Nenci (Italy). Enguibarian kept attacking his opponent from the first round, never allowing his man to settle down. Third placings went to Loubscher (South Africa) and Dumitrescu (Rumania). Australia's hope, Carlos, was defeated on points by Shaw (U.S.A.) in a very hard contest, Shaw eventually being defeated by Loubscher.

Welterweight.—Probably the most unlucky boxer was Tiedt (Ireland), who lost a close final to Linca (Rumania). Tiedt had very hard fights in his division against Walasek (Poland), Lane (U.S.A.) and Hogarth (Australia). Linca was declared the winner on points in the final, and is the only Rumanian to have gained a Gold Medal in boxing. It is interesting to note that Hogarth who was beaten by Tiedt in the semi-finals was the only Australian to secure a medal in boxing. It was the first time an Australian boxer had achieved this honour since the late "Snowy" Baker brought back a medal 48 years ago. Equal in third place were Hogarth and Gargano (Great Britain and Northern Ireland).

Light Middleweight.—The Gold Medal again went to Hungarian Papp, who is the only boxer in the history of the Olympic Games to win three Gold Medals, an achievement unique in the world of amateur boxing. Runner-up in this division was Torres (U.S.A.), who could not quite handle the southpaw stance of Papp. Bronze Medals for third placings went to Pietrzykowski (Poland) and McCormack (Great Britain and Northern Ireland).



Byrne (right) of Ireland avoids a glancing left from Kurschat of Germany during their Lightweight fight.

Middleweight.—U.S.S.R. contestants won their third Gold Medal with Chatkov defeating Tapia (Chile) on a knock-out. This was the only final in which a medal was won by a knock-out. Third placings were Chapron (France) and Zalazar (Argentine).

Light Heavyweight.—In his defeat of Negrea (Rumania) Boyd was the first U.S.A. competitor to win a Gold Medal. This was a very hard fought contest, both boys standing toe to toe, each trying for a knock-out. Boyd defeated the much-favoured Mouraouskas, (U.S.S.R.), in the semi-finals on points. Third placings were Mouraouskas and Lucas (Chile).

Heavyweight.—This was the most surprising division of the series. It was the belief of many present that Moukhine (U.S.S.R.) would be the winner. His first bout was with Lozanov (Bulgaria); to whom he conceded nearly six stone. In the beginning of the first round Lozanov almost floored Moukhine with his terrific punching power, and it was not until half-way through the second round that Moukhine started to hurt his opponent with The third round showed Moukhine clearly the master, punching his oponent at will, and scoring with every blow; with only 20 seconds to go Lozanov retired and Moukhine was declared the winner. Moukhine's next contest was against Ahsman (Sweden), whom he defeated on points. In the finals Moukhine met Rademacher (U.S.A.) in a sensational Rademacher seemed to have his mind set on ending the bout as quickly as possible. He opened the first round with a barrage of punches which had his opponent to the canvas for the compulsory eight count before Moukhine realized what had happened. In the second round Rademacher was clearly seen as the winner. With Moukhine completely at his mercy, Rademacher threw rights and lefts without the U.S.S.R. boy showing any sign of defence. Half-way through the last round Rademacher was declared the winner on a technical knock-out. Bronze Medals for the third place went to Bekker (South Africa) and Bozzano (Italy).

### FLYWEIGHT

(Up to 51 kg. 112 lb. 6 oz. 15 dr.)

### Previous Olympic Winners

1904	G. Finnigan	U.S.A.	1932 St. Enekes	Hungary
1920	F. de Genaro	U.S.A.	1936 W. Kaiser	Germany
1924	F. la Barba	U.S.A.	1948 P. Perez	Argentine
1928	A. Kocsis	Hungary	1952 N. Brooks	U.S.A.

There were 19 entries from 19 nations; 19 participants from 19 nations.

#### FIRST ROUND

#### 23rd November

V. Stolnikov	U.S.S.R.	d.	E. Basel	Germany	Points
T. Spinks	Gt. Britain and N. Ireland	d.	S. Harris	Pakistan	Points
A. R. Laudonio	Argentine	d.	A. Ludick	South Africa	Points

#### SECOND ROUND

#### 26th November

M. Dobrescu	Rumania	d.	F. Bonus	Philippines	Points
R. Perez	U.S.A.	d.	F. Majdloch	Czechoslovakia	Points
J. Caldwell	Ireland	d.	Yaishwe	Burma	T.K.O.
W. S. Batchelor	Australia	d.	H. Kukier	Poland	Points
K. Yonekura	Japan	d.	P. Muangson	Thailand	Points
R. Libeer	France	d.	H. K. Pyo	Korea	Points
V. Stolnikov	U.S.S.R.	d.	S. Burruni	Italy	Points
T. Spinks	Gt. Britain and N. Ireland	d.	A. R. Laudonio	Argentine	Points

Spinks scores with a left to the nose during the final of Flyweight tournament.





Emile Gremaux, President of the International Amateur Boxing Association, presents the Val Barker Cup to McTaggart (Great Britain and Northern Ireland)—winner of the Lightweight division—for most outstanding boxer in the Olympic tournament. Spinks—winner of the Flyweight division—is in the background.

### THIRD ROUND

28th November

M. Dobrescu J. Caldwell R. Libeer T. Spinks	Rumania Ireland France . Gt. Britain and N. Ireland	d. R. Perez d. W. S. Batchelor d. K. Yonekura d. V. Stolnikov	U.S.A. Australia Japan U.S.S.R.	Points Points Points Points
		SEMI-FINALS		
		30th November		
M. Dobrescu	Rumania	d. J. Caldwell	Ireland	Points
T. Spinks	Gt. Britain and N. Ireland	d. R. Libeer	France	Points
		FINAL		
		1st December		
T. Spinks	Gt. Britain and N. Ireland	d. M. Dobrescu	Rumania	Points

# FINAL PLACINGS

1. T. SPINKS	Gt. Britain and N. Ireland
2. M. DOBRESCU	Rumania
3. \[ J. Caldwell	Ireland
R. Libeer	France

### BANTAMWEIGHT

(Up to 54 kg. 119 lb. 0 oz. 12 dr.)

### Previous Olympic Winners

1904	L. O'Kirk	U.S.A.
1908	H. Thomas	Gt. Britain
1920	D. Walker	South Africa
1924	W. Smith	South Africa
1928	V. Tamagnini	Italy
1932	H. Gwynne	Canada
1936	U. Sergo	Italy
1948	T. Csik	Hungary
1952	P. Hamalainen	Finland

There were 20 entries from 20 nations; 18 participants from 18 nations.

#### FIRST ROUND

#### 23rd November

S. C. Song R. Bath	Korea Australia	d. A. Adela d. H. P. Jayasuriya	Philippines Ceylon	Points Points
		SECOND ROUND 26th November		
F. Gilroy M. Sitri O. Reilly W. Behrendt C. Barrientos E. Jofre C. A. Tomaselli S. C. Song	Ireland Italy Gt. Britain and N. Ireland Germany Chile Brazil Argentine Korea	d. B. Stepanov d. A. Rashid d. D. Hellebuyck d. H. I. Ottesen d. Z. Stefaniuk d. Theinmyint d. V. Limcharern d. R. Bath	U.S.S.R. Pakistan Belgium Denmark Poland Burma Thailand Australia	K.O. Points Points Retired Points Points Points
		THIRD ROUND 28th November		
F. Gilroy W. Behrendt C. Barrientos S. C. Song	Ireland Germany Chile Korea	d. M. Sitri d. O. Reilly d. E. Jofre d. C. A. Tomaselli	Italy Gt. Britain and N. Ireland Brazil Argentine	Points Points Points Points

# W. Behrendt Germany d. F. Gilroy Ireland Points S. C. Song Korea d. C. Barrientos Chile Points

### FINAL

1st December

W. Behrendt Germany d. S. C. Song Korea Points

### FINAL PLACINGS

1. W. BEHRENDT	Germany
2. S. C. SONG	Korea
3. ∫ F. Gilroy	Ireland
3. F. Gilroy C. Barrientos	Chile



Bantamweight Silver Medallist, Song, scores in his match against Adela.

### **FEATHERWEIGHT**

(Upto 57kg. 125lb. 10oz. 9dr.)

### Previous Olympic Winners

1904	L. O'Kirk	U.S.A.
1908	R. Gunn	Great Britain
1920	P. Fritsch	France
1924	P. Field	U.S.A.
1928	L. van Kloveren	Holland
1932	R. Robledo	Argentine
1936	O. Casanovas	Argentine
1948	E. Formenti	Italy
1952	J. Zachara	Czechoslovaki

There were 21 entries from 21 nations; 18 participants from 18 nations.

### FIRST ROUND

23rd November

Ρ.	Hämäläinen	Finland	d.	M. Smyth	Ireland	T.K.O.
В.	Schröter	Germany	d.	P. Melendrez	Philippines	Points

### SECOND ROUND

#### 27th November

H. Niedzwiedzki	Poland	d.	L. J. Leisching	South Africa	Points
T. O. Falfan	Argentine	d.	M. White	Pakistan	T.K.O.
V. Safronov	U.S.S.R.	d.	A. Cossia	Italy	Points
A. De Souza	France	d.	N. Thayansilp	Thailand	Points
S. Suzuki	Japan		Yaichit	Burma	Points
T. Nicholls	Gt. Britain and N. Ireland	d.	N. E. Hazard	Australia	Points
J. Zachara	Czechoslovakia	d.	D. H. Chung	Korea	Points
P. Hämäläinen	Finland	d.	B. Schroter	Germany	Points

25 385

#### XVI OLYMPIAD

V. Safronov

#### THIRD ROUND

#### 29th November

H. Niedzwiedzki V. Safronov T. Nicholls P. Hämäläinen	Poland U.S.S.R. Gi. Britain and N. Ireland Finland	d. T. O. Falfan d. A. De Souza d. S. Suzuki d. J. Zachara	Argentine France Japan Czechoslovakia	Falfan retired Points Points Points		
		SEMI-FINALS				
		30th November				
V. Safranov T. Nicholls	U.S.S.R. Gt. Britain and N. Ireland	<ul><li>d. H. Niedzwiedzki</li><li>d. P.Hämäläinen</li></ul>	Poland Finland	Points Points		
FINAL						
1st December						

d. T. Nicholls

### FINAL PLACINGS

U.S.S.R.

V. SAFRONOV

 U.S.S.R.

 T. NICHOLLS


 Gt. Britain and N. Ireland

Gt. Britain and N. Ireland

Points

3. H. Niedzwiedzki Poland Finland

Safronov and Nicholls during the final of the Featherweight class.



Kurschat goes down from a blow from Gold Medal winner McTaggart, in the final of the Lightweight class.


### LIGHTWEIGHT

(Up to 60 kg. 132 lb.4 oz. 7 dr.)

#### Previous Olympic Winners

1904	H. Spanger	U.S.A.
1908	F. Grace	Great Britain
1920	S. Mosberg	U.S.A.
1924	H. Neilson	Denmark
1928	C. Orlandi	Italy
1932	L. Stevens	South Africa
1936	I. Harangi	Hungary
1948	G. Dreyer	South Africa
1952	A. Bolognesi	Italy

There were 19 entries from 19 nations; 18 participants from 18 nations.



### FIRST ROUND

23rd November

Ishimaru Laguetko	·	_	<ul><li>T. P. Donovan</li><li>F. Nunez</li></ul>	New Zealand Argentine	Points Points

#### SECOND ROUND

27th November

Z. Mil	lewski	Poland	d.	P. V. Niinivuori	Finland	Points
H. Ku	ırschat	Germany	d.	C. Espinosa	Philippines	Points
L. Mo	olina	U.S.A.	d.	W. E. Griffiths	Australia	Points
		Ireland	d.	J. Chovanec	Czechoslovakia	Chovanec
) -						disqualified
A. Vai	irolatto	France	d.	D. S. Baik	Korea	Baik retired
		Gt. Britain and N. Ireland	d.	C. P. Jayasuriya	Ceylon	Points
		Canada	d.	S. Chundakowsolya	Thailand	Points
A. Lag		U.S.S.R.	d.	T. Ishimaru	Japan	Points
R. Mc E. Bea	rne irolatto cTaggart attie	Ireland France Gt. Britain and N. Ireland Canada	d. d. d. d.	<ul><li>J. Chovanec</li><li>D. S. Baik</li><li>C. P. Jayasuriya</li><li>S. Chundakowsolya</li></ul>	Czechoslovakia Korea Ceylon Thailand	Chovanec disqualifie Baik retired Points Points

#### THIRD ROUND

29th November

		_,				
H. Kurschat	Germany	d. Z. Milewski	Poland	Bout stopped in 3rd round		
A. Byrne R. McTaggart A. Laguetko	Ireland Gt. Britain and N. Ireland U.S.S.R.	<ul><li>d. L. Molina</li><li>d. A. Vairolatto</li><li>d. E. Beattie</li></ul>	U.S.A. France Canada	Points Points Points Points		
SEMI-FINALS						
		30th November				
H. Kurschat R. McTaggart	Germany Gt. Britain and N. Ireland	<ul><li>d. A. Byrne</li><li>d. A. Laguetko</li></ul>	Ireland U.S.S.R.	Points Points		
FINAL						
		1st December				
R. McTaggart	Gt. Britain and N. Ireland	d. H. Kurschat	Germany	Points		

# FINAL PLACINGS


1. R. McTAGGART

Gt. Britain and N. Ireland

2. H. KURSCHAT
3. A. Byrne
A. Laguetko

Germany Ireland U.S.S.R.

Byrne (left) avoids a straight right from Chovanec during their Lightweight bout.





Nenci (left) defeated Roth after a hard second round fight.

### LIGHT WELTERWEIGHT

(Upto 63.5kg. 139lb. 15 oz. 14 dr.)

Previous Olympic Winner

1952 C. Adkins .. U.S.A.

There were 22 entries from 22 nations; 22 participants from 22 nations.

### FIRST ROUND

		TIMBI ROUND		
		24th November		
C. Dumitrescu H. V. Petersen A. S. Marcilla L. Potesil F. Nenci W. Roth	Rumania Denmark Argentine Austria Italy Germany	d. T. Oung d. C. Rodriguez d. C. Pattapongse d. C. Pinto d. G. Rehmat d. T. C. Schuster	Burma Venezuela Thailand Brazil Pakistan Fiji	Points Points T.K.O. Points T.K.O. Points
		SECOND ROUNI	)	
		27th November		
C. Saluden V. Enguibarian H. J. Loubscher J. Shaw E. K. Hwang	France U.S.S.R. South Africa U.S.A. Korea	<ul> <li>d. H. Perry</li> <li>d. L. Drogosz</li> <li>d. L. T. Mason</li> <li>d. M. Carlos</li> <li>d. M. de los Santos</li> </ul>	Ireland Poland Canada Australia Philippines	Points Points Points Points de los Santo
C. Dumitrescu A. S. Marcilla F. Nenci	Rumania Argentine Italy	<ul><li>d. H. V. Petersen</li><li>d. L. Potesil</li><li>d. W. Roth</li></ul>	Denmark Austria Germany	disqualified Points Points Points
		THIRD ROUND		
		29th November		
<ul><li>V. Enguibarian</li><li>H. J. Loubscher</li><li>C. Dumitrescu</li><li>F. Nenci</li></ul>	U.S.S.R. South Africa Rumania Italy	d. C. Saluden d. J. Shaw d. E. K. Hwang d. A. S. Marcilla	France U.S.A. Korea Argentine	Points Points Points Points
		SEMI-FINALS		
		30th November		
V. Enguibarian F. Nenci	U.S.S.R Italy	d. H. J. Loubscher d. C. Dumitrescu	South Africa Rumania	Points Points
		FINAL		
		1st December		
V. Enguibarian	U.S.S.R.	d. F. Nenci	Italy	Points
		1 V FNC	HIRARIAN 1155	R

1.	V.	<b>ENGUIBARIAN</b>	U.S.S.R.
2.	F.	NENCI	Italy
3.	TH.	J. Loubscher	South Africa
,	C.	J. Loubscher Dumitrescu	Rumania

### WELTERWEIGHT

(Upto 67 kg. 147 lb. 11 oz. 5 dr.)

#### Previous Olympic Winners

1904 A. Young	U.S.A.	1928 E. Morgan	New Zealand	1948 J. Torma	Czechoslovakia
1920 G. Schneider	Canada	1932 E. Flynn	U.S.A.	1952 Z. Chychla	Poland
1924 J. Delorge	Belgium	1936 S. Suvio	Finland	1,02 2. 011,01114	1 Ottiviti

There were 16 entries from 16 nations; 16 participants from 16 nations.

#### FIRST ROUND

#### 24th November

A. Dóri Hungary K. J. Hogarth Australia P. A. Lane U.S.A. F. Tiedt Ireland N. André South Africa N. Linca Rumania F. Gelabert Argentine N. Gargano Gt. Britain and N. Ireland	d. d. d. d.	B. Husain G. P. Finlay E. Tovar T. Walasek S.C.Len H. R. Hatch W. Kozak E. Borissov	Pakistan New Zealand Venezuela Poland Republic of China Fiji Canada U.S.S.R.	Points Points Points Points Points Points Points Points Points
---	----------------------	---	---	--

### SECOND ROUND

#### 28th November

K. J. Hogarth F. Tiedt N. Linca N. Gargano  K. J. Hogarth Australia Ireland Rumania R. Gt. Britain and N. Ireland	d. d.	A.Dóri P. A. Lane N. André F. Gelabert	Hungary U.S.A. South Africa Argentine	Points Points Points Points
---	----------	---	--	--------------------------------------

#### **SEMI-FINALS**

#### 30th November

N I :		K. J. Hogarth N. Gargano	Australia Gt. Britain and N. Ireland	Points Points
-------	--	-----------------------------	---	------------------

#### FINAL


### 1st December


iv. Linea Rumania	d.	F. Tiedt	Ireland	Points
-------------------	----	----------	---------	--------

# FINAL PLACINGS

1. N. LINCA	Rumania
2. F. TIEDT	Ireland
3. ∫ K. J. Hogarth	Australia
N. Gargano	Gt. Ireland and N. Ireland

Tiedt (left) and Linca during their Welterweight final.





Papp (right)
defeated Torres
in the Lightmiddleweight
final and gained
his third successive Olympiad
Gold Medal.

L. Papp

Hungary

### LIGHT MIDDLEWEIGHT

(Up to 71 kg. 156 lb. 8 oz. 7 dr.)

Previous Olympic Winner

1952 L. Papp .. Hungary

There were 14 entries from 14 nations; 14 participants from 14 nations.

#### FIRST ROUND

24th November

B. G. Nikolov Z. Pietrzykowski U. Kienast J. McCormack J. L. Torres F. Scisciani	Bulgaria Poland Germany Gt. Britain and N Ireland U.S.A. Italy	d. M. Safdar d. R. Karpov d. J. P. Montgomery d A. G. Webster d. P. Read d. E. Legrand	Pakistan U.S.S.R. Canada South Africa Australia France	Points Points Points Points Points Points Points
		SECOND ROUND		
		28th November		
<ul><li>L. Papp</li><li>Z. Pietrzykowski</li><li>J. McCormack</li><li>J. L. Torres</li></ul>	Hungary Poland Gt. Britain and N. Ireland U.S.A.	<ul><li>d. A. M. Saenz</li><li>d. B. G. Nikolov</li><li>d. U. Kienast</li><li>d. F. Scisciani</li></ul>	Argentine Bulgaria Germany Italy	Bout stopped Points Bout stopped Points
		SEMI-FINALS		
		30th November		
L. Papp J. L. Torres	Hungary U.S.A.	d. Z. Pietrzykowski d. J. McCormack	Poland Gt. Britain and N. Ireland	Points Points
		FINAL		
		1st December		

### FINAL PLACINGS

d. J. L. Torres U.S.A.

L. PAPP
 Hungary
 U.S.A.

 Z. Pietrzykowski
 J. McCormack
 Gt. Britain and N. Ireland

Points

#### **MIDDLEWEIGHT**

(Up to 75 kg. 165 lb. 5 oz. 8 dr.)

		Previous Olympic	Winners	
1904 A. Mayer	U.S.A.	1924 H. Mallin	Great Britain	1936 J. Despeaux

1904	A. Mayer	U.S.A.	1924 F	H. Mallin	Great Britain	1936	J.	Despeaux	France
1908	I. Douglas	Great Britain	1928 P	. Toscani	Italy	1948	L.	Papp	Hungary
1920	H. Mallin	Great Britain	1932 C	6. Barth	U.S.A.	1952	F.	Patterson	U.S.A.

There were 14 entries from 14 nations; 14 participants from 14 nations.

#### FIRST ROUND

#### 26th November

G. Rinaldi	Italy	d.	C. J. Andersen	Denmark	Points
G. Chatkov		d.	R. R. Hosack	Canada	Points
D. Wemhoner	Germany	d.	R. Redrup	Gt. Britain and N. Ireland	Points
V. Zalazar	Argentine	d.	S. K. O. Sjolin	Sweden	Points
J. Torma	Czechoslovakia	d.	H. J. Richter	Australia	Points
R. Tapia	Chile	d.	Z. Piorkowski	Poland	T.K.O.

#### SECOND ROUND

#### 29th November

G. Chapron	France	d. R. W. Rouse	U.S.A.	Points
G. Chatkov	U.S.S.R.	d. G. Rinaldi	Italy	Rinaldi overweight
V. Zalazar	Argentine	d. D. Wemhoner	Germany	Points
R. Tapia	Chile	d. J. Torma	Czechoslovakia	Bout stopped in
•				2nd round

#### **SEMI-FINALS**


#### 30th November

G. Chatkov	U.S.S.R. d	i.	V. Zalazar	Argentine	Zalazar retired	d
	Note.—Only one semi-fit	nal	due to Chapron	being medically	unfit.	

#### **FINAL**

#### 1st December

d. R. Tapia G. Chatkov U.S.S.R.ChileK.O.



#### FINAL PLACINGS

1. G. CHATKOV U.S.S.R.2. R. TAPIA Chile3. {G. Chapron V. Zalazar France Argentine

Chatkov and Tapia during final Middleweight bout.

The Marquess of Exeter presents the medals in the Light-heavyweight class. Joint Bronze Medallist, Mouraouskas, is hidden behind Lucas (left).

### LIGHT HEAVYWEIGHT

(Up to 81 kg. 178 lb. 9 oz. 3 dr.)

#### Previous Olympic Winners

1920	E. Eagan	U.S.A.
1924	H. Mitchell	Great Britain
1928	V. Avendano	Argentine
1932	D. Carstens	South Africa
1936	R. Michelot	France
1948	G. Hunter	South Africa
1952	N. Lee	U.S.A.

There were 13 entries from 13 nations;

11 participants from 11 nations.



#### FIRST ROUND

23rd November

G.	Wojciechowski Negrea Panunzi	Poland Rumania Italy	d.	L. K. Risberg P. H. van Vuuren G. J. M. Collins	Sweden South Africa Canada	Bout stopped Points Points	
SECOND ROUND							
	29th November						

R. Mouraouskas U.S.S.R. d. A. Madigan Australia Points
J. F. Boyd U.S.A. d. R. L. Diaz Argentine Points
C. Lucas Chile d. A. Wojciechowski Poland Points
G. Negrea Rumania d. O. Panunzi Italy Points

**SEMI-FINALS** 

30th November

J. F. Boyd U.S.A. d. R. Mouraouskas U.S.S.R. Points G. Negrea Rumania d. C. Lucas Chile Points

**FINAL** 

1st December

J F. Boyd U.S.A. d. G. Negrea Rumania Points

FINAL PLACINGS

J. F. BOYD
 U.S.A.

 G. NEGREA Rumania
 R. Mouraouskas U.S.S.R. Chile

### HEAVYWEIGHT

(Any weight over 81 kg. 178 lb. 9 oz. 3 dr.)

### Previous Olympic Winners

1904	S. Berger	U.S.A.	1928 A. Jurdado	Argentine
1908	A. Oltman	Great Britain	1932 S. R. Lovell	Argentine
1920	R. Rawson	Great Britain	1936 H. Runge	Germany
1924	O. V. Porath	Norway	1948 A. R. Iglesias	Argentine
		1052 E Sandara	II C A	


There were 11 entries from 11 nations; 11 participants from 11 nations.

### FIRST ROUND

### 24th November

G. Bozzano	Italy	d.	I. Koski	Finland	Points
T. G. E. Ahsman	Sweden	d.	. P. Sharkey	Ireland	K.O.
L. Moukhine	U.S.S.R.	d.	. B. N. Lozanov	Bulgaria	Lozanov retired

Ahsman - Moukhine.





Rademacher is directed to his corner after knocking Moukhine to the canvas in the first round.

# SECOND ROUND

## 30th November

D. W. Bekker T. P. Rademacher G. Bozzano L. Moukhine	South Africa U.S.A. Italy U.S.S.R.	<ul><li>d. J. S. Giorgetti</li><li>d. J. Nemec</li><li>d. U. Nitzschke</li><li>d. T. G. E. Ahsman</li></ul>	Argentine Czechoslovakia Germany Sweden	Bout stopped T.K.O. Points K.O.			
		<b>SEMI-FINALS</b> 30th November					
T. P. Rademacher L. Moukhine	U.S.A. U.S.S.R.	d. D. W. Bekker d. G. Bozzano	South Africa Italy	T.K.O. K.O.			
FINAL 1st December							
T. P. Rademacher	U.S.A.	d. L. Moukhine	U.S.S.R.	T.K.O.			

# FINAL PLACINGS

1.	T.	P. RADEMACHER	U.S.A.
2.	L.	MOUKHINE	U.S.S.R.
3. {	D. G.	W. Bekker Bozzano	South Africa Italy



#### INTERNATIONAL CANOE FEDERATION

President: Dr. Karel Popel (Czechoslovakia) Secretary-Treasurer: Olov Verner (Sweden)

#### AUSTRALIAN CANOE FEDERATION

President: L. G. Varcoe
Hon. Secretary-Treasurer: R. N. Chenoweth

JURY

Chairman: C. Coquereaumont (France)

H. Jespersen (Denmark)

J. W. Dudderidge (Gt. Britain

W. Bohle (Germany)
W. Vacek (Czechoslovakia)

and N. Ireland)
J. Riddle (Australia)
W. Gay (Australia)

Technical Delegate: H. Berglund (Sweden)

Chief Official Competition Organiser Competition Secretary
Dr. K. Popel L. G. Varcoe R. N. Chenoweth

Finishing Line Judges


E. H. Radford (Canada) L. Grapelli (Italy) G. Loukatin (U.S.S.R.)

Starter Turning Point Umpire Umpires
W. J. Smyth O. Bonn (Hungary) E. Riley M. Hill

# **CANOEING**

Seventeen nations competed in the nine canoeing events, which were held on 30th November and 1st December on Lake Wendouree, Ballarat. One hundred and thirteen competitors participated and one hundred and fifteen canoes were on the lake.

The 1,000 metres and 500 metres events were raced on the straight main course, 75 metres wide and 1½ metres deep. The 10,000 metres races were started on a line 150 metres long; competitors paddled along a straight course parallel to the main course for more than 1,500 metres and then rounded a turn into the main course. Once back on the main course, after passing 1,500 metres, they completed a circuit by turning back into the parallel course close to their starting line. Three circuits were made and the race ended at the finishing line of the main course. Banks of reeds grew close to the edges of the course for protection from rough weather. Although the weather was squally for some weeks before canoeing, conditions on both competition days were perfect.



Rottman (Rumania) winner of both 10,000 and 1,000 metres Canadian singles.

Canoes were delivered to Ballarat and returned, without damage or delay, for shipment. They were housed in temporary sheds on View Point, a promontory of parkland which was fenced and guarded for the use of the canoeists. Temporary dressing rooms were close to the canoe storage. Training facilities were provided for five weeks before the events. Control of training and the events was by a course manager from the Australian Canoe Federation and a group of members which built up progressively to a total of fifty-seven.

The President of the International Canoe Federation, Dr. K. Popel, became chief official and with ten other visiting officials and the Australian group, conducted the events with precision.

All points of importance on land or on the lake were connected by telephone and radio. Fast launches for officials carried radio. Public address system, photo-finish camera and electric timing, and teleprinter service, were also in use.

The size of the national teams varied from the single competitor of Norway to the ten competitors of U.S.S.R. An average figure was six. The regatta brought surprises, among them :

The successes of the U.S.S.R. and Rumanian teams, about whom little had been known in the west

The good performances of the Australian paddlers in this, their first international competition

The lack of successes of the canoeists from the U.S.A. and Canada, even in the Canadian canoe class in which they were once so strong. This was not due to the fall in their standard of paddling but to the great rise in the standard of the European canoeists, especially those from eastern Europe.

Some of the European teams arrived six weeks ahead of the regatta, expecting, since November in Australia is the equivalent of May in Europe and North America, fine and sunny weather. It was cold, wet and windy and the lake was frequently whipped into waves beating into and over the launching rafts. Rough weather on the open water proved a great strain on paddlers in training. Blue skies and calm water on the regatta days, however, combined with efficient organization to produce perfect canoeing environment. The course was well laid and marked by buoys. The start was from staked boats with the starter in a tower at one end, using a microphone connected to a line of loud speakers immediately behind the start line. Short courses were along the same water as the rowing course, but nine lines had been marked out by coloured buoys.

In the 10,000 metres Kayak singles the surprise was the defeat into fourth place of Helsinki Gold Medallist T. L. Stromberg (Finland). At 4,000 metres it was already clear that the race would lie between Fredriksson (Sweden), Hatlaczky (Hungary), Stromberg and Scheuer (Germany). Fredriksson was never more than two lengths in front of Hatlaczky, who in turn was closely attended by Scheuer. In the last 1,000 metres Fredriksson gave his usual magnificent display to win from Hatlaczky with ten seconds in hand and so gain his fourth Olympic Gold Medal. Stromberg, of whom much had been expected, was suffering from the aftermath of stomach trouble and was in too weak a state to present his normal standard.



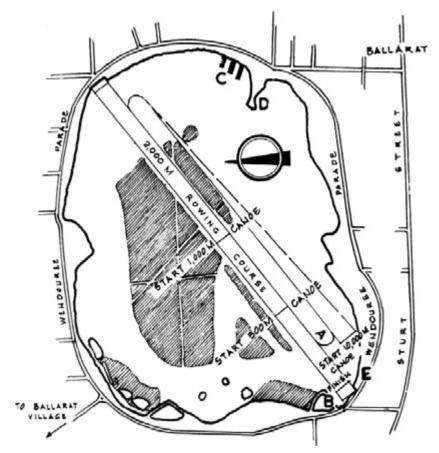
Fredriksson (Sweden) shows admirers his fifth Gold Medal.

In the 10,000 metres Kayak pairs, after a fast start, the field resolved itself into three groups, and at 3,000 metres it was clear that the medals would be divided between Wetterström and Sundin (Sweden), Green and Brown (Australia), Uranyi and Fabian (Hungary) and Briel and Kleine (Germany). In the last lap, Wetterström and Sundin dropped back and the first three finished about a length apart. The leading crews struggled stroke for stroke until Uranyi and Fabian went into the lead in the last lap. Unexpectedly, the Australian pair took the Bronze Medals.

Fredriksson (Sweden) carried off the 1,000 *metres Kayak singles* defeating Pissarev (U.S.S.R.) by about seven lengths, with Kiss (Hungary) in third position. Behind Pissarev and Kiss the rest of the field was strung out over some six lengths, Stuart of Australia bringing up the rear. This won Fredriksson a fifth Gold Medal.

By the luck of the draw, five strong teams in the 1,000 metres Kayak pairs found themselves pitted one against another in the first heat; as a result Ljung and Heurlin (Sweden) and Vagyoczky and Szigeti (Hungary) were eliminated. It was this heat which eventually produced the second and third place-getters in the final, Kaaleste and Demitkov (U.S.S.R.) and Raub

#### PLAN OF COURSE



An aerial view of Lake Wendouree and surroundings is included in the Rowing section.

A—TURN CONTROLS.

B-OFFICIAL FINISH ENCLOSURE.

C—ROWING CLUBS.

D—VIEW POINT.

E—SPECTATOR STANDS.

and Wiedermann (Austria). The final winners, Scheuer and Miltenberger (Germany) emerged from the second heat. In the third heat Raaskoski and Helenius (Finland) were disqualified from second place after colliding with Verbrugge and Van De Moere (Belgium).

The surprise of the 10,000 *metres Canadian singles* was the triumph of Rottman (Rumania), about whom nothing had been known to suggest him as a winner. At 3,000 metres, Rottman, Boukharine (U.S.S.R.) and Parti (Hungary) had taken the lead and at 5,000 metres Parti moved into second place, holding it to the end, but never able to challenge the eight lengths lead of Rottman. The rest of the field arrived over the next 5 minutes.

One of the highlights of the regatta was provided by the 10,000 metres Canadian pairs with the splendid performance of the U.S.S.R. crew, Kharine and Botev. At 3,000 metres, this pair had gained a lead of twelve lengths, giving a model demonstration which combined a beautiful technique with the effect of tremendous stamina. Their canoe ran smoothly without any of the bucketing so often seen in this event.

With only nine entries, the 1,000 metres Canadian singles event went direct to the final. Rottman (Rumania) won the Gold Medal by 1 second from Hernek (Hungary). This was a surprise; as also was the eclipse of Bossy (Canada) and Schuette (U.S.A.) who finished more than half a minute behind the leaders.

Two heats were necessary in the 1,000 metres Canadian pairs. These eliminated Drews and Kirschner (Germany) and Byers and Moran (U.S.A.). In the final there was a big tussle between Dumitru and Ismailciuc (Rumania) and Kharine and Botev (U.S.S.R.), ending in victory again for the Rumanians. The remaining competitors were evenly spread except Collins and Oldershaw (Canada) who lagged some 20 seconds behind the leaders. Sylvan and G. Christiansen (Denmark) were disqualified from the seventh place in the final, for crossing.

In the two heats of the 500 metres Kayak singles, women, Eskola (Finland) and Hellebrand (Austria) were eliminated. The final was a great race, in which all competitors improved on the times they made in their heats, with the exception of Zenz (Germany) who lost 2 seconds. These lost seconds cost her the Gold Medal to Dementieva (U.S.S.R.), but her performance gave her an easy Silver Medal by 3 seconds from Soby (Denmark).

# 10,000 METRES KAYAK SINGLES

#### 30th November

## Previous Olympic Winners

			m.	s.
1936	E. Krebs	Germany	46	1.6
1948	G. Fredriksson	Sweden	50	47.7
1952	Th. Strömberg	Finland	47	22.8

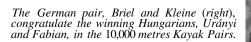
There were 13 entries from 13 nations; 11 participants from 11 nations.

		m.	S.
1. G. FREDRIKSSON	Sweden	47	434
2. F. HATLACZKY	Hungary	47	53.3
3. M. SCHEUER	Germany	48	00.3
4. T. L. Strömberg	Finland	48	15.8
5. I. Pissarev	U.S.S.R.	49	58.2
6. L. Cepciansky	Czechoslovakia	50	08.2
7. S. T. Fromming	Denmark	50	10.0
8. K. Ostby	Norway	51	28.2
9. M. Baldwin	Australia	51	49.7
10. L. J. Rice	Canada	52	00.4
11. R. W. O'Brien	U.S.A.	53	02.8

26 401



Victors in the 10,000 metres Kayak Singles, Fredriksson (centre), Hatlaczky (left), and Scheuer (right), who finished in that order.



#### METRES KAYAK PAIRS 10,000

#### 30th November

#### Previous Olympic Winners

			m.	S.
1936	P. Wevers-L. Landen	Germany	41	45.0
1948	G. Akerlund-H. Wetterstrom	Sweden	46	9.4
1952	K. Wires-Y. Hietanen	Finland	44	21.3

There were 42 entries from 14 nations; 24 participants from 12 nations.

		m.	s.
1. J. URÁNYI-L. FÁBIÁN	Hungary	43	37.0
2. F. BRIEL-T. KLEINE	Germany	43	40.6
3. D. A. GREEN-W. W. BROWN	Australia	43	43.2
4. H. R. Wetterström-C. A. Sundin	Sweden	44	06.7
5. E. Iatsynenko-S. Klimov	U.S.S.R.	45	49.3
6. M. Jemelka-R. Klabouch	Czechoslovakia	46	13.1
7. Y. J. Hietanen-S. J. Kuismanen	Finland	46	40.4
8. B. M. Bullivant-R. C. Blick	Gt. Britain and N. Ireland	47	03.7
9. M. Graffen-M. Meyer	France	47	12.8
10. J. Górski-S. Kaplaniak	Poland	47	21.5
11. A. Schmidtberger-H. Salzner	Austria	49	03.7
12. E. Houston-K. Wilson	U.S.A.	51	25.8

#### 1,000 METRES KAYAK **SINGLES**

#### 1st December

## Previous Olympic Winners

				m.	S.
1936	G.	H. Hradetzky	Austria	4	22.9
1948	G.	Fredriksson	Sweden	4	33.2
1952	G.	Fredriksson	Sweden	4	07.9

There were 16 entries from 16 nations; 13 participants from 13 nations.

# FIRST ROUND

 ${\it The first three in each heat qualified for the Final.}$ 

	HEAT 1						HEA	T 2		
		m.	S.						m.	s.
<ol> <li>G. Fredriksson</li> <li>I. Pissarev</li> <li>L. Cepciansky</li> <li>K. Ostby</li> <li>T. L. Strömberg</li> <li>R. C. Smith</li> </ol>	Sweden U.S.S.R. Czechoslovakia Norway Finland Canada	4 4 4 4	22.0 22.2 26.0 27.1 51.3 54.2	2. L.	Kaplaniak Kiss Grantois			Poland Hungary France	4 4 4	35.4 35.8 39.9
			H	EAT 3						
	<ol> <li>E. Steinha</li> <li>V. Christi</li> <li>B. K. Stu</li> <li>D. P. Mer</li> </ol>	ansen art		Germany Denmark Australia U.S.A.		4 4 4 4	24.8 25.2 30.1 35.9			

# FINAL

		m.	S.
1. G. FREDRIKSSON	Sweden	4	12.8
2. I. PISSAREV	U.S.S.R.	4	15.3
3. L. KISS	Hungary	4	16.2
4. S. Kaplaniak	Poland	4	19.8
5. L. Grantois	France	4	22.1
6. L. Cepciansky	Czechoslovakia	4	23.2
7. V. Christiansen	Denmark	4	25.2
8. E. Steinhauer	Germany	4	25.5
9. B. K. Stuart	Australia	4	30.7

# 1,000 METRES KAYAK PAIRS

#### 1st December

## Previous Olympic Winners

			m.	S.					m.	S.
	Kainz-A. Dorfner Berglund-L. Klingstrom	Austria Sweden			K.	Wires-Y.	Hietanen	Finland	3	51.1

There were 42 entries from 15 nations; 30 participants from 15 nations.

#### FIRST ROUND

The first three in each heat qualified for the Final.

#### HEAT 1

<ol> <li>M. Kaaleste-A. Demitkov</li> <li>M. Raub-H. Wiedermann</li> <li>M. Jemelka-R. Klabouch</li> <li>C. A. Ljung-E. R. Heurlin</li> <li>I. Vagyoczki-Z. Szigeti</li> </ol>	U.S.S.R. Austria Czechoslovakia Sweden Hungary	m. 3 3 4 4	s. 55.1 57.2 58.3 00.0 00.3
	HEAT 2		
<ol> <li>M. Scheuer-M. Miltenberger</li> <li>M. Anastasescu-S. Teodorov</li> <li>B. M. Bullivant-R. C. Blick</li> <li>R. Skwarski-J. Górski</li> <li>R. Dermond-J. Pagkos</li> </ol>	Germany Rumania Gt. Britain and N. Ireland Poland U.S.A.	3 3 4 4 4	56.4 59.1 01.6 12.6 22.7
	HEAT 3		
<ol> <li>W. W. Brown-D. A. Green</li> <li>H. J. Verbrugghe-G. P. Van</li> <li>M. Graffen-M. Meyer</li> <li>R. C. Smith-L. W. Melia</li> </ol>	France Canada	4 4 4 4	03.0 04.7 09.7 27.8

Finland (J. P. A. Raaskoski-J. J. Helenius) finished second, but were disqualified.

## FINAL

		m.	S.
1. M. SCHEUER-M. MILTENBERGER	Germany	3	49.6
2. M. KAALESTE-A. DEMITKOV	U.S.S.R.	3	51.4
3. M. RAUB-H. WIEDERMANN	Austria	3	55.8
4. M. Anastasescu-S. Teodorov	Rumania	3	56.1
5. M. Graffen-M. M. Meyer	France	3	58.3
6. H. J. Verbrugghe-G. P. Van De Moere	Belgium	3	58.7
7. W. W. Brown-D. A. Green	Australia	3	59.1
8. M. Jemelka-R. Klabouch	Czechoslovakia	4	01.4
9. B. M. Bullivant-R. C. Blick	Gt. Britain and N. Ireland	4	05.9

# 10,000 METRES CANADIAN SINGLES

30th November


Previous Olympic Winners

				m.	S.					m.	s.
1948	F.	Capek	Czechoslovakia	62	05.2	1952	F.	Havens	U.S.A.	57	41.1

There were 10 entries from 10 nations; 9 participants from 9 nations.

		m.	S.
1. L. ROTTMAN	Rumania	56	41.0
2. J. PARTI	Hungary	57	11.0
3. G. BOUKHARINE	U.S.S.R.	57	14.5
4. J. Vokner	Czechoslovakia	57	44.5
5. F. Johannsen	Germany	58	50.1
6. V. G. G. Wettersten	Sweden	59	24.7
7. D. W. Stringer	Canada	59	57.5
8. F. B. Havens	U.S.A.	61	23.6
9. B. L. Harper	Australia	62	12.1

Medallists in the 1,000 metres Kayak Pairs await the presentation.



# 10,000 METRES CANADIAN PAIRS


# 30th November

# Previous Olympic Winners

			III.	s.
1936	V. Mottl-Z. Skrdlant	Czechoslovakia	50	33.5
1948	S. Lysak-S. Macknowski	U.S.A.	55	55.4
1952	G. Turlier-J. Laudet	France	54	08.3

## There were 33 entries from 11 nations; 20 participants from 10 nations.

		m.	S.
1. P. KHARINE-G. BOTEV	U.S.S.R.	54	02.4
2. G. DRANSART-M. RENAUD	France	54	48.3
3. I. FARKAS-J. HUNITS	Hungary	55	15.6
4. E. Drews-W. Soltau	Germany	55	21.1
5. A. Dumitru-S. Ismailciuc	Rumania	55	51.1
6. A. I. S. Duun-F. Haunstoft	Denmark	55	54.3
7. W. Jones-T. Ohman	Australia	56	18.6
8. O. E. Schindler-W. Waldner	Austria	56	48.7
9. W. R. Stevenson-T. S. Hodgson	Canada	56	50.2
10. J. Haas-F. Krick	U.S.A.	58	30.0



The 10,000 metres Canadian Pairs medal winners, after receiving the awards, watch their national flags being raised.

# 1,000 METRES CANADIAN SINGLES

## 1st December

# Previous Olympic Winners

			111.	ъ.
1936	A. Amyot	Canada	5	32.1
1948	J. Holecek	Czechoslovakia	5	42.0
1952	J. Holecek	Czechoslovakia	4	56.3

There were 10 entries from 10 nations; 9 participants from 9 nations.

		m.	S.
1. L. ROTTMAN	Rumania	5	05.3
2. I. HERNEK	Hungary	5	06.2
3. G. BOUKHARINE	U.S.S.R.	5	12.7
4. K. Hradil	Czechoslovakia	5	15.9
5. F. Johannsen	Germany	5	18.6
6. V. G. G. Wettersten	Sweden		28.0
7. B. L. Harper	Australia	5	37.6
8. G. W. Bossy	Canada	5	39.4
9. W. H. Schuette	U.S.A.	5	47.7

Rottman (104) just defeats Hernek (103) in the 1,000 metres Canadian Singles. Boukharine (98) was third.





Finish of the Canadian Pairs.

HEAT 1

# 1,000 METRES CANADIAN PAIRS

## 1st December

# Previous Olympic Winners

		111.	٥.
1936 V. Syrovatka-J. Brzak	Czechoslovakia	4	50.1
1948 J. Brzak-B. Kudrna	Czechoslovakia	5	07.1
1952 B. P. Rasch-F. Haunstoft	Denmark	4	38.3

There were 36 entries from 11 nations; 20 participants from 10 nations.

## FIRST ROUND

The first four in each heat qualified for the Final.

HEAT 2

		m. s.			m. s.
<ol> <li>A. Dumitru-S. Ismailciuc</li> </ol>	Rumania	4 48.1	<ol> <li>K. Wieland-F. Móhacsi</li> </ol>	Hungary	5 02.5
2. P. Kharine-G. Botev	U.S.S.R.	4 52.4	2. W. Jones-T. Ohman	Australia	5 04.6
3. O. E. Schindler-W. Waldner	Austria	5 05.9	3. G. Dransart-M. Renaud	France	5 07.2
4. K. Sylvan-G. Christiansen	Denmark	5 07.5	4. W. J. Collins-B. Oldershaw	Canada	5 08.9
<ol><li>E. Drews-H. Kirschner</li></ol>	Germany	5 19.8	5. G. Byers-R. Moran	U.S.A.	5 16.1

# FINAL

		m.	s.
1. A. DUMITRU-S. ISMAILCIUC	Rumania	4	47.4
2. P. KHARINE-G. BOTEV	U.S.S.R.	4	48.6
3. K. WIELAND-F. MOHACSI	Hungary	4	54.3
4. G. Dransart-M. Renaud	France	4	57.7
5. W. Jones-T. Ohman	Australia	5	03.0
6. O. E. Schindler-W. Waldner	Austria	5	04.4
7. W. J. Collins-B. Oldershaw	Canada	5	11.0

Denmark finished in 7th place, but was disqualified.

# 500 METRES KAYAK SINGLES (WOMEN)

Previous Olympic Winners


m. s. 1948 K. Hoff Denmark 2 31.9 1952 S. Saimo Finland 2 18.4

There were 10 entries from 10 nations; 10 participants from 10 nations.

## FIRST ROUND

The first four in each heat qualified for the Final.

	HEAT 1			HEAT 2	
		m. s.			m. s.
1. T. Zenz	Germany	2 17.6	1. T. G. Soby	Denmark	2 23.7
2. E. Dementieva	U.S.S.Ř.	2 20.9	2. G. Berkes	Hungary	2 25.3
3. E. Cochrane	Australia	2 24.0	3. D. Walkowiak	Poland	2 25.8
4. P. J. Moody	Gt. Britain and	2 26.7	4. E. Marion	France	2 29.4
•	N. Ireland		5. E. K. Eskola	Finland	2 31.4
<ol><li>H. Hellebrand</li></ol>	Austria	2 27.5			



The women finalists cross the line.



The three women canoeists after receiving their medals.

# FINAL

		m.	S.
1. E. DEMENTIEVA	U.S.S.R.	2	18.9
2. T. ZENZ	Germany	2	19.6
3. T. G. SOBY	Denmark	2	22.3
4. G. Berkes	Hungary	2	23.5
5. E. Cochrane	Australia	2	23.8
6. D. Walkowiak	Poland	2	24.1
7. P. J. Moody	Gt. Britain and N. Ireland	2	25.3
8. E. Marion	France	2	27.9



# UNION CYCLISTE INTERNATIONALE

President: Achille Joinard (France)
Secretary-General: Rene Chesal (France)

#### JURY OF APPEAL

P. Wilwertz (Luxembourg)

E. J. Southcott (Great Britain and Northern Ireland)

A. Farina (Italy)

V. N. Gailey (Australia)

D. H. Bessell (Australia)

#### **COMMISSAIRES**

President: L. Dauge (France)

R. Magnani (Italy)

R. Chesal (France)

Secretary: P. Potin (France)

## AMATEUR CYCLISTS' ASSOCIATION OF AUSTRALIA

President: V. N. Gailey
Hon. Secretary-Treasurer: G. W. Jones

#### ARENA MANAGER

E. A. Dedman

#### **EQUIPMENT OFFICER**

J. Zinnow

#### RACE CONTROL COMMITTEE

D. H. Bessell G. W. Jones E. A. Dedman C. A. Collier

#### **CYCLING**

Track Events

These were conducted at the Olympic Velodrome on 3rd December (afternoon and night), 4th (night) and 6th (night). The Olympic cycling track was constructed in wood and surfaced with concrete. The lap circuit measured 333.33 metres. The track was readily accepted as excellent for the sport and the Olympic events have shown that the Melbourne track was one of the fastest outdoor tracks in the world.

At all sessions of the track events the weather was ideal.

Control of the events was effected by officials of the Union Cycliste Internationale according to Olympic rules and the programme ran smoothly.

The events commenced on the afternoon of 3rd December with the first round of the 1,000 metres scratch sprint race. This, although only the preliminary round of the event, showed that Rousseau (France), reigning world champion, Pesenti (Italy) and Ploog (Australia) would be outstanding to the end. In their semi-final Ploog and Pesenti had won one heat each; in the third and deciding heat Ploog protested alleging that Pesenti had caused interference. After consideration by the commissaires the race was awarded to Pesenti. The final between Rousseau and Pesenti proved Rousseau world champion sprinter and still the master. He won his Gold Medal in effortless style, in two straight races. Pesenti won a Silver Medal for second. Ploog defeated W. T. Johnston (New Zealand) for third place and the Bronze Medal.

1,000 m. Heat 3. Disney (U.S.A.), left, winner. Harrison (Great Britain and Northern Ireland), right, and Mejía (Colombia).





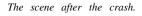
The Italian team—winners of the 4,000 m. pursuit.

With sixteen competing teams, the 4,000 metres team's pursuit produced many excellent races. In six of the eight elimination heats the winners rode the distance in less than 5 minutes. In the quarter-finals all winners rode the race in less than 5 minutes. The really thrilling stage of this event was reached in the semi-finals, when the four semi-final teams, Italy (4 mins. 38.4 sees.), Great Britain and Northern Ireland (4 mins. 40.6 secs.), France (4 mins. 39.0 secs.) and South Africa (4 mins. 41.0 secs.) all broke the previous Olympic record. Great Britain and Northern Ireland and South Africa raced off for third place with Great Britain and Northern Ireland the victor. The Italian and French teams raced for first and second placings. That they are still the greatest cyclists in the world the Italians proved in winning the race by two seconds in the new Olympic record time of 4 mins. 37.4 secs. In the eight Olympiads since 1920 the Italians have won this race six times and the French twice.

The 1,000 metres standing start (time trial) although not a particularly thrilling spectacle, is a test of merit for the participants. The trial was held on the night of 6th December. The first rider on the track was Foucek (Czechoslovakia) who rode the very good time of 1 min. 11.4 secs.; it was not until the seventeenth competitor had ridden that this time was bettered when Faggin (Italy) recorded the time of 1 min. 09.8 secs, (breaking the Olympic record of 1 min. 11.1 secs, by 1.3 seconds). The only other rider to record a time of less than 1 min. 12 secs, was Swift (South Africa) 1 min. 11.6 secs, who was placed third. Among the unplaced competitors Scarfe (Australia) rode the best time, 1 min. 12.1 secs.

The 2,000 metres tandem event is of keen interest to spectators. It produced excellent The racing in the first round, while exciting, did not indicate the ultimate finalists, racing. though it appeared that France and Italy would again show their cycling supremacy. second round, contested by the losers in the first round, the Australian and Czechoslovakian pairs won their way to the quarter-finals. From this point, many results proved surprising. In the quarter-finals two highly fancied pairs were eliminated—South Africans Shardelow and Robinson by the Australians, and the French pair Vidal and Gruchet by Great Britain and The other pairs to qualify for the semi-finals were from Czechoslovakia and Northern Ireland. Before the semi-finals it seemed likely that the Italian pair would win Gold Medals, with Great Britain and Northern Ireland taking second place. In the first semi-final, however, the Czechoslovakians Foucek and Machek proved too good for Brotherton and Thompson (Great Britain and Northern Ireland), and in the second semi-final the Australians Browne and Marchant cleverly defeated the Italians Ogna and Pinarello. Thus the finalists proved to be The final was a triumph for Browne and Marchant. two pairs from the repechage. winning this event they had preserved the prestige that Mockridge and Cox had achieved in No credit can be taken from the Czechoslovakian pair who rode brilliantly. 1952 at Helsinki.

The only really bad fall occurred in the third repechage between Germany and U.S.S.R. Both pairs fell heavily and the Russians Vargachkine and Leonov were unable to continue due to injuries.







Trying to combat the heat.

#### Road Race

The road race was held on a circuit at Broadmeadows about 12 miles from the centre of the city, on Friday, 7th December. The distance of the race was 187.7315 kilometres (116 miles 1,144 yards) according to a survey made by the Royal Australian Survey Corps for the Organizing Committee, and consisted of eleven laps of 17.0665 kilometres (10 miles 1,064 yards) over an undulating road which had a few steep slopes.

In the morning the weather was mild, indeed perfect for the road; the afternoon, however, was rather warm. For many participants these conditions proved a telling factor.

The race started a little late because two Irish cyclists not belonging to an affiliated association tried to start; they were removed.

In this trial there were two classes—individual and team: In the individual class 88 participants represented 28 nations; 20 nations competed in the team section.

The early stages of the race were rather quiet with the stronger cycling nations' teams trying to test the strength of the others. After the third lap the pressure was applied. Because of this, and the heat of the day, many riders were left behind. The fast tempo of the race was maintained until the fifth lap when feeding was allowed. During this time, one of the few falls of the race occurred when Trickey (Australia) had a food-bag tangle in his front wheel, causing him to fall heavily; an Ethiopian, Menghestu Negussie, crashed into him and

neither rider was able to continue in the race. In the seventh lap it was clear that many of the participants were feeling the effects of the hot humid conditions and at many points around the circuit representatives and managers were throwing water over their charges.

During the eighth lap the speed was stepped up. Four groups formed with Baldini (Italy) dominating the race and looking a winner even with more than 30 miles to travel. It appeared that the only thing that would rob Baldini of victory would be an accident or machine trouble. He must have realized this fact by constantly accelerating until he was alone in front of the field. Riding brilliantly and slowly increasing the lead over his rivals, he rode the last three laps alone to win the race by two minutes from a bunch of four riders headed by Geyre (France) second and Jackson (Great Britain and Northern Ireland) third.

France with three riders finishing in the first twelve took the team victory from Great Britain and Northern Ireland by only one point, Germany being third.

After the race an objection was raised against Baldini stating that he had received assistance from the photographer's car. After a brief inquiry the commissaires dismissed the case.

Of the 88 participants, 44 completed this race, one of endurance and one which calls for perfect fitness of body. The course was a very hard and exacting one.



The field on a hilly section of the circuit.

# 1,000 METRES SCRATCH RACE

## Previous Olympic Winners

1920	M. P. Peeters	Holland	1936 T. Merkens	Germany
1924	L. Michard	France	1948 M. Ghella	Italy
1928	R. Beaufrand	France	1952 E. Sacchi	Italy
1932	J. J. van Egmond	Holland		•

There were 19 entries from 19 nations; 19 participants from 19 nations.

## FIRST ROUND

#### 3rd December

The winner of each heat qualified for the Quarter-finals; the eight fastest losers for the Repechage heats.

HEAT 1		HEAT 2	
<ol> <li>R. Ploog</li> <li>E. Godefroid</li> <li>L.Mejía</li> <li>Van-Phuoc-Le</li> <li>No time</li> </ol>	Australia Belgium Colombia Viet-Nam available	<ol> <li>M. Rousseau</li> <li>H. Mitchell</li> <li>Shahrukh</li> <li>Time: 1</li> </ol>	France Trinidad Pakistan 1.6 sec.
HEAT	7 3	HEAT	. 4
<ol> <li>J. Disney</li> <li>K. Harrison</li> <li>G. Ziegler</li> <li>Time: 1</li> </ol>	U.S.A. Gt. Britain and N. Ireland Germany 3.0 sec.	1. G. Pesenti 2. H. Masanés 3. F. Markus Time: 1	Italy Chile Canada 1.8 sec.
HEAT	7 5	HEAT	6
<ol> <li>L. Foucek</li> <li>W. Johnston</li> <li>P. Nyman</li> </ol>	Czechoslovakia New Zealand Finland	<ol> <li>B. Romanov</li> <li>T. Shardelow</li> <li>A. Argenton</li> </ol>	U.S.S.R. South Africa Brazil
Time: 1	2.4 sec.	Time: 1	2.4 sec.

## **REPECHAGES**

## 3rd December

The winner of each Repechage heat qualified for the Repechage finals. The winner of each Repechage final qualified for the Quarter-Finals.

Kepechage Jihai qu	angrea for the Quarter-Finais.		
HEAT 1		HEAT	2
<ol> <li>E. Godefroid</li> <li>Shahrukh</li> </ol>	Belgium Pakistan	<ol> <li>T. Shardelow</li> <li>L.Mejía</li> </ol>	South Africa Colombia
No time available.		Time: 12	2.8 sec.
I	HEAT 3	HEAT	4
1. H. Mitchell	Trinidad	1. W. Johnston	New Zealand
2. A. Argenton	Brazil	2. H. Masanés	Chile
Time: 13.0 sec.		Time: 12	2.4 sec.

#### REPECHAGE FINALS

#### 3rd December

FINA	L 1	FINAL 2	
<ol> <li>W. Johnston</li> <li>E. Godefroid</li> </ol>	New Zealand Belgium	<ol> <li>T. Shardelow</li> <li>A. Argenton</li> </ol>	South Africa Brazil
Time:	12.0 sec.	Time: 12.6	sec.

## **QUARTER-FINALS**

#### 4th December

The	winner	of each	Quarter-fina	l avalified	for the	Semi-finals
1110	WITHE	oj cacn	Quarter juice	i quantita	ioi iiic	Deni pinais.

QUARTER-FINAL 1 QUARTER-FINAL 2

HEAT 1

HEAT 1 M. Rousseau
 T. Shardelow 1. R. Ploog France Australia 2. J. Disney South Africa U.S.A.

Time: 12.6 sec. Time: 12.4 sec.

HEAT 2 HEAT 2

 M. Rousseau
 T. Shardelow France 1. R. Ploog Australia South Africa 2. J. Disney Time: 11.6 sec. Time: 11.4 sec.

QUARTER-FINAL 3 **OUARTER-FINAL 4** HEAT 1 HEAT 1

 W. Johnston
 B. Romanov 1. G. Pesenti Italy New Zealand U.S.S.R.2. L. Foucek Czechoslovakia

Time: 11.8 sec. Time: 11.4 sec.

HEAT 2 HEAT 2

1. G. Pesenti B. Romanov
 W. Johnston U.S.S.R.Italy 2. L. Foucek Czechoslovakia New Zealand

Time: 12.8 sec. Time: 12.0 sec.

HEAT 3

1. W. Johnston New Zealand 2. B. Romanov U.S.S.R.

Time: 12.0 sec.

HEAT 1

#### **SEMI-FINALS**

#### 4th December

The winner of each Semi-final qualified for the Final.

SEMI-FINAL 1 SEMI-FINAL 2

HEAT 1

 M. Rousseau
 W. Johnston France 1. G. Pesenti Italy New Zealand 2. R. Ploog Australia

Time: 11.4 sec. Time: 11.6 sec.

HEAT 2 HEAT 2

1. M. Rousseau 2. W. Johnston 1. R. Ploog France Australia New Zealand 2. G. Pesenti Italy

Time: 12.2 sec. Time: 12.2 sec.

HEAT 3

1. G. Pesenti Italy

2. R. Ploog Australia Time: 12.2 sec.

#### **FINALS**

#### 6th December

#### FINAL FOR THIRD AND FOURTH

HEAT 1 HEAT 2

1. R. Ploog Australia 1. R. Ploog Australia 2. W. Johnston New Zealand 2. W. Johnston New Zealand

Time: 11.6 sec. Time: 11.4 sec.

#### FINAL FOR FIRST AND SECOND

HEAT 1 HEAT 2

1. M. Rousseau France1. M. Rousseau France 2. G. Pesenti 2. G. Pesenti

Time: 11.4 sec. Time: 11.4 sec.

# FINAL RESULT

M. ROUSSEAU
 G.PESENTI
 R.PLOOG
 W.Johnston

France Italy Australia NewZealand



The three Medallists, Rousseau (centre), Pesenti (left) and Ploog (right).

Rousseau defeats Pesenti in heat 1 of the final.



# 1,000 METRES TIME TRIAL

# 6th December

## Previous Olympic Winners

1928	W. Falck-Hansen	Denmark	1 m. 14.4 sec.
1932	E. Gray	Australia	1 m. 13.0 sec.
1936	A. van Vliet	Holland	1 m. 12.0 sec.
1948	J. Dupont	France	1 m. 13.5 sec.
1952	R. Mockridge	Australia	1 m. 11.1 sec.

World Record: 1 m. 08.6 sec., J. Dupont (France), 1948

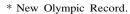
Olympic Record: 1 m. 11.1 sec., R. Mockridge (Australia), 1952

There were 22 entries from 22 nations; 22 participants from 22 nations.

Each competitor rode singly against the watch from a standing start.

Competitors were allowed one ride only.

		m	. sec.
1. L. FAGGIN	Italy	1	09.8*
2. L. FOUCEK	Czechoslovakia	1	11.4
3. A. J. SWIFT	South Africa	1	11.6
4. W. J. Scarfe	Australia	1	12.1
(A. Danson	Gt. Britain and N. Ireland	1	12.3
5. L. Serra	Uruguay	1	12.3
B. Savostine	U.S.S.R.	1	12.3
6. W. D. H. Dalton	New Zealand	1	12.6
7. A. Argenton	Brazil	1	12.7
8. A. C. Bell	U.S.A.	1	12.8
9. K. Schein	Austria	1	13.1
10. T. Osawa	Japan	1	13.3
11. A. J. Larsen	Denmark	1	14.3
<ol><li>H. Masanés</li></ol>	Chile	1	14.7
13. O. Echeverry Bernal	Colombia	1	14.8
14. R. Colzi	France	1	15.1
15. J. Davies	Canada	1	15.2
16. P. M. Nyman	Finland	1	16.1
17. ∫ H. Mitchell	Trinidad	1	16.5
E. Godefroid	Belgium	1	16.5
18. Saleem Farooqi	Pakistan	1	20.8
19. Nguyen-Van-Nhieu	Viet-Nam	1	23.6





Faggin wins the time trial.



Night scene at the Velodrome.

# 2,000 METRES TANDEM

Previous Olympic Winners

1920	M. Schilles-A. Auffray H. E. Ryan-T. G. Lance J. Cugnot-L. Choury	France Gt. Britain and N. Ireland France
1928 1932	D. van Dijk-B. Leene M. Perrin-L. Chaillot	Holland France
1948	<ul><li>E. Ihbe-C. Lorenz</li><li>F. Teruzzi-R. Perona</li><li>L. Cox-R. Mockridge</li></ul>	Germany Italy Australia

There were 20 entries from 10 nations; 20 participants from 10 nations. The winner of each heat qualified for the Quarter-finals, the losers for the Repechages.

## FIRST ROUND

# 3rd December

HEAT 1		HEAT 2	
1. R. Vidal-A. Gruchet 2. L. Foucek-Y. Machek Time: 11.2 sec.	France Czechoslovakia	<ol> <li>T. Shardelow-R. Robinson</li> <li>G. Ziegler-F. Neuser</li> <li>I. Browne-A. Marchant Time: 11.2 sec.</li> </ol>	South Africa Germany Australia
HEAT 3		HEAT 4	
<ol> <li>G. Ogna-C. Pinarello</li> <li>P. Brotherton-E. Thompson</li> </ol>	Italy Gt. Britain and N. Ireland	<ol> <li>R. Johnston-W. Johnston</li> <li>J. Rossi-D. Ferguson</li> <li>R. Vargachkine-V. Leonov</li> </ol>	New Zealand U.S.A. U.S.S.R.
Time: 10.8 sec.		Time: 11.3 sec.	

#### REPECHAGES

#### 3rd December

HEAT 1

1. P. Brotherton-E. Thompson Gt. Britain and 1. L. Foucek-Y. Machek 2. I. Browne-A. Marchant Czechoslovakia

2. J. Rossi-D. Ferguson U.S.A.

N. Ireland

Time: 11.2 sec.

HEAT 2

Time: 11.0 sec.

HEAT 3

A fall occurred in this heat between U.S.S.R. and Germany. As the U.S.S.R. was unable to complete the re-run, the third heat was re-run with the following teams :-

> 1. I. Browne-A. Marchant Australia J. Rossi-D. Ferguson
>  G. Ziegler-F. Neuser Germany Time: 11.0 sec.

From this heat, Australia and U.S.A. moved into the Quarter-finals.

#### **QUARTER-FINALS**

#### 4th December

The winner of each Quarter-final qualified for the Semi-finals.

QUARTER-FINAL 1

QUARTER-FINAL 2

 L. Foucek-Y. Machek
 R. Johnston-W. Johnston 1. I. Browne-A. Marchant Czechoslovakia New Zealand 2. T. Shardelow-R. Robinson Time: 10.8 sec.

Australia South Africa

Time: 10.8 sec.

QUARTER-FINAL 3

QUARTER-FINAL 4

 G. Ogna-C. Pinarello
 J. Rossi-D. Ferguson Italy Gt. Britain and N. Ireland 1. P. Brotherton-E. Thompson U.S.A.

2. R. Vidal-A. Gruchet France Time: 10.8 sec.

Time: 11.2 sec.

#### **SEMI-FINALS**

#### 4th December

The winner of each Semi-final qualified for the Final.


SEMI-FINAL 1

SEMI-FINAL 2

 I. Browne-A. Marchant
 G. Ogna-C. Pinarello Australia 1. L. Foucek-Y. Machek Czechoslovakia Italy 2. P. Brotherton-E. Thompson Gt. Britain and Time: 10.8 sec. N. Ireland

Time: 11.0 sec.

The Australian and Czechoslovakian pairs fight for the finish.



#### **FINALS**

#### 6th December

#### FINAL FOR THIRD AND FOURTH

1. G. Ogna-C. Pinarello

Italy 2. P. Brotherton-E. Thompson

Gt. Britain and N. Ireland

Time: 10.8 sec.

#### FINAL FOR FIRST AND SECOND

1. I. Browne-A. Marchant

Australia

2. L. Foucek-Y. Machek

Czechoslovakia

Time: 10.8 sec.

# FINAL PLACINGS

1. I. BROWNE-A. MARCHANT

Australia

2. L. FOUCEK-Y. MACHEK
3. G. OGNA-C. PINARELLO
4. P. Brotherton-E. Thompson

Czechoslovakia

Italy Gt. Britain and N. Ireland

#### METRES PURSUIT 4,000 RACE

#### Previous Olympic Winners

1920	Italy	5 m. 20.0 sec.
1924	Italy	5 m. 12.0 sec.
1928		5 m. 06.2 sec.
1932		4 m. 53.0 sec.
	France	4 m. 45.0 sec.
	France	4 m. 57.8 sec.
1952	Italy	4 m. 46.1 sec.

Olympic Record: 4 m. 41.8 sec., France, 1936

There were 87 entries from 17 nations; 64 participants from 16 nations.

The following competitors were entered for this event :-

Australia R. T. Moore W. J. Scarfe F. Brazier C. J. Burvill	Czechoslovakia J. Cihlár J. Opavsky J. Nouza F. Jursa	Italy L. Faggin F. Gandini A. Domenicali V. Gasparella* V. Pizzali	U.S.A. A. C. Bell R. W. Cortright D. S. Rhoads A. M. Longsjo
Austria W. Bortel R. M. Maresch K. Schein F. Wimmer	France R. S. Bianchi J. P. Graczyk JC. Lecante M. Vermeulin	New Zealand W. D. H. Dalton D. R. Eagle L. B. Kent N. Ritchie	Uruguay R. Deceja E. Puertollano L. Serra A. Velázquez
Belgium	Germany	Pakistan	U.S.S.R.
A.Bar G. De Smet F. De Wagheneire G. Van Tongerloo	W. Malitz S. Köhler R. Nitzsche K. M. Gieseler	Shahrukh Saleem Farooqi Naqi Mullick Miraj	V. Iliine V. Mitine R. Tchijikov E. Goussev

Colombia

Gt. Britain and N. Ireland

O. Echeverry Bernal T. Simpson D. C. Burgess J. R. Geddes

H. Rúa Betancourt R. Hoyos Vallejo

H. Monsalve Velásquez

M. J. Gambrill \* Pizzali replaced by Gasparella after a fall.

South Africa

A. J. Swift

C. Jonker

R. G. Fowler

A. J. Hettema



Mr. Brundage presents the Medals in the tandem event.

Venezuela

F. Caccioni

A. Chirinos

A. Montilla

D. Rivas



The French team in the 4,000 m. pursuit.



Pizzali of Italy falls in a heat. He was replaced by Gasparella.

Time: 4 m. 58.0 sec.

## **ELIMINATION HEATS**

#### 3rd December

The eight best times of the Elimination Heats qualified for the Quarter-finals.

HEAT 1	HEAT 2	HEAT 3	HEAT 4
<ol> <li>Colombia</li> <li>Pakistan</li> </ol>	<ol> <li>Italy</li> <li>South Africa</li> </ol>	1. Gt. Britain and N. Ireland	<ol> <li>New Zealand</li> <li>Uruguay</li> </ol>
Time: 5 m. 09.4 sec.	Time: 4 m. 44. 8 sec.	2. Germany Time: 4 m. 52.0 sec.	Time: 4 m. 55.6 sec.
HEAT 5	HEAT 6	HEAT 7	HEAT 8
<ol> <li>Austria</li> <li>Venezuela</li> </ol>	<ol> <li>France</li> <li>Australia</li> </ol>	<ol> <li>U.S.S.R.</li> <li>Belgium</li> </ol>	<ol> <li>Czechoslovakia</li> <li>U.S.A.</li> </ol>

**QUARTER-FINALS** 

Time: 4 m. 48.0 sec.

Time: 5 m. 01.6 sec.

# 3rd December

Time: 4 m. 54.4 sec.

 $The \ winner \ of each \ Quarter-final \ qualified for \ the \ Semi-finals.$ 

QUARTER-FINAL 1	QUARTER-FINAL 2
1. Gt. Britain and N. Ireland 2. U.S.S.R.	<ol> <li>South Africa</li> <li>Belgium</li> </ol>
Time: 4 m. 48.8 sec.	Time: 4 m. 47.8 sec.
QUARTER-FINAL 3	QUARTER-FINAL 4
1. France	1. Italy
2. New Zealand	2. Czechoslovakia
Time: 4 m. 44.0 sec.	No time available

#### **SEMI-FINALS**

#### 4th December

 $The \ winner \ of each \ Semi-final \ qualified for \ the \ Final.$ 

SEMI-FINAL 1	SEMI-FINAL 2
1. Italy	1. France
Time: 4 m. 38.4 sec.*	Time: 4 m. 39.0 sec.
2. Gt. Britain and N. Ireland	2. South Africa
Time: 4 m. 40.6 sec.	Time: 4 m. 41.0 sec.

#### **FINALS**

## 4th December

					FIN.	AL F	OR	THIRD	AND	FOUF	₹ТF	ł	
1	Gt	Britain and	d N	Ireland (	D B	nroess	М	Gambrill	1 (	Teddes	т	Simpson)	

<ol> <li>Gt. Britain and N. Ireland (D. Burgess, M. Gambrill, J. Geddes, T. Simpson)</li> <li>South Africa (J. Swift, R. Fowler, C. Jonker, J. Hettema)</li> </ol>	4 m. 42.2 sec. 4 m. 43.8 sec.
FINAL FOR FIRST AND SECOND	
1. Italy (L. Faggin, V. Gasparella, A. Domenicali, F. Gandini)	4 m. 37.4 sec.
France (M. Vermeulin, I. Lecante, R. Bianchi, I. Graczyk)	4 m 39 4 sec

# FINAL PLACINGS

1. ITALY	4 m. 37.4 sec.*
2. FRANCE 3. GT. BRITAIN AND N. IRELAND 4. South Africa	4 m. 39.4 sec. 4 m. 42.2 sec. 4 m. 43.8 sec.
4. South Affica	4 III. 43.8 Sec.

<sup>\*</sup> New Olympic Record.

# ROAD RACE

#### 7th December

#### INDIVIDUAL COMPETITION

#### Previous Olympic Winners

1896	A. Konstantides (87 km.)	Greece	1928 H. Hansen	Denmark
1896	A. Schmal (315 km.)	Austria	1932 A. Pavesi	Italy
1912	R. Lewis	South Africa	1936 R. Charpentier	France
1920	E. H. Stenquist	Sweden	1948 J. Beyaert	France
1924	A. Blanchonnet	France	1952 A. A. Noyelle	Belgium

There were 112 entries from 28 nations; 88 participants from 28 nations.

1. E. BALDINI       Italy       5 21 17         2. A. GEYRE       France       5 23 16         3. A. JACKSON       Gt. Britain and N. Ireland       5 23 16         4. H. Tüller       Germany       5 23 16         5. G. Schur       Germany       5 23 16         6. A. Brittain       Gt. Britain and N. Ireland       5 23 40         7. A. Pambianco       Italy       5 23 40         8. M. Moucheraud       France       5 23 40
2. A. GEYRE       France       5 23 16         3. A. JACKSON       Gt. Britain and N. Ireland       5 23 16         4. H. Tüller       Germany       5 23 16         5. G. Schur       Germany       5 23 16         6. A. Brittain       Gt. Britain and N. Ireland       5 23 40         7. A. Pambianco       Italy       5 23 40         8. M. Moucheraud       France       5 23 40
3. A. JACKSON       Gt. Britain and N. Ireland       5 23 16         4. H. Tüller       Germany       5 23 16         5. G. Schur       Germany       5 23 16         6. A. Brittain       Gt. Britain and N. Ireland       5 23 40         7. A. Pambianco       Italy       5 23 40         8. M. Moucheraud       France       5 23 40
4. H. Tüller       Germany       5 23 16         5. G. Schur       Germany       5 23 16         6. A. Brittain       Gt. Britain and N. Ireland       5 23 40         7. A. Pambianco       Italy       5 23 40         8. M. Moucheraud       France       5 23 40
5. G. Schur       Germany       5 23 16         6. A. Brittain       Gt. Britain and N. Ireland       5 23 40         7. A. Pambianco       Italy       5 23 40         8. M. Moucheraud       France       5 23 40
6. A. Brittain
7. A. Pambianco <i>Italy</i> 5 23 40 8. M. Moucheraud <i>France</i> 5 23 40
8. M. Moucheraud France 5 23 40
0 14 0 14 1 4 1 5 00 40
9. M. Cano Medina <i>Mexico</i> 5 23 40
10. L. Nordwall Sweden 5 23 40
11. P. Nyman Finland 5 23 40
12. M. Vermeulin France 5 23 40
13. R. Hoyos Vallejo Colombia 5 23 40
14. W. Holmes Gt. Britain and N. Ireland 5 23 50
15. A. Tcherepovitch <i>U.S.S.R.</i> 5 23 50
16. N. Koloumbet <i>U.S.S.R.</i> 5 23 50
17. K. Andersson Sweden 5 23 50
18. R. Pommer <i>Germany</i> 5 24 38
19. H. Reynolds Gt. Britain and N. Ireland 5 24 44
20. R. Ströhm <i>Sweden</i> 5 24 44
21. J. Perez <i>Chile</i> 5 25 38
22. E. Hagen <i>Germany</i> 5 26 38
23. N. Verougstraete Belgium 5 26 47
24. G. De Smet <i>Belgium</i> 5 26 47
25. Garamu Denboba Ethiopia 5 26 58
26. V. Petrovic Yugoslavia 5 26 58
27. R. Abadie France 5 27 28
28. D. Bruni <i>Italy</i> 5 27 28
29. P. Murphy <i>Canada</i> 5 27 28
30. F. Wimmer <i>Austria</i> 5 27 28
31. G. Göransson <i>Sweden</i> 5 30 45
32. V. Kapitonov <i>U.S.S.R.</i> 5 30 45
33. R. Deceja <i>Uruguay</i> 5 31 58
34. A. Cestari <i>Italy</i> 5 34 20
35. V. Verchinine <i>U.S.S.R.</i> 5 34 21
36. Mesfen Tesfaye Ethiopia 5 34 25
37. Ho Soon Kim Korea 5 34 37
38. Zehaye Bahta Ethiopia 5 34 37
39. P. Hurtada Zastañeda Colombia 5 34 49
40. J. Villegas Colombia 5 34 49
41. J. O'Sullivan Australia 5 36 58
42. F. Van Den Bosch Belgium 5 38 16
43. J. Becker <i>U.S.A.</i> 5 38 16
44. J. Nevin <i>Australia</i> 5 47 02

The following riders retired:-

Nestor, J., Australia; Trickey, J., Australia; Bortel, W., Austria; Maresch, R. M., Austria; Schein, K., Austria; De Wagheneire, F., Belgium; Davies, J., Canada; Markus, F., Canada; Luque Ballen, J. A., Colombia; Cihlar, J., Czechoslovakia; Opavsky, J., Czechoslovakia; Nouza, J., Czechoslovakia; Jursa, F., Czechoslovakia; Jensen, P. L., Denmark; Menghestu Negussie, Ethiopia; Osawa T., Japan; Im Sang Jo, Korea; Dumont, G., Luxembourg; Vaca Valdez, R., Mexico; Linan Saldana, F., Mexico; Lozano Borgono, F., Mexico; Shahrukh, Pakistan; Farooqi, S., Pakistan; Mullick, N., Pakistan; Miraj, Pakistan; Fowler, R. G., South Africa; Swift, A. J., South Africa; Hettema, A. J., South Africa; Jonker, C., South Africa; Mitchell, H., Trinidad; Neumann, E. M., U.S.A.; Van Meter, G. E., U.S.A.; Rhoads, D. S., U.S.A.; Moyano, W., Uruguay; Puertollano, E., Uruguay; Velazquez, A., Uruguay; Caccioni, F., Venezuela; Rivas, D., Venezuela; Chirinos, A., Venezuela; Montilla, A., Venezuela; Tran-Gia-Thu, Viet-Nam; Nguyen-Hw-Thoa, Viet-Nam; Ngo-Thanh-Liem, Viet-Nam; Le-Trung-Tung, Viet-Nam.



The start of the road race.

# TEAM COMPETITION

Previous Olympic Winners

1912 Sweden 1920 France 1924 France 1928 Denmark 1932 Italy 1936 France 1948 Belgium 1952 Belgium

There were 101 entries from 20 nations; 79 competitors from 20 nations.

		Points
1.	FRANCE	22
2.	GT. BRITAIN AND N. IRELAND	23
	GERMANY	27
4.	Italy	36
5.	Sweden	47
6.	U.S.S.R.	63
	Belgium	89
8.	Colombia	92
9.	Ethiopia	99

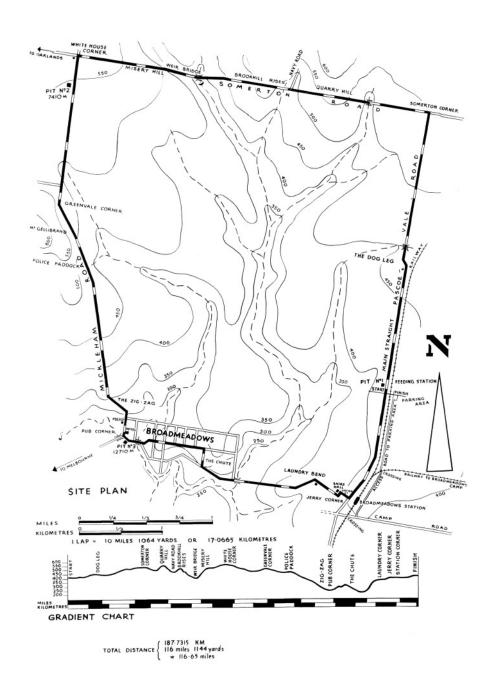


The field passes the stands for the first time.



Baldini, the winner, sprints for the finish.

# PLAN OF OLYMPIC ROAD COURSE BROADMEADOWS





## FEDERATION INTERNATIONALE D'ESCRIME

President: Guiseppe Mazzini (Italy)
Vice-President: Giorgio Macerata (Belgium)
Secretary-General: Franco Delvecchio (Italy)
Technical Delegate: Charles Debeur (Belgium)

#### TECHNICAL DIRECTORATE

Y. Cuccia (Italy) Dr. G. Rozgonyi (Hungary)

R. Mercier (France)

A. Littay (Australia)

E. Camargo (Colombia) E. Ettinger (U.S.A.)

Hon. Simon Warrender (Australia)

## AUSTRALIAN AMATEUR FENCING FEDERATION

President: J. C. Pollack Secretary: E. Linton

#### FENCING ORGANIZING COMMITTEE

Chief Organizer: J. C. Pollack

Deputy Organizers: Hon. Simon Warrender, A. Littay

Personnel Manager: J. A. Bancroft
Arena Manager: K. G. Morrison
Equipment Manager: E. H. Dean
Honorary Secretary: Mrs. D. Browne

#### **FENCING**

Fencing events took place in the St. Kilda Town Hall and the fencing began at 8 a.m. on 23rd November.

Although it has been a major sport in the Games since 1896, fencing from the Australian viewpoint was one of the youngest sports to be included in 1956. The Australian Amateur Fencing Federation was formed in 1949 and the number of fencers in Australia is limited. The great distance between the capital cities of the States of the Commonwealth made training of officials difficult; few had previous experience of a major fencing competition. The efficiency of scorers, timekeepers, technicians and other officials nevertheless ensured a smooth running of the programme.




Four Gold Medallists from Hungary. From left—Gerevich, Kovács, Kárpáti, with Manager Piller, 1932 Champion.

The public interest was phenomenal. Seating accommodation proved to be inadequate and at times, as many as 400 people, after standing in a queue, had to be refused admittance. Owing to the division of the ballroom in which the fencing was staged into strips for fencing with a dais for the Technical Directorate in the centre, its overall dimensions, 41.15 metres (135 feet) x 39.63 metres (130 feet), were considerably reduced as far as public accommodation was concerned. Seats were not booked and admission was by ticket at the door.

For the first time in the history of the Games the electric foil was introduced. This was an electrical apparatus installed at each piste to assist the Jury in its computation. A double wire from the unit passed through the fencer's jacket and sleeve to the foil and a contact at the tip of the foil flashed a light to signal a touch on the opponent's body. Under the supervision of Mr. C. Debeur the apparatus operated satisfactorily.

An innovation was the use of magnets on the score-sheets and the signalling of the heats to competitors' names on the scoreboards by lights attached to the boards adjacent to the names—a great improvement.

Participating in the events were 141 men from 20 countries and 23 women from 11 countries. Every nation strong in fencing was in Melbourne for the contests, but many weak in the sport did not enter in the team events because of the distances from their homes and the high cost of transport. Withdrawal at the eleventh hour of Egypt, Holland and Switzerland reduced the field in fencing as in other events. Entries were fewer than usual, but most of the leading fencers of the world were present and the standard was extremely high.

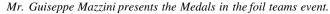


The training facilities were provided at the Exhibition Building where eight pistes were at the disposal of the competitors, the Exhibition Building having already been set aside for the fencing event of the modern pentathlon. The lighting and the pistes themselves were of the same standard as at the St. Kilda Town Hall. Members of the teams met at the training centre for the first time in many cases and were able to engage in friendly bouts among themselves before the competitions.

#### Men's Foil

Nine teams competed in team events. In the final Italy was the clear winner with 9-7 victory over France. Hungary defeated U.S.A. for third place.

Thirty-two competed in the individual event. The final took seven hours to complete and resulted in a victory for d'Oriola (France) the 1952 title holder.





28



The Australian epee team after its first win. From left—Lund, Hackshall, Van Dijk, and Wolfensohn.

#### Epee

Eleven teams competed in epee. The Italians defeated Hungary with 9-3 and France defeated Great Britain and Northern Ireland for the third place. Forty fencers took part in the individual events.

Three Italians headed the final pool, and after a second round of a barrage, Pavesi defeated Mangiarotti and Delfino to take the title. Delfino defeated the holder, Mangiarotti, to take the second place.

#### Sabre

Nine teams were entered at sabre, but Colombia withdrew. Hungary which has held the title since 1928, retained its place. The Polish team was second. U.S.S.R., after beating France, came third. There were thirty-five entries for the sabre individual. Kárpáti (Hungary) won easily. Pawlowski, the Polish champion, was runner-up. The third place went to Kouznetsov (U.S.S.R.).


#### Ladies' Foil

Twenty-three ladies participated in the ladies' foil event. The final pool was of a very high standard. Gillian Sheen achieved fame as the first fencer from Great Britain to win a Gold Medal at the Olympic Games.



Rylskii (U.S.S.R.) congratulates Gerevich(Hungary) at the sabre teams Victory Ceremony.

The French sabre team. From left—Gamot, Lefevre, Morel, Roulot.



# **FOIL-TEAMS**

# 23rd November

Previous Olympic winner	Previous	Olympic	Winners
-------------------------	----------	---------	---------

1904	Cuba	1932	France
1920	Italy	1936	Italy
1924	France		France
1928	Italy	1952	France


There were 54 entries from 9 nations; 49 participants from 9 nations.

# FIRST ROUND

The first two teams in each Pool qualified for the Semi-final.

#### POOL A

POOL A							
		Ве	elgium (9 v.)	d. U.S.S.R. (7 v.)			
Belgium G. Delaunois M. Vanderauwera A. Verhalle J. Debeur	V 3 3 2 1	D 1 1 2 3	Touches 16–15 16–16 14–16 17–11	U.S.S.R. I. Roudov I. Ossipov M. Midler A. Ovsiankine	V 2 2 2 1	D 2 2 2 3	Touches 13-15 14-17 12-17 19-14
		U	.S.S.R. (9 v.	) d. France (7 v.)			
U.S.S.R. I. Roudov M. Midler I. Ossipov V. Jdanovitch	V 3 2 2 2	D 1 2 2 2	Touches 14–17 13–16 14–17 16–15	France B. Baudoux R. Coicaud C. Netter R. Closset	V 0 3 2 2	D 4 1 2 2	Touches 20–12 13–17 15–15 17–13
		F	rance (10 v.)	d. Belgium (4 v.)			
France C. d'Oriola J. Lataste R. Coicaud C. Netter	V 3 3 2 2 2	D 1 0 2 1	Touches 9-19 6-15 14-12 8-14 stopped as r	Belgium G. Delaunois J. Debeur M. Vanderauwera A. Verhalle esult already obtained.	V 2 1 1 0	D 1 3 3 3	Touches 11–11 15–11 19–11 15–4
				·			
			POO	OL B			
	Gt. Bri	tain	and N. Ireland	d (15 v.) d. Colombia (1 v.)			
Gt. Britain and N. Ireland	V	D	Touches	Colombia	V	D	Touches
Rene Paul	4	0	3-20	P. Uribe Henao	1	3	18-8
H. Hoskyns Raymond Paul	4	0 1	4–20 12–18	E. Echeverry G. Blando	0	4 4	20–5 20–2
A. Jay	3 4	Ó	4–20	E. Camargo	ŏ	4	20-8
		]	Italy (9 v.) d.	. Colombia (0 v.)			
Italy	V	D	Touches	Colombia	V	D	Touches
V. Lucarelli L. Carpaneda	3 2	0	2–15 0–10	P. Uribe Henao E. Echeverry	0	2 2	10–2 10–2
M. Di Rosa	2	Ö	1–10	E. Camargo	0	3	15-0
G. Bergamini	2	0	5–10	G. Blando	0	2	10–4
	N	latch	stopped as r	esult already obtained.			
			PO	OL C			
				d. Australia (3 v.)			
U.S.A. D. Bukantz	V 4	D 0	Touches 9-20	Australia R. Buckingham	V 1	D 3	Touches 19-11
A. Axelrod	4	0	4-20	B. McCowage	1	3	17–11
S. Shurtz	3	1 2	15–17	R. Steel	0	4	20-8
H. Goldsmith	_	_	12–16	D. McKenzie	1	3	17–11
				d. Australia (8 v. 65 Touches)		_	
Hungary L. Somodi	V 3	D 1	Touches 13–16	Australia B. McCowage	V 3	D 1	Touches 14–18
J. Gyuricza	2	2	12-17	M. Sichel	3	1	14–17
E. Tilli J. Marosi	2	2	13–16 19–16	T. Cross D. McKenzie	2	2	17–11 20–11
J. IVIATOSI	1	3	19-10	D. McKenzie	U	4	20-11




Bukantz (U.S.A.), left, and McCowage (Australia) during foil teams event.

# **SEMI-FINALS**

The first two in each Pool qualified for the Final.

# POOL A

	U.S.A	. (9	v.) d. Gt.	Britain and N. Ireland (7 v.)			
U.S.A.	V	D	Touches	Gt. Britain and N. Ireland	V	D	Touches
H. Goldsmith	3	1	13-18	Rene Paul	2	2	14–16
D. Bukantz	2 2	2	16-16	A. Jay	3 2	1 2	14–18 17–17
A. Axelrod	2	2	16–15	H. Hoskyns Raymond Paul	0	4	20–12
S. Shurtz	2	2	18–16	Raymond Faur	U	4	20-12
Italy (8 v.	56 Touch	nes)	drew with	Gt. Britain and N. Ireland (8 v. 56 To	ouches)	)	
Italy	V	D	Touches	Gt. Britain and N. Ireland	V	D	Touches
G. Bergamini	3	1	8-16	A. Jay	3	1	11-19
L. Carpaneda	2 2	2	14-15	A. Cooperman	2	2 2	13–14
A. Spallino		2	17–14	H. Hoskyns Rene Paul	2	3	16–12 16–11
E. Mangiarotti	1	3	17–11	Kene I aui	1	3	10-11
			Italy (8 v	v.) d. U.S.A. (4 v.)			
Italy	V	D	Touches	U.S.A.	V	D	Touches
V. Lucarelli	3	0	9–15	A. Axelrod	3	0	8–15
E. Mangiarotti	2	1	8-13	B. Krieger	1	2	14–13
G. Bergamini	2	1	11-13	N. Lubell	0	3	15-5 15-7
M. Di Rosa	1	2	12–11	S. Shurtz	U	3	13-7
	N	Iatch	stopped a	as result already obtained.			
			1	POOL B			
		Н	ungary (11	v.) d. U.S.S.R. (5 v.)			
11	V	D	Touches	U.S.S.R.	V	D	Touches
<i>Hungary</i> M. Fülöp	4	0	3–20	I. Roudov	0	4	20-10
J. Gyuricza	4	0	12-20	M. Midler	2	2	13–15
J. Sákovits	2	2	17–14	I. Ossipov	2	2	14–12
L. Somodi	1	3	18–11	V. Jdanovitch	1	3	18–13
		I	France (9 v	v.) d. U.S.S.R. (4 v.)			
France	V	D	Touches	U.S.S.R.	V	D	Touches
C. Netter	3	0	8–15	I. Ivanov	1	2	14–11
C. d'Oriola	3	1	10–19	I. Ossipov	1	3	18–10
J. Lataste	2	1	8–13	M. Midler	2	1	9–11
R. Closset	1	2	14–9	V. Jdanovitch	0	3	15 - 8
	N	Iatch	stopped a	as result already obtained.			



The Italian team after receiving their foil Medals.

# **FINAL**

FINAL					
France (10 v.) d. U	J.S.A.	(6 v.	)		
France	V	D	Touches		
B. Baudoux	3	1	10-18		
<ul><li>C. d'Oriola</li><li>J. Lataste</li></ul>	3	1 1	10–18 12–17		
R. Coicaud	1	3	16–9		
U.S.A.	V	D	Touches		
A. Axelrod	2 2	2	13–12		
D. Bukantz H. Goldsmith	1	2 3	14–15 17–11		
B. Kreiger	1	3	18–10		
Italy (8 v. 59 Touches) d. Hunga	rv (Q	v. 63	Touches)		
_	V (o	v. 03	Touches		
Italy  E. Mangiarotti	3	ם 1	11–19		
A. Spallino	3	1	14–18		
G. Bergamini L. Carpaneda	1 1	3	16–13 18–13		
-	V	D	Touches		
Hungary J. Sákovits		1	16–19		
L. Somodi	3 2 2	2 2	15-13		
J. Gyuricza M.Fülöp	1	3	16–12 16–15		
Italy (9 v.) d. U.S.A. (7 v	.)				
Italy	V	D	Touches		
E. Mangiarotti		1	15–17		
V. Lucarelli M. Di Rosa	3 2 2 2	2 2	11–14 13–17		
G. Bergamini	2	2	17–15		
U.S.A.	V	D	Touches		
A. Axelrod	3	1	12-19		
D. Bukantz H. Goldsmith	2 1	2 3	13–15 19–12		
B. Krieger	1	3	19–10		
France (11 v.) d. Hungary	(5 v.)				
France	V	D	Touches		
C. Netter	4	0	11-20		
C. d'Oriola R. Closset	3 2	1 2	13–18 13–15		
J. Lataste	2	2	16–18		
Hungary	V	D	Touches		
J. Gyuricza J.Sákovits	2 1	2 3	15–18 19–13		
E. Tilli	1	3	18-12		
M. Fülöp	1	3	19–10		
Hungary (9 v.) d. U.S.A. (5 v	7.)				
Hungary	V	D	Touches		
J. Marosi M.Fülöp	4	0 1	11–20 9–14		
J. Gyuricza	2 2	1	7–14		
L. Somodi	1	3	17–12		
U.S.A.	V	D	Touches		
S. Shurtz A. Axelrod	2 1	2 2	18-15 $11-7$		
H. Goldsmith	1 1	2 3	12-11		
N. Lubell	1	3	19–11		

Italy (9 v.) d.	France (7	v.)			
Italy  E. Mangiarotti G. Bergamini A. Spallino L. Carpaneda	V 3 3 2	D 1 1 2 3	Touches 14-17 14-18 14-14 19-12		
France C. d'Oriola B. Baudoux C. Netter J. Lataste	V 4 1 1	D 0 3 3 3	Touches 7-20 17-17 18-14 19-10	FINAL  1. ITALY 2. FRANCE 3. HUNGARY 4. U.S.A.	PLACINGS  3v 2v 1v 0v

# FOIL-INDIVIDUAL

# 26th November

		Previo	us Olyn	npic	Winners	
1896	M. Gravelotte	e F	rance	1924	R. Ducret	France
1900	E. Coste	F	rance	1928	L. Gaudin	France
1904	R. Fonst	(	Cuba	1932	G. Marzi	Italy
1912	N. Nadi	Ii	aly	1936	G. Gaudini	Italy
1920	N. Nadi	I	aly	1948	J. Buhan	France
		1952 C.	d'Oriola		France	

There were 33 entries from 15 nations ; 32 participants from 14 nations.

# FIRST ROUND

The first four in each Pool qualified for the Semi-finals.

	POOL A		
		V	Touches
<ol> <li>J. Gyuricza</li> </ol>	Hungary	6	13-30
2. I. Roudov	U.S.S.R.	5	15-27
3. A. Spallino	Italy	5	18-30
4. A. Jay	Gt. Britain and N. Ireland	4	15-27
H. Goldsmith	U.S.A.	3	23-22
6. B. Ramos Ramos	Mexico	2	28-19
7. P. Uribe Henao	Colombia	1	34-13
8. M. Sano	Japan	0	30 - 8

Matches stopped as result already obtained.

	POOL B		
		V	Touches
1. M. Sichel	Australia	5	19-32
2. I. Ossipov	U.S.S.R.	5	21-29
3. A. Axelrod	U.S.A.	5	26-31
4. G. Stratmann	Germany	4	25-30
5. E. Mangiarotti	Italy	4	19-26
6. F. Dehez	Belgium	3	28-21
7. J. Lataste	France	1	32-22
8. G. Blando	Colombia	1	34–18

# Barrage

G. Stratmann (Germany) d. E. Mangiarotti (Italy) 4–5

POOL C		
	V	Touches
1. C. Netter France	5	17-29
2. B. McCowage Australia	5	17-25
3. Raymond Paul Gt. Britain	and N. Ireland 4	22-31
4. G. Bergamini Italy	4	23-23
5. G. Delaunois Belgium	4	27-26
6. L. Somodi Hungary	2	24-20
7. S. Massini Argentine	1	26-19
8. B. Krieger <i>U.S.A.</i>	1	30-13

#### Barrage

G. Delaunois (Belgium) d. Raymond Paul (Gt. Britain and N. Ireland)	4-5
G. Bergamini (Italy) d. G. Delaunois (Belgium)	4-5
Raymond Paul (Gt. Britain and N. Ireland) d. G. Bergamini (Italy)	4–5

#### POOL D

		V	Touches
<ol> <li>M. Midler</li> </ol>	U.S.S.R.	6	19-31
2. C. d'Oriola	France	5	15-30
3. Rene Paul	Gt. Britain and N. Ireland	5	18-27
4. A. Verhalle	Belgium	5	19-30
<ol><li>M.Fülöp</li></ol>	Hungary	4	24-29
6. D. McKenzie	Australia	2	32 - 17
7. R. Asselin	Canada	0	30-13
8. E. Echeverry	Colombia	0	30-10

Matches stopped as result already obtained.

#### **SEMI-FINALS**

The first four in each Pool qualified for the Final.

#### POOL A

	I OOL A		
		V	Touches
1. C. Netter	France	5	15-31
2. A. Spallino	Italy	5	16–27
3. Raymond Paul	Gt. Britain and N. Ireland	5	19-31
4. M. Midler	U.S.S.R.	5	22-27
5. A. Verhalle	Belgium	3	20-21
6. I. Roudov	U.S.S.R.	2	28-14
7. A. Axelrod	U.S.A.	1	27 - 17
8. M. Sichel	Australia	0	35–13

Matches stopped as result already obtained.

#### POOL B

	I OOL B		
		V	Touches
<ol> <li>C. d'Oriola</li> </ol>	France	6	14-32
2. G. Bergamini	Italy	5	25-26
3. J. Gyuricza	Hungary	4	23-31
4. A. Jay	Gt. Britain and N. Ireland	4	24-31
5. G. Stratmann	Germany	4	27–28
6. B. McCowage	Australia	2	32-22
7. I. Ossipov	U.S.S.R.	1	28-13
8. Rene Paul	Gt. Britain and N. Ireland	1	29–19

#### Barrage

A. Jay (Gt. Britain and N. Ireland) d. G. Stratmann (Germany)

J. Gyuricza (Hungary) d. G. Stratmann (Germany)

2–5
4–5

Matches stopped as result already obtained,

# **FINAL**

	1111111		
		V	Touches
<ol> <li>C. d'Oriola</li> </ol>	France	6	17-33
2. G. Bergamini	Italy	5	26-33
3. A. Spallino	Italy	5	21-30
4. A. Jay	Gt. Britain and N. Ireland	4	26-29
<ol><li>J. Gyuricza</li></ol>	Hungary	3	23-23
6. C. Netter	France	3	25-21
7. M. Midler	U.S.S.R.	2	30-19
8. Raymond Paul	Gt. Britain and N. Ireland	0	35-15

# Barrage

G. Bergamini (Italy), d. A. Spallino (Italy) 4-5

# FINAL PLACINGS

France
Italy
Italy
Gt. Britain and N. Ireland
Hungary
France



In the first round of the epee teams, Lund (Australia) meets Delfino (Italy).

# EPEE-TEAMS

# 28th November

# Previous Olympic Winners

1908	France	1924	France	1936	Italy
1912	Belgium	1928	Italy	1948	France
1920	Italy	1932	France	1952	Italy

There were 69 entries from 12 nations; 55 participants from 11 nations.

# FIRST ROUND

 ${\it The first two in each Pool qualified for the Semi-final.}$ 

#### POOL A

			г	JOL A			
		I	taly (11 v.)	d. Australia (5 v.)			
Italy	V	D	Touches	Australia	V	D	Touches
G. Delfino	4	0	5-20	J. Wolfensohn	2	2	19-13
F. Bertinetti	3	1	9–20	I. Lund	1	3	16–15
A. Pellegrino	2	2	14–15	K. Hackshall	1	3	19–8
G. Anglesio	2	2	16–19	H. Van Dijk	1	3	20–8
	Gt. B	ritain	and N. Irel	and (9 v.) d. U.S.A. (7 v.)			
Gt. Britain and N. Ireland	V	D	Touches	U.S.A.	V	D	Touches
H. Hoskyns	3	1	14–17	S. Shurtz	2	2	14–17
M. Howard	3	1	17–19	R. Pew	2	2	16-17
A. Jay	2	2	14–14	R. Goldstein	2	2	16-13
Rene Paul	1	3	17–14	A. Cohen	1	3	18–15

Italy C. Pavesi F. Bertinetti A. Pellegrino G. Anglesio	Italy (8 V 3 2 2 1	v. 63 D 1 2 2 3	3 Touches) Touches 14–18 14–16 16–15 19–16	d. U.S.A. (8 v. 65 Touches)  U.S.A.  K. Hoitsma  R. Pew  S. Shurtz  A. Cohen	V 3 3 1	D 1 1 3 3	Touches 12-19 16-18 18-14 19-12
Gt. Britain and N. Ireland Rene Paul A. Jay H. Hoskyns M. Howard	V 3 2 2 2	D 0 1 1	Touches 7-15 8-12 9-12 11-11	and (9 v.) d. Australia (3 v.)  Australia  J. Wolfensohn  K. Hackshall  H. Van Dijk  I. Lund	V 0 0 1 2	D 3 3 2 1	Touches 15–9 15–6 12–10 8–10
	Ma	tch :		result already obtained.			
		Hun		OOL B ) d. Colombia (2 v.)			
Hungary B. Rerrich A. Nagy B. Berzsenyi J. Marosi	V 4 4 3 3	D 0 0 1	Touches 10–20 12–20 9–18 17–18	Colombia A. Yanguas E. Camargo E. Echeverry P. Uribe Henao	V 0 1 1 0	D 4 3 3 4	Touches 20–12 18–14 18–11 20–11
		U.S	S.S.R. (9 v	.) d. Sweden (7 v.)			
U.S.S.R. A. Tchernouchevitch V. Tchernikov L. Saitchouk R. Tsirekidze	V 3 3 2 1	D 1 1 2 3	Touches 15–19 16–19 16–18 15–14	Sweden BO. Rehbinder C. Forssell P. Carleson B. Ljungquist	V 2 2 2 1	D 2 2 2 3	Touches 17–16 17–17 17–17 19–12
			•	v.) d. Colombia (1 v.)			
U.S.S.R. I. Oudras L. Saitchouk V. Tchernikov A. Tchernouchevitch	V 4 4 4 3	D 0 0 0	Touches 8-20 11-20 12-20 15-18	<i>Colombia</i> A. Yanguas E. Camargo E. Echeverry P. Uribe Henao	V 1 0 0	D 3 4 4 4	Touches 18–15 20–14 20– 7 20–10
			-	d. Sweden (5 v.)		_	
Hungary B. Rerrich J.Sákovits B. Berzsenyi L. Balthazar	V 3 2 2 2 2 Ma	D 1 1 2 tch s	Touches 12–18 9–12 13–12 15–14 stopped as	Sweden P. Carleson C. Forssell J. Sandwall BO. Rehbinder result already obtained.	V 2 1 1	D 1 2 3 3	Touches 10–13 11–12 17–9 18–15
			PC	OOL C			
		_		d. Luxembourg (5 v.)		_	
Belgium F. Dehez R. Achten G. Delaunois M. Vanderauwera	V 3 3 3 2	D 1 1 2	Touches 14–18 16–17 16–19 11–18	Luxembourg  E. Gretsch J. Leischen E. Schmit R. Theisen	V 2 1 2 0	D 2 3 2 4	Touches 15–14 19–16 18–18 20–9
Franco	V	Fran D	ice (9 v.) d Touches	. Luxembourg (6 v.)  Luxembourg	V	D	Touches
France Y. Dreyfus R. Queyroux D. Dagallier C. Nigon	4 2 2 1	0 2 2 2	14–20 14–14 16–15 12– 7	E. Schmit E. Gretsch R. Theisen J. Leischen result already obtained.	3 1 1 1	1 2 3 3	12–19 14– 9 15–15 15–13
	The f	ärst tv	wo in each I	I <b>-FINALS</b> Pool qualifiedfor the Final. OOL			
			ngary (11 v	v.) d. Belgium (5 v.)			
Hungary J. Sákovits B. Berzsenyi L. Balthazar B. Rerrich	V 4 3 2 2	D 0 1 2 2	Touches 11–20 9–19 15–16 15–14	Belgium G. Delaunois M. Vanderauwera R. Achten F. Dehez	V 3 1 1 0	D 1 3 3 4	Touches 12–17 18–12 19–12 20–9

	Belgium	ı (8	v. 63 Touches	d. Italy 8 v. 67 Touches)				
Belgium G. Delaunois R. Achten F. Dehez J. Debeur	V 4 3 1 0	D 0 1 3 4	Touches 9-20 16-19 18-13 20-15	Italy C. Pavesi A. Pellegrino G. Delfino F. Bertinetti	V 3 2 2 1	D 1 2 2 3	Touches 16–15 13–18 19–15 19–15	
			Italy (9 v.) d.	Hungary (3 v.)				
Italy C. Pavesi E. Mangiarotti G. Delfino A. Pellegrino	V 3 3 2 1 M	D 0 0 1 2	Touches 3–15 9–15 10–13 10–10 stopped as re	Hungary B. Rerrich J. Sákovits L. Balthazár A. Nagy esult already obtained.	V 2 1 0 0	D 1 2 3 3	Touches 10–11 13–8 15–4 15–9	
			POO	OL B				
	Gt. Brit	tain	and N. Ireland	(10 v.) d. U.S.S.R. (6 v.)				
Gt. Britain and N. Ireland A. Jay M. Howard H. Hoskyns Rene Paul	V 4 2 2 2	D 0 2 2 2	Touches 10–20 16–17 17–18 18–15	U.S.S.R. A. Tchernouchevitch L. Saitchouk V. Vdovitchenko V. Tchernikov	V 2 2 1 1	D 2 2 3 3	Touches 15–17 17–13 19–15 19–16	
France (9 v. ) d. U.S.S.R. (7 v.)								
France A. Mouyal R. Queyroux D. Dagallier	V 3 2 2 2	D 1 2 2	Touches 15-17 14-15 14-15	U.S.S.R. A. Tchernouchevitch R. Tsirekidze I. Oudras	V 2 3 2	D 2 1 2	Touches 16–16 12–19 16–18	

The Italian team chair their captain after winning the epee teams event.



# **FINAL**

			Hungary (9	v.) d. France (7 v.)			
Hungary	V	D	Touches	France	V	D	Touches
<ul><li>B. Rerrich</li><li>J. Sákovits</li></ul>	3 3	1 1	12–16 14–19	A. Mouyal C. Nigon	3 2	$\frac{1}{2}$	14–19 15–16
L. Balthazár	2	2	18–16	Y. Dreyfus	2	$\frac{2}{2}$	16–12
B. Berzsenyi	1	3	18–14	R. Queyroux	$\bar{0}$	4	20–15
	Italy	(10	v.) d. Gt. Bi	ritain and N. Ireland (6 v.)			
Italy	V	D	Touches	Gt. Britain and N. Ireland	V	D	Touches
G. Delfino	3	1	12-17	Rene Paul	2	2	15-17
A. Pellegrino	3	1	15–18	H. Hoskyns	2	2	15–18
C. Pavesi	2 2	2 2	17–17 18–15	M. Howard A. Jay	1 1	3	18–10 19–17
E. Mangiarotti	2	_		ř	1	3	19–17
			•	d. France (1 v.)			
Italy	V	D	Touches	France	V	D	Touches
A. Pellegrino	4	0	12-20	D. Dagallier	1	3	18–16
E. Mangiarotti	4	0	12–20 13–20	Y. Dreyfus	0	4 4	20–15
C. Pavesi G. Delfino	4 3	0 1	13-20 12-18	C. Nigon A. Mouyal	0	4	20-9 20-9
G. Dennio	3	1	12-16	A. Mouyai	U	7	20-7
	Hunga	ry (10	0 v.) d. Gt.	Britain and N. Ireland (6 v.)			
Hungary	V	D	Touches	Gt. Britain and N. Ireland	V	D	Touches
J. Sákovits	3	1	10–17	A. Jay	2	2	15-15
B. Rerrich	3	1	14–18	Raymond Paul	2	2	17–15
B. Berzsenyi	3	1	16–17	H. Hoskyns	1	3	17–13
L. Balthazár	1	3	19–14	M. Howard	1	3	17–16
			Italy (9 v.) o	l. Hungary (3 v.)			
Italy	V	D	Touches	Hungary	V	D	Touches
A. Pellegrino	3	0	6–15	B. Rerrich	1	2	11–12
G. Delfino	3	0	7–15	J. Sákovits	1	2	13–12
E. Mangiarotti	2	1	11–13	B. Berzsenyi	1	2	14-8
C. Pavesi	1	2	14–10	J. Marosi	0	3	15–6
	N	1atch	stopped as	result already obtained.			
			· ·	Britain and N. Ireland (3 v.)			
France	V	D	Touches	Gt. Britain and N. Ireland	V	D	Touches
A. Mouyal	3	0	10–15	H. Hoskyns	2	1	10–13
R. Queyroux	2	1	8–14	M. Howard	1	2	13–12
C. Nigon	2 2	1	9–13	Rene Paul	0	3	15-7
D. Dagallier	2	1	9–11	A. Jay	0	3	15-4

Match stopped as result already obtained.

# FINAL PLACINGS

1. ITALY	3 v.
2. HUNGARY	2 v.
3. FRANCE	1 v.
4. Gt. Britain and N. Ireland	0 v.


# **EPEE-INDIVIDUAL**

#### 30th November

# Previous Olympic Winners

1896	M. Gravelotte	France	1924	C.	Delporte	Belgium
1900	R. Fonst	Cuba	1928	L.	Gaudin	France
1904	R. Fonst	Cuba	1932	G.	Cornaggia-Medici	Italy
1908	G. Alibert	France	1936	F.	Riccardi	Italy
1912	P. Anspach	Belgium	1948	L.	Cantone	Italy
1920	A. Massard	France	1952	E.	Mangiarotti	Italy

There were 44 entries from 19 nations; 40 participants from 17 nations.



Pew (U.S.A.), left, and Pavesi (Italy), during their epee bout. Pavesi won the Gold Medal and Pew was equal fourth.

# FIRST ROUND

 ${\it The first four in each Pool qualified for the Second Round.}$ 

The first jour in ca	en i cor quangrea jor me secona rio		
	POOL A		
		V	Touches
<ol> <li>A. Tchernouchevitch</li> </ol>	U.S.S.R.	5	13-25
2. S. Shurtz	U.S.A.	4	17-27
3. G. Delaunois	Belgium	4	22-28
4. E. Gretsch	Luxembourg	3	16-18
5. R. Asselin	Canada	2	26-16
6. V. Korhonen	Finland	1	20-17
7. A. Yanguas	Colombia	0	25-8
Matches s	topped as result already obtained	d.	
	POOL B		
		V	Touches
<ol> <li>BO. Rehbinder</li> </ol>	Sweden	6	16-32
2. G. Stratmann	Germany		19-31
3. I. Lund	Australia	5 5	20-28
4. J. Debeur	Belgium	4	23-31
5. R. Tsirekedze	U.S.S.R.	4	23–31
6. Soekarno	Indonesia	2	25-19
7. E. Camargo	Colombia	2	28–17
8. M. Sano	Japan	0	35-0
6. M. Sano	*	U	33-0
J. Debeur (Belgium)	Barrage d. R. Tsirekedze (U.S.S.R.)	4	<b>-</b> 5
	POOL C		
		V	Touches
1. R. Pew	U.S.A.	5	13–25
2. P. Carleson	Sweden	4	13-24
3. R. Achten	Belgium	4	21-28
4. R. Stone	Australia	3	25-16
5. E. Echeverry	Colombia	2	27 - 18
6. J. Leischen	Luxembourg	1	21-26
	oped as result already obtained.		
	POOL D		
		V	Touches
1. E. Schmit	Luxembourg		19–29
2. R. Wiik	Finland	5	21–26
3. C. Forssell	Sweden	4	23–24
4. K. Hoitsma	U.S.A.	3	21–23
5. I. Oudras	U.S.S.R.	2	22-23
6. L. Smith	Australia	5 5 4 3 2 2	25-19
7. L. Jiménez Peña	Mexico	0	30–17
7. E. Jillenez Tella	HEALO	U	30-17

# SECOND ROUND

The first four in each Pool qualified for the Semi-finals.

	1		
	POOL A		
<ol> <li>E. Mangiarotti</li> <li>R. Pew</li> <li>C. Forssell</li> <li>E. Gretsch</li> <li>B. Rerrich</li> <li>H. Hoskyns</li> <li>J. Debeur</li> </ol>	Italy U.S.A. Sweden Luxembourg Hungary Gt. Britain and N. Ireland Belgium	V 5 3 3 3 2 2	Touches 20–28 18–22 22–20 23–23 23–20 22–22 27–20
	Barrage		
<ol> <li>R. Pew</li> <li>C. Forssell</li> <li>E. Gretsch</li> <li>B. Rerrich</li> </ol>	U.S.A. Sweden Luxembourg Hungary	2 2 1 0	6–10 10–11 9– 7 15–12
	POOL B		
<ol> <li>P. Carleson</li> <li>R. Queyroux</li> <li>C. Pavesi</li> <li>L. Balthazár</li> <li>A. Tchernouchevitch</li> <li>K. Hoitsma</li> <li>R. Achten</li> </ol>	Sweden France Italy Hungary U.S.S.R. U.S.A. Belgium	V 5 5 3 3 2 2 1	Touches 15–25 19–27 24–22 25–22 23–22 28–22 29–23
	POOL C	* 7	
<ol> <li>A. Mouyal</li> <li>G. Delaunois</li> <li>G. Delfino</li> <li>E. Schmit</li> <li>G. Stratmann</li> <li>A. Jay</li> <li>R. Stone</li> </ol>	France Belgium Italy Luxembourg Germany Gt. Britain and N. Ireland Australia	V 5 4 4 3 2 1	Touches 21–26 15–21 17–22 24–24 25–25 27–20 28–20
Matches stop	ped as result already obtained.		
	POOL D	17	T
<ol> <li>BO. Rehbinder</li> <li>J. Sákovits</li> <li>S. Shurtz</li> <li>R. Wiik</li> <li>D. Dagallier</li> <li>I. Lund</li> <li>M. Howard</li> </ol>	Sweden Hungary U.S.A. Finland France Australia Gt. Britain and N. Ireland	V 4 4 4 3 2 1 1	Touches 13-23 18-23 21-20 15-20 25-22 28-21 28-19

# SEMI-FINALS

Matches stopped as result already obtained.

The first four in each Pool qualified for the Final.

	3 3	1 3	9		
		POOL A			
		TOOL A		V	Touches
1. R.	Queyroux	France		5	23-33
2. L.	Balthazár	Hungary		5 5	23-32
	Mangiarotti	Italy			25-28
	Delfino	Italy		4	27-31
	Delaunois	Belgium		4	24–30
	Forssell	Sweden		2 2	30-25
	Shurtz	U.S.A.		2	32–18
8. E.	Schmit	Luxembourg		1	35–24
		Barrage			
	G. Delfino (A	Italy) d. G. Delaunois	(Belgium)	2–5	
		POOL B			
				V	Touches
1. R.	Pew	U.S.A.		6 5	22 - 27
	Carleson	Sweden			26–28
	Pavesi	Italy		4	27–25
4. R.	Wiik	Finland		4	28-31

#### POOL B-continued.

	1 OOL D—commuea.		
		V	Touches
5. A. Mouyal	France	3	25-25
6. E. Gretsch	Luxembourg	3	26-20
<ol><li>BO. Rehbinder</li></ol>	Sweden	2	28-16
8. J. Sákovits	Hungary	0	30-15

Matches stopped as result already obtained.

# Barrage

C.	Pavesi (Ita	aly) d. E.	Gretsch	(Luxembo	urg)	2-5
R.	Wiik (Fini	land) d. E	E. Gretsch	(Luxemb	ourg)	4–5

Matches stopped as result already obtained.


# **FINAL**

<ol> <li>C. Pavesi</li> <li>G. Delfino</li> <li>E. Mangiarotti</li> <li>R. Pew</li> <li>L. Balthazár</li> <li>R. Queyroux</li> <li>P. Carleson</li> <li>R. Wiik</li> </ol>	Italy Italy Italy U.S.A. Hungary France Sweden Finland	V Touches 5 20-29 5 27-30 5 17-30 4 28-25 4 29-30 3 25-29 2 29-22 0 35-15	
Barrage 1		Barrage 2	
<ul> <li>C. Pavesi (<i>Italy</i>) d. G. Delfino (<i>Italy</i>)</li> <li>G. Delfino (<i>Italy</i>) d. E. Mangiarotti (<i>Italy</i>)</li> <li>E. Mangiarotti (<i>Italy</i>) d. C. Pavesi (<i>Italy</i>)</li> </ul>	2–5 2–5 4–5	C. Pavesi (Italy) d. E. Mangiarotti (Italy) C. Pavesi (Italy) d. G. Delfino (Italy) G. Delfino (Italy) d. E. Mangiarotti (Italy)	0-5 5-5 3-5

# FINAL PLACINGS

1. C. PAVESI	Italy
2. G. DELFINO	Italy
3. E. MANGIAROTTI	Italy
4. R. Pew	U.S.A.
4. L. Balthazár	Hungary
6. R. Queyroux	France

Silver Medallist, Delfino, left, and Carleson of Sweden.





Janos Kevey, coach of the Polish team, advising Zablocki and Pawlowski (nearest camera).

# **SABRE-TEAMS**

# 3rd December

1908	Hungary	1924	Italy	1936	Hungary
1912	Hungary	1928	Hungary	1948	Hungary
1920	Italy	1932	Hungary	1952	Hungary

There were 55 entries from 9 nations; 43 participants from 8 nations.

# FIRST ROUND

The first two in each Pool qualified for the Semi-finals.

POOL A

U.S.A. v. Colombia

The Colombian team did not appear.

# POOL B


Poland (12 v.) d. Gt. Britain and N. Ireland (4 v.)

Poland	V	D	Touches	Gt. Britain and N. Ireland	V	D	Touches
Z. Pawlas	4	0	10-20	O. Porebski	2	2	17–14
J. Pawlowski	3	1	12-18	H. Hoskyns	1	3	19–16
W. Zablocki	3	1	15-19	A. Cooperman	1	3	19–11
A. Piatkowski	2	2	15-18	A. Jay	0	4	20-11

Italy	(9 v 62 T	ouaha	o) d Ct	Britain and N. Ireland (8 v. 66 Touche	c)		
Raiy  R. Ferrari  D. Pace  M. Ravagnan  G. Comini	V 3 3 2 0	D 1 1 2 4	Touches 11–18 13–19 18–16 20–13	Gt. Britain and N. Ireland A. Cooperman O. Porebski Raymond Paul H. Hoskyns	V 3 2 2 1	D 1 2 2 3	Touches 15–17 17–15 17–14 17–16
				POOL C			
		U.S	S.S.R. (14	v.) d. Australia (2 v.)			
U.S.S.R. I. Rylskii D. Tychler L. Kouznetsov E. Tcherepovskii	V 4 4 3 3	D 0 0 1	Touches 9-20 9-20 12-18 13-19	Australia L. Fadgyas A. Martonffy E. Santo L. Kovács	V 2 0 0 0	D 2 4 4 4	Touches 17–15 20–12 20–6 20–10
		F	rance (9 v.	) d. Australia (1 v.)			
France J. Roulot C. Gamot J. Lefevre B. Morel	V 3 2 2 2	D 0 0 0	Touches 5-15 3-10 3-10 9-13	Australia S. Szöke A. Martonffy L. Kovács L. Fadgyas	V 1 0 0 0	D 2 2 2 3	Touches 13–9 10–1 10–4 15–6
	N	/Iatch	stopped a	s result already obtained.			
			SEM	II-FINALS			
			F	POOL A			
		Fı	rance (9 v.	) d. U.S.S.R. (7 v.)			
France J. Lefevre J. Roulot C. Gamot B. Morel	V 4 2 2 1	D 0 2 2 3	Touches 10–20 15–13 17–14 19–12	U.S.S.R. D. Tychler L. Kouznetsov E. Tcherepovskii I. Rylskii	V 2 2 2 1	D 2 2 2 3	Touches 13-17 14-16 15-14 17-14
		Ţ	J.S.S.R. (9	9 v.) d. Italy (7 v.)			
U.S.S.R. D. Tychler E. Tcherepovskii I. Rylskii L. Kouznetsov	V 3 2 2 2	D 1 2 2 2	Touches 11–16 13–14 15–16 16–14	Italy L. Narduzzi G. Daré R. Ferrari D. Pace	V 3 2 2 0	D 1 2 2 4	Touches 11-16 14-14 15-17 20-8
			France (8	v.) d. Italy (6 v.)			
France J. Lefevre J. Roulot C. Gamot B. Morel	V 3 3 2 0	D 1 1 1 3	Touches 14–19 15–19 11–12 15–6	Italy R. Ferrari M. Ravagnan G. Daré L. Narduzzi	V 3 2 1 0	D 0 2	Touches 9-15 15-17 17-16 15-7

Kovács, left, of Australia, and Tcherepovskii, of U.S.S.R., in the sabre teams event.

Match stopped as result already obtained. Italy conceded the match.




		p		OOL B ) d. U.S.A. (6 v.)			
Poland W. Zablocki M. Kuszewski J. Pawlowski Z. Pawlas	V 3 3 2 2	D 1 1 2 2 2	Touches 9–19 11–19 12–16 15–14	U.S.A. (6 V.) U.S.A. T. Nyilas G. Worth A. Cohen R. Dyer	V 3 2 1 0	D 1 2 3 4	Touches 13-16 16-11 19-11 20-9
		Н	ungary (9 v.	) d. U.S.A. (1 v.)			
Hungary A. Keresztes A. Gerevich R. Kárpáti J. Hámori	V 3 3 2 1	D 0 0 0	Touches 4–15 9–15 5–10 8– 9	U.S.A. A. Kwartler R. Dyer N. Armitage A. Cohen	V 1 0 0 0	D 2 2 2 2 3	Touches 14-12 10-4 10-4 15-6
			<b>F</b> ]	INAL			
		Po	oland (9 v.)	d. U.S.S.R. (7 v.)			
Poland W. Zablocki J. Pawlowski M. Kuszewski R. Zub	V 3 3 2 1	D 1 1 2 3	Touches 11–19 15–17 16–16 19–10	U.S.S.R. E. Tcherepovskii I. Rylskii L. Bogdanov L. Kouznetsov	V 2 3 1 1	D 2 1 3 3	Touches 14–13 13–16 16–15 19–17
		Н	ungary (12 v	v.) d. France (4 v.)			
Hungary A. Keresztes P. Kovács A. Gerevich D. Magai	V 4 4 2 2	D 0 0 2 2	Touches 4-20 9-20 13-15 14-15	France J. Lefevre J. Roulot B. Morel C. Gamot	V 2 1 1 0	D 2 3 4	Touches 15-13 16-11 19-10 20-6
		Hu	ngary (9 v.)	d. U.S.S.R. (7 v.)			
Hungary A. Keresztes R. Kárpáti J. Hámori P. Kovács	V 3 3 2 1	D 1 1 2 3	Touches 13–19 14–18 18–15 19–14	U.S.S.R. L. Kouznetsov I. Rylskii E. Tcherepovskii D. Tychler	V 3 2 1 1	D 1 2 3 3	Touches 15–19 14–14 18–17 19–14
		F	Poland (10 v.	) d. France (6 v.)			
Poland Z. Pawlas W. Zablocki J. Pawlowski M. Kuszewski	V 3 3 2 2	D 1 1 2 2	Touches 12–16 13–19 16–17 17–15	France J. Lefevre B. Morel C. Gamot J. Roulot	V 2 2 1 1	D 2 2 3 3	Touches 16–15 18–17 16–15 17–11
		Н	lungary (9 v.	) d. Poland (4 v.)			
Hungary P. Kovács R. Kárpáti A. Gerevich A. Keresztes	V 3 2 2 2	D 1 1 1	Touches 13–17 7–12 11–13 13–14	Poland W. Zablocki J. Pawlowski M. Kuszewski Z. Pawlas	V 2 1 1 0	D 1 2 3 3	Touches 11–11 13–12 17–15 15–6
	Γ		**	result already obtained.			
U.S.S.R. E. Tcherepovskii I. Rylskii L. Kouznetsov D. Tychler	V 3 2 2 1	D 1 1 2 3	S.S.R. (8 v Touches 15–19 8–12 14–16 16–13	f.) d. France (7 v.)  France  J. Roulot  J. Lefevre  C. Gamot  B. Morel	V 3 2 2 0	D 1 1 2 4	Touches 12-17 11-14 17-15 20-7

Match stopped as result already obtained.

# FINAL PLACINGS

1.	HUNGARY	3 v.
2.	POLAND	2 v.
3.	U.S.S.R.	1 v.
4	France	0  w



Kárpáti and Pawlowski, sabre Gold and Silver Medallists.

# SABRE—INDIVIDUAL

# 5th December

# Previous Olympic Winners

1896	G. Georgiades	Greece	1924 A. Posta	Hungary
1900	G. de la Falaise	France	1928 E. Tersztyánszky	Hungary
1904	M. Diaz	Cuba	1932 G. Piller	Hungary
1908	J. Fuchs	Hungary	1936 E. Kabos	Hungary
1912	J. Fuchs	Hungary	1948 A. Gerevich	Hungary
1920	N. Nadi	Italy	1952 P. Kovács	Hungary

There were 36 entries from 17 nations; 35 participants from 17 nations

# FIRST ROUND

 ${\it The first four in each Pool qualified for the Second Round.}$ 

# POOL A

		V	Touches
<ol> <li>L. Narduzzi</li> </ol>	Italy	5	8-25
2. T. Goliardi	Uruguay	3	10-19
3. G. Worth	U.S.A.	3	10-16
4. B. Ramos Ramos	Mexico	1	23 - 9
5. M. Sano	Japan	1	22 - 10
6. S. Szöke	Australia	1	24 - 18

D. D D (1)	Barrage		1 5
B. Ramos Ramos (1	Mexico) d. M. Sano (Japan) Mexico) d. S. Szöke (Australia) S. Szöke (Australia)		1–5 1–5 2–5
	POOL B		
1. R. Ferrari	Italy	V 3	Touches 10–18
<ol> <li>O. Porebski</li> <li>A. Kwartler</li> </ol>	Gt. Britain and N. Ireland U.S.A.	3 2	6–15 13–12
4. G. McKenzie 5. A. Yanguas	Australia Colombia	1 0	17–12 20–8
	copped as result already obtained.	U	20-8
Tracenes se	POOL C		
1. G. Daré	Italy	V 5	Touches 8–25
2. H. Hoskyns	Gt. Britain and N. Ireland	3	17–18
<ol> <li>L. Fadgyas</li> <li>M. Vanderauwera</li> </ol>	Australia Belgium	3 2 2	21–18 18–20
<ol> <li>R. Asselin</li> <li>J. del C. Gómez</li> </ol>	Canada Colombia	2	18–16 25–10
o. J. der C. Gomez	Barrage	Ü	23 10
M. Vanderauwera (	Belgium) d. R. Asselin (Canada)		3–5
	POOL D	17	Т
1. T. Nyilas	U.S.A.	V 5	Touches 13–25
<ol> <li>G. Stratmann</li> <li>E. Echeverry</li> </ol>	Germany Colombia	3	17–22 21–21
<ul><li>4. A. Cooperman</li><li>5. R. Theisen</li></ul>	Gt. Britain and N. Ireland	2 2	19–21 20–19
6. Soekarno	Luxembourg Indonesia	0	20–19 25–7
A Coopermon (Ct Buitain an	Barrage	l	a) 1.5
A. Cooperman (Gr. Britain an	d N. Ireland) d. R. Theisen (Luxe	проиг	g) 1–5
SI	ECOND ROUND		
	ECOND ROUND each Pool qualifiedfor the Semi-fi	nals.	
The first four in	each Pool qualifiedfor the Semi-fi POOL A		Touches 14–25
The first four in  1. R. Ferrari 2. P. Kovács	each Pool qualifiedfor the Semi-fi POOL A Italy Hungary	V 5 4	14–25 10–23
The first four in  1. R. Ferrari 2. P. Kovács 3. J. Lefevre 4. A. Kwartler	each Pool qualifiedfor the Semi-fi POOL A  Italy Hungary France U.S.A.	V 5 4 3 3	14–25 10–23 13–19 17–18
The first four in  1. R. Ferrari 2. P. Kovács 3. J. Lefevre 4. A. Kwartler 5. I. Rylskii	each Pool qualifiedfor the Semi-fi POOL A  Italy Hungary France U.S.A. U.S.S.R.	V 5 4 3 3 2	14–25 10–23 13–19 17–18 26–18
The first four in  1. R. Ferrari 2. P. Kovács 3. J. Lefevre 4. A. Kwartler	each Pool qualifiedfor the Semi-fi POOL A  Italy Hungary France U.S.A.	V 5 4 3 3	14–25 10–23 13–19 17–18
1. R. Ferrari 2. P. Kovács 3. J. Lefevre 4. A. Kwartler 5. I. Rylskii 6. T. Goliardi 7. B. Ramos Ramos	each Pool qualifiedfor the Semi-fi POOL A  Italy Hungary France U.S.A. U.S.S.R. Uruguay	V 5 4 3 3 2	14–25 10–23 13–19 17–18 26–18 23–14
1. R. Ferrari 2. P. Kovács 3. J. Lefevre 4. A. Kwartler 5. I. Rylskii 6. T. Goliardi 7. B. Ramos Ramos	each Pool qualifiedfor the Semi-fi POOL A  Italy Hungary France U.S.A. U.S.S.R. Uruguay Mexico	V 5 4 3 3 2 1 0	14-25 10-23 13-19 17-18 26-18 23-14 25-12
1. R. Ferrari 2. P. Kovács 3. J. Lefevre 4. A. Kwartler 5. I. Rylskii 6. T. Goliardi 7. B. Ramos Ramos Matches st  1. A. Gerevich	each Pool qualifiedfor the Semi-fi  POOL A  Italy Hungary France U.S.A. U.S.S.R. Uruguay Mexico copped as result already obtained. POOL B  Hungary	V 5 4 3 3 2 1 0 V 5	14-25 10-23 13-19 17-18 26-18 23-14 25-12 Touches 17-29
1. R. Ferrari 2. P. Kovács 3. J. Lefevre 4. A. Kwartler 5. I. Rylskii 6. T. Goliardi 7. B. Ramos Ramos Matches st  1. A. Gerevich 2. L. Narduzzi 3. E. Tcherepovskii	each Pool qualifiedfor the Semi-fi  POOL A  Italy Hungary France U.S.A. U.S.S.R. Uruguay Mexico copped as result already obtained. POOL B	V 5 4 3 3 2 1 0 V 5 4 3	14-25 10-23 13-19 17-18 26-18 23-14 25-12
1. R. Ferrari 2. P. Kovács 3. J. Lefevre 4. A. Kwartler 5. I. Rylskii 6. T. Goliardi 7. B. Ramos Ramos Matches st  1. A. Gerevich 2. L. Narduzzi 3. E. Tcherepovskii 4. M. Vanderauwera	each Pool qualifiedfor the Semi-fi  POOL A  Italy Hungary France U.S.A. U.S.S.R. Uruguay Mexico copped as result already obtained. POOL B  Hungary Italy U.S.S.R. Belgium	V 5 4 3 3 2 1 0 V 5 4 3 3 3	14-25 10-23 13-19 17-18 26-18 23-14 25-12 Touches 17-29 21-28 20-25 22-23
1. R. Ferrari 2. P. Kovács 3. J. Lefevre 4. A. Kwartler 5. I. Rylskii 6. T. Goliardi 7. B. Ramos Ramos  Matches st  1. A. Gerevich 2. L. Narduzzi 3. E. Tcherepovskii 4. M. Vanderauwera 5. O. Porebski 6. M. Kuszewski	each Pool qualifiedfor the Semi-fi  POOL A  Italy Hungary France U.S.A. U.S.S.R. Uruguay Mexico copped as result already obtained. POOL B  Hungary Italy U.S.S.R. Belgium Gt. Britain and N. Ireland Poland	V 5 4 3 3 2 1 0 V 5 4 3 3 3 2 2	14-25 10-23 13-19 17-18 26-18 23-14 25-12 Touches 17-29 21-28 20-25 22-23 23-20 24-19
1. R. Ferrari 2. P. Kovács 3. J. Lefevre 4. A. Kwartler 5. I. Rylskii 6. T. Goliardi 7. B. Ramos Ramos Matches st  1. A. Gerevich 2. L. Narduzzi 3. E. Tcherepovskii 4. M. Vanderauwera 5. O. Porebski	each Pool qualifiedfor the Semi-fi  POOL A  Italy Hungary France U.S.A. U.S.S.R. Uruguay Mexico copped as result already obtained. POOL B  Hungary Italy U.S.S.R. Belgium Gt. Britain and N. Ireland Poland Colombia	V 5 4 3 3 2 1 0 V 5 4 3 3 3 3	14-25 10-23 13-19 17-18 26-18 23-14 25-12 Touches 17-29 21-28 20-25 22-23 23-20
1. R. Ferrari 2. P. Kovács 3. J. Lefevre 4. A. Kwartler 5. I. Rylskii 6. T. Goliardi 7. B. Ramos Ramos  Matches st  1. A. Gerevich 2. L. Narduzzi 3. E. Tcherepovskii 4. M. Vanderauwera 5. O. Porebski 6. M. Kuszewski 7. E. Echeverry	each Pool qualifiedfor the Semi-fi  POOL A  Italy Hungary France U.S.A. U.S.S.R. Uruguay Mexico copped as result already obtained. POOL B  Hungary Italy U.S.S.R. Belgium Gt. Britain and N. Ireland Poland Colombia Barrage	V 5 4 3 3 3 2 1 0 V 5 4 3 3 3 3 2 1	14-25 10-23 13-19 17-18 26-18 23-14 25-12 Touches 17-29 21-28 20-25 22-23 23-20 24-19 29-10
1. R. Ferrari 2. P. Kovács 3. J. Lefevre 4. A. Kwartler 5. I. Rylskii 6. T. Goliardi 7. B. Ramos Ramos Matches st  1. A. Gerevich 2. L. Narduzzi 3. E. Tcherepovskii 4. M. Vanderauwera 5. O. Porebski 6. M. Kuszewski 7. E. Echeverry  O. Porebski (Gt. Britain and M. Vanderauwera (Belgium) d	each Pool qualifiedfor the Semi-fi  POOL A  Italy Hungary France U.S.A. U.S.S.R. Uruguay Mexico copped as result already obtained. POOL B  Hungary Italy U.S.S.R. Belgium Gt. Britain and N. Ireland Poland Colombia Barrage I. Ireland) d. M. Vanderauwera (B	V 5 4 3 3 2 1 0 0 V 5 4 4 3 3 3 2 2 1 elgium	14-25 10-23 13-19 17-18 26-18 23-14 25-12 Touches 17-29 21-28 20-25 22-23 23-20 24-19 29-10
1. R. Ferrari 2. P. Kovács 3. J. Lefevre 4. A. Kwartler 5. I. Rylskii 6. T. Goliardi 7. B. Ramos Ramos Matches st  1. A. Gerevich 2. L. Narduzzi 3. E. Tcherepovskii 4. M. Vanderauwera 5. O. Porebski 6. M. Kuszewski 7. E. Echeverry  O. Porebski (Gt. Britain and M. Vanderauwera (Belgium) d	each Pool qualifiedfor the Semi-fi  POOL A  Italy Hungary France U.S.A. U.S.S.R. Uruguay Mexico  copped as result already obtained.  POOL B  Hungary Italy U.S.S.R. Belgium Gt. Britain and N. Ireland Poland Colombia Barrage  J. Ireland) d. M. Vanderauwera (B. I. Ireland) d. M. Vanderauwera (B. III II	V 5 4 3 3 2 1 0 0 V 5 4 4 3 3 3 2 2 1 elgium	14-25 10-23 13-19 17-18 26-18 23-14 25-12 Touches 17-29 21-28 20-25 22-23 23-20 24-19 29-10
1. R. Ferrari 2. P. Kovács 3. J. Lefevre 4. A. Kwartler 5. I. Rylskii 6. T. Goliardi 7. B. Ramos Ramos Matches st  1. A. Gerevich 2. L. Narduzzi 3. E. Tcherepovskii 4. M. Vanderauwera 5. O. Porebski 6. M. Kuszewski 7. E. Echeverry  O. Porebski (Gt. Britain and M. Vanderauwera (Belgium) d E. Tcherepovskii (U.S.S.R.) d	each Pool qualifiedfor the Semi-fi  POOL A  Italy Hungary France U.S.A. U.S.S.R. Uruguay Mexico  copped as result already obtained.  POOL B  Hungary Italy U.S.S.R. Belgium Gt. Britain and N. Ireland Poland Colombia Barrage J. Ireland) d. M. Vanderauwera (B. I. Tcherepovskii (U.S.S.R.) O. Porebski (Gt. Britain and N. IPOOL C	V 5 4 3 3 2 1 0 0 V 5 4 3 3 3 2 2 1 l l l l l l l l l l l l l l l l l	14-25 10-23 13-19 17-18 26-18 23-14 25-12 Touches 17-29 21-28 20-25 22-23 23-20 24-19 29-10 m) 2-5 I-5 d) 0-5
1. R. Ferrari 2. P. Kovács 3. J. Lefevre 4. A. Kwartler 5. I. Rylskii 6. T. Goliardi 7. B. Ramos Ramos Matches st  1. A. Gerevich 2. L. Narduzzi 3. E. Tcherepovskii 4. M. Vanderauwera 5. O. Porebski 6. M. Kuszewski 7. E. Echeverry  O. Porebski (Gt. Britain and M. Vanderauwera (Belgium) d E. Tcherepovskii (U.S.S.R.) d  1. R. Kárpáti 2. J. Roulot	each Pool qualifiedfor the Semi-fi  POOL A  Italy Hungary France U.S.A. U.S.S.R. Uruguay Mexico copped as result already obtained. POOL B  Hungary Italy U.S.S.R. Belgium Gt. Britain and N. Ireland Poland Colombia Barrage I. Ireland) d. M. Vanderauwera (B. E. Tcherepovskii (U.S.S.R.) O. Porebski (Gt. Britain and N. A. POOL C Hungary France	V 5 4 3 3 2 1 0 0 V 5 5 4 3 3 3 2 2 1 1 0 elgiun V 5 4 4 5 4 4 5 4 5 4	14-25 10-23 13-19 17-18 26-18 23-14 25-12 Touches 17-29 21-28 20-25 22-23 23-20 24-19 29-10 (n) 2-5 (l) 0-5 Touches 8-25 14-24
1. R. Ferrari 2. P. Kovács 3. J. Lefevre 4. A. Kwartler 5. I. Rylskii 6. T. Goliardi 7. B. Ramos Ramos Matches st  1. A. Gerevich 2. L. Narduzzi 3. E. Tcherepovskii 4. M. Vanderauwera 5. O. Porebski 6. M. Kuszewski 7. E. Echeverry  O. Porebski (Gt. Britain and N. M. Vanderauwera (Belgium) d E. Tcherepovskii (U.S.S.R.) d  1. R. Kárpáti	each Pool qualifiedfor the Semi-fi  POOL A  Italy Hungary France U.S.A. U.S.S.R. Uruguay Mexico  copped as result already obtained.  POOL B  Hungary Italy U.S.S.R. Belgium Gt. Britain and N. Ireland Poland Colombia Barrage J. Ireland) d. M. Vanderauwera (B. E. Tcherepovskii (U.S.S.R.) E. Tcherepovskii (U.S.S.R.) O. Porebski (Gt. Britain and N. A. POOL C Hungary	V 5 4 3 3 2 1 0 V 5 4 4 3 3 3 2 1 telgiur Arelana	14-25 10-23 13-19 17-18 26-18 23-14 25-12 Touches 17-29 21-28 20-25 22-23 23-20 24-19 29-10 n) 2-5 t) 0-5
1. R. Ferrari 2. P. Kovács 3. J. Lefevre 4. A. Kwartler 5. I. Rylskii 6. T. Goliardi 7. B. Ramos Ramos Matches st  1. A. Gerevich 2. L. Narduzzi 3. E. Tcherepovskii 4. M. Vanderauwera 5. O. Porebski 6. M. Kuszewski 7. E. Echeverry  O. Porebski (Gt. Britain and N. M. Vanderauwera (Belgium) d E. Tcherepovskii (U.S.S.R.) d.  1. R. Kárpáti 2. J. Roulot 3. W. Zablocki 4. G. Stratmann 5. T. Nyilas	each Pool qualifiedfor the Semi-fi  POOL A  Italy Hungary France U.S.A. U.S.S.R. Uruguay Mexico  Topped as result already obtained.  POOL B  Hungary Italy U.S.S.R. Belgium Gt. Britain and N. Ireland Poland Colombia Barrage J. Ireland) d. M. Vanderauwera (B. E. Tcherepovskii (U.S.S.R.) O. Porebski (Gt. Britain and N. A. POOL C  Hungary France Poland Germany U.S.A.	V 5 4 3 3 2 1 0 0 V 5 4 4 3 3 2 1 1 0 elgium	14-25 10-23 13-19 17-18 26-18 23-14 25-12 Touches 17-29 21-28 20-25 22-23 23-20 24-19 29-10 m) 2-5 1-5 d) 0-5
1. R. Ferrari 2. P. Kovács 3. J. Lefevre 4. A. Kwartler 5. I. Rylskii 6. T. Goliardi 7. B. Ramos Ramos Matches st  1. A. Gerevich 2. L. Narduzzi 3. E. Tcherepovskii 4. M. Vanderauwera 5. O. Porebski 6. M. Kuszewski 7. E. Echeverry  O. Porebski (Gt. Britain and N. M. Vanderauwera (Belgium) d E. Tcherepovskii (U.S.S.R.) d  1. R. Kárpáti 2. J. Roulot 3. W. Zablocki 4. G. Stratmann	each Pool qualifiedfor the Semi-fi  POOL A  Italy Hungary France U.S.A. U.S.S.R. Uruguay Mexico  Topped as result already obtained. POOL B  Hungary Italy U.S.S.R. Belgium Gt. Britain and N. Ireland Poland Colombia Barrage J. Ireland) d. M. Vanderauwera (B. E. Tcherepovskii (U.S.S.R.) O. Porebski (Gt. Britain and N. A. POOL C  Hungary France Poland Germany	V 5 4 3 3 2 1 0 0 V 5 4 4 3 3 3 2 2 1 V 5 4 4 4 4 4 3 3	14-25 10-23 13-19 17-18 26-18 23-14 25-12 Touches 17-29 21-28 20-25 22-23 23-20 24-19 29-10 m) 2-5 1-5 d) 0-5

Matches stopped as result already obtained.

#### POOL D

		V	Touches
<ol> <li>J. Pawlowski</li> </ol>	Poland	5	9-25
2. G. Daré	Italy	4	16-23
3. G. Worth	U.Š.A.	3	21-21
4. L. Kouznetsov	U.S.S.R.	3	22-23
5. A. Cooperman	Gt. Britain and N. Ireland	3	24-26
6. C. Gamot	France	2	23-21
7. L. Fadgyas	Australia	0	30-6

#### Barrage

G. Worth (U.S.A.) d. A. Cooperman (Gt. Britain and N. Ireland) .. 1–5 L. Kouznetsov (U.S.S.R.) d. G. Worth (U.S.A.) 4–5

#### **SEMI-FINALS**

The first four in each Pool qualified for the Final.

		V	Touches
1. R. Kárpáti	Hungary	7	22-35
2. J. Pawlowski	Poland	5	25-32
3. J. Lefevre	France	4	24-28
4. L. Narduzzi	Italy	4	27 - 31
<ol><li>E. Tcherepovskii</li></ol>	U.Š.S.R.	3	30-27
6. G. Stratmann	Germany	3	31-26
7. A. Kwartler	U.S.A.	$\frac{3}{2}$	31-24
8. G. Daré	Italy	0	35–22
	POOL B		
		V	Touches
<ol> <li>P. Kovács</li> </ol>	Hungary	6	13-30
2. A. Gerevich	Hungary	5	25-30
3. L. Kouznetsov	U.S.S.Ř.	4	23-30
4. W. Zablocki	Poland	4	27-28
<ol><li>R. Ferrari</li></ol>	Italy	3	29-28
6. J. Roulot	France	2	30-19
7. G. Worth	U.S.A.	2	32-22
8. M. Vanderauwera	Belgium	1	32–19

Matches stopped as result already obtained.

# **FINAL**

		V	Touches
<ol> <li>R. Kárpáti</li> </ol>	Hungary	6	19–32
2. J. Pawlowski	Poland	5	22-30
3. L. Kouznetsov	U.S.S.R.	4	24-29
4. J. Lefevre	France	4	25-27
5. A. Gerevich	Hungary	3	31-40
<ol><li>W. Zablocki</li></ol>	Poland	2	29-17
7. P. Kovács	Hungary	2	30-25
8. L. Narduzzi	Italy	2	31-21

#### Barrage

L. Kouznetsov (U.S.S.R.) d. J. Lefevre (France) 2-5

# FINAL PLACINGS

1. R. KARPATI	Hungary
2. J. PAWLOWSKI	Poland
3. L. KOUZNETSOV	U.S.S.R.
<ol><li>J. Lefevre</li></ol>	France
5. A. Gerevich	Hungary
W. Zablocki	Poland
6. P. Kovács	Hungary
L. Narduzzi	Italy



The three sabre Medallists. From left—Pawlowski, Kárpáti, and Kouznetsov.

# FOIL-INDIVIDUAL (WOMEN)

#### 29th November

Pre	vious Olympic	Winners
1924	E. Osiier	Denmark
1928	H. Mayer	Germany
1932	E. Müller-Preis	Austria
1936	I. Elek	Hungary
1948	I. Elek	Hungary
1952	I. Camber	Italy

There were 23 entries from 11 nations; 23 participants from 11 nations.

# FIRST ROUND

The first four in each Pool qualified for the Semi-finals.

# POOL A V Touches 1. M. Mitchell 2. E. Efimova 3. L. Dömölki 4. K. Delbarre 5. V. Cesari 6. M. Glen Haig 7. D. O'Brien POOL A V Touches 15-21 4 10-21 4 10-21 3 14-17 3 14-19 3 17-17 6 M. Glen Haig 6 Gt. Britain and N. Ireland 7 2 21-12 7 D. O'Brien Australia O 24-8

#### Barrage

K. Delbarre (France) d. V. Cesari (Italy) 2-4

		_		
P	റ	O.	T .	R

		V	Touches
1. JL. Romary	U.S.A.	5	17-23
2. E. Müller-Preis	Austria	5	19-22
3. B. Colombetti	Italy	4	19–25
4. M. del P. Roldan Tapia	Mexico	4	23-22
5. E. Orb	Rumania	3	18-18
6. N. Chitikova	U.S.S.R.	3 3 3	22 - 21
7. R. Veronnet	France	3	23-22
8. L. Joseph	Australia	1	29-18
	POOL C		
	TOOL C	V	Touches
1. G. Sheen	Gt. Britain and N. Ireland	V 6	Touches 10-27
1. G. Sheen 2. O. Orban		6 5	
	Gt. Britain and N. Ireland	6	10–27
2. O. Orban	Gt. Britain and N. Ireland Rumania	6 5	10–27 17–21
<ul><li>2. O. Orban</li><li>3. R. Garilhe</li></ul>	Gt. Britain and N. Ireland Rumania France	6 5 5	10–27 17–21 19–24
<ol> <li>O. Orban</li> <li>R. Garilhe</li> <li>K. Lachmann</li> </ol>	Gt. Britain and N. Ireland Rumania France Denmark	6 5 5 4	10–27 17–21 19–24 20–21
<ol> <li>O. Orban</li> <li>R. Garilhe</li> <li>K. Lachmann</li> <li>V. Rastvorova</li> </ol>	Gt. Britain and N. Ireland Rumania France Denmark U.S.S.R.	6 5 5 4 3	10–27 17–21 19–24 20–21 21–22
<ol> <li>O. Orban</li> <li>R. Garilhe</li> <li>K. Lachmann</li> <li>V. Rastvorova</li> <li>J. Goodrich</li> </ol>	Gt. Britain and N. Ireland Rumania France Denmark U.S.S.R. U.S.A.	6 5 5 4 3	10–27 17–21 19–24 20–21 21–22 24–17

Matches stopped as result already obtained.

#### **SEMIFINALS**

The first four in each Pool qualified for the Final.

# POOL A

		V	Touches
<ol> <li>B. Colombetti</li> </ol>	Italy	4	2-16
2. K. Lachmann	Denmark	4	6–16
3. R. Garilhe	France	3	14-17
4. E. Müller-Preis	Austria	2	12-14
5. E. Efimova	U.S.S.R.	1	17– 9
6. M. Mitchell	U.S.A.	0	20-2

Matches stopped as result already obtained.

# POOL B


		v	Touches
1. K. Delbarre	France	4	11-18
2. JL. Romary	U.S.A.	3	13-15
3. O. Orban	Rumania	3	14-15
4. G. Sheen	Gt. Britain and N. Ireland	2	13-13
5. L. Dömölki	Hungary	2	14-15
6. M. del P. Roldan Tapia	Mexico	1	19–8

# Barrage

G. Sheen (Gt. Britain and N. Ireland) d. L. Dömölki (Hungary) ..2-4

Kate Delbarre (France), left, competing against Olga Orban (Rumania) in the ladies foil. Orban won the Silver Medal.





Gold Medallist, Gillian Sheen, competes agianst Renee Garilhe (right), winner of the Bronze Medal.

# **FINAL**

		V	Touches
1. G. Sheen	Gt. Britain and N. Ireland	6	20–26
2. O. Orban	Rumania	6	17-27
3. R. Garilhe	France	5	14-26
4. JL. Romary	U.S.A.	4	23-21
<ol><li>K. Delbarre</li></ol>	France	3	25-20
6. K. Lachmann	Denmark	2	20-17
7. E. Müller-Preis	Austria	1	25-20
8. B. Colombetti	Italy	1	27 - 14

# Barrage

G. Sheen (Gt. Britain and N. Ireland) d. O. Orban (Rumania) 2-4

#### FINAL **PLACINGS**

1. G. SHEEN
2. O. ORBAN
3. R. GARILHE
4. J. L. Romary
5. K. Delbarre
6. K. Lachmann

Gt. Britain and N. Ireland Rumania France U.S.A. France Denmark



# FEDERATION INTERNATIONALE DE FOOTBALL ASSOCIATION

President: Arthur Drewry (Gt. Britain and N. Ireland)
General Secretary: Kurt Gassmann (Switzerland)

#### TECHNICAL COMMITTEE

James McGuire (U.S.A.) Kurt Gassmann (Switzerland) Sir Stanley Rous, C.B.E. (Great Britain)

#### JURY OF APPEAL

President: Dr. M. Andrejevic (Yugoslavia)

S. A. Storey (Australia)

L. Kingston (Gt. Britain and

N. Ireland)

H. Huber (Germany) K. Zeauddin (India)

# AUSTRALIAN SOCCER FOOTBALL ASSOCIATION

Chairman: S. A. Storey Secretary: F. R. Druery

#### TECHNICAL ADVISER

W. R. Thomas

#### ARENA MANAGER

A. Kerr

#### ASSISTANT ARENA MANAGER

N. Rothfield

#### **REFEREES**

E. Hecht (Australia)
R. H. Mann (Gt. Britain and N. Ireland)
R. Urwin (Australia)
W. S. Malcolm (Australia)
R. Latychev (U.S.S.R.)
R. Karney (Australia)
R. Lund (New Zealand)
C. H. Wensveen (Indonesia)
M. Swain (New Zealand)

#### **FOOTBALL**

One of the sporting spectacles of world-class standard, rarely seen in Australia and brought to Melbourne for the Olympic Games, was the association football (soccer) tournament.

A great deal of soccer is played in Australia, but the standard of play is generally below that of the top clubs and national teams of Britain, Europe, Asia, and South America, in all of which it is the major spectator sport.

Hence the opportunity to enjoy a feast of first-class soccer provided by the Games was welcomed by thousands of Australians, old and new. They were not disappointed. Despite the fact that there were several important withdrawals from the tournament, most of the eleven countries which participated put on some very satisfying displays of the game which is justifiably known as "the chess of the football arena".

The withdrawal from the Games of the People's Republic of China, Egypt, Turkey, and the late scratching of the teams from Viet-Nam and Hungary—particularly the latter, gold medallist at Helsinki and a favourite for Melbourne—were disappointing.

Being left with only eleven teams for the "round of sixteen" created a problem for the three appointed officers of the Federation Internationale de Football Association who were in Melbourne to supervise the football tournament on behalf of the Olympic Organizing Committee—Mr. James McGuire of U.S.A., Sir Stanley Rous of Great Britain and Mr. Kurt Gassmann of Switzerland (secretary). They were confronted with the original first-round draw reduced thus:—

Germany v. U.S.S.R.

Thailand v. Great Britain and Northern Ireland

Australia v. Japan

U.S.A. v. Yugoslavia

Bulgaria v. (withdrawal)

Indonesia v. (withdrawal)

ionesia v. (withurawai)

India v. (withdrawal)


(withdrawal) v. (withdrawal)

It was decided that the first three games drawn above would be played as first-round matches, thus eliminating three teams and reducing the eleven entrants to a "round of eight", or quarter-finals.

The U.S.A. v. Yugoslavia tie would be transferred automatically to the quarter-finals, and the remainder of the round would comprise the three survivors of the first round, drawn against the three teams who entered the quarter-finals by default.

The football tournament was allotted two first-class venues—the new Olympic Park soccer arena for the preliminary rounds, and the main Stadium for the semi-finals and finals.

The final for the Gold and Silver Medals was designated as the terminal event of the Games, and was played on Closing Day before more than 100,000 spectators.



Russian goalkeeper, Iachine, flies for the ball against a Bulgarian attack.

The eventual Gold Medal winners, U.S.S.R., richly deserved success. On its way to victory, it had to overcome Germany's ruggedness, Indonesia's obstinacy, Bulgaria's brilliance and Yugoslavia's determination—and it proved equal to every obstacle.

In the first match, Germany used an interesting nine-man defence pattern. This formula placed a wall of eight players in front of the goalkeeper, making penetration by opponents extremely difficult. The remaining two players, forwards, were loosely placed on the half-way line.

The plan was intended to draw the majority of Russian players into the German goal area, then to obtain possession of the ball and deliver it as often as possible to the two loose forwards in the hope of scoring from breakaways.

The plan failed against the Russians, however, whose seven-man attack succeeded in breaking through to score twice, and whose three backs, left on the half-way line to mark the two loose German forwards, managed, with a single exception, to foil every attempt at a breakaway. It became obvious that these tactics could succeed only when the loose forwards possessed a combination of superb skill, anticipation, speed, and evasive technique.

This was further proved when U.S.S.R. met Indonesia in their quarter-final. Indonesia adopted the German plan, using eight players in defence, with three forwards on the half-way line. Again the three Russian backs mastered every attempt by the loose forwards to gain possession and break away for goal.

In this match, however, the Indonesian defence proved impenetrable to the Russians' uninspired frontal attack, and the tie ended in a 0–0 draw after extra time. When it was replayed two days later, the Indonesians retained their plan, but this time the Russians, whilst continuing their mastery over the three loose forwards, altered their own attack. Instead of trying to batter their way straight through the Indonesian defence wall, they found their way around it and over it, winning 4–0.

U.S.S.R. was then drawn against Bulgaria in a semi-final. Co-favourite with them for the Gold Medals, Bulgaria was considered by many good judges to be the superior team. The brilliant speed and tactical technique of the Bulgarians, amply displayed in several practice matches and in their 6–1 win over Great Britain and Northern Ireland, were expected to prove too much for the Russians, whose play, though sound, was considered to be stodgy by comparison.

The Russians proved, however, that they could adapt their game to whatever demands were placed upon them—they paced it with the Bulgarians for a 0–0 draw, and won 2–1 during the 30 minutes of extra time ordered. The two 15-minute periods of extra time commenced at 6.20 p.m., with a brilliant sun sinking low over the Scoreboard. All three goals being scored at the eastern end, there could have been some justification for the contention that both goalkeepers, facing the lowering sun, may have been hindered by its glare.

Nevertheless the U.S.S.R.-Bulgaria semi-final was in all respects the finest exhibition of soccer ever seen in Australia, and likely to stand as a well-remembered paragon of the sport in this country for a long time. The continuous speed, the superb ball control, the copy-book tactical flow of the game, the exquisite positional play, all generously interlarded with the healthy vigour of a robust body-contact sport, justified the game's popularity in the 80 countries affiliated with F.I.F.A.

U.S.S.R. thus moved on to the final, in which it met and defeated Yugoslavia 1–0. With the exception of the tempo of the game, which was somewhat slower, this match was in all respects comparable with the U.S.S.R.–Bulgaria semi-final.

Thus the U.S.S.R. team, forced by the draw to play five hard contests, two more than any other competitor, emerged as the worthy Gold Medallists and Olympic football champions.

The Silver Medallists, Yugoslavia, had a comparatively easy passage into the final. Playing its first tie as a quarter-finalist, it had no difficulty in disposing of the team representing the U.S.A. Soccer football is a very minor sport in U.S.A., and its team reflected that fact.

Although India provided much stronger competition in the semi-final, Yugoslavia won with something in hand.

Because of its "World Cup" commitments which conflicted with the Games, Yugoslavia was obliged to leave several of its front-rank players in Europe. This being taken into consideration, its efforts in the tournament, particularly its showing against U.S.S.R. in the final, were very creditable.

Bronze Medallists Bulgaria also received a bye into the quarter-finals, where it easily defeated Great Britain and Northern Ireland and, but for the mischance of being drawn to play U.S.S.R. in a semi-final, would almost certainly have been a finalist, with the order of the medal winners' placings rather different from the outcome.

India's showing was far better than anticipated. Trained for the shorter matches played at home, and unaccustomed to wearing boots, the Indians adapted themselves admirably to international conditions of play, defeating Australia 4–2, and losing by respectably narrow margins to Yugoslavia and Bulgaria.

Great Britain and Northern Ireland defeated Thailand easily, but its players appeared to show a deficit of fitness in comparison with their quarter-final opponents, the Bulgarians, to whom they yielded the latter's five-goal winning margin in the closing minutes of each of the halves.

Australia, playing in an Olympic tournament for the first time, did extremely well to defeat Japan in the first round. They held India in the first half of their quarter-final but appeared to lose concentration in the second half, and were eliminated 4–2.

Another surprise showing was that of Indonesia, who held U.S.S.R. to a 0–0 draw before being defeated 0–4 in the replay.

The perfectly proportioned but tiny Thailanders were no match for the taller, more rugged British players in their only match, and the U.S.A. team was capable of offering only token resistance to Yugoslavia in its single appearance.

The many thousands of soccer football followers who were present in the Main Stadium on the Closing Day felt doubly the poignancy of the occasion. They knew that a long, long time could elapse before they would again witness football of the standard seen in the Olympic Games tournament.

# Previous Olympic Winners

1908	Great Britain	1928	Uruguay
1912	Great Britain	1936	Italy
1920	Belgium	1948	Sweden
1924	Uruguay	1952	Hungary

There were 216 entries from 12 nations; 143 participants from 11 nations.

#### FIRST ROUND SECOND ROUND **SEMI-FINALS FINAL** U.S.S.R. $\begin{pmatrix} 4 \\ 0 \end{pmatrix}$ U.S.S.R. Germany Indonesia 0; replay Indonesia U.S.S.R. Gt. Britain and N. Ireland Bulgaria Thailand Gt. Britain and N. Ireland Bye Bulgaria U.S.S.R. Australia India Japan Australia India Bye Yugoslavia 0 U.S.A. Bye \ Yugoslavia 9 Yugoslavia 4 Bye U.S.A. Yugoslavia

# MATCH FOR THIRD PLACE

Bulgaria d. India: 3-0

#### FINAL **PLACINGS**

- 1. U.S.S.R.
  2. YUGOSLAVIA
  3. BULGARIA
- 4. India

The Indonesian goalkeeper leaps to intercept an attempt to goal during the Indonesia–U.S.S.R. second round replay.





Geiger of Germany gets the ball past a Russian defender in their first round match.

#### FIRST ROUND

#### U.S.S.R. d. Germany : 2—1

Olympic Park, 24th November (Half-time score: 1—0)

**U.S.S.R.:** Iachine, L.; Tichenko, N.; Ogognikov, M.; Paramonov, A.; Bachachkine, A.; Netto, I.; Tatouchine, B.; Issaev, A.; Streltsov, E.; Ivanov, V.; Ryjkine, V.

Germany: Görtz, A. H.; Gerdau, W. C.; Höfer, H. H.; Hoffman, K. E.; Hoffman, R. V.; Semmelmann, F.; Mauritz, M. L.; Geiger, R. K.; Schäfer, H.; Zeitler, J. A.; Habig, E-G.

Referee: Mann, R. H. (Gt. Britain and N. Ireland). Linesmen: Takenokoshi, S. (Japan), Hecht, E. (Australia).

#### Gt. Britain and N. Ireland d. Thailand: 9-0

Olympic Park, 26th November (Half-time score: 4—0)

Gt. Britain and N. Ireland: Sharratt, H.; Stoker, D.; Farrer, T.; Topp, L.; Prince, S. T.; Dodkins, H. E.; Lewis, J. L.; Hardisty, R.; Laybourne, J. S.; Bromilow, G. J.; Twissell, C. H.

**Thailand :** Baikam, K.; Chermudhai, P.; Chutimawongse, S.; Suvannasith, P.; Hayachanta, S.; Suvaree, W.; Chitranukhroh, S.: Milinthachinda, V.; Luttimont, B.; Mutugun, S.; Chaiyonk, S.

Referee: Latychev, N. (U.S.S.R.). Linesmen: Wensveen, C. H. (Indonesia), Wright, R. (Australia).

#### Australia d. Japan: 2-0

Olympic Park, 27th November (Half-time score: 1—0)

Australia: Lord, R. A.; Bignell, R. F.; Pettigrew, J. W.; Arthur, G.; Sander, W. C.; Morrow, B. G.; Loughran, F. P.; Lennard, J. W.; McMillan, G.; Smith, E. A.; Warren, A. I.

**Japan :** Furukawa, Y. ; Hiraki, R. ; Takamori, Y. ; Sato, H. ; Ozawa, M. ; Omura, W. ; Tokita, M. ; Uchino, M. ; Yaegashi, S. ; Kobayashi, T. ; Iwabuchi, I.

Referee: Lund, R. (New Zealand). Linesmen: Mann, R. H. (Gt. Britain and N. Ireland), Swain, M. (New Zealand).



The weight and height of the British team was an advantage against the smaller team from Thailand.

#### SECOND ROUND

#### U.S.S.R.—Indonesia: 0—0

Olympic Park, 29th November (Half-time score: 0—0)

U.S.S.R.: Iachine, L.; Tichenko, N.; Kouznetsov, B.; Betsa, I.; Bachachkine, A.; Netto, I.; Tatouchine, B.; Issaev A.; Streltsov, E.; Salnikov, S.; Ryjkine, V.

Indonesia: Saelan, M.; Rasjid, M.; Siregar, C.; Yatim, R.; Kwee, K.S.; Tan, L.H.; Witarsa; Phwa, S.L.; Danoe; Thio, H.T.; Ramang.

Referee: Takenokoshi, S. (Japan). Linesmen: Lund, R. (New Zealand), Malcolm, W. S. (Australia).

#### U.S.S.R. d. Indonesia: 4-0

Replay, Olympic Park, 1st December (Half-time score: 3—0)

U.S.S.R.: Rasinskii, B.; Tichenko, N.; Kouznetsov, B.; Maslenkine, A.; Bachachkine, A.; Netto, I.; Tatouchine, B.; Ivanov, V.; Streltsov, E.; Salnikov, S.; Illine, A.

Indonesia: Saelan, M.; Rasjid, M.; Siregar, C.; Yatim, R.; Kwee, K. S.; Tan, L. H.; Witarsa; Ramang; Arifin; Thio, H. T.; Jusron.

Referee: Lund, R. (New Zealand). Linesmen: Hecht, E. (Australia), Wright, R. (Australia).

#### Bulgaria d. Gt. Britain and N. Ireland: 6-1

Olympic Park, 30th November (Half-time score: 3—1)

Bulgaria: Naydenov, G. S.; Rakarov, K. M.; Nikolov, M. G.; Stefanov, S. B.; Manolov, M. T.; Kovatchev, N. D.; Stoyanov, D. M.; Nikolov, G. D.; Panayotov, P. M.; Kolev, I. P.; Yanev, K. I.

Gt. Britain and N. Ireland: Sharratt, H.; Stoker, D.; Farrer, T.; Topp, L.; Prince, S. T.; Dodkins, H. E.; Lewis, J. L.; Lewin, D. J.; Laybourne, J. S.; Bromilow, G. J.; Twissell, C. H.

Referee: Wright, R. (Australia). Linesmen: Takenokoshi, S. (Japan), Karney, R. (Australia).

An Indian defender clears an Australian attack.





Indonesia's left half, L. H. Tan, had to be carried off the field during the second round goal-less draw between Indonesia and U.S.S.R.

#### India d. Australia: 4—2

Olympic Park, 1st December (Half time score: 2-2)

India: Thangaraj, P. R.; Aziz, S. K. A.; Rahaman, T. A.; Kempiah, M. K.; Salaam, M. A. S.; Noor, N. M.; Banerjee, P. K.; Banerjee, S.; D'souza, N. S. J.; Kittu, K. S.; Kannayan, M. K.

Australia: Lord, R. A.; Bignell, R. F.; Pettigrew, J. W.; Arthur, G.; Warren, A. I.; Sander, W. C.; Loughran, F. P.; Lennard, J. W.; Morrow, B. G.; McMillan, G.; Smith, E. A.

Referee: Wensveen, C. H. (Indonesia). Linesmen: Mann, R. H. (Gt. Britain and N. Ireland), Swain, M. (New Zealand).

#### Yugoslavia d. U.S.A.: 9-1

Olympic Park, 28th November (Half-time score: 5—1)

Yugoslavia: Radenkovic, P.; Koscak, M.; Radovic, N.; Santek, I.; Spajic, L.; Krstic, D.; Sekularac, D.; Papec, Z; Antic, S.; Veselinovic, T.; Mujic, M.

U.S.A.: Engedal, S. R. H.; Wecke, H. W.; Conterio, W. A.; Snylyk, Z.; Keough, H. J.; Dorrian, J. P.; Murphy, E. J.; Mendoza, R. M.; Zerhusen, A. F.; Monsen, L.; Looby, W.

Referee: Swain, M. (New Zealand). Linesmen: Latcyhev, N. (U.S.S.R.), Urwin, R. (Australia).



Russian goalkeeper leaps high to take the ball against Bulgaria in their semi-final match.

#### **SEMI-FINALS**

# U.S.S.R. d. Bulgaria : 2—1

Main Stadium, 5th December (Half-time score: 0-0; 0-1 after extra time)

**U.S.S.R.:** Iachine, L.; Tichenko, N.; Ogognikov, M.; Paramonov, A.; Bachachkine, A.; Netto, I.; Tatouchine, B.; Ivanov, V.; Streltsov, E.; Salnikov, S.; Ryjkine, V.

Bulgaria: Naydenov, G. S.; Rakarov, K. M.; Nikolov, M. G.; Stefanov, S. B.; Manolov, M. T.; Kovatchev, N. D.; Stoyanov, G. T.; Nikolov, G. D.; Panayotov, P. M.; Kolev, I. P.; Yanev, K. I.

Referee: Mann, R. H. (Gt. Britain and N. Ireland). Linesmen: Wright, R. (Australia), Wensveen, C. H. (Indonesia).

### Yugoslavia d. India: 4-1

Main Stadium, 4th December (Half time score: 0—0)

Yugoslavia: Vidinic, B.; Koscak, M.; Biogradlic, I.; Santek, I.; Spajic, L.; Krstic, D.; Mujic, M.; Papec, Z.; Antic, S.; Veselinovic, T.; Liposinovic, L.

India: Narayan, S. S.; Rahaman, T. A.; Lateef, S. A. L.; Kempiah, M. K.; Salaam, M. A. S.; Noor, N. M.; Banerjee, P. K.; Nundy, N. K.; D'souza, N. S. J.; Kittu, K. S.; Balaram, T. B.

Referee: Latychev, N. (U.S.S.R.). Linesmen: Swain, M. (New Zealand), Takenokoshi, S. (Japan).



The Victory Ceremony.

Yugoslavia outside left, Liposinovic, shoots for goal.



#### THIRD PLACE MATCH

### Bulgaria d. India: 3—0

Main Stadium, 7th December (Half-time score: 2-0)

Bulgaria: Yordanov, Y. Y.; Rakarov, K. M.; Kovatchev, N. D.; Stefanov, S. B.; Manolov, M. T.; Stoyanov, G. T.; Stoyanov, D. M.; Nikolov, G. D.; Panayotov, P. M.; Kolev, I. P.; Diev, T. N.

India: Narayan, S. S.; Aziz, S. K. A.; Lateef, S. A. L.; Kempiah, M. K.; Noor, N. M.; Ahmed Husain; Kannayan, M. K.; D'souza, N. S. J.; Pal, K. C.; Nundy, N. K.; Kittu, K. S.

Referee: Latychev, N. (U.S.S.R.). Linesmen: Wensveen, C. H. (Indonesia), Lund, R. (New Zealand).

A melee in front of the Indian goal.





Russian left half, Netto, (left) and Yugoslavia right wing, Mujic, duel for the ball during the final.

# FINAL

#### U.S.S.R. d. Yugoslavia: 1-0

Main Stadium, 8th December (Half-time score: 0-0)

**U.S.S.R.:** Iachine, L.; Bachachkine, A.; Ogognikov, M.; Kouznetsov, B.; Netto, I.; Maslenkine, A.; Tatouchine, B.; Issaev, A.; Simonian, N.; Salnikov, S.; Iliine, A.

Yugoslavia: Radenkovic, P.; Koscak, M.; Radovic, N.; Santek, I.; Spajic, L.; Krstic, D.; Sekularac, D.; Papec, Z.; Antic, S.; Veselinovic, T.; Mujic, M.

Referee: Wright, R. (Australia). Linesmen: Mann, R. H. (Gt. Britain and N. Ireland), Swain, M. (New Zealand).



#### FEDERATION INTERNATIONALE DE GYMNASTIQUE

President and Acting Secretary-General: Charles Thoeni (Switzerland)

#### TECHNICAL COMMITTEE

President:

Pierre Hentges (Luxembourg)

#### JURY OF APPEAL

Pierre Hentges (Luxembourg) Dr. Miroslav Klinger (Czechoslovakia) Nikolai Mironov (U.S.S.R.) Väinö Lahtinen (Finland)

Dr. Wilbur Curtis (Australia)

#### AUSTRALIAN UNION GYMNASTIC

President: T. H. Morris Hon. Secretary: J. R. Carey

#### **JUDGES**

V. Beliakov (*U.S.S.R.*) B. M. Carlquist (Sweden) F. Caton (Australia) G. Hruby (*Czechoslovakia*) K. Karakchiants (U.S.S.R.) L. Kompa (Finland) E. Kopp (Germany)
V. Lavrouchenko (U.S.S.R.)
W. J. Lienert (U.S.A.) K. McConchie (Australia) T. E. Maloney (U.S.A.)

N. Mirchev (Bulgaria) C. Morwood (Australia) S. Nakajima (*Japan*) C. P. Pond (*U.S.A.*) B. Radojewski (Poland) I. Sarkany (Hungary) P. Sirmeikkö (Finland)
R. Spieth (Germany)
J. Sterc (Czechoslovakia) M. Sutinen (Finland) K. Toyama (*Japan*)

### ARENA MANAGER

Dr. W. D. Curtis

Management Committee Chief Scorer J. M. Evans Equipment Officer

T. H. Morris, J. R. Carey, W. R. Davies

K. D. Eltham

# **GYMNASTICS**

# THERE WERE THE FOLLOWING COMPETITIONS

A. Team Competition—
All twelve exercises combined.

B. Individual Competitions—

Twelve exercises combined Horizontal Bar Parallel Bars Rings
Pommelled Horse Long Horse Free Standing exercise.

Each nation was allowed to enter one team of eight gymnasts of whom not more than six participated in all the exercises. In the team competition, the classification was made by adding the five best scores obtained in each of the twelve exercises of the contest.

A nation which could not or did not want to enter a complete team was allowed to enter one to three gymnasts, participating separately in the individual events.

The competitions were held from 3rd December to 7th December.

Comments of visiting overseas gymnastic officials and judges, both verbal and written, have placed beyond doubt the fact that the conduct of the gymnastic events was successful. The Australian Gymnastic Union is proud of its success in organizing the first international gymnastic contest to be held in Australia.


An early difficulty was the translation of the French text for the Technical Handbook. It was only later, with the help of two French linguists who were given some training in vocabulary, that the problem eased. The need was shown here for an efficient translator who was also a gymnast. The Arena Manager's own modicum of French and very scant German greatly assisted him in carrying out his task. It is suggested that in future Games' appointments in gymnastics, consideration should be given to linguistic as well as gymnastic knowledge and ability, at least in the case of the top two or three officials. Technical terms in gymnastics are numerous, and do not lend themselves to literal translation. A comprehensive collection of terms and phrases was passed to the Interpreters' Section for reference and translation into a number of languages. This proved very useful.

The West Melbourne Stadium was regarded as adequate in lighting, seating, and floor space and met with the approval of the International Gymnastic Federation.

The men's programme originally provided for two sessions daily, morning and afternoon, but on later examination, doubt was expressed whether these would be adequate and it was decided to institute a third session, on two evenings. These third sessions had the approval of international officials and competitors, and were fully booked.

The lack of podia was determined by costs, but contrary to expectations, there was very little criticism.

Lack of a Scoreboard, again because of cost, was regretted. It was felt a Scoreboard would have given a touch of completeness that was missing. The announcement of progress results did not wholly compensate for this loss. The Judge's scoring bats, an entirely new



View of Gymnastic Stadium also used for Boxing. The ring floodlights can be seen raised to the roof The Press occupied the left side of the stage with main spectator accommodation to the left and right of the photograph.

construction conceived by Mr. J. P. Metcalfe, of the Organizing Committee, and Dr. W. D. Curtis, received unstinted praise from all quarters. Several countries have requested a sample of the bat, to use or copy for their own competitions. The new bat was regarded as an efficient time-saver.

The multiplicity of score sheets and cards necessitated evolving a system which could be used for both men and women. This was done largely by the Chief Scorer, and after initial difficulties, functioned smoothly and effectively. For the first time, male scorers and officials conducted the women's as well as the men's competitions to the satisfaction of all parties. A detailed and complete description of the scoring system used at, and unique to Melbourne, is available if required. The trials and errors and their ultimate outcome, could, it is felt, be of very real use in future Olympic Gymnastics.

The distribution of progress scores to press, radio, team captains and the International Gymnastic Federation officials, after an initial hesitancy, proved adequate. Announcements by public address were restricted as there was not always enough time between competitors. It

was considered inadvisable to announce while the competitor was in action. Since several pieces of apparatus were in use simultaneously, the difficulty is apparent. If, as could readily occur in future Games, four or even six pieces of apparatus were used at the same time, the problem of announcements would be much more difficult, but would be removed by the use of a comprehensive Scoreboard.

Apparatus from Switzerland was satisfactory. Nine or ten bars (women's asymmetrical bars) were broken in practice before the Games. Only one was broken during the competitions. It is felt consideration could be given to the use of spring steel cores instead of cast steel. The calisthenic mat and apparatus mats made in Melbourne were generally approved by competitors and officials.

Training venues for the women proved adequate. For the men, only two of the five were fully equipped. Three fully equipped training gymnasia are necessary for men, three for women.

The Japanese team with their Awards. Medals were awarded in both team and individual events for the same performance. Revised I.O.C. regulations will not permit this in future. From left—(front) Ono, Aihara, coach Kondo, Takemoto, Kubota, (back) Tsukawaki, Kono.





Victors in combined exercises congratulate each other. From left—Ono (Japan), Tchoukarine and Titov (U.S.S.R.).

# Competitions

The fear had been expressed that the great distance travelled and the "out of season" climatic conditions for the majority of competitors, would reduce standards. The results proved this fear unwarranted. The displays of the top performers, both men and women, were cameos of artistic achievement.

Nearly all the gymnastic titles were won by small fractions of a point. In the men's events, the all-round champion, Tchoukarine (U.S.S.R.), gave a superlative display of consistent excellence, to defeat Ono (Japan) by 0.05 of a point; a further 0.40 behind, in third place, was Titov (U.S.S.R.).

The outstanding performance of the men was the voluntary exercise on the horizontal bar of Ono. The superbly smooth execution, like the degree of difficulty introduced into the exercise, has possibly never been reached before. The spontaneous and prolonged applause he received then and at the prize-giving demonstration was fitting tribute to the unassuming young champion.

The strength and control shown by Azarian (U.S.S.R.) on the rings were similarly outstanding. His seemingly effortless use of strength and control of "levitation" had to be seen to be believed.

Other features worthy of comment, were the consistency of Finland as a team, and the narrow margin of the win of U.S.S.R. from Japan in the teams' competition.


Probably the most popular and spectacular item was the women's gymnastics team exercises with portable apparatus and music. It was a spectacle of controlled rhythm and concerted movement that has never been seen in Australia before. Hungary was the noteworthy winner, but public acclaim calls for mention of Sweden (second) and Rumania, with their exciting and unforgettable music and costumes.

The individual title for women went to Larisa Latynina (U.S.S.R.) whose all-round consistency and sylph-like figure made a lasting impression. Agnes Keleti (Hungary), a triple Gold Medallist, was one of the outstanding personalities of the Games. The fact that years of practice are required to attain perfection and control in advanced gymnastics, was amply demonstrated by the beauty of movement reached in maturity by Agnes Keleti. With a Gold Medal from Helsinki, she now has four individual Gold Medals for gymnastics, as well as a shared one for the team's event at Melbourne.

The increasing artistic trend in all gymnastics was in evidence in the Games at Melbourne. This was most marked in the women's work, by the inclusion of more ballet-like movements, along with agility, control and speed. The gratifying atmosphere at the Stadium during the gymnastics at the Games must also be recorded. Contrary to expectations, there was none of the concerted stamping, and vocal interruptions that have occurred in the gymnastics of past Olympiads. This was probably due partly to the setting, and partly to the orderly and efficient ushers.







Takemoto of Japan does a swallow dive off the horse.

# TEAM COMPETITION

#### 12 EXERCISES COMBINED

# Previous Olympic Winners

1896	Germany	1924	Italy
1904	U.S.A.	1928	Switzerland
1908	Sweden	1932	Italy
1912	Italy	1936	Germany
1920	Italy	1948	Finland
	1952	U.S.S.R.	

There were 61 entries from 8 nations; 42 participants from 7 nations.

		points
1.	U.S.S.R.	568.25
2.	JAPAN	566.40
3.	FINLAND	555.95
4.	Czechoslovakia	554.10
5.	Germany	552.45
6.	U.S.A.	547.50

# INDIVIDUAL COMPETITIONS

### 12 EXERCISES COMBINED

Previous Olympic Winners

1896	A. Flatow	Germany
1900	S. Saudras	France
1904	W. Weber	Germany
1908	A. Braglia	Italy
1912	A. Braglia	Italy
1920	G. Zampori	Italy
1924	L. Stukelj	Yugoslavia
1928	G. Miez	Switzerland
1932	R. Neri	Italy
1936	A. Schwarzmann	Germany
1948	V. Huhtanen	Finland
1952	V. Tchoukarine	U.S.S.R.

There were 86 entries from 21 nations; 63 participants from 18 nations.

		points
1. V. TCHOUKARINE	U.S.S.R.	points 114.25
2. T. ONO	Japan	114.20
3. I. TITOV	$\hat{U.S.S.R.}$	113.80
4. M. Takemoto	Japan	113.55
5. V. Mouratov	$\dot{U.S.S.R.}$	113.30
6. H. Bantz	Germany	112.90

#### POMMELLED HORSE

# Previous Olympic Winners

1896	E. Zutter	Switzerland
1924	G. Wilhelm	Switzerland
1928	P. Hänggi	Switzerland
1932	St. Pelle	Hungary
1936	K. Frey	Germany
	V. Huhtanen	Finland
1948	P. Aaltonen	Finland
- 1	H. Savolainen	Finland
1952	V. Tchoukarine	U.S.S.R.

		points
1. B. CHAKHLINE	U.S.S.R.	19.25
2. T. ONO	Japan	19.20
3. V. TCHOUKARINE	$\dot{U.S.S.R.}$	19.10
4. J. Skvor	Czechoslovakia	19.05
5. I. Titov	U.S.S.R.	19.00
6. J. Bím	Czechoslovakia	18.95

### HORIZONTAL BAR

# Previous Olympic Winners

1896	P. Weingärtner	Germany
1924	L. Stukelj	Yugoslavia
1928	G. Miez	Switzerland
1932	L. Bixler	U.S.A.
1936	<ul> <li>A. Saarvala</li> </ul>	Finland
1948	J. Stalder	Switzerland
1952	J. Günthard	Switzerland

		points
1. T. ONO	Japan	19.60
2. I. TITOV	U.S.S.R.	19.40
3. M. TAKEMOTO	Japan	19.30
√V. Tchoukarine	$\hat{U.S.S.R.}$	19.25
4. P. Stolbov	U.S.S.R.	19.25
6. H. Bantz	Germany	19.15

#### FLOOR EXERCISES

$P_I$	evious Olympic	Winners
1932	St. Pelle	Hungary
1936	G. Miez	Switzerland
1948	F. Pataki	Hungary
1952	W. Thoresson	Sweden

		points
1. V. MOURATOV	U.S.S.R.	19.20
N. AIHARA	Japan	19.10
2. W. THORESSON	Sweden	19.10
V. TCHOUKARINE	U.S.S.R.	19.10
5. I. Titov	U.S.S.R.	18.95
6. M. Todorov	Bulgaria	18.80

### **RINGS**

# Previous Olympic Winners

1896	M. Mitroupoulos	Greece
1924	L. Martino	Italy
1928	L. Stukelj	Yugoslavia
1932	M. Gulack	U.S.A.
1936	A. Hudec	Czechoslovakia
1948	K. Frei	Switzerland
1952	G. Shaginjan	U.S.S.R.

		points 19.35
1. A. AZARIAN	U.S.S.R.	19.35
2V. MOURATOV	U.S.S.R.	19.15
<b>∫M. TAKEMOTO</b>	Japan	19.10
3. M. KUBOTA	Japan	19.10
T. Ono	Japan	19.05
5. N. Aihara	Japan	19.05

# Previous Olympic Winners

1896	A. Flatow	Germany
1924	G. Güttinger	Switzerland
1928	L. Vacha	Czechoslovakia
	R. Neri	Italy
	K. Frey	Germany
1948	M. Reusch	Switzerland
1952	H. Eugster	Switzerland


		points
1 V. TCHOUKARINE	U.S.S.R.	19.20
2 M. KUBOTA	Japan	19.15
, T. ONO	Japan	19.10
<sup>3</sup> M. TAKEMOTO	Japan	19.10
5. A. Azarian	Û.S.S.R.	19.00
∠ ∫B. Lindfors	Finland	18.90
6. N. Aihara	Japan	18.90


# LONG HORSE

# Previous Olympic Winners

1896	K. Schumann	Germany
1924	A. Kriz	U.S.A.
1928	E. Mack	Switzerland
1932	S. Guglielmetti	Italy
1936	A. Schwarzmann	Germany
1948	P. Aaltonen	Finland
1952	V. Tchoukarine	U.S.S.R


		pomis
, J.H. BANTZ	Germany	18.85
1. V.MOURATOV	U.S.S.R.	18.85
3. I. TITOV	U.S.S.R.	18.75
T. Wied	Germany	18.70
4. B. Chakhline	U.S.S.R.	18.70
6. M. Takemoto	Japan	18.65



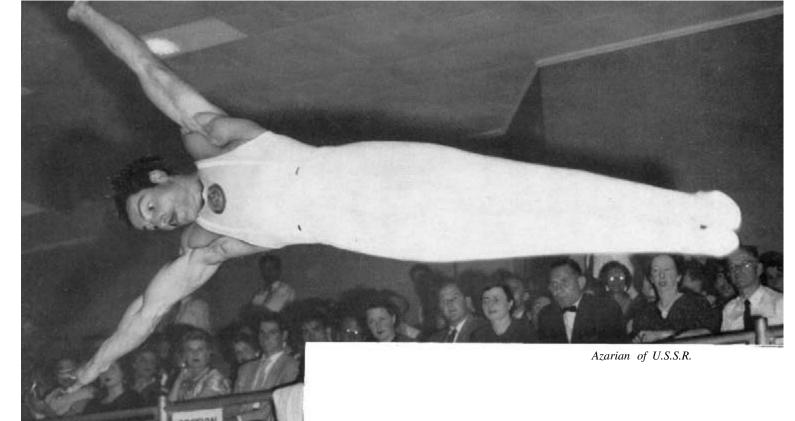




Ono of Japan.



Bantz of Germany.



Tchoukarine of U.S.S.R.

# TEAM RESULTS ON

#### 1. U.S.S.R.

	Free	Free Standing Exercise			Rings				Pommelled Horse			
	Comp.	Vol.	Total	Place	Comp.	Vol.	Total	Place	Comp.	Vol.	Total	Place
1. V. Tchoukarine 2. V. Mouratov 3. B. Chakhline 4. A. Azarian 5. I. Titov 6. P. Stolbov	9.55 9.60 8.95 8.90 9.50 9.15	9.55 9.60 9.30 9.05 9.45 9.35	19.10 19.20 18.25 17.95 18.95 18.50	2 1 28 40 5 16	9.40 9.60 9.35 9.55 9.40 9.40	9.60 9.55 9.35 9.80 9.45 9.40	19.00 19.15 18.70 19.35 18.85 18.80	7 2 15 1 10 12	9.50 9.45 9.50 9.25 9.45 9.40	9.60 9.35 9.75 9.50 9.55 9.50	19.10 18.80 19.25 18.75 19.00 18.90	3 9 1 12 5 7
Total (5)	46.75	47.25	94.00	••	47.35	47.80	95.15		47.30	47.90	95.20	

# 2. JAPAN

1. T. Ono 2. M. Takemoto 3. A. Kono 4. N. Aihara 5. S. Tsukawaki 6. M. Kubota	9.40	9.35	18.75	8	9.50	9.55	19.05	5	9.50	9.70	19.20	2
	9.00	9.50	18.50	16	9.60	9.50	19.10	3	9.45	9.45	18.90	7
	9.40	9.10	18.50	16	9.40	9.30	18.70	15	9.00	9.60	18.60	20
	9.50	9.60	19.10	2	9.55	9.50	19.05	5	9.35	9.40	18.75	12
	9.30	9.40	18.70	10	9.50	9.50	19.00	7	9.20	9.25	18.45	22
	9.30	9.40	18.70	10	9.60	9.50	19.10	3	9.35	9.30	18.65	16
Total (5)	46.90	47.25	94.15		47.75	47.55	95.30		46.85	47.45	94.30	

### 3. FINLAND

R. Heinonen     C. O. Lappalainen     O. Leimuvirta     B. Lindfors     M. Mansikka     K. Suoniemi	8.60	9.15	17.75	46	7.85	8.90	16.75	45	8.90	9.25	18.15	30
	9.20	9.30	18.50	16	8.95	9.20	18.15	27	9.05	9.40	18.45	22
	8.95	9.20	18.15	33	8.75	8.40	17.15	40	9.35	9.30	18.65	16
	9.05	9.45	18.50	16	9.45	9.40	18.85	10	9.45	9.35	18.80	9
	9.30	9.40	18.70	10	9.15	9.05	18.20	23	9.30	9.35	18.65	16
	9.35	9.35	18.70	10	9.30	9.50	18.80	12	9.35	9.45	18.80	9
Total (5)	45.85	46.70	92.55		45.60	46.05	91.65	••	46.50	46.85	93.35	

# 4. CZECHOSLOVAKIA

1. F. Danis	9.40	9.40	18.80	6	9.45	9.45	18.90	9	9.40	8.85	18.25	26
2. Z. Ruzicka	9.00	9.20	18.20	29	9.10	9.20	18.30	22	9.15	8.70	17.85	38
3. J. Skvor	8.90	9.10	18.00	38	9.15	9.05	18.20	23	9.45	9.60	19.05	4
4. V. Kejr	9.10	9.30	18.40	23	9.30	9.20	18.50	19	9.15	9.10	18.25	26
5. J. Bím	7.90	8.70	16.60	52	8.90	9.20	18.10	28	9.35	9.60	18.95	6
6. J. Mikoska	9.10	9.10	18.20	29	8.75	8.90	17.65	32	9.35	8.75	18.10	32
Total (5)	45.50	46.10	91.60		45.90	46.10	92.00		46.70	45.90	92.60	

### 5. GERMANY

1. H. Bantz 2. J. Kiefer 3. R. Klein 4. H. Pfann 5. E. Wied 6. T. Wied	9.35	9.40	18.75	8	9.25	9.35	18.60	18	9.35	9.40	18.75	12
	8.85	9.15	18.00	38	8.35	8.15	16.50	48	9.20	8.85	18.05	33
	9.30	9.20	18.50	16	9.40	9.35	18.75	14	8.95	9.05	18.00	36
	8.85	9.30	18.15	33	9.10	9.10	18.20	23	9.25	8.95	18.20	28
	8.60	9.20	17.80	45	8.70	8.95	17.65	32	8.60	8.70	17.30	51
	9.20	9.20	18.40	23	9.05	8.75	17.80	30	8.90	9.05	17.95	37
Total (5)	45.55	46.30	91.85		45.50	45.50	91.00		45.65	45.30	90.95	

# **DIFFERENT APPARATUS**

	Long 1	Horse		Parallel Bars					Horizon	ıtal Bar		Twelve Exercises Combined				
Comp	1		Place	Comp.	Vol.	Total	Place	Comp.	Vol.	Total	Place		Vol.			
Comp.	Vol.	Total	Flace	Comp.	VOI.	Total	Flace	Comp.	VOI.	Total	Place	Comp.	VOI.	Total	Place	
9.25 9.40	9.35 9.45	18.60 18.85	7 1	9.55 9.30	9.65 9.40	19.20 18.70	1 16	9.55 9.55	9.70 9.05	19.25 18.60	4 25	56.80 56.90	57.45 56.40	114.25 113.30	1 5	
9.35 9.15	9.35 9.40	18.70 18.55	4 11	9.30 9.30	9.55 9.70	18.85 19.00	8 5	9.30 9.40	9.45 9.55	18.75 18.95	13 8	55.75 55.55	56.75 57.00	112.50 112.55	8 7	
9.35 9.10	9.40 9.25	18.75 18.35	3 28	9.40 8.55	9.45 9.40	18.85 17.95	8 41	9.70 9.55	9.70 9.70	19.40 19.25	2 4	56.80 55.15	57.00 56.60	113.80 111.75	3 14	
46.50	46.95	93.45		46.85	47.75	94.60		47.75	48.10	95.85		282.50	285.75	568.25	1	
9.20	9.30	18.50 18.65	16 6	9.60 9.40	9.50	19.10 19.10	3 3	9.75 9.70	9.85	19.60 19.30	1	56.95	57.25 57.20	114.20	2 4	
9.20 9.00	9.45 9.30	18.30	33	9.40	9.70 9.30	18.70	16	9.30	9.60 9.45	18.75	3 13	56.35 55.50	56.05	113.55 111.55	16	
9.20 9.20 9.25	8.90 9.25 9.05	18.10 18.45 18.30	41 19 33	9.35 9.45 9.55	9.55 9.40 9.60	18.90 18.85 19.15	6 8 2	9.30 9.30 9.20	9.25 9.45 9.40	18.55 18.75 18.60	27 13 25	56.25 55.95 56.25	56.20 56.25 56.25	112.45 112.20 112.50	10 12 8	
46.05	46.35	92.40		47.40	47.75	95.15		47.35	47.75	95.10		282.30	284.10	566.40	2	
9.05 9.00	9.05 9.25	18.10 18.25	41 36	9.20 9.30	9.45 9.55	18.65 18.85	21 8	9.25 9.00	9.45 9.25	18.70 18.25	18 35	52.85 54.50	55.25 55.95	108.10 110.45	37 22	
9.10 8.80	9.30 9.10	18.40 17.90	23 50	9.20 9.45	9.65 9.45	18.85 18.90	8 6	8.95 9.20	9.20 9.45	18.15 18.65	37 22	54.30 55.40	55.05 56.20	109.35 111.60	27 15	
9.20 9.15	9.35 9.40	18.55 18.55	11 11	9.15 9.25	9.35 9.55	18.50 18.80	24 13	8.90 9.25	9.10 9.45	18.00 18.70	42 18	55.00 55.65	55.60 56.70	110.60 112.35	20 11	
45.50	46.40	91.90		46.40	47.65	94.05		45.65	46.80	92.45		275.50	280.45	555.95	3	
	I	I	T	I		I	T	I	I		T		1	I		
9.30 9.10	9.10 9.10	18.40 18.20	23 39	9.40 9.00	9.30 9.30	18.70 18.30	16 33	9.45 9.45	9.40 9.35	18.85 18.80	9 10	56.40 54.80	55.50 54.85	111.90 109.65	13 26	
9.20 9.10	9.25 9.45	18.45 18.55	19 11	9.20 9.15	9.25 9.15	18.45 18.30	27 33	9.20 9.20	9.50 9.10	18.70 18.30	18 33	55.10 55.00	55.75 55.30	110.85	18 23	
9.00 9.20	9.00 9.20	18.00 18.40	46 23	9.15 9.35	9.10 9.35	18.25 18.70	38 16	9.05 9.35	9.30 8.95	18.35 18.30	32 33	53.35 55.10	54.90 54.25	108.25 109.35	36 27	
45.90	46.10	92.00		46.25	46.35	92.60		46.65	46.65	93.30		276.90	277.20	554.10	4	
9.40 9.30	9.45 9.30	18.85 18.60	1 7	9.45 9.20	9.35 8.45	18.80 17.65	13 48	9.50 9.25	9.65 9.40	19.15 18.65	6 22	56.30 54.15	56.60 53.30	112.90 107.45	6 42	
9.30	9.30	18.60	7	9.20 9.20 9.30	9.10 9.25	18.30 18.55	33 23	9.25 9.25 8.55	9.40 9.20 9.20	18.45 17.75	29 48	55.40	55.20 55.05	110.60 109.15	20	
9.05 9.20 9.30	9.25 9.30 9.40	18.30 18.50 18.70	33 16 4	9.30 9.00 9.15	9.23 9.10 9.20	18.33 18.10 18.35	39 31	8.65 9.25	9.20 9.50 9.45	18.15 18.70	37 18	54.10 52.75 54.85	54.75 55.05	109.13 107.50 109.90	29 41 25	
46.50	46.75	93.25		46.30	46.00	92.30		45.90	47.20	93.10		275.40	277.05	552.45	5	

Total (5)

# TEAM RESULTS ON

		.A
Э.		

	F	Free Standing Exercise				Rin	ıgs		Pommelled Horse			
	Comp.	Vol.	Total	Place	Comp.	Vol.	Total	Place	Comp.	Vol.	Total	Place
1. J. Beckner 2. R. Beckner 3. A. Grossfeld 4. C. Simms 5. W. Tom 6. A. Vega  Total (5)	9.25 8.85 9.10 8.55 9.00 9.20	9.25 9.05 9.30 8.70 9.20 9.40 46.20	18.50 17.90 18.40 17.25 18.20 18.60	16 41 23 50 29 15	8.70 9.35 9.20 8.70 8.10 9.05	9.05 9.30 8.30 8.80 8.75 9.40 45.30	17.75 18.65 17.50 17.50 16.85 18.45	31 17 34 34 42 20	9.30 8.70 8.65 9.35 8.60 8.60	9.10 8.80 8.65 8.80 9.15 8.75	18.40 17.50 17.30 18.15 17.75 17.35	25 47 51 30 44 50
7. AUSTRALIA												
1. B. Blackburn 2. G. Bond 3. D. Gourlay 4. J. Lees 5. A. Punton 6. B. Sharp	8.85 7.65 8.25 7.25 8.55 8.80	9.05 8.00 8.00 7.50 8.50 8.80	17.90 15.65 16.25 14.75 17.05 17.60	41 58 56 60 51 48	7.50 7.00 7.55 7.95 6.80 8.10	7.05 7.85 7.90 8.45 7.55 7.85	14.55 14.85 15.45 16.40 14.35 15.95	59 58 56 49 60 51	5.00 6.95 7.50 7.70 5.50 5.65	7.10 7.00 7.20 7.85 7.10 4.95	12.10 13.95 14.70 15.55 12.60 10.60	58 56 55 54 57 59

38.10 | 39.60 | 77.70

42.10 | 42.35 | 84.45


# **INDIVIDUAL**

33.30 | 36.25 | 69.55


Austria J. Sauter	8.50		8.50	63	8.55	8.70	17.25	38	9.10		9.10	62
Bulgaria V. Kapassazov S. K. Stoyanov M. Todorov	9.00 8.80 9.35	9.15 9.10 9.45	18.15 17.90 18.80	33 41 6	9.20 7.05 7.65	9.25 8.60 7.90	18.45 15.65 15.55	20 54 55	9.30 9.10 8.50	9.35 8.75 8.90	18.65 17.85 17.40	16 38 49
Canada E. Gagnier	8.85	9.20	18.05	37	8.40	8.45	16.85	42	8.50	9.20	17.70	45
Cuba R. Lecuona	8.30	8.05	16.35	55	7.70	8.30	16.00	50	8.90	9.15	18.05	33
France J. Guillou R. Dot M. Mathiot	8.95 8.60 9.00	8.90 9.10 9.15	17.85 17.70 18.15	44 47 33	8.60 8.85 8.60	8.00 8.60 8.40	16.60 17.45 17.00	46 36 41	9.40 8.70 9.20	8.45 9.10 9.00	17.85 17.80 18.20	38 43 28
Gt. Britain and N. Ireland W. Stuart F. Turner	9.20 8.05	9.20 8.50	18.40 16.55	23 53	9.15 8.75	7.70 8.50	16.85 17.25	42 38	9.30 8.55	9.25 7.80	18.55 16.35	21 53
Hungary J. Héder A. Takács	8.40 9.15	9.00 9.25	17.40 18.40	49 23	8.90 8.95	9.20 9.25	18.10 18.20	28 23	8.80 9.10	9.05 9.35	17.85 18.45	38 22
India Pritam Singh Anant Ram Sham Lal	7.80 5.00 6.45	7.30 7.50 6.80	15.10 12.50 13.25	59 62 61	6.00 4.75 6.90	4.75 2.00 6.60	10.75 6.75 13.50	62 63 61	4.50 2.00 3.40	5.75 6.25 6.60	10.25 8.25 10.00	60 63 61
Luxembourg J. Stoffel	9.20	9.00	18.20	29	8.50	8.90	17.40	37	9.30	9.45	18.75	12
South Africa R. P. Lombard J. Wells	8.00 8.45	8.25 8.05	16.25 16.50	56 54	7.60 7.35	8.30 8.50	15.90 15.85	52 53	9.05 8.70	9.00 8.75	18.05 17.45	33 48
Sweden W. Thoresson K. Wigartz	9.50 9.25	9.60 9.40	19.10 18.65	2 14	8.20 6.90	8.40 8.40	16.60 15.30	46 57	8.90 8.85	8.80 9.00	17.70 18.85	45 38


# DIFFERENT APPARATUS—continued

	Long	Horse			Paralle	l Bars			Horizon	ntal Bar		Two	elve Exerci	ises Combined		
Comp.	Vol.	Total	Place	Comp.	Vol.	Total	Place	Comp.	Vol.	Total	Place	Comp.	Vol.	Total	Place	
9.25 8.85 8.85 9.15 9.10 9.10	9.35 9.20 9.10 9.30 9.25 9.30	18.60 18.05 17.95 18.45 18.35 18.40	7 43 47 19 28 23	9.40 8.55 8.75 9.10 9.05 8.10	9.35 9.20 9.10 9.30 9.30 9.50	18.75 17.75 17.85 18.40 18.35 17.60	15 47 43 28 31 51	9.40 9.10 9.35 9.20 8.80 9.15	9.60 9.35 9.40 9.45 9.05 8.90	19.00 18.45 18.75 18.65 17.85 18.05	7 29 13 22 46 40	55.30 53.40 53.90 54.05 52.65 53.20	55.70 54.90 53.85 54.35 54.70 55.25	111.00 108.30 107.75 108.40 107.35 108.45	17 35 39 32 43 31	
45.45	46.40	91.85		44.85	46.65	91.50		46.20	46.85	93.05		271.50	276.00	547.50	6	
	I	I		I	I	I			I							
9.00 9.00 9.00 7.50 9.05 9.25	8.95 8.80 9.05 8.90 8.85 9.10	17.95 17.80 18.05 16.40 17.90 18.35	47 56 43 61 50 28	8.45 8.15 7.80 8.00 7.70 8.20	7.25 8.35 7.65 8.15 7.65 8.30	15.70 16.50 15.45 16.15 15.35 16.50	56 53 57 55 58 53	8.20 8.90 8.10 7.70 4.50 7.30	5.00 8.75 7.90 6.10 4.00 6.65	13.20 17.65 16.00 13.80 8.50 13.95	58 50 54 57 63 56	47.00 47.65 48.20 46.10 42.10 47.30	44.40 48.75 47.70 46.95 43.65 45.65	91.40 96.40 95.90 93.05 85.75 92.95	58 54 55 56 59 57	
45.30	44.85	90.15	••	40.60	40.10	80.70	••	40.20	34.40	74.60		239.60	237.55	477.15	7	
GYM	NAST	S														
9.00	8.95	17.95	47	9.05	8.80	17.85	43	9.20		9.20	62	53.40	26.45	79.85	60	
9.10 9.15 9.05	9.15 9.20 9.30	18.25 18.35 18.35	36 28 28	9.20 9.35 9.10	9.30 9.15 8.90	18.50 18.50 18.00	24 24 40	9.40 9.35 9.00	9.35 9.45 9.10	18.75 18.80 18.10	13 10 39	55.20 52.80 52.65	55.55 54.25 53.55	110.75 107.05 106.20	19 45 47	
9.00	9.05	18.05	43	8.85	8.80	17.65	48	7.65	8.45	16.10	53	51.25	53.15	104.40	49	
8.95	8.90	17.85	55	8.50	8.95	17.45	52	6.75	7.80	14.55	55	49.10	51.15	100.25	52	
8.90 9.00 8.80	9.00 9.25 9.10	17.90 18.25 17.90	50 36 50	9.35 9.25 9.10	8.60 9.15 9.30	17.95 18.40 18.40	41 28 28	9.30 9.40 9.15	9.20 9.40 8.75	18.50 18.80 17.90	28 10 44	54.50 53.80 53.85	52.15 54.60 53.70	106.65 108.40 107.55	46 32 40	
8.65 8.90	8.90 8.70	17.55 17.60	58 57	9.15 8.75	9.15 8.90	18.30 17.65	33 48	9.15 8.95	9.05 8.80	18.20 17.75	36 48	54.60 51.95	53.25 51.20	107.85 103.15	38 50	
9.00 9.20	9.20 9.35	18.20 18.55	39 11	9.20 9.40	9.10 9.25	18.30 18.65	33 21	9.20 9.45	8.25 8.45	17.45 17.90	51 44	53.50 55.25	53.80 54.90	107.30 110.15	44 24	
8.15 8.45 8.35	8.05 7.20 8.15	16.20 15.65 16.50	62 63 60	7.50 7.20 6.25	600 5.50 7.10	13.50 12.70 13.35	61 63 62	5.80 8.20 4.00	5.75 1.50 6.50	11.55 9.70 10.50	59 61 60	39.75 35.60 35.35	37.60 29.95 41.75	77.35 65.55 77.10	61 63 62	
9.00	9.40	18.40	23	9.30	8.50	17.80	46	9.25	9.20	18.45	29	54.55	54.45	109.00	30	
9.00 8.60	8.90 8.85	17.90 17.45	50 59	7.65 7.40	7.15 7.95	14.80 15.35	60 58	9.05 8.50	8.90 8.70	17.95 17.20	43 52	50.35 49.00	50.50 50.80	100.85 99.80	51 53	
9.20 9.25	9.30 9.20	18.50 18.45	16 19	9.40 8.80	9.30 9.05	18.70 17.85	16 43	9.05 9.20	8.75 8.85	17.80 18.05	47 40	54.25 52.25	54.15 53.90	108.40 106.15	32 48	










 ${\it Lind fors \ of \ Finland}.$ 

John Beckner of U.S.A.



Pritam Singh of India.



# FEDERATION INTERNATIONALE DE GYMNASTIQUE

# TECHNICAL COMMITTEE (WOMEN)

President :Berthe Villancher (France)Vice-President :Valerie Herpich (Hungary)Secretary :Andreina Gotta (Italy)Members :U. St. Ljunggren (Sweden)

T. Demidenko (U.S.S.R.)

#### JURY OF APPEAL

Pierre Hentges (*Luxembourg*) Berthe Villancher (*France*) Andreina Gotta (*Italy*) U. St. Ljunggren (*Sweden*)

#### **JUDGES**

T. Bertoni (Italy)
A. Chefer (U.S.S.R.)
L. Costa (Rumania)
G. Danyi (Hungary)
M. Gable (U.S.A.)
M. H. Miller (U.S.A.)
Z. Pohnertova (Czechoslovakia)
F. Rosati (Italy)
A. Stroescu (Rumania)
J. Skirlinska (Poland)

Z. Kovács (Hungary)

M. Siroka (Czechoslovakia)

J. Kurzanka (Poland) M. Yoshida (Japan)

#### ARENA MANAGER

Dr. W. D. Curtis

Management Committee: T. H. Morris, J. R. Carey, W. R. Davies

Chief Scorer: J. M. Evans
O.I.C. Floor Apparatus: W. H. Wilson
Equipment Officer: K. D. Eltham

#### THERE WERE THE FOLLOWING COMPETITIONS

A. Team Competitions-

Nine exercise competition
Team exercise with portable apparatus

B. Individual Competitions-

Eight exercises combined

Beam

Asymmetrical Bars


Long Horse

Free Standing Exercise.

Each nation was allowed to enter one team of eight gymnasts of whom not more than six participated in all the exercises. The result in the team competition was decided by adding the five best scores obtained in each individual exercise of the competition, plus the score obtained in the combined exercise with portable apparatus.

A nation which could not or did not want to enter a complete team was allowed to enter one to three gymnasts, participating separately in the individual events.

The competitions were held from 3rd December to 7th December.



The Hungarian team, winners of the portable apparatus event.

#### TEAM COMPETITIONS

### 9 EXERCISES COMBINED

Previous Olympic Winners

1928 Holland 1936 Germany

1948 Czechoslovakia 1952 U.S.S.R.

There were 82 entries from 11 nations; 54 participants from 9 nations.

noints
points
444.80
443.50
438.20
436.50
435.366
433.666

### TEAM EXERCISE WITH PORTABLE APPARATUS

Previous Olympic Winner 1952 Sweden

1	HUNGARY	points
1.		75.20 74.20
2.	SWEDEN	74.20
3.	POLAND	
_	U.S.S.R.	74.00
5.	Rumania	73.40
6.	Japan	73.20

1 L. LATYNINA
2 A. KELETI
3 S. MOURATOVA
4 O. Tass
E. Leustean
6. T. Manina

# INDIVIDUAL COMPETITIONS

74.933

74.633 74.466

74.366 74.366

74.233

### 8 EXERCISES COMBINED

Previous Olympic Winner 1952 M. Gorohovskaja U.S.S.R.

There were 90 entries from 16 nations ; 65 participants from 15 nations.  ${\tt points}$ 

U.S.S.R. Hungary U.S.S.R.

Hungary

Rumania U.S.S.R.

#### **BEAM**

Previous Olympic Winner 1952 N. Botsharova U.S.S.R.

1. A. KELETI	Hungary	points 18.80
2	Czechoslovakia	18.633
<sup>2</sup> . T. MANINA	U.S.S.R.	18.633
₁ ∫A. Marejková	Czechoslovakia	18.533
4. L. Latynina	U.S.S.R.	18.533
6. E. Leustean	Rumania	18.50

#### FREE STANDING EXERCISE

Previous Olympic Winner 1952 A. Keleti .. Hungary

		points
1 A. KELETI	Hungary	18.733
L. LATYNINA	U.S.S.R.	18.733
3 E. LEUSTEAN	Rumania	18.70
E. Bosáková	Czechoslovakia	18.566
4. K. Tanaka	Japan	18.566
S. Mouratova	U.S.S.R.	18.566

### ASYMMETRICAL BARS

Previous Olympic Winner 1952 M. Korondi .. Hungary

1. A. KELETI	Hungary	points 18.966
2. L. LATYNINA	U.S.S.R.	18.833
3. S. MOURATOVA	U.S.S.R.	18.80
4. E. Bosáková	Czechoslovakia	18.733
<ol><li>H. Rakoczy</li></ol>	Poland	18.70
6. O. Tass	Hungary	18.633
<sup>6.</sup> A. Kertész	Hungary	18.633

#### VAULTING HORSE


Previous Olympic Winner

1952 E. Kalintshuk .. U.S.S.R.

1/32 L. IXU	C.D.D.	11.
		points
1. L. LATYNINA	U.S.S.R.	18.833
2. T. MANINA	U.S.S.R.	18.80
, JO. TASS	Hungary	18.733
3. O. TASS A. S. COLLING	Sweden	18.733
5. S. Mouratova	U.S.S.R.	18.666
6. E. Leustean	Rumania	18.633

Sofia Mouratova of U.S.S.R.





Larisa Latynina of U.S.S.R.

# XVI OLYMPIAD

# TEAM RESULTS ON

# 1. U.S.S.R.

_		Free Standing	Exercise		Beam				
	Comp.	Vol.	Total	Place	Comp.	Vol.	Total	Place	
1. T. Manina 2. L. Latynina 3. S. Mouratova 4. L. Kalinina 5. P. Astakhova 6. L. Egorova	9.20 9.266 9.30 9.266 9.166 9.00	9.266 9.466 9.266 9.166 9.233 9.466	18.466 18.733 18.566 18.433 18.40 18.466	9 1 4 11 13 9	9.233 9.30 9.166 8.90 9.066 9.10	9.40 9.233 9.266 9.10 9.10 9.366	18.633 18.533 18.433 18.00 18.166 18.466	2 4 10 21 13 7	
Total (5)	46.198	46.697	92.895		45.865	46.365	92.23		

# 2. HUNGARY

1. A. Keleti	9.266	9.466	18.733	1	9.433	9.366	18.80	1
2. M. Korondi	9.033	9.10	18.133	25	9.266	9.20	18.466	7
3. O. Tass	9.266	9.266	18.533	7	9.233	9.233	18.466	7
4. A. Kertész	9.066	8.966	18.033	34	9.30	8.666	17.966	23
5. A. Bodó	9.166	8.933	18.10	30	9.066	9.066	18.133	16
6. K. Gulyás	8.966	9.10	18.066	33	9.066	9.033	18.10	19
Total (5)	45.797	45.898	91.695		46.298	45.898	92.196	

# 3. RUMANIA

<ol> <li>G. Hurmuzachi</li> <li>S. Inovan</li> <li>E. Leustean</li> <li>E. Margarit</li> <li>E. Sacalici</li> <li>E. Vatasoiu</li> </ol>	9.266	9.166	18.433	11	8.933	8.833	17.766	29
	9.133	9.066	18.20	20	9.10	9.166	18.266	11
	9.266	9.433	18.70	3	9.30	9.20	18.50	6
	9.166	9.166	18.333	17	8.833	8.80	17.633	30
	9.066	9.033	18.10	30	8.966	8.333	17.30	44
	8.833	8.866	17.70	50	9.10	9.133	18.233	12
Total (5)	45.897	45.864	91.761		45.399	45.132	90.531	

# 4. POLAND

1. H. Rakoczy 2. N. Kot 3. D. Jokiel 4. D. Nowak-Stachow 5. B. Slizowska 6. L. Szczerbinska	9.133 9.133 8.333 8.70 8.933 8.833	9.233 9.233 9.033 9.133 8.80 8.90	18.366 18.366 17.366 17.833 17.733	14 14 59 42 47	9.033 9.10 8.833 8.633 8.70 8.866	9.10 9.066 9.033 8.933 8.633 8.766	18.133 18.166 17.866 17.566 17.333 17.633	16 13 26 33 43 30
Total (5)	44.732	45.532	90.264		44.532	44.898	89.43	

# **DIFFERENT APPARATUS**

	Asymmetric	al Bars			Vaulting	Horse		E	eight Exercises	Combined	
Comp.	Vol.	Total	Place	Comp.	Vol.	Total	Place	Comp.	Vol.	Total	Place
9.00 9.233 9.30 9.033 9.20 8.833	9.333 9.60 9.50 9.233 9.366 9.30	18.333 18.833 18.80 18.266 18.566 18.133	16 2 3 18 9 24	9.466 9.433 9.50 9.20 8.733 9.20	9.333 9.40 9.166 8.133 8.833 9.266	18.80 18.833 18.666 17.333 17.566 18.466	2 1 5 56 50 9	36.90 37.233 37.266 36.40 36.166 36.133	37.333 37.70 37.20 35.633 36.533 37.40	74.233 74.933 74.466 72.033 72.70 73.533	6 1 3 21 17 10
45.766	47.099	92.865		46.799	45.998	92.797		184.628	186.161	370.80	
						Team exerc	ise with	portable a	pparatus	74.00	3
						Nine exerci	ses com	bined		444.80	1
9.533 9.10 9.366 9.333 9.233 9.00	9.433 9.40 9.266 9.30 9.166 9.133	18.966 18.50 18.633 18.633 18.40 18.133	1 12 6 6 6 13 24	8.833 8.90 9.166 8.766 9.066 8.866	9.30 9.333 9.566  9.20 9.033	18.133 18.233 18.733 8.766 18.266 17.90	23 16 3 64 13 40	37.066 36.30 37.033 36.466 36.533 35.90	37.566 37.033 37.333 26.933 36.355 36.30	74.633 73.333 74.366 63.40 72.90 72.20	2 12 4 61 14 18
46.565	46.565	93.13	••	44.831	46.432	91.263		183.491	184.793	368.30	
			11		1	Team exerc	ise with	portable a	pparatus	75.20	1
						Nine exerci	ses com	bined		443.50	2
9.033 9.10 9.466 8.833 8.90 8.966	9.233 9.066 9.066 9.10 9.033 9.133	18.266 18.166 18.533 17.933 17.933 18.10	18 22 10 29 29 29 26	8.966 9.10 9.266 8.933 8.866 8.90	9.30 9.166 9.366 9.20 9.233 9.166	18.266 18.266 18.633 18.133 18.10 18.066	13 13 6 23 27 30	36.20 36.433 37.30 35.766 35.80 35.80	36.533 36.466 37.066 36.266 35.633 36.30	72.733 72.90 74.366 72.033 71.433 72.10	16 14 4 21 30 20
45.465	45.598	91.063	••	45.165	46.265	91.43		181.926	182.879	364.80	
						Team exerci	ise with	portable ap	pparatus	73.40	5
						Nine exercis	ses com	bined		438.20	3
9.166 9.266 8.966 9.166	9.533 9.333 9.233 9.366 9.066	18.70 18.60 18.20 18.533 17.90 17.20	5 8 20 10 32 48	9.233 9.333 9.133 8.966 8.833 9.033	9.266 9.166 9.10 8.90 8.733 8.70	18.50 18.50 18.233 17.866 17.566 17.733	7 7 16 42 50 48	36.566 36.833 35.266 35.466 35.30 35.166	37.133 36.80 36.40 36.333 35.233 35.133	73.70 73.633 71.666 71.80 70.533 70.30	8 9 27 25 45 47
8.833 8.433	8.766	17.20	40								
	8.766 46.531	91.928		45.698	45.165	90.863		180.359	182.485	362.50	

Nine exercises combined

4

436.50

# TEAM RESULTS ON

# 5. CZECHOSLOVAKIA

		Free Standing	Exercise	Beam				
	Comp.	Vol.	Total	Place	Comp.	Vol.	Total	Place
<ol> <li>E. Bosáková</li> <li>A. Marejková</li> <li>M. Brdicková</li> <li>A. Reichová</li> <li>M. Sínová</li> <li>V. Drazdiková</li> </ol>	9.233 9.20 8.766 8.933 9.00 9.033	9.333 9.166 8.766 8.50 8.933 8.866	18.566 18.366 17.533 17.433 17.933 17.90	4 14 53 57 37 38	9.30 9.30 8.80 8.60 8.566 8.766	9.333 9.233 8.766 8.90 8.90 9.033	18.633 18.533 17.566 17.50 17.466 17.80	2 4 33 36 38 28
Total (5)	45.399	45.064	89.463		44.766	45.399	90.165	

### 6. JAPAN

<ol> <li>M. Ikeda</li> <li>K. Tanaka</li> <li>K. Sogabe</li> <li>K. Kubota</li> <li>S. Seki</li> <li>C. Sakashita</li> </ol>	9.10	9.133	18.233	18	9.033	8.40	17.433	39
	9.30	9.266	18.566	4	9.266	8.733	18.00	21
	9.033	9.10	18.133	25	9.066	9.10	18.166	13
	8.90	9.066	17.966	35	8.966	9.10	18.066	20
	8.966	9.00	17.966	35	9.10	8.40	17.50	36
	9.033	9.133	18.166	22	8.966	9.166	18.133	16
Total (5)	45.432	45.698	91.130		45.431	44.499	89.93	

# 7. ITALY

1. E. Calsi 2. M. Cicognani 3. R. Cicognani 4. L. Lagorara 5. E. Lagorara 6. L. Reali	8.80	8.766	17.566	52	9.00	8.933	17.933	24
	9.166	9.00	18.166	22	9.033	8.10	17.133	47
	8.666	9.20	17.866	39	8.566	8.866	17.433	39
	8.70	8.833	17.533	53	8.566	8.566	17.133	47
	8.633	9.033	17.666	51	8.633	8.666	17.30	44
	8.50	8.966	17.466	56	8.70	8.70	17.40	41
Total (5)	43.965	45.032	88.997		43.932	43.731	87.663	

# 8. SWEDEN

<ol> <li>AS. Colling</li> <li>K. Lindberg</li> <li>E. Ronstrom</li> <li>E. Berggren</li> <li>D. Hedberg</li> <li>M. Karlén</li> </ol>	9.066	9.10	18.166	22	8.60	8.80	17.40	41
	9.033	8.833	17.866	39	8.266	8.966	17.233	46
	9.133	9.10	18.233	18	8.166	8.733	16.90	50
	8.966	8.833	17.80	44	8.00	8.866	16.866	52
	9.266	9.233	18.50	8	8.466	7.933	16.40	56
	9.00	9.133	18.133	25	8.033	8.866	16.90	50
Total (5)	45.498	45.399	90.897		41.531	44.231	85.762	

# **DIFFERENT APPARATUS—continued**

	Asymmetrica	al Bars			Vaulting	Horse		E	Eight Exercises	Combined	
Comp.	Vol.	Total	Place	Comp.	Vol.	Total	Place	Comp.	Vol.	Total	Place
9.40 9.10 8.966 8.90 9.20 8.733	9.333 9.266 9.033 9.033 9.00 9.033	18.733 18.366 18.00 17.933 18.20 17.766	4 14 28 29 20 35	9.00 9.133 8.866 9.00 9.033 9.00	9.166 9.10 8.866 9.00 9.166 8.866	18.166 18.233 17.333 18.00 18.20 17.866	22 16 48 35 20 42	36.933 36.733 35.40 35.433 35.80 35.533	37.166 36.766 35.433 35.433 36.00 35.80	74.10 73.50 70.833 70.866 71.80 71.333	7 11 40 39 25 32
45.566	45.698	91.264		45.166	45.298	90.464		180.897	181.459	362.356	
						Team exerc	ise with	portable ap	pparatus	73.00	7
						Nine exerci	ses con	nbined		435.356	5
8.966 9.033 8.433 8.666 8.533 8.70	9.20 9.266 8.966 8.866 9.133 9.00	18.166 18.30 17.40 17.533 17.666 17.70	22 17 45 42 41 38	9.133 9.133 9.066 8.733 9.00 8.80	8.933 9.10 9.066 8.833 8.866 8.70	18.066 18.233 18.133 17.566 17.866 17.50	30 16 23 50 42 54	36.233 36.733 35.60 35.266 35.60 35.50	35.666 36.366 36.233 35.866 35.40 36.00	71.90 73.10 71.833 71.133 71.00 71.50	23 13 24 34 35 29
43.898	45.565	89.463		45.132	44.798	89.930		179.893	180.56	360.453	
	1	1	П	I.		Team exerc	ise with	n portable aj	pparatus	73.20	6
						Nine exerci	ses con	nbined		433.653	6
8.70 8.90 8.566 8.433 8.533 8.766	9.00 8.966 8.866 8.666 8.90 9.10	17.70 17.866 17.433 17.10 17.433 17.866	38 33 43 50 43 33	8.70 9.066 8.733 8.80 8.933 9.00	8.833 9.366 9.30 9.133 9.366 9.20	17.533 18.433 18.033 17.933 18.30 18.20	53 10 32 39 12 20	35.20 36166 34.533 34.50 34.733 34.966	35.533 35.433 36.233 35.20 35.966 35.966	70.733 71.60 70.766 69.70 70.70 70.933	43 28 42 50 44 37
43.465	44.832	88.297		44.532	46.365	90.897		175.894	179.960	355.854	
		1		1		Team exerc	ise with	portable aj	pparatus	72.80	8
						Nine exerci	ses con	nbined		428.654	7
8.333 8.10 8.70 8.533 8.066 7.966	8.766 8.70 9.00 8.80 9.066 7.766	17.10 16.80 17.70 17.333 17.133 15.733	50 54 38 46 49 62	9.433 8.866 8.90 9.10 9.20 8.966	9.30 9.266 9.20 8.866 9.233 9.066	18.733 18.133 18.10 17.966 18.433 18.033	3 23 27 38 10 32	35.433 34.266 34.90 34.60 35.00 33.966	35.966 35.766 36.033 35.366 35.466 34.833	71.40 70.033 70.933 69.966 70.466 68.80	31 48 37 49 46 53
41.732	44.332	86.064		45.599	46.065	91.664		174.36	180.027	354.40	
	1	1	+	-	+	Team exerc	ise with	n portable a	pparatus	74.20	2
						Nine exerci	ses con	nbined		428.60	8

# TEAM RESULTS ON

# 9. U.S.A.

		Free Standing	Exercise	Beam				
	Comp.	Vol.	Total	Place	Comp.	Vol.	Total	Place
1. M. E. Davis 2. D. Fuchs 3. J. H. Howe 4. J. J. Klein 5. J. M. Racek 6. S. Ruddick	9.10 8.966 8.733 8.90 8.766 9.10	9.033 8.833 8.333 8.533 9.066 8.433	18.133 17.80 17.066 17.433 17.833 17.533	25 44 60 57 42 53	8.633 8.30 8.466 8.366 8.60 8.333	8.966 6.633 8.40 8.733 7.733 8.133	17.60 14.933 16.866 17.10 16.333 16.466	32 63 52 49 58 55
Total (5)	44.832	43.898	88.73		42.398	41.965	84.363	

# **INDIVIDUAL**

Australia I. Fraser W. J. Nicholls B. Cunningham	8.766 7.766 8.266	7.933 7.933 7.666	16.70 15.70 15.933	61 64 62	8.20 8.333 7.966	7.533 8.033 6.233	15.733 16.366 14.20	62 57 64
Bulgaria T. D. Stantcheva I. N. Doljova S. P. Tarpova	9.066 8.80 9.00	9.066 9.00 9.10	18.133 17.80 18.10	25 44 30	8.366 8.80 8.70	9.20 9.066 8.133	17.566 17.866 16.833	33 26 54
Canada E. J. Russell	9.00	9.20	18.20	20	8.666	7.0	15.766	61
France D. Sicot J. Dieudonne	8.70	9.033	17.733	47 	8.90 	9.00	17.90	25
Gt. Britain and N. Ireland M. Hirst	8.566	7.20	15.766	63	7.733	8.166	15.90	60
Luxembourg A. Krier	8.966	8.90	17.866	39	7.433	8.533	15.966	59




The Polish team.

# **DIFFERENT APPARATUS—continued**


	Asymmetric	al Bars		Vaulting Horse				Eight Exercises Combined				
Comp.	Vol.	Total	Place	Comp.	Vol.	Total	Place	Comp.	Vol.	Total	Place	
8.533 8.50 8.50 8.233 8.266 8.80	7.70 8.50 8.50 8.233 8.033 8.533 41.799	16.233 17.00 17.00 16.466 16.30 17.333 84.398	59 52 52 56 57 46	8.633 8.966 8.60 8.633 8.90 8.933	8.333 9.033 7.666 8.666 9.133 8.866	16.966 18.00 16.266 17.30 18.033 17.80 88.096	58 35 59 57 32 46	34.90 34.733 34.30 34.133 34.533 35.166	34.033 33.00 32.90 34.166 33.966 33.966	68.933 67.733 67.20 68.30 68.50 69.133	52 57 58 55 54 51	
								n portable ap	pparatus	67.60	9	
						Nine exerci	ses con	nbined		413.20	9	

# **GYMNASTS**


8.00 6.866 7.933	7.633 7.966 8.233	15.633 14.833 16.166	63 64 60	7.733 5.933 7.80	6.633 7.70 7.60	14.366 13.633 15.40	62 63 61	32.70 28.90 31.966	29.733 31.633 29.733	62.433 60.533 61.70	62 64 63
8.733 9.10 8.866	9.033 9.266 9.166	17.766 18.366 18.033	35 14 27	8.933 8.90 8.90	8.866 9.20 9.10	17.80 18.10 18.00	46 27 35	35.10 35.60 35.466	36.166 36.533 35.50	71.266 72.133 70.966	33 19 36
7.966	8.166	16.133	61	9.00	8.833	17.833	45	34.633	33.30	67.933	56
8.766 8.266	9.00	17.766 8.266	35 65	8.40	9.00	17.40	55	34.766 8.266	36.033	70.80 8.266	41 65
8.10	8.166	16.266	58	8.966	8.933	17.90	40	33.366	32.466	65.833	60
8.20	8.40	16.60	55	8.033	7.80	15.833	60	32.633	33.633	66.266	59




The Swedish team.



Eva Bosáková (Czechoslovakia), winner of Silver Medal for beam.



Helena Rakoczy of Poland.





Keiko Tanaka of Japan.

Victors in the vaulting horse. From left—Olga Tass of Hungary, Swedish Ann.Sofi Colling (equal third), and Russia's Larisa Latynina and Tamara Manina, first and second.





### INTERNATIONAL HOCKEY FEDERATION

President: L. J. Quarles van Ufford (Holland) Hon. Secretary. General: René Frank (Belgium)

#### AUSTRALIAN HOCKEY ASSOCIATION

President: Major.General R. Kendall Hon. Secretary: J. H. Powell

#### GROUND JURY

President: René Frank (Belgium)

#### **MEMBERS**

H. Cormie (Australia) D. O. Light (Gt. Britain and N. Ireland)

M. G. Cowlishaw (Gt. Britain and N. Ireland) F. McNab (Australia) B. L. Gupta (India) N. Marshall (Australia)

H. Hoist (Denmark) W. H. Down (New Zealand)

M. Jensen (Australia)

### JURY OF APPEAL

President: L. J. Quarles van Ufford (Holland)

#### **MEMBERS**

P. Leroi (France) Basir Ali Shaikh (Pakistan) P. Reinberg (Germany) Naval Tata (India)

W. Rothwell (Australia) O. P. Wood (Australia)

#### ARENA MANAGER

F. H. Levy

#### ASSISTANT ARENA MANAGERS

A. B. Hardham Professor L. J. Ray

#### REFEREES

K. Aryaduray (Malaya) L. La Mothe (Australia)

Mahan Singh (Kenya) A. Atkins (Australia)

R. W. Moyse (Australia) A. G. Cowan (Australia) M. G. Cowlishaw (Gt. Britain and N. Ireland) J. McDowell (Australia)

E. L. Nack (Germany) V. T. Duray (Malaya) B. N. Ghosh (India) W. A. Scott (New Zealand)

Gian Singh (India) F. Staake (Germany)

K. Hamilton (New Zealand) N. W. Symons (Australia) K. Wilson (Australia) R. Hansen (Australia)

J. D. Tizard (New Zealand) Harbail Singh (India)

# HOCKEY

The late withdrawal of Holland from the Games reduced the number of teams participating in the hockey tournament to twelve. This withdrawal came as a great disappointment.

With the number of competing teams reduced, the draw had to be recast. The new draw provided for three preliminary groups, each consisting of four teams.

In the first, India seeded No. 1, was grouped with Singapore (10), Afghanistan (11) and U.S.A. (12). In the second, Great Britain and Northern Ireland, ranked No. 2, was grouped with Australia (7), Malaya (8) and Kenya (9). The third group consisted of Pakistan (3), Germany (4), Belgium (5) and New Zealand (6).

India was untroubled in winning the first group, and in doing so disposed of Afghanistan 14 goals to nil, U.S.A. 160–0 and Singapore 6–0.

The tussle for top honours in the second group however was much closer. Great Britain and Northern Ireland, which finally won the right to play in the semi-finals, had a difficult passage indeed. Both Malaya and Kenya held the British to very even drawn games. It then became necessary for Great Britain and Northern Ireland to overcome Australia to enter the finals, Australia previously having accounted for both Malaya and Kenya.



Belgium goalkeeper, Van Leer, clears a New Zealand attack.



An incident during the first match between Gt. Britain and N. Ireland and Australia.

Great Britain and Northern Ireland, in an exciting tense game, managed to defeat Australia by a narrow margin. With both nations level on points a replay was ordered by officials. This took place on the following day and a win resulted for Great Britain and Northern Ireland 1.0, thus enabling them to participate in the semi-finals.

Pakistan and Germany qualified for the semi-finals from the third group. Pakistan did so by defeating Belgium 2.0, New Zealand 5.1 and by drawing with Germany.

Germany very nearly lost her chance in the first game. New Zealand ran away to a 3.0 lead at half-time and the game seemed over. However, the Germans played phenomenal hockey to recover and eventually won the struggle 5.4. Two scoreless draws against Belgium and Pakistan were sufficient to carry the Germans into the semi-finals.

#### The Semi-Finals

The first game between India and Germany did not at any stage produce great hockey. This was because the Germans, with a heavily packed and well drilled defence, never allowed the Indian forwards room to manoeuvre. Try as they might, the clever Indians who in the three previous games had scored 36 goals, could not penetrate the wall of German players until late in the second half, when a great effort produced the winning and only goal of the match.

In the second semi-final, the most brilliant hockey seen during the whole of the Games was displayed by Pakistan and Great Britain and Northern Ireland. The warm sunshine and the perfect conditions of the playing field in the Main Stadium enabled the two teams to bring out all the best and finest points of the game.

The British, perhaps inspired by the presence of the Duke of Edinburgh, regained lost touch and fought the match every inch of the way. Pakistan, however, answered every challenge and in a highly exciting finish won the match by the narrowest of margins, 3.2.

# The Final

No one perhaps was surprised when India won the final, 1 goal to 0 against Pakistan, to gain its sixth successive hockey victory. Entering the final with the spectacular goal average of 36 goals to nil, the Indians were the justifiable favourites. At the same time, few hockey followers had anticipated that Pakistan would be able to press the champions as closely as they did in that final game.

The nimbleness and clever and deft stick work shown by the Pakistani forwards surprised even their opponents. Some of the Pakistani players showed that they have come very close to equalling the uncanny ball control which is an integral part of all top Indian players.





A tussle for the ball between Afghanistan and Singapore.

Whether or not Pakistan and other leading hockey nations have reached the stage where they can put an end to India's supremacy remains to be seen. Many experienced judges, however, are firm in their conviction that the disparity between India and her challengers has been greatly reduced.

To European nations, the playing ability of Australia and New Zealand, both participating in their first Olympic hockey tournament, came as a big surprise. Although lacking the finesse and control of India and Pakistan, the trapping ability, speed, fighting spirit and stamina of both these young nations created a lasting impression.

Australia, seeded seventh, raised its status to fifth, whilst New Zealand was able to retain sixth ranking position ahead of Belgium which dropped from fifth to seventh.

In addition to Australia and New Zealand, three nations participated in their first Olympic hockey tournament. They were Malaya, Singapore and Kenya. All three showed enough promise to be worthy competitors at future Olympic Games. From their performances the International Hockey Federation will be in an infinitely better position to arrive at the rankings to be effective at the Olympic Games to be held at Rome in 1960.

# Previous Olympic Winners

Great Britain Great Britain 1908 1920 1928 1932 India India 1936 India 1948 1952 India India

There were 200 entries from 12 nations; 163 participants from 12 nations.

# TIME-TABLE AND SUMMARY

Date	Time	Match	Score
Friday, 23rd November	11.30 a.m.	Gt. Britain and N. Ireland v. Malaya	2.2
	2.30 p.m.	Australia v. Kenya	2.0
	4.00 p.m.	Pakistan v. Belgium	2.0
Saturday, 24th November	2.30 p.m.	Germany v. New Zealand	5.4
	4.00 p.m.	Gt. Britain and N. Ireland v. Kenya	1.1
Monday, 26th November	11.30 a.m.	Singapore v. U.S.A.	6.1
	2.30 p.m.	India v. Afghanistan	14.0
	4.00 p.m.	Australia v. Malaya	3.2
Tuesday, 27th November	2.30 p.m.	Pakistan v. New Zealand	5.1
	4.00 p.m.	Germany v. Belgium	0.0
Wednesday, 28th November	11.30 a.m.	Singapore v. Afghanistan	5.0
	2.30 p.m.	India v. U.S.A.	16.0
	4.00 p.m.	Malaya v. Kenya	1.1
Thursday, 29th November	2.30 p.m.	Pakistan v. Germany	0.0
	4.00 p.m.	New Zealand v. Belgium	3.0
Friday, 30th November	11.30 a.m.	India v. Singapore	6.0
	2.30 p.m.	Afghanistan v. U.S.A.	5.1
	4.00 p.m.	Gt. Britain and N. Ireland v. Australia	2.1
Saturday, 1st December	2.00 p.m.	Gt. Britain and N. Ireland v. Australia (Match for 1st and 2nd placings in Group B)	1.0
	SE	MI-FINALS	
Monday, 3rd December	2.30 p.m.	India v. Germany	1.0
	4.00 p.m.	Pakistan v. Gt. Britain and N. Ireland	3.2
		FINALS	
Thursday, 6th December	2.30 p.m.	Germany v. Gt. Britain and N. Ireland (Match for 3rd and 4th placings)	3.1
Thursday, 6th December	4.00 p.m.	India v. Pakistan (Match for 1st and 2nd placings)	1.0

# **PLACINGS**

- 1. INDIA
- 2. PAKISTAN 3. GERMANY
- 4. Gt. Britain and N. Ireland

# PRELIMINARY ROUND

# GROUP A

Singapore (6) d. U.S.A. (1) (Half-time : 3.1)

Singapore: H. A. H. Abdullah, R. W. Mosbergen, E. J. Doraisamy, W. D. Hay, S. Vellupillai, V. Devadas, B. M. Coutts, A. Vijiaratnam, P. M. Pennefather, O. J. De Rozario, M. G. Wright.

U.S.A.: K. Ucko, W. W. Stude, T. H. Leegstra, R. Whittelsberger, G. Kruize, F. A. Ucko, E. N. Black, H. B. Marcoplos, J. C. Jongeneel, K. Orban, J. Rote.

Referees: L. La Mothe (Australia), R. W. Moyse (Australia).

#### GROUP A-continued.

## India (14) d. Afghanistan (0) (Half-time: 3.0)

India: S. Laxman, Bakshish Singh, R. S. Gentle, L. W. Claudius, Amir Kumar, G. Perumal, S. Charles, Gurdev Singh, Balbir Singh, Udham Singh, R. S. Bhola.

Afghanistan: Ahmad Shah, Abdul Kadir, Nour Ullah, Nasrullah, Din Mohd, M. Yahya, Jahan Gul, Mohd Anees, Bakhteyar Gul, Mohd Amin, Salah.ud.Din.

Referees: A. Atkins (Australia), R. Hansen (Australia).

### Singapore (5) d. Afghanistan (0) (Half-time: 4-0)

Singapore: H. A. H. Abdullah, R. W. Mosbergen, E. J. Doraisamy, W. D. Hay, S. Vellupillai, V. Devadas, F. Ferandez, Chai Hon Yan, P. M. Pennefather, O. J. De Rozario, B. M. Coutts.

Afghanistan: Ahmad Shah, Abdul Kadir, Ramazan, Nasrullah, Din Mohd, Nour Ullah, Jahan Gul, Mohd Anees, Bakhteyar Gul, Mohd Amin, M. Yahya.

Referees: N. W. Symons (Australia), K. Wilson (Australia).

## India (16) d. U.S.A. (0) (Half-time: 6-0)

India: R. Francis, Balkishan Singh, R. S. Gentle, L. W. Claudius, A. S. Bakshi, Hari Pal, S. Charles, Gurdev Singh, Hardyal Singh, Udham Singh, Raghbir Lal.

U.S.A.: K. Ucko, W. W. Stude, G. Kruize, H. C. Clifford, F. A. Ucko, R. Whittelsberger, S. Harris, H. B. Marcoplos, K. Orban, J. Rote, E. N. Black.

Referees: Mahan Singh (Kenya), W. A. Scott (New Zealand).

### India (6) d. Singapore (0) (Half-time: 3-0)

India: S. Laxman, Balkishan Singh, R. S. Gentle, L. W. Claudius, Amir Kumar, G. Perumal, S. Charles, Gurdev Singh, Udham Singh, Hardyal Singh, R. S. Bhola.

Singapore: H. A. H. Abdullah, R. W. Mosbergen, E. J. Doraisamy, W. D. Hay, S. Vellupillai, V. Devadas, F. Ferandez, A. Vijiaratnam, P. M. Pennefather, O. J. De Rozario, B. M. Coutts.

Referees: L. La Mothe (Australia), V. T. Duray (Malaya).

#### Afghanistan (5) d. U.S.A. (1) (Half-time: 2.1)

Afghanistan: Ahmad Shah, Abdul Kadir, Ramazan, Nasrullah, Din Mohd, Nour Ullah, Jahan Gul, Mohd Anees, Bakhteyar Gul, M. Yahya, Salah.ud.Din.

U.S.A.: K. Ucko, W. W. Stude, T. H. Leegstra, H. C. Clifford, G. Kruize, R. Whittelsberger, F. A. Ucko, H. B. Marcoplos, J. C. Jongeneel, K. Orban, J. Rote.

Referees: A. G. Cowan (Australia), R. W. Moyse (Australia).

#### GROUP B

# Gt. Britain and N. Ireland (2) drew with Malaya (2) (Half-time: 1.1)

**Gt. Britain and N. Ireland**: D. D. Archer, J. A. Strover, D. J. Carnill, J. A. Cockett, F. H. Davis, A. J. Robinson, G. M. Cutter, N. M. Forster, D. F. Thomas, J. V. Conroy, M. O. Doughty.

Malaya: Nadarajah, Shanmuganathan, Chua Eng Cheng, P. S. Sankey, M. F. Shepherdson, G. D. Toft, Devendran, Chua Eng Kim, T. Lawrence, A. Karim, Sheikh Ali.

Referees: Gian Singh (India), W. A. Scott (New Zealand).

# Australia (2) d. Kenya (0) (Half-time: 1.0)

Australia: L. H. Hailey, A. J. Barblett, D. W. Spackman, K. M. Carton, K. Leeson, D. A. Kemp, R. E. Whiteside, I. R. Dick, M. G. Pearce, E. R. Pearce, G. C. Pearce.

Kenya: R. J. H. Frank, A. Vaz, Balbir Singh Sidhu, R. S. P. Dalgado, Surjeet Singh Deol, Tejinder Singh Rao, Gursaran Singh Sehmi, Tejparkash Singh Brar, R. A. D'Souza, Hardev Singh Kular, A. E. Mendonca.

Referees: E. L. Nack, (Germany), K. Hamilton (New Zealand).

# Gt. Britain and N. Ireland (1) drew with Kenya (1) (Half-time: 1.1)

**Gt. Britain and N. Ireland**: D. D. Archer, J. A. Strover, D. J. Carnill, J. A. Cockett, F. H. Davis, A. J. Robinson, C. H. Dale, N. M. Forster, D. F. Thomas, J. V. Conroy, M. O. Doughty.

Kenya: R. J. H. Frank, A. Vaz, Balbir Singh Sidhu, R. S. P. Dalgado, Surjeet Singh Deol, Tejinder Singh Rao, M. E. Pereira, Tejparkash Singh Brar, W. K. Plenderleith, Hardev Singh Kular, A. E. Mendonca.

Referees: Harbail Singh (India), K. Hamilton (New Zealand).

# Australia (3) d. Malaya (2) (Half-time: 2.1)

Australia: L. H. Hailey, A. J. Barblett, D. W. Spackman, D. A. Kemp, K. Leeson, K. M. Carton, G. C. Pearce, E. R. Pearce, M. G. Pearce, I. R. Dick, R. E. Whiteside.

Malaya: Nadarajah, Shanmuganathan, Chua Eng Cheng, P. S. Sankey, M. F. Shepherdson, G. D. Toft, Hamzah, Chua Eng Kim, T. Lawrence, A. Karim, Sheikh Ali.

Referees: Gian Singh (India), B. N. Ghosh (India).



The Pakistan defence holds against the New Zealand attack.





Germany's goalkeeper fails to save against Gt. Britain and N. Ireland in the match to decide 3rd and 4th places.

An Indian shot misses the Pakistan goal.



#### GROUP B-continued.

# Malaya (1) drew with Kenya (1) (Half-time: 0-1)

Malaya: P. Van Huizen, Shanmuganathan, W. Vias, P. S. Sankey, S. Selvanayagam, M. F. Shepherdson, Gian Singh, Devendran, Chua Eng Kim, N. Arul, Sheikh Ali

Kenya: R. J. H. Frank, A. Vaz, Balbir Singh Sidhu, R. S. P. Dalgado, Surjeet Singh Deol, D. H. Coulson, M. E. Pereira, Tejparkash Singh Brar, W. K. Plenderleith, R. A. D'Souza, A. E. Mendonca.

Referees: E. L. Nack (Germany), F. Staake (Germany).

Gt. Britain and N. Ireland (2) d. Australia (1) (Half-time: 1-0)

Gt. Britain and N. Ireland: D. D. Archer, J. A. Strover, D. J. Carnill, J. A. Cockett, A. J. Robinson, S. H. Johnson, F. H. Scott, N. M. Forster, D. F. Thomas, J. V. Conroy, M. O. Doughty.

Australia: L. H. Hailey, A. J. Barblett, D. W. Spackman, D. A. Kemp, K. Leeson, K. M. Carton, G. C. Pearce, E. R. Pearce, M. G. Pearce, I. R. Dick, R. E. Whiteside.

Referees: Gian Singh (India), B. N. Ghosh (India).

MATCH TO DECIDE 1st AND 2nd PLACINGS IN GROUP B

Gt. Britain and N. Ireland (1) d. Australia (0) (Half-time: 0-0)

Gt. Britain and N. Ireland: D. D. Archer, J. A. Strover, D. J. Carnill, J. A. Cockett, A. J. Robinson, F. H. Davis, F. H. Scott, N. M. Forster, D. F. Thomas, J. V. Conroy, M. O. Doughty.

Australia: L. H. Hailey, D. W. Spackman, A. J. Barblett, K. M. Carton, K. Leeson, D. A. Kemp, R. E. Whiteside, I. R. Dick, M. H. Foley, E. R. Pearce, G. C. Pearce.

Referees: Gian Singh (India), B. N. Ghosh (India).

## GROUP C

Pakistan (2) d. Belgium (0) (Half-time: 1-0)

Pakistan : H. Zakir, Rahman Latif, Ghulam Rasul, A. Anwar, H. Mussarat, Noor Alam, A. Hamid, R. Habib, Ullah Muti, H. Akhtar, A. Nasir.

Belgium: J. Van Leer, J. Dubois, J. Enderle, J. Vanderstappen, R. Goossens, L. Decrop, F. Lorette, A. Muschs, Y. Freedman, A. Carbonnelle, R. Paternoster.

Referees: M. G. Cowlishaw (Gt. Britain and N. Ireland), J. McDowell (Australia).

Germany (5) d. New Zealand (4) (Half-time: 3-3)

Germany: A. Lücker, H. Nonn, G. Ullerich, G. Brennecke, W. Delmes, E. Ferstl, H. Dollheiser, H. Radzikowski, W. Nonn, H. Budinger, W. Rosenbaum.

New Zealand: D. M. Goldsmith, B. W. Johnston, R. K. H. Johansson, B. A. Turner, J. C. Tynan, M. C. Loudon, A. C. McI. Currie, N. H. Hobson, G. D. McGregor, I. D. Armstrong, P. G. Bygrave.

Referees: Gian Singh (India), B. N. Ghosh (India).

Pakistan (5) d. New Zealand (1) (Half-time: 2-0)

Pakistan: H. Zakir, H. Akhtar, M. H. Atif, Ali Habib, Ghulam Rasul, A. Anwar, Noor Alam, A. Hamid, R. Habib, A. Nasir, Ullah Muti.

New Zealand: W. P. Schaefer, J. C. Abrams, R. K. H. Johansson, B. W. Johnston, J. C. Tynan, M. C. Loudon, A. C. McI. Currie, N. H. Hobson, G. D. McGregor, I. D. Armstrong, P. G. Bygrave.

Referees: J. McDowell (Australia), A. G. Cowan (Australia).

Germany (0) drew with **Belgium (0)** (Half-time: 0-0)

Germany: A. Lücker, H. Nonn, G. Ullerich, G. Brennecke, W. Delmes, E. Ferstl, H. Dollheiser, H. Radzikowski, W. Nonn, H. Budinger, W. Rosembaum.

**Belgium**: J. Van Leer, J. Dubois, J. Enderle, J. Vanderstappen, R. Goossens, L. Decrop, F. Lorette, A. Muschs, Y. Freedman, A. Carbonnelle, R. Paternoster.

Referees: A. Atkins (Australia), R. Hansen (Australia).

Pakistan (0) drew with Germany (0) (Half-time: 0-0)

Pakistan: H. Zakir, M. H. Atif, H. Akhtar, Ghulam Rasul, A. Anwar, Ali Habib, Noor Alam, A. Hamid, R. Habib, A. Nasir, Rahman Latif.

Germany: A. Lücker, H. Nonn, G. Ullerich, G. Brennecke, W. Delmes, E. Ferstl, H. Dollheiser, H. Radzikowski, W. Nonn, H. Budinger, W. Rosenbaum.

Referees: A. Atkins (Australia), J. McDowell (Australia).

New Zealand (3) d. Belgium (0) (Half-time: 1-0)

New Zealand: W. P. Schaefer, J. C. Abrams, R. K. H. Johansson, B. W. Johnston, J. C. Tynan, M. C. Loudon, A. C. McI. Currie, N. H. Hobson, G. D. McGregor, I. D. Armstrong, P. G. Bygrave.

Belgium: J. Van Leer, J. Dubois, J. Enderle, J. Vanderstappen, R. Goossens, L. Decrop, J..P. Rensburg, A. Muschs, R. Paternoster, A. Carbonnelle, F. Lorette.

Referees: Gian Singh (India), B. N. Ghosh (India).

# PRELIMINARY GROUPS

	GROUP A				GROUP B						
	Pts.		ıl Goal: Agains	s t Percentage		Pts.		l Goals Against	Percentage		
India Singapore	6	36 11		1.57	Gt. Britain and N. Ireland Australia	4 4	5	4 4	1.25 1.50		
Afghanistan U.S.A.	2	5 2	20 27	.25 .07	Malaya Kenva	2 2	5 2	6 4	.83 .50		

Gt. Britain and N. Ireland defeated Australia in the match for 1st and 2nd placings.

		Total	Goals	
	Pts.	For	Against	Percentage
Pakistan	5	1	1	7.00
Germany	4	5	4	1.25
New Zealand	2	8	10	.80
Belgium	1		5	

The winner of Groups A and B, and the 1st and 2nd team in Group C qualified for the Semi-finals.

# **SEMI-FINALS**

India (1) d. Germany (0) (Half-time: 0-0)

India: S. Laxman, Bakshish Singh, R. S. Gentle, L. W. Claudius, Amir Kumar, G. Perumal, S. Charles, Gurdev Singh, Balbir Singh, Udham Singh, R. S. Bhola.

Germany: A. Lücker, H. Nonn, G. Ullerich, G. Brennecke, W. Delmes, E. Ferstl, H. Dollheiser, H. Radzikowski, W. Nonn, H. Budinger, W. Rosenbaum.

Referees: A. Atkins (Australia), J. McDowell (Australia).

# Pakistan (3) d. Gt. Britain and N. Ireland (2) (Half-time: 3-1)

Pakistan: H. Zakir, M. H. Atif, H. Akhtar, Ghulam Rasul, A. Anwar, Ali Habib, Noor Alam, A. Hamid, R. Habib, A. Nasir, Ullah Muti.

Gt. Britain and N. Ireland: D. D. Archer, J. A. Strover, D. J. Carnill, J. A. Cockett, F. H. Davis, A. J. Robinson, F. H. Scott, N. M. Forster, D. F. Thomas, J. V. Conroy, M. O. Doughty.

Referees: V. T. Duray (Malaya), R. Hansen (Australia).

# MATCH FOR THIRD AND FOURTH PLACES

Germany (3) d. Gt. Britain and N. Ireland (1) (Half-time: 2-1)

Germany: A. Lücker, H. Nonn, G. Ullerich, G. Brennecke, W. Delmes, E. Ferstl, H. Dollheiser, H. Radzikowski, W. Nonn. H. Budinger, W. Rosenbaum.

Gt. Britain and N. Ireland: D. D. Archer, J. A. Strover, D. J. Carnill, J. A. Cockett, F. H. Davis, A. J. Robinson, F. H. Scott, N. M. Forster, D. F. Thomas, J. V. Conroy, M. O. Doughty.

Referees: Gian Singh (India), B. N. Ghosh (India).

# **FINAL**

# India (1) d. Pakistan (0) (Half-time: 0-0)

India: S. Laxman, Bakshish Singh, R. S. Gentle, L. W. Claudius, Amir Kumar, G. Perumal, Raghbir Lal, Gurdev Singh, Balbir Singh, Udham Singh, R. S. Bhola.

Pakistan: H. Zakir, A. Munir, M. H. Atif, Ghulam Rasul, A. Anwar, H. Mussarat, Noor Alam, A. Hamid, R. Habib, A. Nasir, Ullah Muti.

Referees: M. G. Cowlishaw (Gt. Britain and N. Ireland), J. McDowell (Australia).

On conclusion of competition proper, a seeding competition was held which enabled 5th and 6th placings to be established.

#### FINAL **PLACINGS**

- 1. INDIA
- 2. PAKISTAN
- 3. GERMANY
- 4. Gt. Britain and N. Ireland
- 5. Australia6. New Zealand



The winning Indian Team, after receiving their Medals.



# UNION INTERNATIONALE DE PENTATHLON MODERNE

President: General Gustav Dyrssen (Sweden)
Secretary: Colonel Sven Thofelt (Sweden)

# ADMINISTRATIVE COUNCIL AND JURY

Lt..Colonel Hugh T. Paris (U.S.A.)

Lt..Colonel O. Larkas (Finland)

G. Benedek (Hungary)

Dr. Marcello Garroni (Italy)

Colonel Manuel Valle Alvarado (Mexico)

Lt..Colonel O. G. W. White (Great Britain)

General A. P. de Castro Filho (Brazil)

# AMATEUR MODERN PENTATHLON UNION OF AUSTRALIA

President and Member of Jury: J. X. O'Driscoll Honorary Secretary: W. McB. Williams

# ARENA MANAGERS AND ASSISTANTS

W. A. Wheatland	Equestrian	N. Kayser	Fencing
C. Simpson	Shooting	W. Berge Phillips	Swimming
E. Ryall	Running	J. A. Noseda	Chief Assistant
E. Delzoppo	Chief Timekeeper	K. Campbell	Horse Superintendent
J. E. M. Hall	Starter	E. W. Best	Course Superintendent
B. Boskovic	Chief Judge	I. S. Eager	Assistant Statistician

Air Vice.Marshal A. M. Charlesworth .. Chief Statistician

# MODERN PENTATHLON

Until the approach of the 1956 Olympic Games, the Modern Pentathlon was almost unknown in Australia. Australia had been represented—for the first time and then only by a single competitor—at Helsinki, but no competition was held in Australia until November, 1955. A Modern Pentathlon Association had been formed in Melbourne in June, 1953, and subsequently similar bodies were formed in the other States, the Amateur Modern Pentathlon Union of Australia holding its first meeting in Melbourne in October, 1954. The first State championship was conducted in November, 1955, and the first Australian championship was held in Melbourne in April, 1956.


So far as the control of the five sports in the modern pentathlon was concerned, the Australian Union organized the equestrian, shooting and running events, with various officials of the Amateur Swimming Union of Australia and the Australian Amateur Fencing Federation, in their respective sports, readily co-operating.

As the venues were within easy distance, the competitors were enabled to live in the Olympic Village. Several swimming pools were available for training, and at Attwood, the Police Training Depot near Broadmeadows, about 10 miles from the Village, competitors had the opportunity to ride daily over country very similar to the competition course at Oaklands and on horses which had been trained with the team from which the competitors were to draw their mounts for the contest. Facilities were available for shooting practice daily at Williamstown, while fencing could be practised at the Exhibition Building and several courses were available for training in running.

Fifty-four entries (including ten reserves) were received from eighteen countries—thirteen teams and five individuals. Twelve teams and four individual competitors, a total of forty, actually participated. As a result of injuries in the riding, four competitors were forced to withdraw and the remaining thirty-six (including eight teams) completed the competition.

This was the first occasion on which the points system of scoring (as opposed to the place system) had been adopted in the Olympic Games. It is difficult to make comparisons of the total points scored in events such as the riding and running (which are held over cross-country courses), but it is significant that the total of the points scored by the winner in the World Championships of 1955 was bettered by eight competitors in Melbourne. Ten of those who had competed in the Games at Helsinki appeared in Melbourne, and the world saw the remarkable performance of Lars Hall (Sweden), who had been the world champion in 1950 and 1951 and Olympic champion in 1952, in winning the Gold Medal for the second time. Novikov (U.S.S.R.), who had been fourth in Helsinki, finished in fourth place again. Mannonen (Finland), who was fifth at Helsinki, was runner-up and Benedek (Hungary), who filled second place at Helsinki, finished sixth.

33 513



The portable Scoreboard, seen here on the third day, was always a centre of interest.

# Riding

The competition opened on the morning of Friday, 23rd November, with the riding event at Oaklands Hunt Club, about 12 miles from the city.

The Organizing Committee had bought nearly one hundred horses which were carefully trained and schooled at Attwood, the depot for the training of horses for the Victoria Police Force, only 2 miles from Oaklands Hunt Club. As the Games approached, the original school of horses was weeded out so that, when the competitors arrived, there was a pool of nearly eighty horses, of which forty-five were selected for the actual competition, and the remainder made available for training.

The course was laid in a delightful setting over typical hunting country, which included several road "doubles", two creek crossings, much copse and wooded country and finally 60 yards from the finish, and in full view of the thousands of spectators who crowded the banks, a jump down into a dam from which the riders emerged only to enter it again within a few yards and out of which the last obstacle had to be jumped.

The obstacles were, in turn, a log, a stone fence surmounted by a wooden rail, a double jump with a ditch in front of the first obstacle, a heap of bags filled with sand, an uneven hedge with a ditch on the further side, a gate, a fence and ditch, a pile of railway sleepers, a quantity of saplings covered with dry brush, a line of concrete pipes (almost 1 metre in diameter), a double jump down (with the ground on the further side of the second fence over a metre lower in level than the take-off), a pile of logs (the top of which was 1.1 metre high), a group of tables varying in height from .8 metre to 1.0 metre and into and out of which the competitors had to jump, a number of saplings held together to form a fence, a ditch with a sapling fence on the far side, a pile of logs, a post.and.rail fence, a stone wall, several fences, the approaches to which involved sharp turns immediately before the take-off, a heap of fallen trees, the jump down into the dam and the jump out of the dam.

Telephone and radio communication with the headquarters was established at strategic points around the course and four squads of medical and veterinary officers maintained a mobile patrol.

The course was 5,000 metres and since the horses had been proved equal to the difficult terrain, a pace of 500 metres per minute was set as the standard.


The standard time was thus fixed at 10 minutes, with an addition or deduction of two and one.half points for each second under or over such time. Six competitors finished in less than 10 minutes, thirteen negotiated the course without any obstacle faults and seven others had but a single fault.

Fastest time was registered by Lambert (U.S.A.) with 9 mins. 32 secs. (1,070 points), closely followed by his fellow countryman Daniels in 9 mins. 35 secs. (1,062 points) and Riera (Argentine) in 9 mins. 39 secs. (1,052 points). Next were Hall (Sweden) with 9 mins. 46 secs. (1,035 points), Andre (U.S.A.) 9 mins. 57 secs. (1,007 points), Korhonen (Finland) in 9 mins. 58 secs. (1,005 points) and Mannonen (Finland) 10 mins. 01 secs. (997 points). The performances of Andre and Korhonen were marred by single baulks at each of two obstacles, but the riding of the others in the first twelve to finish was faultless. It is worthy of note that all three in the American team covered the course in less than 10 minutes, the team scoring 3,020 points to lead in the teams' event from Finland (2,512 points), U.S.S.R. (2,457 points), Hungary (1,727 points) and Mexico (1,700 points).

Of the forty who started, thirty-six finished. Thofelt (Sweden), son of the Gold Meda I winner at the Olympic Games at Amsterdam in 1928, now Honorary Secretary of the International Union for Modern Pentathlon, had the misfortune to be dragged along for some distance when his saddle slipped on the horse faltering in soft ground. He dismounted, adjusted his saddle and resumed riding, but the saddle slipped a second time and he was dragged along the ground again, sustaining a nasty concussion which later necessitated hospital treatment. Notwithstanding these two incidents he managed to finish the course, but was partly unconscious at the finish. His pluck and endurance won the admiration of all. Carmona (Chile), du Plessis (South Africa) and Ferreira de Silva (Brazil) were injured during the riding and took no further part, which also meant the withdrawal of their teams from the team competition.

Lambert of U.S.A., first in the riding section.





Daniels of U.S.A. who was placed second.



Riera of Argentine who filled the third place.



Andre of U.S.A.

Three unplaced riding competitors.



Mannonen of Finland.



Benedek of Hungary.

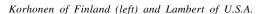
# Fencing


The fencing was held in three halls at the Exhibition Building on Saturday, 24th November, eight pistes being laid down. The competition commenced at 8 a.m. and the event, which involved 600 bouts, was completed by 5 p.m.


The adoption of the points system of scoring necessitated the determination of a formula whereby points were awarded according to the number of victories gained instead of the old system where the competitors were simply ranked according to the number of their victories.

A field of thirty-six contested the fencing. Each competitor had to fence thirty-five bouts, so that the standard award of 1,000 points (for 75 per cent. of victories obtained in the matches contested) would be made for twenty-six victories; for each victory below or above this number the formula adopted required the subtraction or addition of thirty-seven points (being 13 multiplied by 100 divided by 36).

Following the ordinary practice, each team formed a group and the groups moved in a regular order from one hall to the other, there being a general manager in charge of the whole event and an assistant manager in each of the three halls. The field of thirty-six entrants was thus matched without the need to resort to pools.







Vena of Rumania (left) and Malta of Brazil.

Vena (Rumania) was a clear winner in the fencing with twenty-nine victories (1,111 points), from Korhonen (Finland), with twenty-five victories (963 points), and Moldrich (Hungary), with twenty-four victories (925 points). Fourth position was shared by Hall (Sweden), Benedek (Hungary), Andre (U.S.A.) and Bódi (Hungary), with twenty-three victories (889 points).

Eight of those who ultimately finished in the first ten in the whole competition were in fact in the first ten in the fencing.

Hungary took first place in the teams' contest with 2,566 points; U.S.S.R. and Rumania (each with 2,194 points) shared second place and U.S.A. and Finland (each with 2,008 points) shared fourth place. With two events concluded, U.S.A. maintained first place in the aggregate, but U.S.S.R. had moved into second place to lead Finland now by 141 points, while the order of the next five teams remained unchanged.




The shooting in progress. From left: Nicoll (Australia), Floody (Chile), Vena (Rumania), Cobley (Gt. Britain and

# **Shooting**

The pistol shooting event was conducted on Monday, 26th November, at 9 a.m. at Williamstown Rifle Range, about 7 miles south-west of the city, the venue of the main shooting contests. The range bordered the sea and was somewhat subject to wind, but each competitor fired from a cabin which was roofed with iron and had wooden walls on either side. A series of fifteen electrically.controlled silhouette targets was specially erected and the contest was fired in three details, each of twelve.

Although eight of those who ultimately finished in the first ten in the competition finished in the first ten in the shooting, no competitor scored better than 193 points registered by Almada Félix from Mexico, who ultimately finished no better than twenty-second in the main competition. Benedek of Hungary and Novikov of U.S.S.R., with a target score of 191 (920 points), shared second place; Lambert (U.S.A.), with a score of 190 (900 points) was fourth, and Mannonen and Korhonen of Finland and Tarassov (U.S.S.R.), with a total of 189 (880 points) shared fifth position. Hall, the ultimate winner, could do no better than twenty-fourth, with a score of 181 (720 points).



N. Ireland), Van Gruenen (South Africa), Romero Vargas (Mexico), and Mannonen (Finland), partly obscured.

The improved performances noted in the other sports was not manifest in the shooting. Vilkko (Finland), who had taken first place in the shooting at Helsinki, had scored 196 points, and Leonard (U.S.A.) had scored the maximum of 200 points at Berlin in 1936.

In the teams' contest U.S.S.R. scored 2,580 points, while U.S.A. and Mexico shared second place with 2,560 points, with Finland in fourth place with 2,520 points. The order of placings of the first six teams in the aggregate was unchanged with three events completed.

A comparison between the performances in the shooting at Berlin, London, Helsinki, and Melbourne (the total number of competitors at each Games stated in brackets) shows:

	Berlin (42)	London (45)	Helsinki (51)	Melbourne (36)
190 points and over	5	6	2	3
185 points and over	15	18	9	12
180 points and over	23	25	31	26

# **Swimming**

The swimming was held on the afternoon of Tuesday, 27th November, at the Swimming Stadium. Eight lanes of 50 metres length were available, but with thirty-six contestants it was decided to conduct six heats with six starters in each.

In contrast with the shooting, the standard of performances in swimming showed an all-round improvement. The standard time for the 300 metre swim had been set at 4 minutes, with a bonus or loss of five points for every second below or above such standard time. Deriuguine (U.S.S.R.) scored an easy victory in the excellent time of 3 mins. 46 secs. (1,070 points), thereby easily eclipsing the fastest time of 4 mins. 05 secs. by Hall (Sweden) at Helsinki in 1952.

Hall covered the course in 3 mins. 54 secs. (1,030 points) to finish in second place, thus bettering his own record by 11 seconds. The 16.year old Coomer (Australia) registered a first-class performance with 3 mins. 57 secs. (1,015 points); Moldrich (Hungary) was a second slower (1,010 points), with Hudson (Great Britain and Northern Ireland) next with 4 mins. 2 secs. 990 points) followed by Novikov (U.S.S.R.) 4 mins. 3 secs. (985 points), Lambert (U.S.A. 4 mins. 5 secs. (975 points) and Cerny (Czechoslovakia) 4 mins. 8 secs. (960 points).

The general standard of performances in the swimming event showed a remarkable improvement when compared with those at the other post-war Games as shown in the following table:—

	London (45)	Helsinki (51)	Melbourne (36)
Under 3 mins. 50 secs.			1
Under 4 mins. 00 secs.			4
Under 4 mins. 10 secs.		1	8
Under 4 mins. 20 secs.	1	5	16

In the teams' contest U.S.S.R. scored 2,880 points, while U.S.A. scored 2,780 points and Finland 2,755 points. With four events concluded U.S.A. was still first in the aggregate with 10,368 points, while U.S.S.R. was second with 10,111 points and Finland third with 9,795 points.



Start of heat 1. From left: Hamel (France), Facchini (Italy), Tarassov (U.S.S.R.), Katter (Finland), Cobley (Gt. Britain and N. Ireland), Andre (U.S.A.).



Deriuguine (U.S.S.R.) winner of the swimming event.



Hall (Sweden) splashes through a creek on the cross-country course.

# Running

The running event over 4,000 metres was held at Oaklands Hunt Club on Wednesday, 28th November, at 11 a.m., all the remaining thirtysix competitors taking part. The course, a testing cross-country run, was laid within the circuit covered in the riding event. Portion of the route lay across ploughed fields, while the runners had to follow the winding course of a small creek, which was crossed and re.crossed on four occasions, there being a difference of almost 50 metres (about 150 feet) in elevation between the lowest and highest points on the course. Comparison of times is difficult due to difference in courses, but it would appear that the performances have improved considerably. The standard time had been set at 15 minutes, for which 1,000 points were given, and for every second better or worse than that time three points were added or subtracted. Nineteen competitors bettered the standard time, while two others were within a few seconds of it. Six finished in 14 minutes or better. performance was registered by Cobley (Great Britain and Northern Ireland) who covered the course in 13 mins. 35 secs.; Haase (Sweden) ran 13 mins. 48 secs. The three Russians, Deriuguine, Novikov, and Tarassov, were next in order, all bettering 14 minutes.

Main interest was centred in the question whether the two Finns, Mannonen and Korhonen, or the American, Lambert, could overtake the 1952 winner Hall. Hall in fact finished in eighth position in front of Korhonen, less than a second behind Mannonen, and within 13 seconds of the first of the Russians, so that his position at the head of the field was assured. Hall thus established the remarkable record of winning the modern pentathlon championship at the Games of two successive Olympiads.



The Finns, Mannonen (9) and Korhonen (10), completing their cross-country run.

# Team's Event

The performance of the three Russians in the running gave their team the excellent total of 3,579 points in the last event; Great Britain and Northern Ireland (which was in last position with one event to go) scored 3,417 points. Finland was next with 3,390 points, followed by Hungary with 3,141 points, but the U.S.A. trio could do no better than 3,114 points. As a result of the running U.S.S.R. took the lead for the first time from U.S.A., but the positions of the next four teams were unchanged, Finland, Hungary, Mexico, and Rumania finishing in that order.



# INDIVIDUAL

# Previous Oly

1912 G. M. Lillienhook
1920 G. P. W. Dyrssen
1924 B. S. G. Lindman
1928 S. A. Thofelt
Sweden
Sweden
Sweden

There were 54 entries from 18 nations;

				I 23rd		Fencing 24th November					
Place	Competitor	Country		23Iu	NOVEINDE	ı		24ui 140vembei			
T Mee	Compensor	Country	Time	Time Score	Obstacle Faults	Points	Place	Victories	Points	Place	
1 2 3 4 5 6 7 8 9 10 11 12 13 14 15 16 17 18 19 20 21 22 23 24 25 26 27 28 29 30 31 33 34 35 36 36 36 36 36 36 36 36 36 36 36 36 36	HALL, LG. I. MANNONEN, O. A. KORHONEN, V. K. Novikov, I. Lambert, G. H. Benedek, G. Andre, W. J. Tarassov, A. Deriuguine, I. Bódi, J. Riera, L. F. Pérez Mier, J. Daniels, J. T. Vena, C. Facchini, A. Katter, B. L. Haase, B. Cortes, G. Sayers, N. M. Tintea, D. Moldrich, A. Almada Félix, A. Cerny, V. Floody, N. Cobley, D. Van Greunen, O. J. da Costa Lemos, S. Hudson, T. Romero Vargas, D. Teodorescu, V. Malta, W. Coomer, S. M. Hamel, J. C. Norman, G. R. Nicoll, G. T. Schmidt, H. C. Ferreira da Silva, N. J. Thofelt, B. Carmona, H. du Plessis, M. J.	Sweden Finland Finland U.S.S.R. U.S.A. Hungary U.S.A. U.S.S.R. U.S.S.R. Hungary Argentine Mexico U.S.A. Rumania Italy Finland Sweden Chile Australia Rumania Hungary Mexico Czechoslovakia Chile Gt. Britain and N. Ireland South Africa Brazil Gt. Britain and N. Ireland Mexico Rumania Brazil Australia France Gt. Britain and N. Ireland Mexico Rumania Brazil Sweden Chile I. Sritain and N. Ireland Mexico Rumania Brazil Sweden Chile J. South Africa Brazil Sweden Chile South Africa	9.46 10.01 9.58 10.55 9.32 10.56 9.57 10.44 11.02 10.43 9.39 10.25 9.35 13.11 11.41 10.52 12.18 10.47 10.30 11.29 14.10 13.30 14.27 10.54 12.02 14.10 13.38 15.04 12.29 18.10 14.31 15.46 14.49 17.16 21.39 16.04 14.49 18.40 Abando Abando		120 60 120 80 120 80 240 140 280 280 280 280 180 220 260 180 860 140 260 140	1,035 997.5 885 802.5 1,070 860 887.5 810 845 772.5 1,052.5 937.5 1,062.5 442.5 667.5 630 515 882.5 925 717.5 935 132.5 585 315 195 455 20 367.5 0 0 135 197.5 0	4 5 9 14 1 11 8 13 12 15 3 6 2 22 22 17 18 20 10 7 16 30 23 29 19 25 27 21 31 24 25 27 27 21 31 31 21 31 31 31 31 31 31 31 31 31 31 31 31 31	23 21 25 21 17 23 20 14 23 17 18 9 29 17 15 17 14 10 17 24 18 14 18 14 16 14 19 19 12 17 17 17 17 17 18 18 18 18 18 18 18 18 18 18 18 18 18	889 815 963 815 667 889 778 556 889 667 704 371 1,111 667 556 408 667 704 482 667 704 482 667 741 741 482 667 559 445	4 8 2 8 17 4 4 10 26 4 17 13 36 1 17 25 17 26 35 17 26 35 17 3 26 13 26 13 26 13 26 11 32 13 26 13 13 26 13 13 13 13 13 13 13 13 13 13 13 13 13	

# COMPETITION

mpic Winners

1932 J. G. Oxenstierna
1936 G. Handrick
1948 W. Grut
1952 L. Hall
Sweden
Sweden

40 participants from 16 nations.

Score After Two Events	Shooting 26th November	Score After Three Events	Swimming 27th November	Score After Four Events	Running 28th November	Final Scores
Points Plac	re Target Score Points Place	Points Place	Time Points Place	Points Place	Time Points Place	Points Place
1,924 1 1,812.5 3 1,848 2 1,617.5 10 1,737 6 1,749 5 1,776.5 4 1,588 11 1,401 15 1,661.5 8 1,719.5 7 1,641.5 9 1,433.5 14 1,552.5 12 1,334.5 17 1,223 20 1,182 21 1,438.5 13 1,333 1,333 1,334 1,334.5 16 1,021 23 1,099 22 688.5 31 1,289 19 797 28 899 26 1,011 24 650 33 923.5 741 29 741 29 741 29 617 34 864.5 36	189         880         5           189         880         5           191         920         2           190         900         4           191         920         2           188         860         8           189         880         5           184         780         16           186         820         10           176         620         29           185         800         13           182         740         23           186         820         10           183         760         19           180         700         27           176         620         29           186         820         10           181         720         24           193         960         1           188         860         8           183         760         19           167         440         34           185         800         13           177         640         28           183         760         19           181 <td>2,644 4 2,692.5 2 2,728 1 2,5337.5 7 2,6637 5 2,669 3 2,636.5 6 2,468 9 2,181 14 2,481.5 10 2,233.5 13 2,292.5 12 2,154.5 10 2,933.5 17 2,164.5 1983 21 1,882 22 2,058.5 19 2,153 17 2,164.5 17 2,164.5 17 2,164.5 17 2,164.5 17 1,741 24 2,059 18 1,548.5 27 2,049 26 1,357 30 1,679 26 1,771 23 1,090 33 1,723.5 25 1,381 29 1,501 28 1,337 32 1,344.5 11,007 35 1,019 34 445 36</td> <td>3.54.2 1,030 2 4.16.4 920 15 4.19.5 905 16 4.03.6 985 6 4.05.8 975 7 4.29.8 855 18 4.26.2 870 17 4.35 825 21 3.46.7 1,070 1 4.41.3 795 24 4.14.1 930 13 4.50.9 750 30 4.10.3 950 9 4.14.5 930 13 4.50.9 750 30 4.10.3 950 9 4.14.5 930 13 4.52.3 740 31 5.32 540 35 4.37 815 22 3.58.3 1,010 4 4.13.2 935 11 4.08.9 960 8 5.08.5 660 33 4.34.7 780 26 4.43.1 785 25 4.47.1 765 27 5.14.5 630 34 4.49.8 755 29 3.57.4 1,015 3 4.30 19 4.48.1 760 28 5.07.7 665 32 5.48.9 460 36</td> <td>3,674 3,612.5 3,633 3,633 2 3,522.5 6 3,612 3,506.5 7 3,293 9 3,251 12 3,276.5 10 3,269.5 11 3,381.5 8 3,168.5 13 3,042.5 15 3,104.5 14 2,913 2,712 2,798.5 19 2,693 23 2,979.5 17 2,751 2,994 16 2,508.5 2,709 2,2556 2,408 2,488.5 2,608 2,488.5 2,488.5 2,6080 2,488.5 2,588.5 2,58</td> <td>14.07.4         1,159         8           14.06.9         1,162         7           14.21         1,117         12           13.56.3         1,192         4           14.33.2         1,081         15           14.18.4         1,126         10           14.19.2         1,123         11           13.58.1         1,186         5           13.53.8         1,201         3           14.27.8         1,099         14           1507         979         21           16.36         712         32           15.30.4         910         25           14.50.3         1,030         17           15.23.8         931         23           14.23.3         1,111         13           13.348.5         1,216         2           14.43.8         1,051         16           14.52.9         1,024         18           16.34.6         718         31           15.28.6         916         24           17.06.4         622         35           14.56.7         1,012         19           16.09.9         793         27</td> <td>4,833 1 4,774.5 2 4,750 3 4,714.5 4 4,693 5 4,650 6 4,629.5 7 4,479 8 4,452 9 4,375.5 10 4,248.5 11 4,093.5 12 4,078.5 13 4,072.5 14 4,035.5 15 4,024 16 3,928 17 3,849.5 18 3,717 19 3,697.5 20 3,667 21 3,616 22 3,520.5 23 3,502 24 3,422 25 3,402 26 3,286 27 3,260 28 3,227.5 29 3,167 30 3,133 31 3,103 32 2,885.5 33 2,749 34 2,150 35 1,566 36</td>	2,644 4 2,692.5 2 2,728 1 2,5337.5 7 2,6637 5 2,669 3 2,636.5 6 2,468 9 2,181 14 2,481.5 10 2,233.5 13 2,292.5 12 2,154.5 10 2,933.5 17 2,164.5 1983 21 1,882 22 2,058.5 19 2,153 17 2,164.5 17 2,164.5 17 2,164.5 17 2,164.5 17 1,741 24 2,059 18 1,548.5 27 2,049 26 1,357 30 1,679 26 1,771 23 1,090 33 1,723.5 25 1,381 29 1,501 28 1,337 32 1,344.5 11,007 35 1,019 34 445 36	3.54.2 1,030 2 4.16.4 920 15 4.19.5 905 16 4.03.6 985 6 4.05.8 975 7 4.29.8 855 18 4.26.2 870 17 4.35 825 21 3.46.7 1,070 1 4.41.3 795 24 4.14.1 930 13 4.50.9 750 30 4.10.3 950 9 4.14.5 930 13 4.50.9 750 30 4.10.3 950 9 4.14.5 930 13 4.52.3 740 31 5.32 540 35 4.37 815 22 3.58.3 1,010 4 4.13.2 935 11 4.08.9 960 8 5.08.5 660 33 4.34.7 780 26 4.43.1 785 25 4.47.1 765 27 5.14.5 630 34 4.49.8 755 29 3.57.4 1,015 3 4.30 19 4.48.1 760 28 5.07.7 665 32 5.48.9 460 36	3,674 3,612.5 3,633 3,633 2 3,522.5 6 3,612 3,506.5 7 3,293 9 3,251 12 3,276.5 10 3,269.5 11 3,381.5 8 3,168.5 13 3,042.5 15 3,104.5 14 2,913 2,712 2,798.5 19 2,693 23 2,979.5 17 2,751 2,994 16 2,508.5 2,709 2,2556 2,408 2,488.5 2,608 2,488.5 2,488.5 2,6080 2,488.5 2,588.5 2,58	14.07.4         1,159         8           14.06.9         1,162         7           14.21         1,117         12           13.56.3         1,192         4           14.33.2         1,081         15           14.18.4         1,126         10           14.19.2         1,123         11           13.58.1         1,186         5           13.53.8         1,201         3           14.27.8         1,099         14           1507         979         21           16.36         712         32           15.30.4         910         25           14.50.3         1,030         17           15.23.8         931         23           14.23.3         1,111         13           13.348.5         1,216         2           14.43.8         1,051         16           14.52.9         1,024         18           16.34.6         718         31           15.28.6         916         24           17.06.4         622         35           14.56.7         1,012         19           16.09.9         793         27	4,833 1 4,774.5 2 4,750 3 4,714.5 4 4,693 5 4,650 6 4,629.5 7 4,479 8 4,452 9 4,375.5 10 4,248.5 11 4,093.5 12 4,078.5 13 4,072.5 14 4,035.5 15 4,024 16 3,928 17 3,849.5 18 3,717 19 3,697.5 20 3,667 21 3,616 22 3,520.5 23 3,502 24 3,422 25 3,402 26 3,286 27 3,260 28 3,227.5 29 3,167 30 3,133 31 3,103 32 2,885.5 33 2,749 34 2,150 35 1,566 36

# TEAM COM

Previous Oly 1952

There were 49 entries from 14 nations;

		20	Riding Brd November			Fencing h Novembo		Score After Two Events		
Individual Place	Country		25td (Vovember			241	n Novemb	er		
			Individual Score	Team Total	Place	Individual Score	Team Total	Place	Points	Place
4	1	1	802.5			752				
9	U.S.S.R.	3	845	2,457.5	3	566	2,194	2	4,651.5	2
8	<u>J</u>	L	810	=		876				
7	]	1	887.5			752				
13	U.S.A	1	1,062.5	3,020	1	442	2,008	4	5,028	1
5		L	1,070			814				
2		ſ	997.5			752				
3	FINLAND	1	885	2,512.5	2	814	2,008	4	4,520.5	3
16	Į	Ţ	630			442				
6		1	860	-		876				
21	Hungary	95	95	1,727.5	4	938	2,566	1	4,293.5	4
10	Į	Ĺ	772.5			752				
12		1	937.5	-		690				
29	Mexico	1	367.5	1,700	5	504	2,008	4	3,708	5
22	1	Ļ	395			814 752				
30		1		1.160						
20	Rumania	1	1,160	8	380	2,194	2	3,354	6	
34	1	Ļ	442.5			1,062 628				
		i —				1.574	1 000			
25	Gt. Britain and N. Ireland			335	11	442	1,574	7	1,909	8
28 19	<del>-</del>	- }	925			504 442				
	Australia	J	0	1,060	0		1.264	0	2 224	7
35	- Australia	1		1,000	9	442	1,264	8	2,324	,
32 17	<del>{</del>	-	135 515			380				
1	Sweden	J	1,035	1,550	6		Team re	tired		
	Sweaten	1		- 1,550			1 Calli IC	incu		
24	<del>\</del>	7	0 585							
	Chile	Į	0	1,467.5	7		Team re	etired		
18			882.5	1,.57.5	,					
	Ϋ́	7	17.5							
31	- - 		0	472.5	10		Team re	etired		
27			455	1,2.5						
36	í	7	0							
	South Africa	Į	0	195	12		Team re	etired		
26		1	195					-		
20	,	(	193							

# COMPETITION

mpic Winner Hungary

36 participants from 12 nations.

	Shooting Novemb		Score A Three Ev			wimming November	r	Score A Four Ev	After vents	Running 28th November			Final Scores	
Individual Score	Team Total	Place	Points	Place	Individual Score	Team Total	Place	Points	Place	Individual Score	Team Total	Place	Points	Place
920					985					1,192				
780	2,580	1	7,231.5	2	1,070	2,880	1	10,111.5	2	1,201	3,579	1	13,690.5	1
880 860					825 870					1,186 1,123				
800	2,560	2	7,588	1	935	2,780	2	10,368	1	910	3,114	5	13,482	2
900					975					1,081				
880					920					1,162				
880	2,520	4	7,040.5	3	905	2,755	3	9,795.5	3	1,117	3,390	3	13,185.5	3
760					930					1,111				
920					855					1,126				
720	2,460	5	6,753.5	4	1,010	2,660	4	9,413.5	4	916	3,141	4	12,554.5	4
820					795					1,099				
800					940					712				
800	2,560	2	6,268	5	765	2,640	5	8,908	5	739	2,073	8	10,981	5
960					935					622				
640					630					1,156				
780	2,160	6	5,514	6	815	2,195	8	7,709	6	718	2,904	6	10,613	6
740					750 760					1,030 982				
340														
560	1,340	8	3,249	8	810	2,560	6	5,809	8	1,255	3,417	2	9,226	7
440					990					1,180				
820					540					1,024				
500	2,040	7	4,364	7	665	2,220	7	6,568	7	466	2,241	7	8,825	8
720					1,015					751				
	-													

**34** 529




The three teams after receiving their Medals. From left: U.S.A., U.S.S.R., and Finland.



A very happy Lars Hall shows his Gold Medal to the crowd.

A. Almada Félix, winner of the shooting event, compares pistols with W. Malta.





# FEDERATION INTERNATIONALE DES SOCIETES D'AVIRON

President: Gaston Mullegg (Switzerland)

# AUSTRALIAN AMATEUR ROWING COUNCIL

President: M. S. Williams

Delegates:

Sir Harold Alderson, M.B.E. R. S. Jeffreys J. R. Berkery R. G. Longmore

R. H. Wallman

Honorary Secretary and Course Manager: N. W. Cairnes

# **STARTERS**

Dr. Ganz (Switzerland) P. Huet (France)

# STARTER JUDGES

J. P. Gaskin (Australia) O. Rosevear (Australia)

# STARTER JUDGES ASSISTANTS

S. Hord (U.S.A.) T. Koutzikopoulos (Greece)

# **JUDGES**

T. Bolles (U.S.A.)
C. Goes (U.S.A.)
Dr. Mathiesen (Denmark)
H. Muller-Elblein (Austria)

# **UMPIRES**

M. Bettini (Italy)
M. Bonescu (Rumania)
P. de Gregori (Italy)
G. Sorrell (Australia)
J. L. Mounsey (Australia)
F. Aa. Hansen (Denmark)
V. Loukatine (U.S.S.R.)
V. Mossong (Australia)
J. E. Jeffreys (Australia)
R. Lyndon (Australia)
J. L. Mounsey (Australia)
T. C. Nickson (Australia)
T. Rodda (Australia)
V. Mossong (Australia)
S. Fonteyn (Belgium)
G. O. Nickalls (Great Britain)
R. Lyndon (Australia)
T. C. Nickson (Australia)
G. Thorn (New Zealand)

Sub-Committee assisting Rowing Council:

J. A. Chisholm
R. J. March
T. W. Cotton
W. S. McIlroy
T. Rodda
G. T. Taylor

W. R. B. Todd



Aerial view of Lake Wendouree and Ballarat. The rowing course runs diagonally across the Lake, the starting line being at top left and the finish at lower right of the picture. The return canoe course is outside the weed bank on the right. The famed Botanical Gardens can be seen in the foreground.

# ROWING

In staging the rowing events of the Games the Organizing Committee encountered some difficulty. Neither of the two courses available at Melbourne, on the Yarra River and the Albert Park Lake respectively, measured to Olympic standards, the one because the construction of a new bridge interfered with the division of the course into lanes and the other being too short and too shallow. A course outside Melbourne had to be found and at Ballarat\* in 1950, an inland sheet of water, Lake Wendouree, was selected.

<sup>\*</sup> The shire and the electoral division retain the old native name Ballaarat. The city is Ballarat in common usage.



The starting bay just before the start of the eights final, the crews from top being: U.S.A., Australia, Sweden, Canada.

Detailed examination revealed that the consistent depth of Lake Wendouree failed to conform to international standards, and in 1954 it was decided, after reconsideration, to use Lake Learmonth, several miles from Ballarat. This proved an excellent watercourse but, being in undeveloped country, was completely wanting in shore facilities. This lack prompted the Organizing Committee to further consideration of the use of Lake Wendouree and to request the International Rowing Federation to reduce the permissible depth. This request being granted in 1955, the final decision was made to revert to Lake Wendouree. Ballarat civic authorities gave notable support to the Organizing Committee in staging the events.

In May, 1950, the Australian Amateur Rowing Council appointed as a sub-committee for the rowing events of the Games five members of the Victorian Rowing Association and one representative from every other State. This sub-committee along with the Organizing Committee examined the suitability of proposed venues and planned course requirements and the staging of the regatta.

At the time Lake Wendouree was selected there was ample accommodation for boats of the visiting crews in the three main boat-houses, Ballarat, Wendouree and Ballarat City. Shortly after the selection, fire destroyed the Ballarat City boat-house, and it was not until a week before the Olympic rowing that the new boat-house was ready for occupation. With additional amenities added at the expense of the Organizing Committee, the three Ballarat and Wendouree boat-houses provided most suitable accommodation for the seventy-two boats and facilities for the crews of twenty-five nations which contested the Olympic rowing events.

The course, 75 metres wide and 2,000 metres long, was extended by the excavation of the shore in the starting area to provide a starting bay and in the finishing area to provide ample space for a fast finishing crew to stop after crossing the line.

The starting bay was formed by a straight shore wall the full width of the course, with a jetty 82 feet long at either end of the wall projecting into the lake. At the end of the north jetty, a projecting platform level with the starting line was erected for the start judge. To the south of the southern jetty a third jetty was provided for crews making repairs and adjustments. At regulated intervals along the two main jetties a wire hawser, controlled by two winches, was passed through pulley blocks for positioning the bows of the starting boats according to the length of the boats in the event being started. Each starting boat had two winches fitted to the stern to which were fitted cables angled to the shore for drawing the boats into position.

The starter's stand was in the centre rear of the course, raised 4 feet above ground level and fitted with an amplifier, the events being started by flagfall and word of mouth. The starting post on the south side was 6 feet above the water level, 1 foot wide, painted orange with a 1-inch black line down the centre. On the north side was a 1-inch iron pipe, painted orange, 6 feet above water level. Both of these posts were in line with the centre of the start-judge's platform, which was equipped with an amplifier, telephone communication to the starter and the judge, and a switch to operate the timing apparatus.

Although only four crews were started in each event, five lanes were laid down, allowing the International Federation to select the four courses most suitable under the prevailing weather conditions. The lanes were marked by coloured discs—yellow, blue, red, white, and green. The discs in the starting bay were placed 2 feet above the water level at the shore line and in line with discs 30 feet further back on the shore. At 500 metres intervals along the course discs 3 feet in diameter were suspended 12 feet above water level, marking the centre of each lane, with markers placed on shore at the finish. Both sides of the course were marked with yellow buoys placed at intervals of 100 metres down the course, with distance markers 4 feet square with black figures on an orange background on both sides of the course at the 500, 1,000, and 1,500 metres marks.

The judges' stand with a tower containing the timing apparatus and the photo-finish equipment was erected on a neck of land running out into the lake on the north side of the course, the finishing post on the south side of the course being 8 feet above water level, 1 foot wide, painted orange with a 1-inch black line down the middle, and on the judges' stand, 6 feet apart, were two wires in alignment with the finishing post. In addition to the judges' stand a large double-decked stand for press and broadcasting was erected, as well as buildings for

#### XVI OLYMPIAD

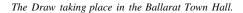
score-board and all the necessary offices. The Australian Broadcasting Commission, in addition to giving its normal broadcast services, was linked to the public address system and furnished a description of every event to the public.


In addition to the main course, four training courses were laid down, one following around the north shore of the lake, linking into a course of 1,500 metres south of the main course, and two straight courses of 1,000 metres and 750 metres on the south side of the lake.

Nine coaching launches, hired to the teams, were able to meet all the requirements of the crews without resorting to compulsory rostering of training periods. Four launches enabled the umpires to be changed after every event; and two umpires were always ready at the start for the forthcoming event.

The preparation of the lake for training and racing was made possible by the work of the Ballarat City Council, which, with the aid of volunteers from local organizations cleared 50,000 cubic yards of weeds from the lake, thus allowing the formation of sufficient training courses to ensure adequate facilities for all crews.

In selecting regatta officials the main difficulty was to ascertain the number of international referees with F.I.S.A. licences who would be present, as these must be approached first in setting up the Jury. Mr. Gaston Mullegg, President of F.I.S.A., resolved the difficulty by offering to







The Cuban four with cox on a training spin.

conduct an examination of Australian officials, and it was decided to give each State an opportunity to be represented in the examination for international referees, and to provide the minor officials for the control of the regatta from the Australians available. Twelve Australian officials qualified for a F.I.S.A. licence and with the overseas officials, formed the Jury. The successful conduct of the regatta was due to the efficient co-operation of all officials who combined together in a competent team.

The guidance of Mr. Mullegg in the final preparations for the regatta was invaluable, and his advice and aid quickly cleared up difficulties. He helped solve language problems, particularly at the F.I.S.A. conference, at which the draw for the heats was made. Mr. Mullegg conducted the whole meeting in three languages—French, English and German.

The entry was most satisfa	ctory;	the	number	of crews starting were:	
Pair-oars without cox			9	Four-oars with cox	 10
Pair-oars with cox			8	Four-oars without cox	 12
Double sculls			8	Eight-oars with cox	 10

Single sculls .. .. .. 12

The programme provided twenty-one heats on Friday, 23rd November; thirteen repechages on 24th November; twelve semi-finals on 26th November; and seven finals on 27th November.

In the conduct of the programme the time-table was adhered to strictly, and on 23rd November, when twenty-one heats were raced at intervals of 15 minutes, every event started at the scheduled time. It was unfortunate that during the repechages on 24th November, after a start had been made under ideal conditions, the sudden change of wind made the course very difficult and necessitated postponement of the remaining events to the next morning, when conditions were favourable and the programme was completed.

Excellent racing was provided throughout the programme and on the final day, 27th November, the 30,000 people present were thrilled by the close racing and by the colourful Victory Ceremonies which followed.

# **Finals**

The single sculls provided one of the finest finishing efforts of the regatta, when Viatcheslav Ivanov (U.S.S.R.) came from fourth position at the 1,500 metres mark to pass Kocerka (Poland) and Kelly (U.S.A.) and went after Mackenzie (Australia) who had led all the way, catching and passing him in the last 250 metres and going on to win the event from the Australian, who was rowing his first international race.

Schneider and Hipper (Germany) led in the early stages of the double sculls, closely pressed by the U.S.A. pair Costello and Gardiner, with U.S.S.R. third and Australia fourth. At the quarter-way mark the Americans took the lead from the Germans, but the perfect sculling of the Russians, Berkoutov and Tiukalov, gradually reduced the lead of the Americans and, just before the half-way mark, they took the lead from America, while the Australians, Riley and Wood, were challenged by the Germans for third position. The Russians went on to win comfortably from U.S.A., with Australia third and Germany fourth.

The U.S.A. gained the first of its three rowing victories in the pair-oars without cox, taking the lead early from Raper and Grace (Australia) with Bouldakov and Victor Ivanov (U.S.S.R.) third. The Russians made a big effort at 750 metres, and passed the Australians but could make no impression on the Americans, Fifer and Hecht, who went on to win comfortably. The Australians, tiring after their early efforts finished fourth behind the Austrian pair Kloimstein and Sageder.

In the pair-oars with cox event, the Polish and U.S.S.R. crews shared the lead in the early stages from U.S.A. and Germany, holders of the European championship. Approaching the half-way mark, the Americans were challenging Poland for the lead and the German crew moved past the Russians to third position. The Polish crew increased its rating in an effort to meet the American challenge, but failed and was then passed by the hard-finishing Germans, who failed to catch the U.S.A. crew, and the Russians, who finished third.

Canada gave one of the best exhibitions of rowing on the lake in winning the event for four-oars without cox. The European champion, Italy, was the first crew to show out at the start, closely followed by U.S.A. and France, with Canada in fourth position. The steering of the crews was perfect, as Italy and France fought for the lead, with U.S.A. close up. At the half-way mark the Canadians, rowing perfectly, took the lead and kept going away, to win comfortably by five lengths from U.S.A., with France third and Italy fourth.

In the event for four-oars with cox, Italy led all the way to win comfortably from Sweden, with Finland third and Australia fourth.

The eight-oared event provided the most thrilling race of the regatta. In a perfect start, the Australian crew took a slight lead in the early stages, hard pressed by Canada, with U.S.A. close up. At 400 metres, the Canadians led the Australians by about a metre, closely followed by the Americans, with Sweden holding on in fourth position. At the half-way mark, U.S.A. held the lead by a narrow margin from Australia and Canada, level, and Sweden, falling back. Australia and Canada were making desperate efforts to overtake U.S.A. and Australia sprinted to take the lead momentarily, but as the sprint died away, America again went to the front, to win its eighth successive Olympic eights victory by a short canvas from Canada, with Australia close up third and Sweden fourth.

After the regatta, Mr. Mullegg congratulated the Organizing Committee, the City of Ballarat, the Australian Amateur Rowing Council and officials on the excellent manner in which it had been conducted. On behalf of the International Rowing Federation Mr. Mullegg presented the Medal of Honor to Councillor K. C. Webb, the Mayor of Ballarat, to honor the outstanding work of the City and citizens of Ballarat in the preparation of Lake Wendouree and the entertainment of the visiting oarsmen. A Medal of Honor was also presented to Mr. M. S. Williams, President of the Australian Amateur Rowing Council and to Mr. N. W. Cairnes, the course manager, a presentation of a watch was made on behalf of the International Rowing Federation.

The unorthodox craft used by the German coxed pair, with cox sitting in front, caused great interest.



### TIME TABLE

Friday, 23rd November	Heats	9.30 a.m. 10.15 a.m. 11.00 a.m. 11.45 a.m. 2.30 p.m. 3.30 p.m. 4.00 p.m.	Four oars with cox Pair oars without cox Single sculls Pair oars with cox Four oars without cox Double sculls Eight oars with cox
Saturday, 24th November	Repechages	9.30 a.m. 10.30 a.m. 11.00 a.m. 12.00 p.m. 2.30 p.m. 4.30 p.m. 5.30 p.m.	Four oars with cox Pair oars without cox Single sculls Pair oars with cox Four oars without cox Double sculls Eight oars with cox
Monday, 26th November	Semi-finals	10.00 a.m. 10.30 a.m. 11.00 a.m. 2.30 p.m. 3.00 p.m. 3.30 p.m.	Four oars with cox Pair oars without cox Single sculls Pair oars with cox Four oars without cox Eight oars with cox
Tuesday, 27th November	Finals	2.30 p.m. 3.00 p.m. 3.30 p.m. 4.00 p.m. 4.30 p.m. 5.00 p.m. 5.30 p.m.	Four oars with cox Pair oars without cox Single sculls Pair oars with cox Four oars without cox Double sculls Eight oars with cox

### SINGLE SCULLS

#### Previous Olympic Winners

1908	H. T. Blackstaffe	Great Britain
1912	W. D. Kinnear	Great Britain
1920	J. B. Kelly	U.S.A.
1924	J. Beresford	Great Britain
1928	H. R. Pearce	Australia
1932	H. R. Pearce	Australia
1936	G. Schäfer	Germany
1948	M. Wood	Australia
1952	J. Tshukalov	U.S.S.R.

There were 12 entries from 12 nations; 12 participants from 12 nations.

#### **HEATS**

The first two in each heat qualified for the Semi-finals, the others for the Repechages.

HEAT 1					Н	EAT 2			
<ol> <li>Viatcheslav Ivanov</li> <li>S. Mackenzie</li> <li>J. R. Hill</li> <li>F. Rabeder</li> </ol>	U.S.S.R. Australia New Zealand Austria	m. 7 7 7 7	s. 26.1 28.8 30.1 36.0	<ol> <li>P. Vlasic</li> <li>K. von Fo</li> <li>S. Martine</li> <li>N. Hatziy</li> </ol>	oli	nis	Yugoslavia Germany Italy Greece	m. 7 7 7 7	s. 31.3 34.4 36.5 51.5
			HE	AT 3					
	<ol> <li>J. B. Kell</li> <li>T. Kocerk</li> <li>T.A.Fox</li> </ol>			U.S.A. Poland Gt. Britain and N. Ireland	m. 7 7 7	24.8 28.1 36.7			
	4. J. E. Roes	ler Fro	emberg	Mexico	8	24.3			



Ivanov, winner of single sculls, receiving his Gold Medal.

#### **REPECHAGES**

The winner of each Repechage qualified for the Semi-finals.

#### REPECHAGE 1

			m.	S.
1. J. R. Hill	New	Zealand	8	29.9
2. N. Hatziyakoumis	Gree	ce	11	00.4
<ol> <li>N. Hatziyakoumis</li> <li>J. E. Roesler Froembe</li> </ol>	rg (M	<i>exico)</i> capsi:	zed and	d did
not finish.				

#### REPECHAGE 2

1. S. Martinoli	Italy	m.	11.8
2. F. Rabeder	Austria	-	16.4
3. T. A. Fox	Gt. Britain and		31.6
	N Ireland		

#### **SEMI-FINALS**

The first two in each Semi-final qualified for the Final.

#### SEMI-FINAL 1

	111.	δ.
1. Viatcheslav Ivanov U.S.S.	S.R. 9	02.7
2. T. Kocerka Polan	ıd 9	05.7
3. J. R. Hill New	Zealand 9	12.5
4. K. von Fersen Germ	any 9	23.2
	•	

#### SEMI-FINAL 2

		m.	S.
<ol> <li>J. B. Kelly, Jnr.</li> </ol>	U.S.A.	9	12.5
2. S. Mackenzie	Australia	9	19.5
3. P. Vlasic	Yugoslavia	9	32.2
4. S. Martinoli	Italy	9	35.7



S. Mackenzie.

## FINAL

		111.	٥.
1. VIATCHESLAV IVANOV	U.S.S.R.	8	02.5
2. S. MACKENZIE	Australia	8	07.7
3. J. B. KELLY, Jnr.	U.S.A.	8	11.8
4. T. Kocerka	Poland	8	12.9



J. B. Kelly, Jnr.



Silver Medallists in double sculls. Watched by partner, Gardiner, a jubilant Costello kisses his wife for good luck.

### DOUBLE SCULLS

Previous Olympic Winners

1920	J. B. Kelly-P. Costello	U.S.A.
	J. B. Kelly-P. Costello	U.S.A.
	P. Costello-C. McIlvaine	U.S.A.
1932	K. Myers-W. E. G. Gilmore	U.S.A.
1936	J. Beresford-L. F. Southwood	Great Britain
1948	R. Burnell-B. Bushnell	Great Britain
1952	T. Cappozzo-E. Guerrero	Argentine

There were 18 entries from 9 nations; 16 participants from 8 nations.

#### **HEATS**

The winner in each heat qualified for the Final, the others for the Repechages.

#### HEAT 1

<ol> <li>U.S.A. (B. P. Costello, JnrJ. A. Gardiner)</li> <li>Gt. Britain and N. Ireland (S. C. Rand-W. H. Rand)</li> <li>Uruguay (M. Seijas-P. Carvalho)</li> <li>Belgium (F. Steenacker-H. Steenacker)</li> </ol>	7	s. 54.5 03.4 09.6 24.1
HEAT 2  1. U.S.S.R. (A. Berkoutov-I. Tiukalov) 2. Germany (T. Schneider-K. Hipper) 3. Australia (M. Riley-M. T. Wood) 4. Czechoslovakia (A. Krajmer-F. Reich)	6	44.4 55.8 01.2 05.1


#### REPECHAGES

The winner in each Repechage qualified for the Final.

#### REPECHAGE 1

1. Australia (M. Riley-M. T. Wood)	m. 8	s. 12.2	
2. Gt. Britain and N. Ireland (S. C. Rand-W. H. Rand)	8	19.4	
3. Belgium (F. Steenacker-H. Steenacker)	9	01.9	
REPECHAGE 2			
1. Germany (T. Schneider-K. Hipper)	8	16.7	
2. Uruguay (M. Seijas-P. Carvalho)	8	27.5	
3. Czechoslovakia (A. Krajmer-F. Reich)	8	38.2	
FINAL			

		m.	S.
1.	U.S.S.R. (A. Berkoutov-I. Tiukalov)	7	240
2.	U.S.A. (B. P. Costello, JnrJ. A. Gardiner)	7	32.2
3.	AUSTRALIA (M. Riley-M. T. Wood)	7	37.4
4.	Germany (T. Schneider-K. Hipper)	7	41.7



The winning U.S.A. pair oars crossing the line.

### PAIR OARS WITHOUT COX

#### Previous Olympic Winners

1908	J. R. K. Fleming-G. L. Thomson	Great Britain
1924	A. Benyon-W. Rossingh	Holland
1928	K. Moeschter-B. Muller	Germany
1932	L. Clive-H. R. A. Edwards	Great Britain
1936	W. Eichhorn-H. Strauss	Germany
1948	J. H. T. Wilson-W. Laurie	Great Britain
1952	Ch. Logg-Th. Price	U.S.A.

There were 18 entries from 9 nations; 18 participants from 9 nations.

#### **HEATS**

The first two in each heat qualified for the Semi-finals, the others for the Repechage.

#### HEAT 1

<ol> <li>New Zealand (R. A. Douglas-R. H. Parker)</li> <li>Australia (P. A. Raper-M. C. Grace)</li> <li>Italy (A. Banchi-M. Clerici)</li> </ol>				
HEAT 2				
<ol> <li>Germany (H. Sauermilch-CG. Hess)</li> <li>Denmark (F. Pedersen-K. Ostrom)</li> <li>Belgium (R. Baetens-M. Knuysen)</li> </ol>	7 7 7	30.1 36.6 45.6		
HEAT 3				
<ol> <li>U.S.A. (J. T. Fifer-D. Y. Hecht)</li> <li>U.S.S.R. (I. Bouldakov-Victor Ivanov)</li> <li>Austria (J. Kloimstein-A. Sageder)</li> </ol>	7 7 7	19.5 29.9 37.0		

#### REPECHAGE

The first two in the Repechage qualified for the Semi-finals.

	111.	δ.
1. Austria (J. Kloimstein-A. Sageder)	7	51.6
2. Italy (A. Banchi-M. Clerici)	8	07.4
3. Belgium (R. Baetens-M. Knuysen)	8	14.2

#### **SEMI-FINALS**


The first two in each Semi-final qualified for the Final.

#### SEMI-FINAL 1

	1111•	S.
1. U.S.S.R. (I. Bouldakov-Victor Ivanov)	8	41.3
2. Austria (J. Kloimstein-A. Sageder)	8	42.4
3. New Zealand (R. A. Douglas-R. H. Parker)	8	44.7
4. Denmark (F. Pedersen-K. Ostrom)	8	55.1
SEMI-FINAL 2		
1. U.S.A. (J. T. Fifer-D. Y. Hecht)	8	37.7
2. Australia (P. A. Raper-M. C. Grace)	8	48.2
3. Germany (H. Sauermilch-CG. Hess)	8	52.3
4. Italy (A. Banchi-M. Clerici)	9	11.1

#### **FINAL**

	111.	δ.
1. U.S.A. (J. T. Fifer-D. Y. Hecht)	7	55.4
2. U.S.S.R. (I. Bouldakov-Victor Ivanov)	8	03.9
3. AUSTRIA (J. Kloimstein-A. Sageder)	8	11.8
4. Australia (P. A. Raper-M. C. Grace)	8	22.2



The Russian pair, Bouldakov and Ivanov, defeating Austrian pair, Kloimstein and Sageder, in semi-final.



The Austrians, Kloimstein and Sageder, receive their Bronze Medals.

#### PAIR OARS WITH COX

#### Previous Olympic Winners

1920 Italy 1924 Switzerland 1928 Switzerland 1932 U.S.A. 1936 Germany 1948 Denmark 1952 France

There were 30 entries from 10 nations; 24 participants from 8 nations.

#### **HEATS**

The last-named competitor in each crew is the cox.

The first two in each heat qualified for the Semi-finals, the others for the Repechage.

#### HEAT 1

<ol> <li>U.S.S.R. (I. Emtchouk-G. Jiline-V. Petrov)</li> <li>Australia (R. B. Duncan-B. D. Dickson-J. Cockbill)</li> <li>Chile (J. Carmona Kopp-J. Contreras Valck-E. Ojeda Monje)</li> </ol>	m. 8 8	s. 06.6 15.9 57.9
HEAT 2		
1. U.S.A. (A. D. Ayrault, JnrC. F. Findlay-A. K. Seiffert)	7	42.8
2. Poland (Z. Schwarzer-H. Jagodzinski-B. Mainka)	7	43.7
3. Belgium (L. Ven-A. Ven-J. Van Thillo)	8	10.6
HEAT 3		
<ol> <li>Germany (KH. von Groddeck-H. Arndt-R. Borkowsky)</li> <li>Austria (J. Kloimstein-A. Sageder-F. König)</li> </ol>	8	03.3 11.2

#### REPECHAGE

The first two in the Repechage qualified for the Semi-finals.

	111.	S.
1. Belgium (L. Ven-A. Ven-J. Van Thillo)	9	12.7
2. Chile (J. Carmona Kopp-J. Contreras Valck-E. Ojeda Monje)	10	13.1

Poland, U.S.S.R., and Austria near the finishing line.





At this stage Germany, on far side, have slight advantage over the U.S.A.

#### **SEMI-FINALS**

The first two in each Semi-final qualified for the Final.

#### SEMI-FINAL 1

<ol> <li>Poland (Z. Schwarzer-H. Jagodzínski-B. Mainka)</li> <li>U.S.S.R. (I. Emtchouk-G. Jiline-V. Petrov)</li> <li>Belgium (L. Ven-A. Ven-J. Van Thillo)</li> <li>Austria (J. Kloimstein-A. Sageder-F. König)</li> </ol>	9	22.8 26.2 29.3 29.7	
SEMI-FINAL 2			

Ι.	Germany (KH. von Groddeck-H. Arndt-R. Borkowsky)	9	24.1
2.	U.S.A. (A. D. Ayrault, JnrC. F. Findlay-A. K. Seiffert)	9	25.1
3.	Australia (R. B. Duncan-B. D. Dickson-J. Cockbill)	9	37.7
4.	Chile (J. Carmona Kopp-J. Contreras Valck- E. Ojeda Monje)	11	03.6

## FINAL

	m.	S.
1. U.S.A. (A. D. Ayrault, JnrC. F. Findlay-A. K. Seiffert)	8	26.1
2. GERMANY (KH. von Groddeck-H. Arndt-R. Borkowsky)	8	29.2
3. U.S.S.R. (I. Emtchouk-G. Jiline-V. Petrov)	8	31.0
4. Poland (Z. Schwarzer-H. Jagodzinski-B. Mainka)	8	31.5



The four oars without cox, head across the Lake.

#### FOUR OARS WITHOUT COX

Previous	Olympic	Winners
FIEVIOUS	CHVIIIIC	winners

1908	Great	Britain	1936	Germany
1924	Great	Britain		Italy
1928	Great	Britain	1952	Yugoslavia
1932	Great	Britain		

There were 62 entries from 14 nations; 48 participants from 12 nations.

#### **HEATS**

 $The \ winner \ in \ each \ heat \ qualified for \ the \ Semi-finals, \ the \ others for \ the \ Repechages.$ 

HEAT 1		
<ol> <li>Canada (A. A. McKinnon-L. K. Loomer-I. W. d'Hondt-D. J. Arnold)</li> <li>Germany (W. Montag-H. Stobbe-G. Kaschlun-M. Fitze)</li> <li>Australia (J. Y. Harrison-P. M. Evatt-G. Williamson-D. R. Anderson)</li> <li>Denmark (E. Tostenaes-M. F. Sorensen-B. Hansen-T. H. Grondahl)</li> </ol>	m. 6 6 6 7	36.6 48.1
HEAT 2  1. U.S.A. (J. R. Welchli-J. D. McKinlay-A. F. McKinlay-J. S. McIntosh)  2. France (G. Guillabert-G. Mercier-Y. Delacour-R. Guissart)  3. Cuba(L.Olivera-O.Lanza-E.Hernandez-J.Perez)	6 7 7	59.2 11.8 17.7
HEAT 3		
<ol> <li>U.S.S.R. (L. Zakharov-A. Cheff-N. Karassev-I. Ivanov)</li> <li>Hungary (C. Kovács-R. Riheczky-Z. Kávai.G. Utó)</li> </ol>	6 6	0).,
HEAT 4		
<ol> <li>Italy (A. Marcelli-G. Zucchi.A. Cantoni-G. Moioli)</li> <li>Poland (K. Blasinski-S. Grajczyk-Z. Paradowski-M. Nietupski)</li> <li>Finland (K. Hänninen-R. Poutanen-V. Lehtelä-T. Pitkänen)</li> </ol>		41.9 46.3 50.3
REPECHAGES		
The winner in each Repechage qualified for the Semi-finals.		
REPECHAGE 1		
1. Germany (W. Montag-H. Stobbe-G. Kaschlum-M. Fitze)	m. 8	2 <sup>8</sup> .2
REPECHAGE 2		
<ol> <li>France (G. Guillabert-G. Mercier-Y. Delacour-R. Guissart)</li> <li>Finland (K. Hänninen-R. Poutanen-V. Lehtelä-T. Pitkänen)</li> </ol>	7 7	44.0 55.1



The Canadian crew winning the first semi-final.

REPECHAGE 3		
1. Australia (J. Y. Harrison-P. M. Evatt-G. Williamson-D. R. Anderson)	8	s. 10.4 17.0
REPECHAGE 4		
		29.3 45.4
The Danish team scratched,		

#### **SEMI-FINALS**

The first two in each Semi-final qualified for the Final.

#### SEMI-FINAL 1

SEMI-TI ME I		
	m.	s.
1. Canada (A. A. McKinnon-L. K. Loomer-I. W. d'Hondt-D. J. Arnold)	7	47.7
2. France (G. Guillabert-G. Mercier-Y. Delacour-R. Guissart)	8	08.4
3. U.S.S.R. (L. Zakharov-A. Cheff-N. Karassev-I. Ivanov)	8	18.3
4. Poland (K. Blasinski-S. Grajczyk-Z. Paradowski-M. Nietupski)	8	32.0
SEMI-FINAL 2		
1. U.S.A. (J. R. Welchli-J. D. McKinlay-A. F. McKinlay- J. S. McIntosh)	7	59.7
2. Italy (A. Marcelli-G. Zucchi-A. Cantoni-G. Moioli)	8	10.2
3. Germany (W. Montag-H. Stobbe-G. Kaschlun-M. Fitze)	8	19.8
4. Australia (J. Y. Harrison-P. M. Evatt-G. Williamson-D. R. Anderson)	8	22.4
FINAL	m	c

	111.	ъ.
1. CANADA (A. A. McKinnon-L. K. Loomer-I. W. d'Hondt-D. J. Arnold)	7	08.8
2. U.S.A. (J. R. Welchli-J. D. McKinlay-A. F. McKinlay-J. S. McIntosh)	7	18.4
3. FRANCE (G. Guillabert-G. Mercier-Y Delacour-R. Guissart)	7	20.9
4. Italy (A. Marcelli-G. Zucchi-A. Cantoni-G. Moioli)	7	22.5

The American crew on the way to winning the second semi-final.



#### FOUR OARS WITH COX

#### Previous Olympic Winners

Germany

1920

Switzerland Switzerland

1928 Italy

1932 Germany 1936 Germany 1948 U.S.A. 1952 Czechoslovakia

There were 58 entries from 11 nations; 50 participants from 10 nations.

#### **HEATS**

The last named competitor in each crew is the cox.


The first two in each heat qualified for the Semi-finals, the others for the Repechages.

HEAT 1		
<ol> <li>Italy (A. Winkler-R. Sgheiz-A. Vanzin-F. Trincavelli-I. Stefanoni)</li> <li>U.S.S.R. (A. Arkhipov-I. Popov-V. Zanine-I. Tcherstvyi-A. Fetissov)</li> <li>New Zealand (P. Lucas-R. Laurent-D. L. Gemmell-A. R. Tong-C. G. Johnstone)</li> </ol>	m. 7 7 7	s. 00.0 07.5 16.2
HEAT 2		
<ol> <li>.Sweden (O. Larsson-G. G. Eriksson-I. Aronsson-S. E. Gunnarsson-B. E. Göransson)</li> <li>.Denmark (E. Tostenaes-M. F. Sorensen-B. Hansen-T. H. Grondahl-J. Wilhelmsen)</li> <li>, Finland (K. Hänninen-R. Poutanen-V. Lehtelä-T. Pitkänen-M. Niemi)</li> </ol>	6 7 7	57.9 05.3 16.2
HEAT 3		
<ol> <li>U.S.A. (J. M. Wynne-D. L. Turner-J. A. McMullen-R. E. Cardwell-E. A. Masterson)</li> <li>Australia (G. C. Cowey-K. J. A. McMahon-R. Libbis-I. Allen-J. E. Jenkinson)</li> <li>Brazil (A. G. Richer-R. Kopper-N. Guarda-J. de Carvalho Filho-S. A. de Souza)</li> <li>Cuba (J. Roa-E. Torres-J. Romero-J. Hurtado-V. Ara)</li> </ol>	7 7 7 7	01.8 01.9 13.9 14.3
REPECHAGES		
The winner in each Repechage qualified for the Semi-finals.		
REPECHAGE 1		
1. New Zealand (P. Lucas-R. Laurent-D. L. Gemmell-A. R. Tong-C. G. Johnstone) 2. Cuba (J. Roa-E. Torres-J. Romero-J. Hurtado-V. Ara)	m. 7 7	s. 16.6 28.2
REPECHAGE 2		
1. Finland (K. Hänninen-R. Poutanen-V. Lehtelä-T. Pitkänen-M. Niemi) 2. Brazil (A. G. Richer-R. Kopper-N. Guarda-J. de Carvalho Filho-S. A. de Souza)	7 7	09.8 25.7
SEMI-FINALS		
The first two in each Semi-final qualified for the Final.		
SEMI-FINAL 1		
<ol> <li>Italy (A. Winkler-R. Sgheiz-A. Vanzin-F. Trincavelli-I. Stefanoni)</li> <li>Australia (G. C. Cowey-K. J. A. McMahon-R. Libbis-I. Allen-J. E. Jenkinson)</li> <li>Denmark (E. Tostenaes-M. F. Sorensen-B. Hansen-T. H. Grondahl-J. Wilhelmsen)</li> <li>New Zealand (P. Lucas-R. Laurent-D. L. Gemmell-A. R. Tong-C. G. Johnstone)</li> </ol>	m. 7 7 8 8	s. 54.4 59.8 08.4 30.7
SEMI-FINAL 2		
<ol> <li>Sweden (O. Larsson-G. G. Eriksson-I. Aronsson-S. E. Gunnarsson-B. E. Göransson)</li> <li>Finland (K. Hänninen-R. Poutanen-V. Lehtelä-T. Pitkänen-M. Niemi)</li> <li>U.S.S.R. (A. Arkhipov-I. Popov-V. Zanine.I. Tcherstvyi-A. Fetissov)</li> <li>U.S.A. (J. M. Wynne-D. L. Turner-J. A. McMullen-R. E. Cardwell-E. A. Masterson)</li> </ol>	8	14.0
FINAL		
<ol> <li>ITALY (A. Winkler-R. Sgheiz-A. Vanzin-F. Trincavelli-I. Stefanoni)</li> <li>SWEDEN (O. Larsson-G. G. Eriksson-I. Aronsson-S. E. Gunnarsson-B. E. Göransson)</li> <li>FINLAND (K. Hänninen-R. Poutanen-V. Lehtelä-T. Pitkänen-M. Niemi)</li> <li>Australia (G. C. Cowey-K. J. A. McMahon-R. Libbis-I. Allen-J. E. Jenkinson)</li> </ol>	m. 7 7 7 7	s. 19.4 22.4 30.9 31.1



Italy leading from Sweden, Australia (far side), and Finland, who passed Australia on the line.

Italy cross the line—clear winners.







Sweden.

Italy.

#### Finl and.



Mr. Avery Brundage presents the Medals to the three crews.



The eights leave the starting bay. From left: U.S.A., Australia, Sweden, Canada.

#### EIGHT WITH OARS COX

Previous Olympic Winners

1908 Great Britain

1912 Great Britain

1920 U.S.A.

U.S.A. U.S.A. 1924

1928

1932 U.S.A. 1936

1948 U.S.A.

1952 U.S.A.

There were 114 entries from 11 nations; 90 participants from 10 nations.

#### HEATS

The last-named competitor in each crew is the cox.

The first two in each heat qualified for the Semi-finals, the others for the Repechage.

- 1. Australia (M. H. Aikman-D. H. Boykett-A. F. Benfield-J. G. Howden-G. O. V. Manton-W. N. Howell- A. C. 605.8 Monger-B. J. Doyle-H. N. Hewitt)
- 2. Canada (P. T. Kueber-R. N. McClure-R. A. Wilson-D. L. Helliwell-D. W. Pretty-W. A. M. McKerlich- D. J. 6 071 McDonald-L. K. West-C. S. Ogawa)
- 3. U.S.A. (T. J. Charlton, Jnr.-D. H. Wight-J. P. Cooke-D. A. E. Beer-C. B. Esselstyn-C. L. Grimes-R. D. Wailes- 6 09.1 R. W. Morey, Jnr.-W. R. Becklean)
- 4. Gt. Britain and N. Ireland (R. A. Wheadon-M. G. Delahooke-I. W. Welsh-K. A. Masser-S. G. D. Tozer- 6 23.9 A. R. Watson-J. A. L. Russell-C. G. V. Davidge-J. F. K. Hinde)

#### HEAT 2

- 1. Czechoslovakia (J. Ventus-E. Antoch-C. Reiskup-J. Sveda-J. Svec-Z. Zára-J. Jindra-S. Lusk-M. Koranda) 2. Japan (Y. Iwasaki-Y. Watanabe-S. Sunaga-Y. Hiki-T. Imamura-Y. Takeda-M. Hara-J. Kato-T. Eda) 6 09.3
- 3. France (S. Marcuzzi-E. Clerc-R. Duc-M. Bas-E. Leguery-J.-J. Vignon-M. Houdayer-R. Massiasse-J. Vilcoq) 130

#### HEAT 3

- 1. Sweden (O. H. Larsson-L. Andersson-K. Hansson-R. I. C. Andersson-K. S. L. Hansson-G. G. Eriksson-I. M. 6 06.4
- Aronsson-S. E. Gunnarsson-B. E. Göransson)

  2. U.S.S.R. (E. Verbine-B. Federov-S. Amiragov-L. Guissen-E. Samsonov-A. Antonov-G. Gouchenko-Y. Kriukov- 6 06.5 V. Petrov)
- 3. Italy (A. Amato-S. Nuvoli-C. T. Campiato-L. Tesconi-A. Casuar-G. C. Casalini-S. Tagliapietra-A. Menicocci- 6 09.5 V. Rubolotta)

11.8



Semi-final 1, U.S.A. (4) defeats Australia by a canvas.

Semi-final 2. Canada well ahead of Sweden and Czechoslovakia.



#### REPECHAGE

The first two in the Repechage qualified for the Semi-finals.

- 1. U.S.A. (T. J. Charlton, Jr.-D. H. Wight-J. P. Cooke-D. A. E. Beer-C. B. Esselstyn-C. L. Grimes-R. D. Wailes-R. W. Morey, Jr.-W. R. Becklean)
- 2. Italy (A. Amato-S. Nuvoli-C. T. Campiato-L. Tesconi-A. Casuar-G. C. Casalini-S. Tagliapietra-A. Menicocci- 7 17.4
- 3. Gt. Britain and N. Ireland (R. A. Wheadon-M. G. Delahooke-I. W. Welsh-K. A. Masser-S. G. D. Tozer- 7 18.1 A. R. Watson-J. A. L. Russell-C. G. V. Davidge-J. F. K. Hinde)
- 4. France (S. Marcuzzi-E. Clerc-R. Duc-M. Bas-E. Leguery-J.-J. Vignon-M. Houdayer-R. Massiasse-J. Vilcoq) 7 22.1

#### **SEMI-FINALS**

The first two in each Semi-final qualified for the Final.

#### **SEMI-FINAL 1**

- 1. U.S.A. (T. J. Charlton, Jr.-D. H. Wight-J. P. Cooke-D. A. E. Beer-C. B. Esselstyn-C. L. Grimes-R. D. Wailes
  8. S. S. R. W. Morey, Jr.-R. W. Becklean)

  9. Australia (M. H. Aikman-D. H. Boykett-A. F. Benfield-J. G. Howden-G. O. V. Manton-W. N. Howell-A C 6 55.6

  1. Monger-R. I. Doyle H. N. Hamitti
- Monger-B. J. Doyle-H. N. Hewitt)
- 3. U.S.S.R. (E. Verbine-B. Federov-S. Amiragov-L. Guissen-E. Samsonov-A. Antonov-G. Gouchenko-V. Kriukov- 7 18.3 V. Petrov)
- 4. Japan (Y. Iwasaki-Y. Watanabe-S. Sunaga-Y. Hiki-T. Imamura-Y. Takeda-M. Hara-J. Kato-T. Eda) . . 7 24.5

#### **SEMI-FINAL 2**

- 1. Canada (P. T. Kueber-R. N. McClure-R. A. Wilson-D. L. Helliwell-D. W. Pretty-W. A. M. McKerlich-D J McDonald-L. K. West-C. S. Ogawa)
- 2. Sweden (O. H. Larsson-L. Andersson-K. Hansson-R. I. C. Andersson-K. S. L. Hansson-G. G. Eriksson-I. M. 7 Aronsson-S. E. Gunnarsson-B. E. Göransson)
- 3. Czechoslovakia (J. Ventus-E. Antoch-C. Reiskup-J. Sveda-J. Svec-Z. Zara-J. Jindra-S. Lusk-M. Koranda) 7
- 4. Italy (A. Amato-S. Nuvoli-C. T. Campiato-L. Tesconi-A. Casuar-G. C. Casalini-S. Tagliapietra-A Menicocci- 7 19.8 V. Rubolotta)


The U.S.A. eights crew.



#### FINAL

- 1. U.S.A. (T. J. Charlton, Jr.-D. H. Wight-J. P. Cooke-D. A. E. Beer-C. B. Esselstyn-C. L. Grimes-R. D. Wailes6 35.2
  R. W. Morey, Jr.-W. R. Becklean)
- CANADA (P. T. Kueber-R. N. McClure-R. A. Wilson-D. L. Helliwell-D. W. Pretty-W. A. M. McKerlich- 6 37.1 D. J. McDonald-L. K. West-C. S. Ogawa)
- 3. AUSTRALIA (M. H. Aikman-D. H. Boykett-A. F. Benfield-J. G. Howden-G. O. V. Manton-W. N. Howell- 6 39.2 A. C. Monger-B. J. Doyle-H. N. Hewitt)
- 4. Sweden (O. H. Larsson-L. Andersson-K. Hansson-R. I. C. Andersson-K. S. L. Hansson-G. G. Eriksson-I. M. 6 48.1 Aronsson-S. E. Gunnarsson-B. E. Göransson)

The finish of the final. U.S.A. (top), Australia (centre), Canada (below).





Canadian crew receiving their Silver Medals.

Mr. John Garland, International Olympic Committee member in U.S.A., presents the Bronze Medals to the Australian crew.





#### UNION INTERNATIONALE DE TIR

President: Eric Carlsson (Sweden)
Secretary-General: Karl A. Larsson (Sweden)

#### SECTION PRESIDENTS

Col. P. E. Ekholm (Finland)—300m.
Frank Parsons (U.S.A.)—Small-bore Rifle
G. Vichos (Greece)—Free Pistol and Silhouette
Count Gouvion St. Cyr (France)—Clay Pigeon
F. Ringvold (Norway)—Running Deer

#### JURY OF APPEAL

President: E. Carlsson

Dr. Demaria (Argentine)

A. Maximov (U.S.S.R.)

#### PRESIDENTS OF RANGE JURIES

G. Durand (France)—Free Rifle

G. Vichos (Greece)—Silhouette

O. Horber (Switzerland)—Small-bore Rifle

B. Bjürsten (Sweden)—Running Deer

E. Zimmermann (Germany)—Free Pistol

J. Wilson (Australia)—Clay Pigeon

H. Schlaepfer (Venezuela)—Classing Committee

#### PRESIDENT OF COMBINED JURIES FOR 50 AND 300 METRES

L. Righetti (Australia)

## AUSTRALIAN COUNCIL OF STATE RIFLE ASSOCIATIONS

Chairman: L. A. Righetti Secretary: Brigadier E. E. Grant, O.B.E.

## AMATEUR PISTOL SHOOTING UNION OF AUSTRALIA

President: F. C. Bott Secretary-Treasurer: F. S. Amies

## AUSTRALIAN CLAY PIGEON TRAP SHOOTING ASSOCIATION

President: J. Wilson Secretary: W. McCullough The ranges for the various shooting events were constructed on the Army rifle range at Williamstown, 7 miles west of Melbourne and about 15 by road from the Olympic Village.

The clay pigeon match was fired at the Royal Australian Air Force Station at Laverton, about 7 miles west of Williamstown.

The shooting events were :-

Clay pigeon 200 pigeons
Free pistol 60 shots
Free rifle 120 shots
Silhouette 60 shots

Running deer 100 shots (50 runs, single shots, and 25 runs, double shots)


small-bore rifle 120 shots (3 positions) small-bore rifle 60 shots (prone).

#### **Targets: Shooting Stations**

Thirty targets and 30 shooting stations were provided for the free rifle at 300 metres. The target machines were part of the permanent equipment of the rifle range and were 14 feet apart (centre to centre). The shooting stations, one for each competitor, were accordingly 14 feet wide. The target groups used were "F", "G" and "H" which are in the centre of the range area.

For the small-bore rifle and free pistol matches at 50 metres, wooden frames for supporting the individual targets were fastened to the target machines in the target pits on "D" and "E" groups. Twenty-two shooting stations, each 12 feet wide and to accommodate two firers, were constructed over the firing point at 50 metres distance from the targets. During the practice period before the Games commenced, competitors complained that the man allotted the left side of each shooting station would be more exposed to the prevailing wind than the other competitor in the station. The Secretary-General of the International Shooting Union asked for a dividing partition to be placed in each shooting station to give all competitors similar protection from the wind. This was arranged and there were then 44 shooting stations, each 6 feet wide.

Two groups, each of five sets of five silhouette targets, were provided for the rapid-fire pistol (silhouette) shooting. The group on which the modern pentathlon and silhouette pistol matches were fired was on "A" group on the eastern side of the rifle range area. All five groups were operated simultaneously by electric power through a synchronous motor with variable gears and solenoids.



The Rumanian Team practising on the silhouette range before dividing partitions were placed in stations.

The practice group was on "J" group between the free rifle and the running deer ranges. Each of the five sets of targets was operated manually, the timing being by stop-watches.

The running deer range was constructed on "K" group. The targets were mounted on a trolley which, when released, ran on rails down an incline under gravity across the 23-metre open space and up an incline on the other side.

#### **Control and Operation Personnel**

Officials for control of the rifle and pistol shooting events were provided by the Australian Council of State Rifle Associations, the Victorian Rifle Association, the Victorian small-bore Rifle Union and the Amateur Pistol Shooting Union of Australia.

The Australian Army made available 12 officers and 200 N.C.O's. and privates for target operation, marking and control, and for duty as recorders in the shooting stations. The efficiency and speed with which these officers and soldiers controlled and operated the targets contributed largely to the success of the conduct of the shooting events.

#### Weather

Frequent heavy rains throughout the winter hampered the work of construction of all shooting stations and the silhouette and running deer ranges, as it was impossible to get material on vehicles over the soft muddy ground. As a result the work was not all completed until immediately before the commencement of the two-week's practice period prior to the Games.

During the practice period, strong gusty winds blew, the temperature was frequently below normal and there was some rain. International Shooting Union officials were alarmed at the prospect of conducting the matches in such conditions, and on some days few competitors from overseas considered it worthwhile practising, but the weather on the days on which the shooting matches were fired was ideal. Light winds, good even light and pleasantly warm temperatures throughout the competitive shooting period made conditions comparatively easy and possible for many records to be broken.

#### Manufacture of Targets

All targets, both cardboard and paper, were printed in Victoria. The running deer targets were produced by the silk screen method.

As all silhouette target machines manufactured overseas were very costly and reports of their operation in previous Games indicated that no type produced to date had been entirely satisfactory, it was decided to endeavour to design and produce the machines here. Brigadier B. F. Hussey of the Australian Army Engineers designed a control mechanism to operate five groups of targets simultaneously and a local engineering company undertook the production. The result was a machine which gave perfect timings which never varied.

Unfortunately, although the method of timing was in accordance with the requirements of the modern pentathlon, a change had been made in the method of timing the exposures for the silhouette pistol matches. It was not until the executive members of the International Shooting Union arrived that it was learned that the method of timing had been altered. However, this was quickly adjusted by having a different gear wheel and worm drive produced for the silhouette pistol matches. These were substituted as soon as the modern pentathlon match was completed and the timings were satisfactory to all concerned.



Two competitors examine a target during training.

#### **Arrangements for Practice**

Target provision was adequate, both for the practice period and the competitions.

A roster was arranged for competitors wishing to practice for the small-bore rifle and pistol and the running deer and silhouette events. However, some competitors arrived on the range without informing the official at the Olympic Village who, every evening, arranged the allocation of times for practice. No portion of the ranges was used to full capacity, however, on any day during the practice period, and few targets were used during the latter part of the afternoons.

No targets were provided for practice on Sundays.

#### **Technical Difficulties**

The chief problems and difficulties encountered were due to the fact that the type of shooting and the requirements were different from anything previously known in Australia, and that some of the regulations and specifications were vague and capable of various interpretations. However, the main construction was completed by the time the International Shooting Union executive officials arrived and adjustments and additions were completed to their satisfaction before the matches were to be fired. In amplification of this statement the adjustments necessary to the firing stations might be explained. The regulations for both the free rifle and small-bore rifle shooting specify that—

"there shall be a line of shooting stations covered by a roof and protected against the wind ".

As the prevailing wind in late November and early December is from the south-west in the morning and usually changes to south in the afternoon (that is, a right-front wind prevails in the morning and a frontal wind in the afternoon), it was considered that solid side partitions between the shooting stations would be all that was required. However, the overseas visitors demanded that the back (or northern side) of the shooting stations should be completely enclosed and that the front should be covered with canvas or some similar material which could be adjusted to meet the wishes of individual competitors. This was arranged and all were satisfied.

Other adjustments necessary were cushions to place under the instep when in the kneeling position, and flags to indicate the strength and direction of the wind.

#### Fire Arms Certificates

The importation of firearms into Melbourne presented some difficulty because the possession of pistols by civilians was illegal. However, a new law was passed by the Victorian Parliament late in 1955 providing that pistols of .22 calibre could be used both in training and in competition. The Police in other States were advised of the procedure which Victoria would adopt and the Customs and Excise Department, a Federal department, was requested to simplify the import of the required arms.

The Technical Director despatched to all countries information regarding arms and ammunition, and at the same time included forms which were to be completed by National Olympic Committees giving details as to the competitors' names and types of weapon. The



The running deer clearly seen against the white background.

detachable counterfoil of this form was to be held by the National Olympic Committee and the form itself despatched to Melbourne. These forms on receipt were passed to the Victoria Police who then issued the necessary certificates to the Attaches of the countries concerned. This arrangement worked well. The firearms certificates remained valid until 31st December, 1956.

#### Competitors

One hundred and fifty-six competitors from 37 nations competed in the seven events. The Russian contestants in winning three Gold, four Silver and one Bronze medals were outstanding, but despite this success fellow competitors from Italy, Canada and Rumania took first and third places in three events.

#### **Competitions**

Clay Pigeon.—Rossini (Italy) in scoring 195 points improved upon the 1952 record by 3 points. Smelczynski (Poland) was second with 190 points followed by three competitors tying with 188, Ciceri (Italy), Moguilevskii (U.S.S.R.), and Nikandrov also of U.S.S.R. They were placed in that order after a shoot off.

Free Pistol.—This was the one event in which the Olympic record was not bettered. T. Ullman's 1936 record of 559 points remained intact. He was again a competitor and finished sixth. Linnosvuo (Finland) and Oumarov (U.S.S.R.) shot an equal 556, Linnosvuo gaining the Gold Medal in the deciding shoot. Pinion (U.S.A.) in taking third place was the only American medallist in the shooting series.

Running Deer.—The number of entries (11) for this event was rather disappointing but to compensate the standard was very high, with the first five all bettering the 1952 record, the winner Romanenko (U.S.S.R.) by no less than 28 points.

Free Rifle.—Borissov (U.S.S.R.) won the Gold Medal principally by a remarkable performance in the prone position, scoring 396 points, a new World record. This gave him a four-point advantage, two of which he dropped in the kneeling and one in the standing position to team companion and Silver Medallist, Erdman, who was nine points ahead of Ylönen (Finland).

Small Bore Rifle—prone.—This provided the highlight of the whole series. Ouellette (Canada), whose rifle had been unsatisfactory, decided to pair with team-mate Boa and use the same rifle. This meant that both had to complete their shoots within the allotted time. Boa shot firstly and, coached by Ouellette, scored an excellent 598 which won him the Bronze Medal. Positions were then reversed, but in the meantime Borissov had scored 599. Ouellette with perfect coolness shot the possible 600 and won the Gold Medal and established a new Olympic record. The standard in this event was very high, only 18 points dividing the 44 competitors.

Small Bore Rifle—three positions.—The shooting in this was more varied particularly in the standing position. Scoring was very open, Bogdanov (U.S.S.R.) and Horínek (Czechoslavakia) having equal total scores, but Bogdanov gaining the Gold Medal due to a better score in the prone position. Sundberg (Sweden) was third and all bettered Kongshaug's (Norway) 1952 record. Boa was the only full scorer with 400 in the prone position, but lost points too heavily in the standing position to gain a place, finishing sixth.

Silhouette.—Petrescu (Rumania) in scoring 587 points took the Gold Medal by two points from Tcherkassov (U.S.S.R.) with fellow Rumanian, Lichiardopol, in third place. The first four placegetters were all ahead of Takács's 1948 record. Takács finished eighth.





Father and son shooting competitors. Germany's A. Sigl and 18 year-old son, Rudolf.

Larsen of Denmark (left) and Taitto of Finland await the start of the small bore event.



#### FREE PISTOL

#### (Distance 50 Metres)

#### 30th November

#### Previous Olympic Winners

1896	S. Paine	U.S.A.
1900	A. Roedern	Switzerland
1912	A. P. Lane	U.S.A.
1920	K. T. Frederick	U.S.A.
1936	T. Ullman	Sweden
1948	E. Vasquez Gam	Peru
1952	H. L. Benner	U.S.A.

World Record: 566 points, 1955, A. Iassinskii, *U.S.S.R.*Olympic Record: 559 points, 1936, T. Ullman, *Sweden* 

There were 41 entries from 25 nations; 33 participants from 22 nations.

Number of Shots.—60, in series of 10. Eighteen trial shots were allowed at the shooter's option before or between the series.

					Sei	ies				
Place	Name	Country	1	2	3	4	5	6	1	Result
1	LINNOSVUO, P. T.	Finland	90	95	91	94	93	93	556	26 x 10
2	OUMAROV, M.	U.S.S.R.	95	91	91	94	93	92	556	24 x 10
3	PINION, O.	U.S.A.	94	92	93	88	93	91	551	
4	Hosaka, C.	Japan	92	91	88	94	91	94	550	24 x 10
5	Iassinskii, A.	U.S.S.R.	90	93	95	92	92	88	550	20 x 10
6	Ullman, T. E.	Sweden	90	90	91	91	94	93	549	
7	Lindblom, A. S. H.	Sweden	87	89	86	92	94	94	542	
8	Tolhurst, L.	Australia	94	90	92	84	91	90	541	
9	Fiorentini, C.	Italy	91	91	88	90	91	89	540	
10	Cooper, F.	Gt. Britain and N. Ireland	84	91	87	92	91	94	539	
11	Benner, H. L.	U.S.A.	82	85	91	95	89	95	537	
12	Maxa, F.	Czechoslovakia	86	91	88	89	93	89	536	
13	Zavitz, J. R.	Canada	94	89	88	90	88	87	536	
14	Hamraberg E.	Colombia	89	81	95	90	95	84	534	
15	Ibarra Zapata, R.	Mexico	89	86	87	88	94	89	533	
16	Sievänen, K. E.	Finland	85	90	82	92	88	89	526	
17	Ueda, Y.	Japan	87	88	87	88	90	86	526	
18	Martijena, A. E.	Argentine	85	91	91	88	88	83	526	
19	Cruzat, I.	Chile	84	86	90	87	90	87	524	
20	des Jamonieres, C. A. J. C.	France	84	81	93	91	90	83	522	
21	Fontt, R.	Chile	81	81	87	87	92	93	521	
22	Vita, A.	Peru	88	81	86	92	81	91	519	
23	Lafortune, JJM.	Belgium	82	88	82	86	89	91	518	
24	D'Lima Polanco, H.	Venezuela	91	83	87	84	82	84	511	
25	Bernal Rugeles, J. I.	Venezuela	85	82	86	86	80	89	508	
26	Flores Garcia, R.	Mexico	82	85	90	80	88	82	507	
27	Johnson, R.	Australia	78	90	78	87	87	86	506	
28	Steele, H. A.	Gt. Britain and N. Ireland	83	85	82	80	85	88	503	
29	Otayza, F.	Peru	81	83	84	87	85	83	503	
30	Kim, Y. K.	Korea	76	71	78	73	81	84	463	
31	Ahmad, M. Z.	Pakistan	67	74	83	81	76	79	460	
32	Hizon, R.	Philippines	71	73	81	73	85	73	456	
33	Chong, J. K. L.	Malaya	56	70	78	75	77	82	438	



### SILHOUETTE

#### (Distance 25 Metres)

#### 4th and 5th December

#### Previous Olympic Winners

1896	J. Phrangudis	Greece
1900	J. Larouy	France
1908	P. van Asbroek	Belgium
1912	A. P. Lane	U.S.A.
1920	M. Paraines	Brazil
1924	H. N. Bailey	U.S.A.
1932	R. Morigo	Italy
1936	C. van Öyen	Germany
1948	K.Takács	Hungary
1952	K.Takács	Hungary

Olympic Record: 580 points, 1948, K. Takács, Hungary

There were 40 entries from 26 nations; 35 participants from 22 nations.

Number of Shots.—60 shots in two courses of 30. A 5-shot trial series without time limit is allowed before each 30-shot course.

Series	of	30	Shots
series	O1	20	SHOW

Pla	ce Name	Country		Cou	rse 1	l		Cou	ırse	2	Result
1	PETRESCU, S.	Rumania	99	99	96	294	98	100	95	293	587/60*
2	TCHERKASSOV, E.	U.S.S.R.	100	100	92	292	99	97	97	293	585/60
3	LICHIARDOPOL, G.	Rumania	96	100	98	294	97	99	91	287	581/60
4	Linnosvuo, P. T.	Finland	97	98	95	290	97	98	96	291	581/60
5	Cervo, O. R.	Argentine	98	96	95	289	100	97	94	291	580/60
6	Kun, S.	Hungary	98	96	94	288	99	97	94	290	578/60
7	Sievänen, K. E.	Finland	97	94	95	286	95	97	98	290	576/60
8	Takács, K.	Hungary	98	95	92	285	99	94	97	290	575/60
9	Beaumont, J.	U.S.A.	98	94	92	284	97	95	96	288	572/60
10	Monteverde Pérez, C. A.	Venezuela	96	99	95	290	93	95	94	282	572/60
11	Castañeda Jiménez, A.	Mexico	96	96	93	285	97	95	94	286	571/60
12	Borriello, M.	Italy	94	96	94	284	98	94	91	283	567/60
13	Forman, J. C.	U.S.A.	93	94	93	280	96	97	93	286	566/60
14	Emmanuelli, M. L.	Puerto Rico	93	99	88	280	96	95	92	283	563/60
15	Hosaka, C.	Japan	97	96	88	281	98	94	90	282	563/60
16	Simâo, P.	Brazil	98	96	86	280	95	95	91	281	561/60
17	Cornejo, G.	Peru	94	94	90	278	96	96	90	282	560/60
18	da Costa Rocha, A.	Brazil	97	98	88	283	96	93	84	273	556/60
19	Flores Garcia, R.	Mexico	93	93	86	272	98	92	94	284	556/60
20	Crassus Moreno, C.	Venezuela	96	90	89	275	99	95	86	280	555/60
21	Chryssafis, E.	Greece	97	88	90	275	98	94	86	278	553/60
22	Gison, M.	Philippines	96	92	80	268	97	94	92	283	551/60
23	Steele, H. A.	Gt. Britain and N. Ireland	94	93	89	276	93	89	93	275	551/60
24	Sorokine, V.	U.S.S.R.	96	97	83	276	99	97	95	291	567/59
25	Zavitz, J. R.	Canada	95	91	88	274	100	86	87	273	547/59
26	Lopez-Torres, A.	Peru	84	95	84	263	98	89	90	277	540/59
27	des Jamonieres, C. A. J. C.	France	93	96	78	267	90	90	82	262	529/59
28	Maitland, F. J.	Australia	90	88	78	256	97	91	82	270	526/59
29	Guzman, E.	Chile	92	93	83	268	90	91	76	257	525/59
30	Saketi, L.	Indonesia	86	89	80	255	95	86	86	267	522/59
31	Ueda, Y.	Japan	88	90	84	262	90	94	75	259	521/59
32	Hamraberg, E.	Colombia	87	97	90	274	83	94	82	259	533/58
33	Cruzat, I.	Chile	93	79	77	249	91	95	93	279	528/58
34	Cooper, F.	Gt. Britain and N. Ireland	91	96	74	261	85	77	63	225	486/55
35	Papps, P	Australia	88	84	84	256	85	80	48	213	469/55

<sup>\*</sup> New Olympic Record.



Silver Medallist, Tcherkassov of U.S.S.R.

Garcia of Mexico congratulates Petrescu on winning the silhouette event.



#### FREE RIFLE

## (Distance 300 Metres) 1st December

Previous	Olympic	Winners
i revious	CHVIIIIIC	williels.

1908	A. Helgerud	Norway
1912	P. R. Colas	France
1920	M. Fischer	U.S.A.
1924	M. Fischer	U.S.A.
1948	E. Grünig	Switzerland
1952	A. Bogdanov	US.S.R.

World Record: 1,143 points, A. Bogdanov (US.S.R.), 1955

Olympic Record: 1,123 points, A. Bogdanov (U.S.S.R.), 1952

There were 31 entries from 21 nations; 20 participants from 14 nations.

Number of Shots.—120 shots in series of 10; 40 prone, 40 kneeling, and 40 standing. Ten trial shots in each position were allowed at the shooter's option before or between the series.


Plac e	e Name	Country	Prone				Kneeling						Standing					
1	BORISSOV, V.	U.S.S.R.	99	98	99	100	396	96	98	95	94	383	91	89	87	92	359	1,138*
2	ERDMAN, A.	US.S.R.	96	100	97	99	392	94	98	98	95	385	87	87	93	93	360	1,137
3	YLÖNEN, V. I.	Finland	96	97	96	98	387	96	96	97	93	382	87	91	92	89	359	1,128
4	Taitto, J. T.	Finland	96	100	99	97	392	96	95	96	92	379	81	91	91	86	349	1,120
5	Antonescu, C.	Rumania	99	95	96	96	386	93	94	94	93	374	81	84	88	88	341	1,101
6	Sundberg, N. J.	Sweden	96	95	97	96	384	93	92	89	93	367	88	83	87	85	343	1,094
7	Kvissberg, A. H.	Sweden	95	98	99	97	389	92	89	87	94	362	82	80	89	91	342	1,093
8	Smith, J. M.	U.S.A.	92	96	99	94	381	93	93	86	96	368	81	84	82	86	333	1,082
9	Krebs, S.	Hungary	95	93	98	93	379	91	88	90	95	364	84	83	83	85	335	1,078
10	Voelcker, H. B., Jnr.	U.S.A.	96	98	96	95	385	88	91	86	90	355	83	84	79	89	335	1,075
11	Ouellette, G. R.	Canada	92	94	91	93	370	88	91	87	91	357	87	85	84	83	339	1,066
12	Valdez, R.	Peru	94	94	93	92	373	80	88	82	88	338	82	86	89	76	333	1,044
13	Gison, M.	Philippines	96	98	97	96	387	90	92	95	91	368	76	74	72	66	288	1,043
14	Baldwin, G.	Peru	95	96	93	95	379	92	92	88	87	359	74	75	70	83	302	1,040
15	Wu, TY.	Republic of China	93	95	92	90	370	81	94	87	87	349	77	76	78	75	306	1,025
16	Wrigley, I. H. P.	Australia	95	96	96	95	382	91	89	88	82	350	63	73	81	72	289	1,021
17	Goff, N.	Australia	96	93	93	90	372	89	87	86	81	343	71	74	73	77	295	1,010
18	Cranmer, S. B. O.	Gt. Britain and N. Ireland	92	89	84	91	356	82	88	84	82	336	72	77	74	84	307	999
19	Chu, H. I.	Korea	88	90	87	73	338	73	62	80	71	286	67	68	76	68	279	903
20	Chaudary, S.	Pakistan	84				84	Wi	thdre	W			12	65	59	47	183	267

<sup>\*</sup> New Olympic Record.


Taitto of Finland placed 4th.



Three competitors in the free rifle.



Ylönen of Finland placed 3rd.



Cranmer of Gt. Britain and N. Ireland placed 18th.

#### RUNNING DEER

#### (Distance 100 Metres)

#### 3rd and 4th December

Previous Olympic Winner

1952 J. Larsen

Norway

Olympic Record: 413 points, J. Larsen (Norway), 1952


There were 18 entries from 10 nations; 11 participants from 6 nations.

Number of Shots.—A total of 100 shots in two courses, the first with 50 runs (single shots) in three series of 20, 20, and 10 runs, and the second with 25 runs (double shots) of three series of 10, 10, and 5 runs. Two trial runs were allowed before each series.

			S	ingle	? Sho	ots	L	oubl	le Sh	ots	
Place	e Name	Country	20	20	10	Total	10	10	5	<b>Total</b>	Result
1	ROMANENKO, V.	U.S.S.R.	91	88	41	220	89	87	45	221	441*
2	SKÖLDBERG, P.O.	Sweden	95	86	42	223	85	80	44	209	432
3	SEVRIOUGUINE, V.	U.S.S.R.	87	86	40	213	87	85	44	216	429
4	Kovács, M.	Hungary	83	78	43	204	85	87	41	213	417
5	Kocsis, M.	Hungary	86	88	41	215	81	80	40	201	416
6	Bergersen, R.	Norway	79	80	44	203	85	81	40	206	409
7	Austrin, B. A.	Sweden	81	82	45	208	76	81	40	197	405
8	Larsen, J. H.	Norway	80	82	37	199	70	75	46	191	390
9	Briceño Martínez, G. E.	Venezuela	62	79	39	180	79	77	39	195	375
10	Anderson, C.	Australia	70	73	41	184	69	65	39	173	357
11	Hall, N. W	Australia	68	66	33	167	64	73	35	172	339

<sup>\*</sup> New Olympic Record,

Romanenko.





Running deer shooting station.

Victors in the running deer. Winner—Romanenko (centre), second—Sköldberg (right), third—Sevriouguine.



#### SMALL BORE RIFLE

# Three Positions (Distance 50 Metres) 4th December

Previous Olympic Winner

1952 E. Kongshaug Norway


Olympic Record: 1,164 points, E. Kongshaug (Norway), 1952

There were 51 entries from 29 nations; 44 participants from 28 nations.

Number of Shots.—120 shots in two courses, the first comprising 40 shots prone and 40 shots kneeling, and the second 40 shots standing. Ten trial shots were allowed in each position before or between the series.

Place	Name	Country	Prone								Standing							
1	BOGDANOV, A.	U.S.S.R.	99	100		100	396		100	97	99	392	95	95	97	97	384	1,172*
2	HORINEK, O.	Czechoslovakia	100	96	98	99	393	99		100	97	395	96	98	95	95	384	1,172
3	SUNDBERG, N. J.	Sweden	97	100	100	100	397	100	100	100	96	396	92	94	94	94	374	1,167
4	Borissov, V.	U.S.S.R.	100		97	98	395	99	95	99	98	391	93	93	94	97	377	1,163
5	Ylönen, V. I.	Finland	99	97	99	99	394	96	98	96	96	386	95	97	92	97	381	1,161
6	Boa, G.S.	Canada	100	100	100	100	400	98	100	97	96	391	94	93	88	93	368	1,159
7	Sirbu, I.	Rumania	99	98	100	100	397	97	98	97	100	392	93	95	90	90	368	1,157
8	Kvissberg, A. H.	Sweden	98	100	100	96	394	97	98	98	96	389	92	92	96	93	373	1,156
9	Sigl, R	Germany	99	98	95	100	392	98	98	96	98	390	96	92	90	95	373	1,155
10	Krebs, S.	Hungary	99	100	100	100	399	93	98	98	96	385	93	92	94	91	370	1,154
11	Sigl, A	Germany	98	99	96	98	391	96	98	98	97	389	92	91	93	98	374	1,154
12	Jackson, A. C.	U.S.A.	98	100	98	99	395	96	98	98	95	387	95	94	90	92	371	1,153
13	Larsen, U. S.	Denmark	98	98	98	99	393	97	97	96	98	388	87	93	96	95	371	1,152
14	Wright, V. F., Jnr.	U.S.A.	99	99	100	99	397	96	98	96	94	384	91	92	92	95	370	1,151
15	Kongshaug, E.	Norway	99	97	99	99	394	98	96	95	97	386	94	94	90	93	371	1,151
16	Jensen, O. C. H	Denmark	98	99	99	100	396	99		100	95	392	89	91	90	91	361	1,149
17	Taitto, J. T.	Finland	98	98	100	99	395	92	99	97	98	386	94	94	86	93	367	1,148
18	Antonescu, C.	Rumania	98	98	99	99	394	96	94	91	87	368	93	97	99	96	385	1,147
19	Lafortune, FJM.	Belgium	99	97	98	96	390	96	97	97	91	381	94	94	94	92	374	1,145
20	Masek, Z.	Yugoslavia	98	99	99	98	394	93	93	94	97	377	92	94	95	92	373	1,144
21	Ouellette, G. R.	Canada	96	100	99	99	394	93	94	95	97	379	95	94	88	91	368	1,141
22	Wu, TY.	Republic of	99	98	97	100	394	96	96	95	95	382	89	91	90	94	364	1,140
		China			0.0		202		0.0		00	201			0.0		2.55	
23	Cranmer, S. B. O.	Gt. Britain and N. Ireland	96	97	99	100	392	96	99	97	99	391	94	92	88	83	357	1,140
24	Mazover, J. L.	France	99	98	97	98	392	96	96	95	93	380	90	90	92	95	367	1,139
25	Caceres, O.	Peru	100	99	100	98	397	97	94	94	97	382	89	83	93	91	356	1,135
26	Varetto, C.	Italy	99	97	97	99	392	99	97	94	97	387	88	85	92	91	356	1,135
27	Tolhurst, D. C.	Australia	98	98		100	393	98	97	97	97	389	81	89	88	91	349	1,131
28	Racca, M. J. A.	France	97	99		100	392	92	93	94	96	375	85	92	89	93	359	1,131
29	Coquis, L.	Peru	99	99	97	97	392	94	95	95	95	379	92	90	89	82	353	1.124
30	Hagen, A.	Norway	99	97	97	97	390	97	92	93	95	377	87	88	94	88	357	1,124
31	Hopkinson, F. W.	Gt. Britain and	96	98	98		392	93	93	91	95	372	89	92	86	92	359	1,123
31	nopamson, 1	N. Ireland	,,	70	,,	100	3,2	,,,	,,,	,,	,,,	3,2	0)	-	00	/-	337	1,123
32	Llabot Alonso, J.	Venezuela	100	99	98	99	396	91	89	96	93	369	87	86	89	91	353	1,118
33	Sobocinski, M.	Brazil	98	98	99	99	394	94	94	94	92	374	83	88	82	94	347	1,115
34	Rule, N.	Australia	97	97	99	100	393	97	99	92	94	382	83	82	87	87	339	1.114
35	Banerjee, H. H.	India	96	93	95	95	379	90	89	95	97	371	88	93	92	88	361	1.111
36	Inokuma, Y.	Japan	100	99	100	99	398	95	92	95	94	376	78	84	89	85	336	1,110
37	Moreira, S.	Brazil	99	98	99	99	395	93	93	96	90	372	81	79	88	87	335	1,102
38	Shaw, H. C.	India	97	97	99	99	392	94	98	90	90	372	75	87	88	88	338	1,102
39	Congreve, R.	Kenya	99	99	100	96	394	88	93	91	92	364	83	82	86	87	338	1,096
40	Maruyama, T.	Japan	97	99	98	99	393	84	93	93	92	362	70	79	91	90	330	1,085
41	Lavine, R. J.	South Africa	99	99	100	99	397	95	94	87	90	366	83	83	77	76	319	1,082
42	Trotter, C. M. Y.	Kenya	96	100	99	96	391	88	82	89	81	340	64	80	78	77	299	1,030
43	Ahmad, M. Z.	Pakistan	97	99	99	94	389	89	88	88	88	353	68	63	60	66	257	999
44	Padillz, G.	Colombia	95	91	97	98	381	79	79	78	81	317	86	74	67	58	285	983

<sup>\*</sup> New Olympic Record.



Wright of U.S.A. (left) and Kvissberg of Sweden (right).



### SMALL BORE RIFLE

#### Prone

#### (Distance 50 Metres)

#### 5th December

### Previous Olympic Winners

1908	A. A. Carnell	Great Britain
1912	F. S. Hird	U.S.A.
1920	L. A. Nuesslein	U.S.A.
1924	H. Coquelin de Lisle	France
	B. Rönnmark	Sweden
1936	W. Rogeberg	Norway
1948	A. Cook	U.S.A.
1952	I. Sirbu	Rumania

Olympic Record: 400/400 points, I. Sirbu, (Rumania), 1952

There were 52 entries from 29 nations; 44 participants from 25 nations.

Number of Shots.—60 shots, in two courses of 30 shots each. Ten trial shots were allowed before or between the series.


					Ser	ies			
Place	Name	Country	1	2	3	4	5	6	Result
1	OUELLETTE, G. R.	Canada	100	100	100	100	100	100	600*
2	BORISSOV, V.	U.S.S.R.	100	100	100	100	100	99	599
3	BOA, G. S.	Canada	99	100	100	100	100	99	598
4	Horínek, O.	Czechoslovakia	100	100	100	98	100	100	598
5	Sirbu, I	Rumania	100	100	100	98	100	100 99	598
6	Krebs, S.	Hungary	100 100	100 100	100 100	100 99	99 99	100	598 598
7 8	Kongshaug, E. Moreira, S.	Norway Brazil	99	99	100	100	100	99	598 597
9	Antonescu, C.	Rumania	100	100	98	99	100	99	596
10	Tolhurst, D. C.	Australia	100	98	100	99	99	100	596
11	Sigl, R	Germany	100	100	100	99	99	98	596
12	Sundberg, N. J.	Sweden	100	99	100	99	100	98	596
13	Hagen, A.	Norway	99	98	100	100	99	100	596
14	Kvissberg, A. H.	Sweden	99	100	100	99	98	100	596
15	Ylönen, V. I.	Finland	100	100	98	100	99	99	596
16	Masek, Z.	Yugoslavia	99 99	100	99	97	100	100	595 505
17 18	Human, J. W.	South Africa Denmark	99 97	100 100	98 100	98 99	100 100	100 99	595 595
19	Larsen, U. S. Wu, TY.	Republic of China	98	99	99	99	100	100	595
20	Sobocinski, M.	Brazil	98	99	99	100	99	99	594
21	Caceres. O.	Peru	97	98	99	100	100	100	594
22	Rule, N	Australia	99	99	99	99	100	98	594
23	Jayme, C.	Philippines	99	98	99	99	99	100	594
24	Inokuma, Y.	Japan	100	98	99	99	99	99	594
25	Lucca Escobar, E.	Venezuela	97	100	100	98	99	100	594
26	Cranmer, S. B.	Gt. Britain and N. Ireland	98	98 99	98	99 99	100 99	100 99	593
27 28	Sigl, A. Coquis, L.	Germany Peru	97 99	99	100 98	99 97	100	100	593 593
28 29	Bogdanov, A.	U.S.S.R.	99	98	99	100	99	98	593
30	Lavine, R. J.	South Africa	98	100	100	97	99	99	593
31	Jackson, A. C.	U.S.A.	97	100	99	99	99	99	593
32	Taitto, J. T.	Finland	100	100	99	96	97	100	592
33	Llabot Alonso, J.	Venezuela	98	98	100	99	98	99	592
34	Castelo, H.	Philippines	97	99	98	100	98	100	592
35	Mazoyer, J. L.	France	97	97	99	98	100	100	591
36	Wright, V. F., Jnr.	U.S.A.	99 99	98 95	97 99	98 98	98 99	100 100	590 590
37 38	Jensen, O. C. H.	Denmark Gt. Britain and N. Ireland	99 97	93 98	99 98	100	99	98	590 590
39	Hopkinson, F. W. Racca, M. J. A.	France	97	98	97	99	100	98	589
40	Congreve, R.	Kenya	97	97	99	98	99	97	587
41	Trotter, C. M.	Kenya Kenya	98	97	98	97	97	99	586
42	Lafortune, FJM.	Belgium	99	100	98	92	96	100	585
43	Maruyuma, T.	Japan	97	96	98	97	98	98	584
44	Ahmad, M. Z.	Pakistan	98	99	96	97	96	96	582

<sup>\*</sup> This is regarded as equalling the 400/400 record.



Two Canadian Medallists. Boa and Ouellette.

Jackson of U.S.A., left, and Sirbu of Rumania.



### CLAY PIGEON

### Previous Olympic Winners

1900	R. de Barbarin	France
1908	W. H. Ewing	Canada
1912	J. R. Graham	U.S.A.
1920	P. McArie	U.S.A.
1924	J. Halasy	Hungary
1952	G. P. Genereux	Canada

There were 33 entries from 18 nations; 32 participants from 18 nations.

Number of Pigeons.—200 clay pigeons, in three courses of 75, 75, and 50 pigeons. Twenty-five pigeons were shot in each round.


Place	Name	Country		29th veml	per	No	30th ovemb	per	1: Decen		Total (Possible 200)
1	ROSSINI, G.	Italy	24	25	25	24	24	23	25	25	195
2	SMELCZYNSKI, A.	Poland	23	24	23	24	24	25	24	23	190
3	CICERI, A.	Italy	24 Tie	23 Sho	24 ot 24	21 = 21	24 2/22		23	25	188
4	Moguilevskii, N.	U.S.S.R.	23 Tie	25 Sho	25 ot 23	25 = 21	24 1/22		23	22	188
5	Nikandrov, I.	U.S.S.R.	23 Tie	23 Sho	25 ot 22	24 = 21			24	22	188
6	Capek, F.	Czechoslovakia	22	23	24	23	23	23	25	24	187
7	Holmquist, K. A.	Sweden	23	24	20	22	21	20	24	24	178
8	Liljedahl, H. G.	Sweden	22	23	20	22	23	20	23	24	177
9	Bryant, J., Jnr.	Australia	22	22	22	24	23	17	23	23	176
10	Pignard, R.	France	23	22	21	22	25	17	22	24	176
11	Aasnaes, H.	Norway	21	19	22	22	22	23	22	25	176
12	Koutsis, J.	Greece	23	22	21	25	21	20	21	22	175
13	Mignini Ranochia, F.	Venezuela	21	20	19	22	19	25	24	22	172
14	Prévost, M.	France	20	22	18	24	22	24	21	20	171
15	Kiszkurno, Z.	Poland	21	20	20	18	24	23	23	21	170
16	Gindre, J. L. M.	Argentine	22	23	17	22	22	20	22	22	170
17	Caldwell, E. G.	Canada	17	20	23	21	23	23	22	20	169
18	Wheater, J.	Gt. Britain and N. Ireland	19	25	20	20	23	19	21	21	168
19	Olivo Márquez, R. A.	Venezuela	21	18	21	23	20	18	22	22	165
20	Mudford, C. G.	Australia	22	21	17	24	20	16	21	23	164
21	Fear, E. E.	Gt. Britain and N. Ireland	22	19	16	21	22	19	20	23	162
22	Peiterz, W.	Colombia	19	19	15	20	22	17	20	23	155
23	Iwata, T.	Japan	20	19	18	23	16	21	16	22	155
24	Beech, E.	Philippines	17	19	18	20	19	15	23	21	152
25	Treybal, I.	Czechoslovakia	22	16	17	17	17	17	23	19	148
26	Valle, F.	Puerto Rico	18	17	19	18	22	19	19	15	147
27	Bozzi, L. A.	Argentine	21	15	21	17	20	18	20	14	146
28	Moe, F. K.	Malaya	22	18	19	15	17	19	19	16	145
29	Liew, F. S.	Malaya	18	15	15	16	20	16	18	22	140
30	Konomi, U.	Japan	16	20	14	17	15	15	22	21	140
31	Jimenez, F.	Puerto Rico	14	14	18	15	14	20	17	14	126
32	Opsal, F. E.	Canada	15	15	13	16	18	15	14	12	118



Clay pigeon shooting stations.



The Medal winners in clay pigeon. From left—Smelczynski, Rossini, and Ciceri.



# FEDERATION INTERNATIONALE DE NATATION AMATEUR

President: Mario L. Negri (Argentine)

Hon. Treasurer: H. E. Fern (Gt. Britain and N. Ireland)

Hon. Secretary: Bertil Sällfors (Sweden)

#### **BUREAU MEMBERS:**

B. Picornell Richier (Spain)

J. Lindquist (Finland)

B. Rajki (Hungary)

K. Abe (Japan)

A. Lemoine (France)

#### JURY OF APPEAL:

Mario L. Negri R. de Raeve B. Picornell Richier R. Max Ritter B. Rajki A. Lemoine B. Sällfors K. Abe W. Berge Phillips

#### AMATEUR SWIMMING UNION OF AUSTRALIA

President: H. A. Bennett

Hon. Sec.-Treasurer and Arena Manager: W. Berge Phillips

#### SWIMMING OFFICIALS

Chief Referees B. Sällfors (Sweden), R. de Raeve (Belgium)

Chief Judges R. Max Ritter (U.S.A.), W. Berge Phillips (Australia)

Chief Timers L. J. Johnson (U.S.A.), K. Abe (Japan)

Chief Turning Judge S. B. Grange (Australia)

Diving Referees G. Matveieff (Gt. Britain and N. Ireland), A. R. Mott (Australia)

Chief Recorders A. N. Blue (Australia), C. B. Phillips (Australia)

Water Polo Secretary E. J. Scott (Gt. Britain and N. Ireland)

Chief Steward J. H. Morison (Australia)
Equipment Officer L. M. Phillips (Australia)

It was a disappointment to the organizers that the entries for the swimming events fell below the anticipated 75 per cent. of Helsinki competitors. The total number of competitors, both men and women was 388 compared with 584 in 1952, and they came from 36 countries as against the 48 who were represented at Helsinki. The reason for this reduction can, it is thought, be attributed to two factors:

- (i) The increased cost of sending competitors to Melbourne as against Helsinki
- (ii) The extremely high standard demanded in all events

The Australian interest in swimming is so great that the facilities provided, a new indoor Swimming Stadium seating 5,500, were totally inadequate to meet the demand for seats which were all sold many months prior to Opening Day. The limited seating accommodation caused some heart burning among both visiting officials and press representatives to whom only restricted accommodation could be given.

The public were admitted to watch the competitors during training periods and on many days this proved so popular that all seats were filled.

Swimming in Melbourne is mostly a summer sport and with extensive beaches almost on the edge of the city the demand for indoor swimming pools has always been limited, and only a few exist; consequently training periods in the available pools had to be on a roster basis. The allocation of these periods and preparation of the roster was under the control of officials of Federation Internationale de Natation Amateur.

The Stadium consisted of two separate pools, swimming and diving. The swimming and water polo pool measuring 50 metres x 20 metres (164 ft. 0½ in. x 65 ft. 7½ in.) was divided into eight lanes, the lanes being marked by painted black lines on the floor of the pool and cork lines floating on the surface. The depth at the start/finish end was 2 metres (6 ft. 6¾ in.) which was consistent for 35 metres (114 ft. 10 in.), then shallowing down to 1.06 metres (3 ft. 6 in.) over the rest of the length. The diving pool was 15.24 metres x 20 metres (50 ft. x 65 ft. 7½ in.) with a depth of 4.88 metres (16 feet) in the centre reducing to 3.35 metres (11 feet) at the side walls. This was the first enclosed separate diving pool ever used at The surface was agitated by compressed air released from the floor of the pool. The level of this pool was approximately 1 metre lower than the main pool which unfortunately made it impossible for spectators in the lower seats along the side of the swimming pool to The pools were heated to a temperature of 72 degrees Fahrenheit see the point of entry. (22.2 degrees Centrigrade).

The feature of the swimming contests was the superiority of the Australians over the Americans and Japanese who had divided the honours over several previous Games. The Medals were distributed among eight nations, Australia gaining the most with 8 Gold (14 counting relays), 4 Silver, 2 Bronze. The U.S.A. contestants took 2 Gold, 4 Silver, 5 Bronze. Japan 1 Gold, 4 Silver; Germany 1 Gold, 1 Bronze; Great Britain and Northern Ireland 1 Gold, 1 Bronze; U.S.S.R. 2 Bronze and South Africa 1 Bronze.



Front row. From left—H.R.H. The Duke of Edinburgh, H.R.H. Prince Axel of Denmark and H.R.H. Prince Jean of Luxembourg.

In twelve previous Olympic Games Australia had won only eleven Gold Medals, and therefore her comparatively sudden dominance is difficult to understand. From the youth of her competitors her force is unlikely to diminish. The Japanese are fighting to regain their former position and the Russians will probably improve considerably. As an example only one of their twelve failed to reach the final in the four diving events, whereas the Australians although entering a full team were entirely eliminated in the qualifying series, a complete contrast to their swimming ability.

#### Men's Events

100 Metres Free Style.—The heats produced no surprises. The favourites Henricks, Devitt, Chapman of Australia, and Patterson of U.S.A. all won their heats with Patterson returning 56.8 secs. which bettered Scholes 1952 record of 57.1 secs. This time was to stand only until the first semi-final which Henricks completed in 55.7 secs.

Three Australians, 3 Americans, 1 Japanese and 1 Frenchman contested the final. Neither Henricks nor Devitt had a good start but they were in the lead at the turn with Chapman and Patterson together behind them. Henricks held a slight lead at the half-way mark but Devitt produced a burst to finish a touch behind Henricks with Chapman third, an all-Australian win. Henricks' time was three-tenths of a second faster than his semi-final record.

400 Metres Free Style.—The 32 competitors were divided into five heats with the eight fastest going straight into the final. Breen (U.S.A.) in heat three at 4 mins. 35.7 secs. was 11 secs. ahead of his nearest opponent, and a preview of the final was seen in heat five with Rose (Australia) returning 4 mins. 31.7 secs. to beat Yamanaka (Japan) by an arm's length. The final did not provide the expected excitement. Rose was clearly the winner—4 mins. 27.3 secs.—by 3 secs. from Yamanaka with Breen a further 2 secs. behind.

1,500 Metres Free Style.—This was a repetition over the longer distance of the 400 metres. The same three, Rose, Yamanaka and Breen were favourites, and Rose and Yamanaka were again drawn in the same heat and with similar result, Rose a touch ahead. This first heat gave an indication of what was to come and their times were nearly half a minute ahead of the previous Olympic best of 18 mins. 30 secs. by Konno (U.S.A.) in 1952,




Water polo match—Yugoslavia v. Australia—in progress.

Austraian and Japanese swimmers also contested the second heat and although finishing well ahead of the others and almost together, the time of the winner, Winram (Australia) 18 mins. 35.7 secs., was slow.

Heat three saw a remarkable performance by Breen, who swimming completely alone recorded 17 mins. 52.9 secs. which broke both World and Olympic records. Whether this effort was wise in view of the obviously gruelling final to come was problematical and caused considerable discussion.

The final saw Breen in the centre with Rose and Yamanaka on either side. Breen, who prefers a fast start, took the lead, but the other two stayed close and Breen's lead grew shorter. At the half-way mark he was still in front but soon after Rose, increasing his speed, took the lead followed by Yamanaka. With 100 metres to go Rose was three or four yards ahead. The Japanese challenged very strongly and reduced the gap but Rose was able to keep the lead and finished 1.4 secs. ahead. Breen was third 8 secs. away. Rose's time of 17 mins. 58.9 secs. was 6 secs. slower than Breen's record but he had achieved his purpose and won the Gold Medal.



Heat 3—1.500 metres. Breen finishing his world record-breaking swim.

100 Metres Backstroke.—The field for this event included 1952 winner Oyakawa and world record holder Wiggins, both of the U.S.A., and with three Australians, Theile, Monckton and Hayres in top form another first-class race was expected. Heat winners were clearly defined, but minor placings were closely contested with three competitors returning identical times necessitating a re-swim for eighth place in the semi-finals, Miersch (Germany) gaining the place from Hurring (New Zealand) and Coignot (France). Only 3.8 secs. divided the eight contestants in the first semi-final and the second was even closer with a difference of 3 secs. between first and eighth. All Australian and American contestants went through to the final. The Japanese were eliminated, one in a heat and two in the semi-finals.

The final became a battle between Theile and Monckton. Theile took the lead and Monckton could make no impression, 1 sec. divided them at the finish. Theile's time of 1 min. 02.2 secs. was 3.2 secs. better than Oyakawa's 1952 record. Third was McKinney (U.S.A.) 1.3 secs. behind Monckton.


200 Metres Breaststroke.—This event restored to the Olympic programme the orthodox breaststroke which from 1936 has been won by exponents of the butterfly stroke. Hamuro's 1936 Olympic time of 2 mins. 42.5 secs. was therefore restored to the record book. The event was unfortunately marred by six disqualifications due to incorrect use of the breaststroke, which included Klein (Germany), the winner of the second heat. Clarification and understanding of the rules should certainly be assured before the next contests.

The first heat saw a head to head struggle between Furukawa (Japan) and Gleie (Denmark) with the Japanese swimmer three-tenths of a second ahead, in a new Olympic record time of 2 mins. 36.1 secs. Neither Zasseda (U.S.S.R.) winner in the second heat nor Yoshimura (Japan) third heat winner could match Furukawa's time.

The final saw Yoshimura and Iounitchev (U.S.S.R.) leading until the half-way mark when Furukawa began his effort and went ahead. On the last lap he was obviously the winner, and finished in 2 mins. 34.7 secs., 2 secs. ahead of fellow countryman Yoshimura who had a great struggle with Iounitchev, gaining second place by only one-tenth of a second. This was one of the closest finals, only 7 secs. dividing the first from last, and all bettered the 1936 time, but by a comparatively small margin compared with the difference in times over the same period in other events.

200 Metres Butterfly Stroke.—This event was added to the Olympic programme for the first time. The Helsinki breaststroke record of 2 mins. 34.4 secs. was transferred to this event, but stood only until the first heat which world record holder Yorzyk (U.S.A.) won very easily in 2 mins. 18.6 secs., nearly 16 secs. faster than Davies in 1952. Heat two, won by Ishimoto (Japan), produced four finalists and the third heat was won very easily by the only qualifier Tumpek (Hungary).

Each heat had been won so decisively that the winners Yorzyk, Ishimoto and Tumpek went to the final very obviously the favourites. Yorzyk won comfortably in 2 mins. 19.3 secs., but Ishimoto and Tumpek battled all the way for second place with Ishimoto winning by the closest touch.



Team captain, John Devitt, is tossed into the pool by the Australian team, after their relay win.

4 x 200 *Metres Relay*,—With eleven nations entered for this event three eliminations were necessary. Of the favoured teams only U.S.S.R. used its strongest team in the heats. Australia in the second heat substituted three members and finished third.

All teams were at full strength for the final. O'Halloran took the first leg for Australia and was slightly ahead of Sorokine of U.S.S.R. at the take-over. Devitt (Australia) followed and increased the lead with Breen taking U.S.A. into second place. The third lap saw Rose (Australia) on his own and the result became secondary to an attempt on the World record. Henricks (Australia) swam the last 200 metres in 2 mins. 04.4 secs., an unofficial world best, to give Australia the new World and Olympic record of 8 mins. 23.6 secs.; 8 secs. behind came the U.S.A., followed by the U.S.S.R. third, swimming 10 secs. slower than they had done in Moscow over a short course, only a few weeks before leaving for Melbourne.

#### Women's Events

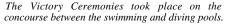
100 Metres Free Style.—The extraordinarily high standard of the three Australian girls, Fraser, Crapp and Leech demanded that any competitor hoping to gain even a minor placing would need to show outstanding ability. It seemed, however, to be a race between Fraser and Crapp.

All three won their heats very comfortably and with equal ease headed the semi-finals, Leech being second to Fraser. Winning times in the semi-finals were both more than 2 secs. better than the Helsinki record of 1 min. 05.5 secs. by Temes (Hungary).

The final was keenly anticipated and from the start Crapp and Fraser, swimming side by side, were the only two in the race. Fraser slightly ahead at the half-way point, Crapp coming level at 75 metres, but Fraser with a furious sprint was able to withstand the challenge and gained the verdict. The official timing gave them a difference of three-tenths of a second, but the finish seemed closer than this would indicate. Only seven-tenths of a second divided third from eighth and the first seven swimmers bettered the previous record, as had eighth, Myburgh (South Africa), in the first semi-final. This made eight in all.

400 Metres Free Style.—This event held two apparent certainties, firstly that Lorraine Crapp would win and secondly that a new Olympic record would be established. Crapp had already bettered the existing Olympic record by 25 secs. in making her World record time of 4 mins. 47.2 secs. earlier in the year.

The final was a procession, Crapp the unchallenged winner in 4 mins. 54.6 secs., Fraser 5 mins. 02.5 secs. and Ruuska (U.S.A.) 5 mins. 07.1 secs. well apart, and all three within the 1952 time. The times of the other finalists were all surprisingly slower than in their heats.





100 Metres Backstroke.—This race appeared more open than the previous two, and swimming on her own in the first heat Judy Grinham (Great Britain and Northern Ireland) established a new Olympic record time of 1 min. 13.1 secs., which was to stand for two heats only, for heat three was won by fellow Britisher Margaret Edwards in 1 min. 13.0 secs. The other heat winner had been Carin Cone (U.S.A.) but nine-tenths of a second slower than Edwards.

The final produced a great race for three-quarters of the distance between Grinham and Edwards when Edwards tired and was passed by Cone. Grinham won by inches, but shared with Cone the new Olympic record time of 1 min. 12.9 secs. Her win was the first women's swimming Gold Medal to go to Britain since 1924.

200 Metres Breaststroke.—A mistake on the programme stated that Eva Székely (Hungary) held the record for this event, however, as Székely had used the butterfly stroke, Eva Novak's time of 2 mins. 54 secs. made with the orthodox stroke when second to Székely was substituted as the record.

Fourteen swimmers only contested this event and with neither U.S.A. nor Australia having strong contestants European countries provided the placegetters. A disappointment was the failure of the record holder Eva Novak, now under her married name E. Gerard-Novak (Belgium), to qualify for the final.

Ursula Happe (Germany) dominated the final and finished in a new record time of 2 mins. 53.1 secs. from Eva Székely and Eva-Maria ten Elsen also of Germany.

- 100 Metres Butterfly Stroke.—As with the men's competition this was a new Olympic event, but attracted only twelve starters, and the U.S.A. provided the first three places. Shelley Mann—1 min. 11.0 secs.—and Nancy Ramey—1 min. 11.9 secs.—in first and second were well ahead of the others both in distance and technique.
- 4 x 100 *Metres Relay.*—Australia appeared on performance basis to be outstanding favourites although the U.S.A. team was considered a serious threat. The excitement started in the first heat with a great race between South Africa, U.S.A. and Germany, but as U.S.A. had three substitutes swimming it was not considered a true indication of ability.

Australia won the second heat with one substitute in a time only three-fifths of a second outside the Helsinki record of 4 mins. 24.4 secs.


The final provided one of the best races of the series with the Americans well above their previous form. Australia was only slightly ahead at the half distance and in the third leg the Australian girl Sandra Morgan fell back and the American went ahead, but in the last few yards Morgan produced a surprising sprint and was ahead again to give Lorraine Crapp a slight advantage over Rosazza, but it was only in the last few yards that Crapp was able to get clear and give Australia another victory; to gain it they had to lower their own world record time by 2.6 secs. to 4 mins. 17.1 secs. The U.S.A. team also bettered the previous record in recording 4 mins. 19.2 secs. South Africa narrowly defeated Germany for third place.

#### **Diving**

This was the first occasion on which the diving competitions were held at night.

Men's Springboard—3 Metres.—The U.S.A. contestants continued to show their superiority in this event, but were given a decided shock by Bronze Medallist J. Capilla Pérez (Mexico) who was leading at the end of the qualifying series. His first dive in the final stage was unfortunately marred by a slip, costing him valuable points which he could not regain. The winner Clotworthy (U.S.A.) was the most consistent performer and his last dive was his most brilliant, earning him 20.8 points and the Gold Medal. Harper (U.S.A.) second, was weaker in the early stages but improved later and more than made up for his early losses.

The considerable difference in points awarded by different judges for the same dives caused some little dissention and comment, the degree of difference was so great in many instances that a more satisfactory basis of judging needs to be achieved. Some awards varied by up to several points.



Men's Highboard—10 Metres.—Mexico's J. Capilla Pérez, Silver Medallist in 1952 took the Gold Medal and broke the sequence after Seven Gold Medals to U.S.A. competitors. The margin of his win .03 points was very small and to second placegetter Tobian (U.S.A.) must go almost equal credit. The Bronze Medal was won by Connor, also of U.S.A., by another small margin, .54 points, from Gerlach (Hungary). Only little more than 3 points divided the first four.

Women's Springboard—3 Metres.—With the Highboard this event was again dominated by Pat McCormick (U.S.A.), who repeated her Helsinki success by winning both Gold Medals in an even more convincing manner than in 1952, the margin of points in this being 16.5 and in the Highboard 3.21.

Irene MacDonald (Canada) in taking the Bronze Medal began the competition extremely well, but unfortunately lost 6.6 points due to a baulk which placed her 4.49 points behind Jeanne Stunyo (U.S.A.)

Women's Highboard—5 and 10 Metres.—Minor placings were closely contested by Juno Irwin 81.64 points and Paula Myers 81.58 points, both of the U.S.A., their difference being only .06 points.

#### Water Polo

The three leading European water polo nations, Hungary, Yugoslavia and U.S.S.R. were favourites in that order, and the results justified that favouritism. Hungary played with greater steadiness and better all-round ability, as comparison of the goal average 20.3 Yugoslavia's 13.8 shows.

The championship was decided on a league basis and quite by chance the last match between Hungary and Yugoslavia was almost a final, Hungary requiring a draw or win to clinch the series. Yugoslavia having drawn with Germany were one point less than Hungary, but a win would have placed them ahead.

In a match full of thrills there was little to choose between the teams, one player, the Hungarian goalkeeper Boros, played brilliantly and to him Hungary very largely owed their win.


The U.S.S.R. side played steadily but did not have the adaptability of Hungary and Yugoslavia, the goal average 14 to 14 gives a good indication of their ability.

Fourth was Italy, 1948 champions, who lost decisively to Hungary, but held both Yugoslavia and U.S.S.R. to a single goal disadvantage.

The general standard of play throughout the tournament was clean and fast and the control of play by the referees most satisfactory.



 ${\it Italian goal keeper, Cavazzoni, saves~a~shot~from~Mchvenieradze~of~U.S.S.R.}$ 



Marshall of Australia competes in his third Olympiad.

Lorraine Crapp (lane 4) wins the 100 metres, semi-final 2, from Marrion Roe (lane 6), Virginia Grant (lane 5), Shelley Mann (lane 3), Nancy Simons (lane 2), and Kate Jobson (lane 1).



## TIME-TABLE FOR SWIMMING EVENTS

	Wednesday, 28th November		Monday, 3rd December
2.00 p.m. 3.00 p.m.	Water Polo, Rumania v. Australia Water Polo, Germany v. Singapore	2.00 p.m.	Springboard Diving, women, first six dives
7.30 p.m.	Water Polo, Yugoslavia v. U.S.S.R.	4.00 p.m.	100 m. Backstroke, women, heats
8.30 p.m.	Water Polo, U.S.A. v. Gt. Britain and	4.50 p.m.	Water Polo, U.S.A. v. Germany
5.0 5 F	N. Ireland	7.30 p.m.	100 m. Butterfly Stroke, women, heats
		8.00 p.m.	4 x 200 m. Relay, men, final
	m 1 40.1 37 1	8.30 p.m.	200 m. Breaststroke, men, heats
	Thursday, 29th November	9.30 p.m.	Water Polo, Hungary v. Italy
2.00 p.m.	100 m. Free Style, men, heats		
3.00 p.m.	200 m. Breaststroke, women, heats		
3.45 p.m.	Water Polo, Hungary v. Gt. Britain and N. Ireland		Tuesday, 4th December
4.45 p.m.	Water Polo, Italy v. Singapore	2.00 p.m.	100 m. Backstroke, men, heats
7.30 p.m.	100 m. Free Style, women, heats	2.55 p.m.	4 x 100 m. Relay, women, heats
8.35 p.m.	100 m. Free Style, men, semi-finals	3.40 p.m.	Water Polo, Yugoslavia v. Germany
9.15 p.m.	Water Polo, U.S.S.R. v. Rumania	7.30 p.m.	400 m. Free Style, men, final
10.15 p.m.	Water Polo, Yugoslavia v. Australia	7.55 p.m.	Springboard Diving, women, final Water Polo, U.S.A. v. Italy
		9.00 p.m.	water Folo, U.S.A. v. Italy
	Friday, 30th November		
10.30 a.m.	Water Polo, Yugoslavia v. Rumania		Wednesday, 5th December
11.30 a.m.	Water Polo, Hungary v. U.S.A.	2.00 p.m.	High Diving, men, first group of dives
2.00 p.m.	200 m. Butterfly Stroke, men, heats	2.00 p.m.	1,500 m. Free Style, men, heats
2.45 p.m.	Springboard Diving, men, first group of	3.20 p.m.	400 m. Free Style, women, heats
4.00	three dives	4.40 p.m.	Water Polo, U.S.S.R. v. U.S.A.
4.00 p.m.	Water Polo, Australia v. U.S.S.R.	7.30 p.m.	High Diving, men, second group of dives
7.30 p.m.	100 m. Free Style, women, semi-finals	7.30 p.m.	1,500 m. Free Style, men, heats
7.55 p.m.	100 m. Free Style, men, final	8.50 p.m.	100 m. Backstroke, women, final
8.20 p.m.	200 m. Breaststroke, women, final	9.15 p.m.	100 m. Butterfly Stroke, women, final
8.45 p.m.	Springboard Diving, men, second group of three dives	9.40 p.m.	100 m. Backstroke, men, semi-finals
10.10 p.m.	Water Polo, Italy v. Germany	10.20 p.m.	Water Polo, Hungary v. Germany
	Saturday, 1st December		Thursday, 6th December
2.00 p.m.	4 x 200 m. Relay, men, heats	2.00 p.m.	High Diving, women, first group of dives
2.40 p.m.	Water Polo, Italy v. U.S.S.R.	3.25 p.m.	Water Polo, U.S.S.R. v. Hungary
7.30 p.m.	Springboard Diving, men, final	7.30 p.m.	200 m. Breaststroke, men, final
8.35 p.m.	100 m. Free Style, women, final	7.55 p.m.	100 m. Backstroke, men, final
8.55 p.m.	200 m. Butterfly Stroke, men, final	8.20 p.m.	4 x 100 m. Relay, women, final
9.15 p.m.	400 m. Free Style, men, heats	8.50 p.m.	High Diving, men, final
10.40 p.m.	Water Polo, Yugoslavia v. U.S.A.	9.55p.m.	Water Polo, Yugoslavia v. Italy

### Friday, 7th December

2.00 p.m.	Water Polo, U.S.S.R. v. Germany
7.30 p.m.	400 m. Free Style, women, final
7.55 p.m.	1,500 m. Free Style, men, final
8.30 p.m.	High Diving, women, final
9.20 p.m.	Water Polo, Yugoslavia v. Hungary

#### 100 METRES FREE STYLE

### Previous Olympic Winners


			m.	S.			sec.
1896	A. Hajos	Hungary	1	22.2	1928 J. Weissmuller	U.S.A.	58.6
1908	C. M. Daniels	U.S.A.	1	05.6	1932 Y. Miyazaki	Japan	58.2
1912	D. Kahanamoku	U.S.A.	1	03.4	1936 F. Csik	Hungary	57.6
1920	<ul> <li>D. Kahanamoku</li> </ul>	U.S.A.	1	01.4	1948 W. Ris	U.S.A.	57.3
1924	<ul> <li>J. Weissmuller</li> </ul>	U.S.A.		59.0	1952 C. Scholes	U.S.A.	57.4


World Record: 54.8 sec., R. Cleveland (U.S.A.), 1954. Olympic Record: 57.1 sec., C. Scholes (U.S.A.), 1952. There were 34 entries from 19 nations; 34 participants from 19 nations.

### FIRST ROUND

The first 16 qualified for the Semi-finals.							
	HEAT 1	_		F	HEAT 2		
<ol> <li>J. Henricks</li> <li>R. Hanley</li> <li>W. Steuart</li> <li>L. Balandine</li> <li>H. Köhler</li> <li>K. Käyhkö</li> <li>A. Laurent</li> </ol>	Australia U.S.A. South Africa U.S.S.R. Germany Finland Belgium	57.3 57.8 59.2 59.6 59.8 59.8 60.7	<ol> <li>M. Koy</li> <li>A. Emi</li> <li>V. Soro</li> <li>Kin-Ma</li> <li>H. Blee</li> <li>S. Mart</li> <li>P. Dun</li> </ol>	inente okine in Cheung eker tinez	Japan France U.S.S.R. Hong Kong Germany Colombia South Africa	57.7 58.0 58.6 59.8 60.1 60.2 60.4	
	HEAT 3			Н	EAT 4		
<ol> <li>J. Devitt</li> <li>P. Pucci</li> <li>H. Suzuki</li> <li>P. Voell</li> <li>K. Williams</li> <li>D. Ford</li> <li>S. Bajaj</li> </ol>	Australia Italy Japan Germany Gt. Britain and N. Ireland South Africa India	57.2 58.3 58.4 58.4 59.4 59.5 61.6	1. L. Patte 2. A. Tan 3. C. Pede 4. H. de 5. H. Nas 6. A. Jany	i ersoli Melo Lara ution	U.S.A. Japan Italy Brazil Indonesia France	56.8* 57.1 58.5 59.9 60.1 60.2	
	<ol> <li>G. Cha</li> <li>W. Wo</li> <li>R. Rob</li> <li>G. Dol</li> <li>G. Par</li> <li>D. Ara</li> <li>Shiu-M</li> </ol>	oolsey berts bay k bani ing Wan	Australia U.S.A. Gt. Britain and N. Ireland Hungary Canada Philippines Hong Kong Olympic Record.	sec. 57.8 58.2 58.3 58.5 58.8 60.2 60.7			

38 Henricks in action.





From left—Devitt, Henricks, and Chapman.

# **SEMI-FINALS**The first 8 Qualified for the Final.

SE	MI-FINAL 1	The jirsi & Quanji	SE	MI-FINAL 2	
<ol> <li>J. Henricks</li> <li>R. Hanley</li> <li>A. Tani</li> <li>A. Eminente</li> <li>H. Suzuki</li> <li>V. Sorokine</li> <li>P. Pucci</li> <li>C. Pedersoli</li> </ol>	Australia U.S.A. Japan France Japan U.S.S.R. Italy Italy	sec. 55.7* 56.9 57.4 58.0 58.0 58.2 58.8 59.0	<ol> <li>J. Devitt</li> <li>G. Chapman</li> <li>L. Patterson</li> <li>W. Woolsey</li> <li>G. Dobay</li> <li>M. Koga</li> <li>P. Voell</li> <li>R. Roberts</li> </ol>	Australia Australia U.S.A. U.S.A. Hungary Japan Germany Gt. Britain and N. Ireland	sec. 56.4 56.9 57.1 58.0 58.1 58.6 58.9

### FINAL

1. J. HENRICKS 2. J. DEVITT 3. G. CHAPMAN 4. L. Patterson 5. R. Hanley 6. W. Woolsey	Australia Australia Australia U.S.A. U.S.A. U.S.A.	sec. 55.4* 55.8 56.7 57.2 57.6
6. W. Woolsey	U.S.A.	57.6
7. A. Tani	Japan	58.0
8. A. Eminente	France	58.1

<sup>\*</sup> New Olympic Record.

### 400 METRES FREE STYLE

### Previous Olympic Winners

			m.	S.
1904	C. M. Daniels	U.S.A. (402 m.)	6	16.2
1908	H. Taylor	Great Britain	5	36.8
1912	G. R. Hodgson	Canada	5	24.4
1920	N. Ross	U.S.A.	5	26.8
1924	J. Weissmuller	U.S.A.	5	04.2
1928	U. A. Zorilla	Argentine	5	01.6
1932	C. L. Crabbe	U.S.A.	4	48.4
1936	J. Medica	U.S.A.	4	44.5
1948	W. Smith	U.S.A.	4	41.0
1952	J. Boiteux	France	4	30.7

World Record: 4 m. 26.7 sec., F. Konno (U.S.A.), 1954. Olympic Record: 4 m. 30.7 sec., J. Boiteux (France), 1952.

There were 39 entries from 22 nations; 32 participants from 19 nations.

### FIRST ROUND

The first 8 qualified for the Final.

HEAT 1			HEAT 2				
<ol> <li>K. O'Halloran</li> <li>K. Nonoshita</li> <li>A. Romani</li> <li>W. Woolsey</li> <li>S. Kelly dos Santos</li> </ol>	Australia Japan Italv U.S.A. Brazil		38.2	1. J. Wardrop  Gt. Britain and  N. Ireland  2. A. Briscoe  3. G. Onekea  4. H. Köhler  Germany	4 4	s. 39.8 41.4 41.6 43.5	
6. U. Babol 7. Shiu-Ming Wan	Philippines Hong Kong	4 5	53.4 02.6	5. H. Nasution Indonesia 6. P. Ostrand Sweden 7. G. Martinez Colombia 8. R. Martin Cuba	4 4 4	44.0 45.9 51.4 58.2	

 $Rose\ winning\ the\ 400\ metres.$ 



	HEAT 3				HEAT 4		
1. G. Breen 2. P. Duncan 3. K.Käyhkö 4. Y. Noda	U.S.A. South Africa Finland Japan	m. s. 4 35.7 4 46.7 4 49.6 4 49.9	2. J. E 3. W.		Australia France Canada Gt. Britain and	m. 4 4 4	s. 34.5 37.9 40.4 42.6
5. G. Montserret	France	4 52.6	5. B. 1	Vikitine Steuart	N. Ireland U.S.S.R. South Africa Philippines	4 4 4	42.8 43.0 49.0
			HEAT 5				
	1. M. I 2. T. Y 3. H. Z 4. J. A 5. J. C	amanaka Zierold ts	Australia Japan Germany Hungary France	m. s. 4 31.7 4 31.8 4 35.7 4 47.6 4 49.3			

### FINAL

1. M. ROSE, Australia	2. T. YAMANAKA, Japan	3. G. BREEN, U.S.A.	4. K. O'Halloran, Australia
m. s. m. s. 1 03.1 1 08.5 1 08.9 1 06.8 4 27.3*	m, s. m. s. 1 02.6 1 09.0 1 09.7 1 09.1 4 30.4	m. s. m. s. 1 02.6 1 09.4 1 10.4 1 10.1 4 32.5	m. s. m. s. 1 05.4 1 08.8 1 09.9 1 08.8 4 32.9
5. H. Zierold, Germany	6. G. Winram, Australia	7. K. Nonoshita, Japan	8. A. Romani, <i>Italy</i>
m. s. m. s. 1 03.5 1 10.9 1 11.9 1 08.3 4 34.6	m. s. m. s. 1 05.3 1 09.4 1 10.7 1 09.5 4 34.9	m. s. m. s. 1 04.4 1 10.8 1 12.3 1 10.7 4 38.2	m. s. m. s. 1 04.6 1 11.0 1 13.8 1 12.3 4 41.7
	* New Ol	ympic Record.	


### 1,500 METRES FREE STYLE

### Previous Olympic Winners

			m.	S.
1904	E. Rausch	Germany (1,609 m.)	27	18.2
1908	H. Taylor	Great Britain	22	48.4
1912	G. R. Hodgson	Canada	22	000
	N. Ross	U.S.A.	22	23.2
	A. Charlton	Australia	20	06.6
1928	A. Borg	Sweden	19	51.8
	K. Kitamura	Japan	19	12.4
	N. Terada	Japan	19	13.7
	J. McLane	U.S.A.	19	18.5
1952	F. Konno	U.S.A.	18	300

World Record: 17 m. 59.5 sec., M. Rose (*Australia*), 1956. Olympic Record: 18 m. 30.0 sec., F. Konno (*U.S.A.*), 1952.

There were 28 entries from 15 nations; 20 participants from 11 nations.



Rose, Yamanaka, and Breen finished in that order in both 400 and 1,500 metres.

## FIRST ROUND

The first 8 qualified for the Final.

### HEAT 1

1. M. Rose, Australia	2. T. Yamanaka, Japan	3. W. Slater, <i>Canada</i>	4. G. Montserret, <i>France</i>	5. G. Csordás, Hungary
m. s. m. s.	m. s. m. s.	m₊ s. m. s.	m. s. m. s.	m. s. m. s.
1 05.7	1 04.9	1 08.2	1 08.4	1 08.0
2 17.6	2 16.8	2 22.8	2 24.3	2 24.7
3 30.2	3 29.4	3 37.2	3 40.7	3 40.2
$4\ 43.\overline{3}$	$4\ \overline{41.5}$	4 52.0	4 58.6	4 57.9
5 56.3	5 54.0	6 06.8	6 16.0	6 17.2
7 09.4	7 06.5	7 22.6	7 33.7	7 36.0
8 22.6	8 19.0	8 38.4	8 51.1	8 55.5
9 35.2	9 32.0	9 54.3	10 08.6	10 16.3
10 48.1	10 45.3	11 10.4	11 26.5	11 37.3
12 00.5	11 59.2	12 26.3	12 44.6	12 59.3
13 13.4	13 12.4	13 42.2	14 02.7	14 19.1
14 26.2	14 26.1	14 59.6	15 20.3	15 00.0
15 39.4	15 39.9	16 17.6	16 38.8	17 01.3
16 53.2	16 54.0	17 34.6	17 58.3	18 22.9
18 04.1	* 18 04.3	18 51.6	19 17.4	19 44.2

<sup>\*</sup> New Olympic Record.

#### HEAT 2

Y. Aoki, Japan m. s. m. s. 1 06.1 2 18.8 3 33.4 4 48.4 6 03.8 7 19.6 8 35.3 9 51.1 11 06.5 12 22.6 13 38.2 14 53.8 16 09.7 17 25.4 18 36.0	U.S.A. m. s. m. s. 1 08.5 2 23.3 3 39.0 4 55.8 6 13.5 7 31.2 8 49.3 10 07.4 11 25.8 12 44.9 14 03.3 15 21.4 16 39.6 17 57.6	South Africa m. s. m. s. 1 06.7 2 19.6 3 36.2 4 54.6 6 14.4 7 36.3 8 59.6 10 22.6 11 46.4 13 09.3 14 32.2 15 55.0 17 17.2 18 39.5	Cuba m. s. m. s. 1 08.4 2 24.2 3 43.4 5 04.1 6 25.3 7 47.0 9 08.3 10 30.6 11 53.0 13 43.3 14 36.2 15 57.6 17 19.3 18 41.5
	HEAT 3		
Záborsky, Hungary	France	Philippines	U.S.S.R.
m. s. m. s.  1 10.2 2 26.2 3 43.2 5 00.0 6 16.4 7 32.1 8 47.6 10 02.8 11 19.1 12 35.6 13 52.5 15 10.3 16 27.1 17 45.1 19 01.2	1 09.9 2 24.7 3 39.7 4 55.8 6 12.7 7 29.5 8 47.7 10 04.2 11 22.1 12 39.6 13 58.0 15 16.6 16 36.2 17 54.5  19 10.8	1 07.0 2 20.4 3 35.6 4 53.0 6 09.8 7 27.8 8 46.4 10 05.0 11 24.0 12 43.4 14 02.5 15 21.7 16 41.6 18 01.5	1 10.6 2 26.8 3 43.4 5 00.4 6 17.4 7 34.3 8 51.2 10 09.6 11 28.2 12 48.4 14 07.4 15 27.1 16 45.3 18 04.2
	Germany		
m. s. 1 10.5 2 22.2 3 44.2 5 02.7 6 21.0 7 40.8 9 00.2	10 11 12 14 15 16	19.0 37.9 57.2 16.0 34.7 53.8 12.3	
2. J. Boiteux.	HEAT 4 3. S.	Yagi.	4. D. Radcliff,
France m. s. 1 07.0 2 20.0 3 34.4 4 48.6 6 02.8 7 16.6 8 32.5 9 49.0 11 06.3 12 23.0 13 39.0 14 56.1 16 14.0 17 31.9	m. s. m  1  2  3  4  6  7  8  9  11  12  13  15  16	Japan  s. m. s.  107.9  221.5  336.5  51.7  606.2  21.4  336.7  52.8  609.9  27.7  445.5  603.5	U.S.A.  m. s. m. s. 1 07.9 2 22.0 3 37.4 4 52.5 6 07.3 7 23.2 8 39.6 9 57.7 11 15.4 12 34.2 13 53.8 15 13.7 16 32.6 17 51.3 ————————————————————————————————————
	Japan   m. s. m. s.   1 06.1   2 18.8   3 33.4   4 48.4   6 03.8   7 19.6   8 35.3   9 51.1   11 06.5   12 22.6   13 38.2   14 53.8   16 09.7   17 25.4	Martin   M	m. s.

### FINAL

1. M. ROSE,  Australia	2. T. YAMANAKA, Japan	3. G. BREEN, U.S.A.	4. M. Garretty,  Australia
m. s. m. s.  1 04.8 2 14.7 3 27.3 4 39.6 5 52.2 7 05.8 8 18.8 9 31.8 10 43.7 11 55.8 13 08.0 14 20.7 15 34.0 16 47.0	m. s. m. s.  1 05.1 2 15.4 3 27.5 4 39.9 5 52.8 7 05.3 8 18.8 9 31.6 10 45.0 11 57.8 13 10.8 14 24.8 15 38.1 16 51.4  ———————————————————————————————————	m. s. m. s.  1 04.5 2 14.6 3 27.1 4 39.6 5 52.4 7 05.2 8 18.3 9 31.8 10 44.6 11 57.1 13 10.9 14 24.6 15 39.3 16 54.3	m. s. m. s.  1 06.9 2 19.4 3 31.8 4 45.3 5 59.1 7 12.6 8 26.7 9 40.9 10 55.7 12 11.4 13 26.9 14 41.9 15 58.1 17 12.9
5. W. Slater,	6. J. Boiteux,	7. Y. Aoki,	8. G. Winram,
Canada	France	Japan	Australia
m. s. m. s. 1 09.9 2 25.4 3 40.7 4 55.5 6 10.6 7 25.9 8 40.6 9 55.2 11 10.2 12 25.3 13 40.4 14 56.5 16 12.2 17 27.8	m. s. m. s.  1 06.9 2 22.9 3 33.9 4 48.5 6 04.1 7 20.0 8 35.8 9 51.4 11 06.8 12 22.2 13 38.4 14 54.5 16 10.6 17 27.7	m. s. m. s. 1 07.1 2 19.9 3 33.6 4 48.8 6 04.6 7 20.4 8 36.4 9 52.5 11 08.9 12 25.1 13 40.8 14 55.8 16 11.0 17 28.0	m. s. m. s. 1 07.0 2 18.6 3 33.6 4 47.6 6 03.8 7 19.9 8 36.2 9 52.2 11 08.7 12 26.4 13 44.8 15 04.0 16 24.3 17 44.8
17 27.8 ————— 18 38.1	17 27.7 ———————————————————————————————————	17 28.0 ———— 18 38.3	17 44.8 ———— 19 0

### 100 METRES BACKSTROKE

### Previous Olympic Winners

			m.	S.
1908	A. Bieberstein	Germany	1	24.6
1912	H. Hebner	U.S.A.	1	21.2
1920	W. Kealoha	U.S.A.	1	15.2
1924	W. Kealoha	U.S.A.	1	13.2
1928	G. H. Kojac	U.S.A.	1	08.2
1932	Y. Kiyokawa	Japan	1	08.6
1936	<ul> <li>A. Kiefer</li> </ul>	$\dot{U.S.A.}$	1	05.9
1948	A. Stack	U.S.A.	1	06.4
1952	Y. Oyakawa	U.S.A.	1	05.4

World Record: 1 m. 01.5 sec., A. Wiggins (U.S.A.), 1955. Olympic Record: 1 m. 05.4 sec., Y. Oyakawa (U.S.A.), 1952. There were 26 entries from 16 nations; 25 participants from 14 nations.

#### FIRST ROUND

The first 16 qualified for the Semi-finals.

	In	е jirsi 10 qианреа	Jor ine Semi-Jinais.			
	HEAT 1			HEAT 2		
		m s.			m. s.	
<ol> <li>R. Christophe</li> </ol>	France	1 04.2*	<ol> <li>G. Sykes</li> </ol>	Gt. Britain and	1 06.2	
2. J. Hayres	Australia	1 04.4		N. Ireland		
3. L. Magyar	Hungary	1 06.1	2. K. Tomita	Japan	1 06.4	
4. A. Wiggins	U.S.A.	1 06.2	3. G. Bozon	France	1 06.4	
5. H. Rigby	Gt. Britain and	1 06.9	4. E. Miersch	Germany	1 07.5	
	N. Ireland		5. L. W. N. Hurring	New Zealand	1 07.5	
6. A. Nazir	Pakistan	1 10.7	6. P. Cayco	Philippines	1 11.6	
	* New Olympic Record.					



Theile ahead in third heat.

HEAT 3	
IILAI J	HEAT 4

		m. S.			m. s.
1. D. Theile	Australia	1 04.3	1. J. Monckton	Australia	1 03.4*
2. Y. Oyakawa	U.S.A.	1 05.2	2. F. McKinney	U.S.A.	1 06.0
3. K. Hase	Japan	1 06.3	3. D. Pfeiffer	Germany	1 06.7
4. W. Brockway	Gt. Britain and	1 07.7	4. L. Bacík	Czechoslovakia	1 06.9
	N. Ireland		5. G. Coignot	France	1 07.5
5. J. Goncalves Filho	Brazil	1 07.9	6. H. Ninomiya	Japan	1 09.2
6. Kin-Man Cheung	Hong Kong	1 14.0	7. H C Lim	Malaya	1 12.4

### **SEMI-FINALS**

The first 8 qualified for the Final.

SEMI-FINAL 1   SEMI-FINAL 2		The first 6 qualified for the 1 that.					
2. D. Theile Australia 1 04.8 3. Y. Oyakawa U.S.A. 1 05.0 4. G. Sykes Gt. Britain and 1 06.5 5. K. Tomita Japan 1 06.5 6. D. Pfeiffer Germany 1 07.6 7. L. Magyar Hungary 1 07.6 7. L. Magyar Hungary 1 07.6 8. H. Rigby Gt. Britain and 1 07.6 8. H. Rigby Gt. Britain and 1 07.6 8. H. Rigby Gt. Britain and 1 07.6		SEMI-FINAL 1		SE	MI-FINAL 2		
N. Ireland	<ol> <li>D. Theile</li> <li>Y. Oyakawa</li> <li>G. Sykes</li> <li>K. Tomita</li> <li>D. Pfeiffer</li> </ol>	Australia U.S.A. Gt. Britain and N. Ireland Japan Germany	1 04.8 1 05.0 1 06.5 1 06.5 1 07.6	<ol> <li>R. Christophe</li> <li>J. Hayres</li> <li>F. McKinney</li> <li>A. Wiggins</li> <li>G. Bozon</li> <li>K. Hase</li> <li>E. Miersch</li> </ol>	France Australia U.S.A. U.S.A. France Japan Germany	1 1 1 1 1	05.0 05.3 06.4 06.5 06.5 06.6

### FINAL

			m.	s.
	D. THEILE	Australia	1	02.2*
2.	J. MONCKTON	Australia	1	03.2
	F. McKINNEY	U.S.A.	1	04.5
4.	R. Christophe	France	1	04.9
5.	J. Hayres	Australia	1	05.0
6.	G. Sykes	Gt. Britain and	1	05.6
	•	N. Ireland		
7.	A. Wiggins	U.S.A.	1	05.8
8.	Y. Oyakawa	U.S.A.	1	06.9

\* New Olympic Record.

### 200 METRES BREASTSTROKE

This was a return to the orthodox Breaststroke, Butterfly Stroke not being allowed.

### Previous Olympic Winners

			m. s.		m. s.
1908	F. Holman	Great Britain	3 09.2	1924 R. Skelton <i>U.S.A.</i>	2 56.6
1912	W. Bathe	Germany	3 01.8	1928 Y. Tsuruta Japan	2 48.8
1920	H. Malmroth	Sweden	3 04.4	1932 Y. Tsuruta Japan	2 45.4
		1936 Т	Hamuro	Ianan 2 42 5	

World Record: 2 m. 31.0 sec., M. Furukawa (*Japan*), 1955.

Olympic Record: 2 m. 42.5 sec., T. Hamuro (*Japan*), 1936.

There were 23 entries from 17 nations; 21 participants from 17 nations.

### FIRST ROUND

The first 8 qualified for the Final.

HEAT 1				HEAT 2				
Japan Denmark U.S.S.R. Belgium India d P. Nabiula (Philip <sub>l</sub>	m. 2 2 2 2 2 3 spines	s. 36.1* 36.4 43.9 48.4 170 ) were	<ol> <li>I. Zasseda</li> <li>T. Gathercole</li> <li>M. Sanguily</li> <li>R. Kohn</li> <li>I. Szivós</li> <li>A. Gomez (Colombia disqualified.</li> </ol>	U.S.S.R. Australia Cuba Luxembourg Hungary ) and H. Klein (Ga	m. 2 2 2 2 3 sermany	s. 40.1 40.2 41.8 50.9 18.7 ) were		
EAT 3			FI	NAL				
Japan U.S.S.R. France Belgium Gt. Britain and N. Ireland U.S.A.	2 2 2 2 2 2	38.6 41.2 43.0 43.5 47.1 52.2	<ol> <li>M. FURUKAWA</li> <li>M. YOSHIMURA</li> <li>K. IOUNITCHEV</li> <li>T. Gathercole</li> <li>I. Zasseda</li> <li>K. Gleie</li> <li>M. Sanguily</li> </ol>	Japan Japan U.S.S.R. Australia U.S.S.R. Denmark Cuba ance) was disqualif	2 2 2 2 2 2 2 2	34.7* 36.7 36.8 38.7 39.0 40.0 42.0		
	Japan Denmark U.S.S.R. Belgium India d P. Nabiula (Philip) EAT 3  Japan U.S.S.R. France Belgium Gt. Britain and N. Ireland U.S.A.	m.   Japan   2   Denmark   2   U.S.S.R.   2   Belgium   2   India   3   d P. Nabiula (Philippines   Late   3   Japan   2   U.S.S.R.   2   France   2   Belgium   2   Gt. Britain and   N. Ireland   2	m. s.   Japan   2 36.1*   Denmark   2 36.4   U.S.S.R.   2 43.9   Belgium   2 48.4   India   3 170   d P. Nabiula (Philippines) were   EAT 3   Japan   2 38.6   U.S.S.R.   2 41.2   France   2 43.0   Belgium   2 43.5   Gt. Britain and   N. Ireland   U.S.A.   2 52.2   E.S.   2 47.1   N. Ireland   U.S.A.   2 52.2   E.S.   2 47.1   E.S.A.   2 52.2   E.S.   2 47.1   E.S.A.   2 52.2   E.S.   E.S.	m. s.    Japan	Mapan   2   36.1*   1.   I. Zasseda   U.S.S.R.	M.   S.   M.		

<sup>\*</sup> New Olympic Record.

Gold Medallist, Furukawa.





Yorzyk leading in the first heat.

### 200 METRES BUTTERFLY STROKE

New Olympic Event

Previous Olympic Winners of Breaststroke Event but using Butterfly action

1948 J. Verdeur *U.S.A.* 2 39.3 1952 J. G. Davies *Australia* 2 34.4

World Record: 2 m. 16.7 sec., W. A. Yorzyk (U.S.A.), 1956. Olympic Record: 2 m. 34.4 sec., J. G. Davies (Australia), 1952. There were 20 entries from 14 nations; 19 participants from 14 nations.

### FIRST ROUND

The first 8 qualified for the Final.

	HEAT 1			HEAT 2	
<ol> <li>W. Yorzyk</li> <li>J. Marshall</li> <li>A. Popescu</li> <li>R. Pirolley</li> <li>J. Ats</li> <li>W.OcampoPérez</li> </ol>	U.S.A. Australia Rumania France Hungary Mexico	m. s. 2 18.6* 2 26.8 2 29.9 2 30.1 2 31.1 2 41.4	<ol> <li>T. Ishimoto</li> <li>B. Wilkinson</li> <li>E. Rios Aleman</li> <li>J. Nelson</li> <li>P. Nabiula</li> <li>S. Khan</li> </ol>	Japan Australia Mexico U.S.A. Philippines India	m. s. 2 24.2 2 27.2 2 28.1 2 29.4 3 03.2 3 06.3
	HEAT 3			FINAL	
<ol> <li>G. Tümpek</li> <li>H. Weber</li> <li>G. Symonds</li> <li>A. Lozada</li> <li>G. Park</li> <li>S. Ghazi</li> <li>S. Fong</li> </ol>	Hungary Germany Gt. Britain and N. Ireland Philippines Canada Pakistan Malaya	2 23.3 2 34.4 2 35.7 2 43.5 2 47.2 2 48.0 2 56.0 * New O	1. W. YORZYK 2. T. ISHIMOTO 3. G. TUMPEK 4. J. Nelson 5. J. Marshall 6. E. Rios Aleman 7. B. Wilkinson 8. A. Popescu  llympic Record.	U.S.A. Japan Hungary U.S.A. Australia Mexico Australia Rumania	2 19.3 2 23.8 2 23.9 2 26.6 2 27.2 2 27.3 2 29.7 2 31.0

### 4 x 200 METRES RELAY

### Previous Olympic Winners

		m.	S.
1908	Great Britain	10	55.6
1912	Australia	10	11.2
1920	U.S.A.	10	04.4
1924	U.S.A.	9	53.4
1928	U.S.A.	9	36.2
1932	Japan	8	58.4
1936	Japan	8	51.5
1948	U.S.A.	8	46.0
1952	U.S.A.	8	31.1

World Record: 8 m. 24.5 sec., U.S.S.R. (B. Nikitine, V. Stroujanov, G. Nikolaev, V. Sorokine), 1956.


Olympic Record: 8 m. 31.1 sec., U.S.A. (W. Moore, W. Woolsey, F. Konno, J. McLane), 1952.

There were 62 entries from 12 nations; 50 participants from 11 nations.

### FIRST ROUND

The first 8 teams qualified for the Final.

		the first 8 teams qualif	nea for the Final.		
	HEAT 1			HEAT 2	
1. Japan	H. Suzuki A. Tani K. Nonoshita T. Yamanaka	m. s. m. s. 2 11.8 2 08.8 2 10.3 2 07.0 8 37.9	1. Gt. Britain and N. Ireland	K. Williams R. Roberts N. McKechnie J. Wardrop	m. s. m. s. 2 11.7 2 13.1 2 06.6 2 07.7 8 39.1
2. <i>U.S.A</i> .	R. Hanley P. Jecko R. Tenabe F. Konno	2 08.7 2 09.1 2 12.2 2 08.3 8 38.3	2. U.S.S.R	V. Stroujanov G. Nikolaev V. Sorokine B. Nikitine	2 11.6 2 08.8 2 10.4 2 08.7 839.5
3. Germany	H. Köhler HJ. Reich H. Zierold H. Bleeker	2 11.7 2 12.0 2 07.8 2 11.0 8 42.5	3. Australia.	. J. Devitt G. Chapman G. Hamilton M. Garretty	2 07.5 2 08.4 2 15.4 2 08.9 8 40.2
4. South Africa	W. Steuart A. Briscoe D. Ford P. Duncan	2 09.6 2 08.7 2 12.5 2 12.2 8 43.0	4. France .	. A. Eminente J. Collignon A. Jany J. Boiteux	2 11.6 2 13.4 2 13.4 2 18.1 856.5
5. Italy	F. Dennerlein P. Galletti G. Elmi A. Romani	2 09.7 2 13.0 2 12.7 2 07.7 8 43.1	5. Hungary.	. G. Dobay G. Csordás S. Záborsky J. Ats	2 12.8 2 16.5 2 14.7 2 13.2 8 57.2
			6.Philippines.	. D. Arabani A. Lozada B. Sailani U. Babol	2 15.9 2 16.9 2 15.5 2 17.4 9 05.7



Twelve swimmers crowd the dais after receiving their relay Medals.

## FINAL

1. AUSTRALIA	K. O'Halloran J. Devitt M. Rose J. Henricks	m. s. m. s. 2 06.8 2 06.4 2 06.0 2 04.4 8 23.6**	5. Germany	H. Köhler HJ. Reich H. Zierold H. Bleeker	m. s. m. s.  2 10.3 2 12.1 2 08.4 2 12.6 8 43.4
2. U.S.A.	R. Hanley G. Breen W. Woolsey F. Konno	2 08.0 2 07.7 2 07.0 2 08.8 8 31.5	6. Gt. Britain and N. Ireland	R. Williams R. Roberts N. McKechnie J. Wardrop	2 11.4 2 13.8 2 11.6 2 08.4 8 45.2
3. U.S.S.R.	V. Sorokine V. Stroujanov G. Nikolaev B. Nikitine	2 07.5 2 11.5 2 09.0 2 06.7 8 34.7	7. Italy	F. Dennerlein P. Galletti G. Elmi A. Romani	2 09.8 2 13.4 2 13.5 2 09.5 8 46.2
4. Japan	M. Koga A. Tani K. Nonoshita T. Yamanaka	2 10.0 2 08.5 2 10.5 2 07.6 8 36.6	8. South Africa	W. Steuart A. Briscoe D. Ford P. Duncan	2 11.2 2 11.8 2 13.6 2 12.9 8 49.5

### SPRINGBOARD DIVING

Previous Olympic Winners

1904	R. Sheldon	U.S.A.
1908	A. Zürner	German
1912	P. Günther	German
1920	L. Kuehn	U.S.A.
1924	A. White	U.S.A.
1928	P. Desjardins	U.S.A.
1932	M. Galitzer	U.S.A.
1936	R. Degener	U.S.A.
1948	B. Harlan	U.S.A.
1952	D. Browning	U.S.A.

There were 24 entries from 13 nations; 24 participants from 13 nations.

The Men's Springboard Diving Competition consisted of five voluntary dives with limited degrees of difficulty, and one voluntary dive without limit from the 3-metre springboard. The twelve divers with the highest scores competed in a final consisting of four voluntary dives without limit.

Place	Name	Country	1	2	3	4	5	6	Total	7	8	9	10	Total	Result
1	B. CLOTWORTHY	U.S.A.	11.06	13.09	15.01	16.72	16.94	17.25	90.07	15.33	16.72	16.64	20.80	69.49	159.56
2	D. HARPER	U.S.A.	10.08	12.24	14.06	16.06	16.28	14.70	83.42	17.48	16.33	19.76	19.24	72.81	156.23
3	J. CAPILLA PÉREZ	Mexico	13.26	11.40	12.92	16.50	15.62	20.54	90.24	7.28	17.16	18.46	17.55	60.45	150.69
4	G. Whitten	U.S.A.	10.78	12.75	14.63	17.16	16.72	17.16	89.20	17.71	12.74	15.12	13.78	59.35	148.55
5	G. Oudalov	U.S.S.R.	10.72	10.88	14.91	15.40	14.25	16.90	83.06	14.72	13.78	16.12	12.96	57.58	140.64
6	R. Brener	U.S.S.R.	12.32	11.56	14.44	15.75	13.42	16.33	83.82	12.74	19.24	14.16	9.18	55.32	139.14
7	G. Mund	Chile	10.72	9.60	12.92	15.62	14.52	17.16	80.54	16.10	13.23	15.18	12.48	56.99	137.53
8	J. Gerlach	Hungary	10.56	10.54	13.30	15.18	14.07	16.80	80.45	15.64	12.39	14.08	13.52	55.63	136.08
9	I. Kasakov	U.S.S.R.	10.03	11.05	13.64	13.64	10.20	16.12	74.68	15.41	14.95	12.54	11.76	54.66	129.34
10	W. Patrick	Canada	10.36	10.05	11.97	14.74	16.56	11.96	75.64	10.50	15.18	14.56	11.44	51.68	127.32
11	J. Botella Medina	Mexico	9.69	10.03	12.73	14.00	15.18	16.64	78.27	14.03	11.76	13.64	9.62	49.05	127.32
12	Y. Baba	Japan	9.66	11.73	14.49	10.80	14.30	16.79	77.77	15.62	13.44	13.80	6.24	49.10	126.87
13	F. Siák	Hungary	11.73	10. 05	9.69	15.62	12.10	15.41	74.60						
14	C. Pire	France	9.92	11.39	12.35	17.68	9.35	13.64	74.33						
15	H. Vasenius	Finland	14.74	13.86	8.40	10.03	11.97	14.82	73.82						
16	P. D. Tarsey	Gt. Britain and N. Ireland	8.82	10.20	11.97	14.30	12.54	14.82	72.65						
17	A. Winther	Australia	11.73	9.86	12.32	11.78	7.93	17.42	71.04						
18	R. Mabuchi	Japan	9.12	9.01	11.97	13.44	13.64	13.64	70.82						
19	J. McCann	Australia	9.44	9.52	11.97	12.00	14.52	11.73	69.18						
20	R. Faulds	Australia	9.44	9.86	9.00	12.76	12.96	14.82	68.84						
21	R. E. Cann	Gt. Britain and N. Ireland	10.03	9.69	10.64	11.40	13.20	13.00	67.96						
22	T. Raanan	Israel	10.37	6.45	12.54	12.98	10.56	12.24	65.14						
23	F. A. Telles Ribeiro	Brazil	8.26	6.97	10.26	14.08	9.24	13.26	62.07						
24	R. Walsh	Gt. Britain and N. Ireland	9.92	9.35	7.41	13.00	5.72	12.81	58.21						



Clotworthy, winner of the springboard event.

### HIGH DIVING

Previous Olympic Winners

1904	G. E. Sheldon	U.S.A.
1908	H. Johansson	Sweden
1912	A. Adlerz	Sweden
1920	C. Pinkston	U.S.A.
1924	A. White	U.S.A.
1928	P. Desjardins	U.S.A.
1932	H. Smith	U.S.A.
1936	M. Wayne	U.S.A.
1948	S. Lee	U.S.A.
1952	S. Lee	U.S.A.


There were 24 entries from 12 nations ; 22 participants from 10 nations.

The Men's High Diving Competition consisted of six voluntary dives with limited degrees of difficulty from the 10 metres platform. The twelve divers with the highest scores then competed in a final consisting of four voluntary dives without limit.

Place	Name	Country	1	2	3	4	5	6	Total	7	8	9	10	Total	Result
1	J. CAPILLA PÉREZ	Mexico	10.20	11.73	12.92	14.04	15.30	14.49	78.68	16.79	16.75	18.90	21.32	73.76	152.44
2	G. TOBIAN	U.S.A.	10.05	11.68	10.26	14.63	11.52	18.63	76.77	18.00	18.90	18.98	19.76	75.64	152.41
3	R. CONNOR	U.S.A.	10.50	11.39	13.11	14.04	11.52	19.68	80.24	16.56	16.33	16.90	19.76	69.55	149.79
4	J. Gerlach	Hungary	12.78	9.12	13.68	14.63	14.76	12.80	77.77	16.06	18.24	17.68	19.50	71.48	149.25
5	R. Brener	U.S.S.R.	11.20	11.97	9.36	13.86	12.00	18.17	76.56	13.23	19.24	15.75	18.17	66.39	142.95
6	W. Farrell	U.S.A.	10.20	10.20	12.42	13.11	13.50	15.64	75.07	14.72	13.50	19.71	16.12	64.05	139.12
7	F. Siák	Hungary	10.08	11.34	10.40	13.49	10.98	16.56	72.85	15.18	14.40	18.20	18.20	65.98	138.83
8	M. Tchatchba	U.S.S.R.	11.20	11.70	11.40	11.88	14.44	12.40	73.02	16.08	14.82	15.86	14.74	61.50	134.52
9	A.CapillaPérez	Mexico	10.65	10.71	10.98	12.60	13.14	16.10	74.18	15.62	15.12	13.78	14.04	58.56	132.74
10	J. Botella Medina	Mexico	10.20	10.71	10.88	7.00	14.04	16.56	69.39	12.96	10.34	14.56	18.20	56.06	125.45
11	Y. Baba	Japan	11.88	12.92	12.40	9.80	11.34	12.42	70.76	14.52	14. 03	13.20	11.18	52.93	123.69
12	R. Mabuchi	Japan	11.52	12.40	9.44	12.96	12.39	11. 05	69.76	13.86	12.19	11.28	13.11	50.44	120.20
13	G. Galkine	U.S.S.R.	10.26	8.10	15.87	11.04	11.68	11.97	68.92						
14	P. D. Tarsey	Gt. Britain and N. Ireland	9.92	10.83	11.16	11.52	10.88	14.03	68.34						
15	W. Patrick	Canada	8.85	11.22	9.90	11.16	10.98	15.60	67.71						
16	H. Vasenius	Finland	10.24	9.18	12.19	13.30	12.60	9.12	66.63						
17	F. Murphy	Australia	10.44	12.19	11.59	10.20	11.16	10.71	66.29						
18	W. Tully	Australia	10.98	8.84	9.12	12.35	11.00	13.20	65.49						
19	G. Mund	Chile	4.64	9.92	10.98	9.69	12.60	15.18	63.01						
20	R. Walsh	Gt. Britain and N. Ireland	9.86	9.88	8.96	11.70	10.88	11.28	62.56						
21	R. E. Cann	Gt. Britain and N. Ireland	10.08	9.88	9.12	11.34	5.40	14.26	60.08						
22	B. Holmes	Australia	12.76	7.82	9.35	10.98	8.70	8.40	58.01						



Highboard Medallists, From left— Tobian (second), J. Capilla Pérez (first), and Connor (third).



#### METRES FREE STYLE (WOMEN)100

		m. s.			m. s.
1912 F. Durack	Australia	1 22.2	1932 H. Madison	U.S.A.	1 06.8
1920 E. Bleibtrey	U.S.A.	1 13.6	1936 H. Mastenbroek	Holland	1 05.9
1924 E. Lackie	U.S.A.	1 12.4	1948 G. Andersen	Denmark	1 06.3
1928 A. Osipowitch	U.S.A.	1 11.0	1952 K. Szóke	Hungary	1 06.8

World Record : 1 m. 02.4 sec., L. Crapp (Australia), 1956. Olympic Record : 1 m. 05.5 sec., J. Temes (Hungary), 1952.

There were 36 entries from 16 nations; 35 participants from 16 nations.

### FIRST ROUND

The first 16	qualified for	the Semi-finals.
--------------	---------------	------------------

	1 ne	jirsi 10 quanjie	a for the semi-finals.			
HEAT 1			HEAT 2			
		m. s.			m. s.	
1. L. Crapp	Australia	1 03.4*	1. N. Simons	U.S.A.	1 06.5	
2. J. Rosazza	U.S.A.	1 05.5	<ol><li>K. Szóke</li></ol>	Hungary	1 08.0	
3. H. Stewart	Canada	1 07.1	3. K. Jansen	Germany	1 08.3	
4. J. Myburgh	South Africa	1 07.1	4. O. Vouaux	France	1 08.6	
5. A. Hellström	Sweden	1 08.5	5. F. Ewart	Gt. Britain and	1 08.8	
6. I. Sweyd	Belgium	1 08.9		N. Ireland		
7. W. C. Griffin	New Zealand	1 10.4	6. S. Shimada	Japan	1 11.8	
8. M. Northrop	Kenya	1 12.8		1		
HEAT 3			HEAT 4			
1. M. D. Roe	New Zealand	1 05.9	1 F. Leech	Australia	1 04.9	
2. V. Gyenge	Hungary	1 06.6	2 Z.Ordögh	Hungary	1 06.5	
3. B. Klomp	Germany	1 07.7	3 K. Jobson	Sweden	1 07.3	
4. H. Frost	France	1 08.8	4. S. Roberts	South Africa	1 07.9	
<ol><li>B. L. Barrón Serrano</li></ol>	Mexico	1 09.5	5 C. Steffin	Germany	1 08.1	
6. Y. Sato	Japan	1 10.3	6. H. Jinno	Japan	1 08.8	
7. G. Lozada	Pĥilippines	1 13.7	7. G. Priestley	Canada	1 09.2	
F	HEAT 5					
1. D. Fraser	Australia	1 02 .4*				
2. N. Myburg	South Africa	1 05.1	Lorraine Cran	p breaks Olympic Record	in heat 1	
3. V. Grant	Canada	1 05.1	Dorraine Crap	p breaks Grympic Record	in near 1.	
4 6 16	TIGA	1 05.1				

4. S. Mann 5. F. Hogben 1 05.4 1 08.5 U.S.A. Gt. Britain and
N. Ireland France Israel 1 09.9 1 10.3





Dawn Fraser after the final when she set new World and Olympic times for 100 metres.

### **SEMI-FINALS**

	SEMI-FINAL1	The first 8 quali	fied for the Final.	SEMI-FINAL 2	
<ol> <li>D. Fraser</li> <li>F. Leech</li> <li>J. Rosazza</li> <li>N. Myburgh</li> <li>V. Gyenge</li> <li>Z.Ordögh</li> <li>H. Stewart</li> <li>B. Klomp</li> </ol>	Australia Australia U.S.A. South Africa Hungary Hungary Canada Germany	m. s. 1 03.0 1 05.2 1 05.9 1 06.0 1 06.4 1 06.9 1 06.9 1 07.9	<ol> <li>L. Crapp</li> <li>M. D. Roe</li> <li>V. Grant</li> <li>S. Mann</li> <li>N. Simons</li> <li>K. Jobson</li> <li>S. Roberts</li> <li>J. Myburgh</li> </ol>	Australia New Zealand Canada U.S.A. U.S.A. Sweden South Africa South Africa	m. s. 1 03.1 1 05.3 1 05.5 1 05.5 1 06.1 1 06.6 1 06.7

## FINAL

1. D. FRASER	Australia	m. 1	s. 02.0**
2. L. CRAPP	Australia	1	02.3
3. F. LEECH	Australia	i	05.1
4. J. Rosazza	U.S.A.	Ī	05.2
5. V. Grant	Canada	Ī	05.4
6. S. Mann	U.S.A.	Ī	05.6
7. M. D. Roe	New Zealand	1	05.6
8. N. Myburgh	South Africa	Ī	05.8

<sup>\*\*</sup> New World Record and New Olympic Record.

# 400 METRES FREE STYLE (WOMEN)

Previous Olympic Winners

		m. s.			III. S.
1924 M. Norelius	U.S.A.	6 02.2	1936 H. Mastenbroek	Holland	5 26.4
1928 M. Norelius	U.S.A.	5 42.8	1948 A. Curtis	U.S.A.	5 17.8
1932 H. Madison	U.S.A.	5 28.5	1952 V. Gyenge	Hungary	5 12.1

World Record: 4 m. 47.2 sec., L. Crapp (*Australia*), 1956. Olympic Record: 5 m. 12.1 sec., V. Gyenge (*Hungary*), 1952. There were 29 entries from 15 nations; 26 participants from 13 nations.

#### FIRST ROUND

The first 8 qualified for the Final.

	The first 6 quai	grea for the 1 that.	
HEAT 1	HEAT 2	HEAT 3	HEAT 4
1. V. Gyenge,  Hungary  m. s. m. s.  1 09.8 2 30.0 3 52.5	1. M. Shriver, <i>U.S.A.</i> m. s. m. s. 1 11.2 2 30.0 3 49.5 5 07.6*	1. D. Fraser,  Australia  m. s. m. s.  1 08.9 2 26.0 3 44.6  5 02.5*	1. L. Crapp,  Australia m. s. m. s.  1 09.6 2 25.8 3 42.6 5 00.2*
2. H. Frost,  France  1 12.3 2 30.6 3 51.4  5 14.4	2. S. Morgan,  Australia 1 10.2 2 29.8 3 50.9 5 07.8	2. S. Ruuska, <i>U.S.A.</i> 1 11.7 2 30.3 3 50.1 5 10.3	2. S. D. Gray, <i>U.S.A.</i> 1 12.8 2 34.3 3 56.7 5 16.7
3. K. Larsson,  Sweden  1 13.2 2 34.6 3 58.5 5 18.3	3. I. Künzel,  Germany  1 11.4 2 33.8 3 58.7  5 20.8	3. R. Székely,  Hungary  1 11.9 2 31.1 3 52.1 5 10.5	3. N. Myburgh,  South Africa  1 14.4 2 36.2 3 58.6 5 16.8
4. B. Whittall, Canada 1 13.6 2 35.8 3 59.4 5 21.7	4. G. Priestley,  Canada  1 14.1 2 37.4 4 03.1 5 27.5	4. S. Roberts,  South Africa 1 10.9 2 32.5 3 55.5 5 16.8	4. M. D. Roe, New Zealand  1 10.8 2 33.1 3 57.3 5 18.5
5. W. Griffin,  New Zealand  1 14.6 2 37.6 4 03.5 5 31.0	5. A. Hellström  Sweden  1 12.3 2 35.9 4 03.3 5 29.2	5. C. Thomas,  France  1 13.2 2 35.9 3 59.6 5 23.9	5. M. Girvan, Gt. Britain and N. Ireland 1 13.4 2 35.8 4 00.2 5 23.6
6. G. Lozada,  Philippines  1 13.2 2 37.0 4 06.4 5 34.2	6. V. Gouverneur,  France 1 13.2 2 36.0 4 06.7 5 29.7	6. B. Wängberg,  Sweden  1 12.8 2 36.4 4 02.9 5 27.0	6. G. Aranda Rojas, <i>Mexico</i> 1 15.4 2 37.6 4 01.8 5 24.2
* New Ol	ympic Record.	7. E. Wada,  Japan 1 12.6 2 37.5 4 04.1 5 27.2	7. Y. Otaka, Japan 1 13.5 2 36.7 4 02.1 5 28.7



Lorraine Crapp (right) with Dawn Fraser (left) and Sylvia Ruuska (centre).

# **FINAL**

1. L. CRAPP, Australia	2. D. FRASER, Australia	3. S. RUUSKA, U.S.A.	4. M. Shriver, U.S.A.			
m. s. m. s.	m. s. m. s.	m. s. m. s.	m. s. m. s.			
1 06.9	1 06.9	1 09.2	1 12.0			
2 20.8	2 21.3	2 28.3	2 32.0			
3 36.7	3 40.2	3 47.9	3 53.5			
——— 4 54.6*	—— 5 02.5	<del></del> 5 07.1	—— 5 12.9			
5. R. Székely,	6. S. Morgan,	7. H. Frost,	8. V. Gyenge,			
Hungary	Australia	France	Hungary			
1 12.7	1 11.5	1 13.5	1 11.2			
2 33.7	2 31.9	2 34.5	2 33.4			
3 55.0	3 54.5	3 53.3	3 57.6			
<del></del> 5 14.2	5 14.3	<del></del> 5 15.4	5 21.0			
* New Olympic Record.						

# 100 METRES BACKSTROKE (WOMEN)

## Previous Olympic Winners

			m.	S.
1924	S. Bauer	U.S.A	1	23.2
1928	M. Braun	Holland	1	22.0
1932	E. Holm	U.S.A.	1	19.4
1936	N. Senff	Holland	1	18.9
1948	K. Harup	Denmark	1	14.4
1952	J. C. Harrison	South Africa	1	14.3

World Record: 1 m. 10.9 sec., C. Kint (Holland), 1939. Olympic Record: 1 m. 13.8 sec., G. Wielema (Holland), 1952.

There were 24 entries from 15 nations; 23 participants from 14 nations.

# FIRST ROUND

The first 8 qualified for the Final.

## HEAT 1

1. J. Grinham, Gt. Britain and N. Ireland	m. 1	s. 13.1*
2. M. Both, Rumania	1	15.8
3. L. Klipova, U.S.S.R.	1	16.1
4. M. A. Marchino, <i>U.S.A</i> .	1	16.2
5. E. Gellner, <i>Poland</i>	1	16.2
6. P. Singleton, <i>Australia</i>	1	17.0
7. L. Fisher, <i>Canada</i>	1	17.5
8. G. Sendral, France	1	19.1



From left—Karin Cone (second), Judy Grinham (winner), and Margaret Edwards (third).

#### HEAT 2

		m. s.		
1. C. Cone 2. G. Beckett	U.S.A. Australia	1 13.9 1 14.8	1. M. Edwards	Gt. N
			2 C D 1	
3. J. Hoyle	Gt. Britain and	1 15.0	2. S. Barber	Can
	N. Ireland		<ol><li>H. Schmidt</li></ol>	Ger
4. E. Pajor	Hungary	1 15.3	4. M. Murphy	U.S
5. J. Stewart	New Zealand	1 15.4	<ol> <li>M. Murphy</li> <li>P. Huntingford</li> </ol>	Aus
6. M. Abernethy	South Africa	1 15.4	6. P. M. Gould	New
7. J. Yon Giese	Philippines	1 20.0	7. J. Temes	Hun
	11		8. M. Gulton	Indo

Judy Grinham winning heat 1.

#### HEAT 3

Gt. Britain and	m. 1	13.0*
N. Ireland Canada	1	14.3
Germany U.S.A.	1	14.8 14.8
Australia New Zealand	1	16.0 17.5
Hungary	1	17.6
Indonesia	1	21.7

# FINAL



<b>1. J. GRINHAM,</b> <i>Gt. Britain and N. Ireland</i>	m. 1	s. 12.9*
2. C. CONE,		
U.S.A.	1	12.9
3. M. EDWARDS, Gt. Britain and N. Ireland	1	13.1
4. H. Schmidt, Germany	1	13.4
5. M. Murphy, <i>U.S.A.</i>	1	14.1
6. J. Hoyle, Gt. Britain and N. Ireland	1	14.3
7. S. Barber, <i>Canada</i>	1	14.3
8. G. Beckett, Australia	1	14.7
* New Olympic Reco	rd.	



Ursula Happe swimming to victory in the breaststroke final.

# 200 METRES BREASTSTROKE (WOMEN)

This was a return to the orthodox Breaststroke, Butterfly Stroke not being allowed.

## Previous Olympic Winners

1924 L. Morton 1928 H. Schrader 1932 C. Dennis	Great Britain Germany Australia	m. s. 3 33.2 3 12.6 3 06.3	1948	H. Maehata P. van Vliet E.Székely	Japan Holland Hungary	m. s. 3 03.6 2 57.2 2 51.7 (using the Butterfly Stroke)
	World Record:	2 m. 46.4 se	ec., A.	den Haan (Ho	lland), 1956.	Butterity Stroke)
Olympic Record: 2 m. 54.0 sec., E. Novak (Hungary), 1952.						
There were 16 entries from 12 nations; 14 participants from 10 nations.						

## FIRST ROUND

		L	IKSI	KOUND			
		The fir	rst 8 qua	lifiedfor the Final.			
	HEAT 1	3	1		HEAT 2		
		m.	S.			m.	S.
I. U. Happe	Germany	2	54.1	<ol> <li>E.Székely</li> </ol>	Hungary	2	55.8
<ol><li>K. Killerman</li></ol>	Hungary	2	54.6	2. V. Jericevic	Yugoslavia	2	56.0
3. H. Gordon	Gt. Britain and	2	55.4	3. EM. ten Elsen	Germany	2	57.5
4. M. J. Sears	N. Ireland U.S.A.	2	58.2	4. C. Gosden	Gt. Britain and N. Ireland	2	58.2
5. C. Goossens	Belgium	3	00.5	5. J. Hansen	Denmark	2	59.8
6. E. Zennaro	Italy	3	05.2	<ol><li>E. Gerard-Novak</li></ol>	Belgium	3	02.7
	9			7. B. Evans	Australia	3	03.6
				8. R. Tobing	Indonesia	3	14.2
				m. s.			
	1. U. HAPP	E		<i>Germany</i> 2 53.1*	•		
	2. E. SZÉKI	ELY		Hungary 2 54.8			

F	I	N	A	L	

		111.	٥.
1. U. HAPPE	Germany	2	53.1*
2. E. SZÉKELY	Hungary	2	54.8
3. EM. TEN ELSEN	Germany		55.1
4. V. Jericevic	Yugoslavia	2	55.8
5. K. Killerman	Hungary		56.1
6. H. Gordon	Gt. Britain and	2	56.1
	N. Ireland		
7. M. J. Sears	U.S.A.	2	57.2
8. C. Gosden	Gt. Britain and	2	59.2
	N. Ireland		

<sup>\*</sup> New Olympic Record.

# 100 METRES BUTTERFLY STROKE (WOMEN)

New Olympic Event

World Record: 1 m. 11.9 sec., A. Voorbij (*Holland*), 1956. There were 14 entries from 10 nations; 12 participants from 8 nations.

## FIRST ROUND

The first 8 qualified for the Final.


	HEAT 1				HEAT 2		
<ol> <li>S. Mann</li> <li>N. Ramey</li> <li>S. Barber</li> <li>M. Skupilová</li> <li>M. Giles</li> </ol>	U.S.A. U.S.A. Canada Czechoslovakia Australia	m. 1 1 1 1	s. 11.2* 13.4 16.2 17.7 19.4	<ol> <li>B. Bainbridge</li> <li>M. Sears</li> <li>M. Littomericzky</li> <li>B. Whittall</li> <li>J. Langenau</li> <li>A. Morton</li> <li>O. Lusien</li> </ol>	Australia U.S.A. Hungary Canada Germany Gt. Britain and N. Ireland France	m. 1 1 1 1 1 1	s. 14.4 15.1 15.2 16.9 17.4 17.7

# FINAL

		m.	s.
1. S. MANN	U.S.A.	1	11.0*
2. N. RAMEY	U.S.A.	1	11.9
3. M. SEARS	U.S.A.	1	14.4
4. M. Littomericzky	Hungary	1	14.9
5. B. Bainbridge	Australia	1	15.2
6. J. Langenau	Germany	1	17.4
7. B. Whittall	Canada	1	17.9
8. S. Barber	Canada	1	18.4

\* New Olympic Record.

Nancy Ramey, Shelley Mann, and Mary Sears.



## 4 x 1 0 0 METRES RELAY (WOMEN)

Previous Olympic Winners

		m.	S.		m.	S.
1912	Great Britain	5	52.8	1932 U.S.A.	4	38.0
1920	U.S.A.	5	11.6	1936 Holland	4	36.0
1924	U.S.A.	4	58.8	1948 U.S.A.	4	29.2
1928	U.S.A.	4	47.6	1952 Hungary	4	24.4

World Record: 4 m. 19.7 sec., Australia (L. Crapp, D. Fraser, F. Leech, M. Gibson), 1956. Olympic Record: 4 m. 24.4 sec., Hungary (I. Novak, J. Temes, E. Novak, K. Szóke), 1952.

There were 55 entries from 10 nations; 45 participants from 10 nations.

#### FIRST ROUND

The first 8 qualified for the Final. HEAT 1 HEAT 2 m. s. 1 07.3 m. s. os. m s. J. Myburgh S. Roberts 1. South Africa 1. Australia M. Gibson 1 06.5 1 08.2 S. Morgan 05.4 M. Abernethy N. Myburgh E. Fraser F. Leech 1 04.8 4 250 4 26.8 2. U.S.A. B. Brey 1 07.9 2. Hungary J. Temes 07.1 M. Littomericzky K.Szóke V. Gyenge N. Simons K. Knapp M. Shriver 1 05.5  $07.1 \\ 1070$ 1 08.2 1 06.9 1 05.7 4 27.3 4 28.1 3. Germany I. Künzel 1 07.6 3. Canada V. Grant 1 06.7 1 05.5 1 070 H. Haase 1 07.7 1 08.1 G. Priestley K. Jansen B. Klomp S. Barber 1 07.4 H. Stewart 1 06.8 - 4 27.5 4 29.3 1 08.3 4. Gt. Britain and .. F. Hogben I. Hellström 1 08.3 4. Sweden  $^{1\ 08.6}_{1\ 09.3}$ N. Ireland M. Girvan B. Wängberg 1 07.7 F. Ewart A. Larsson 1 07.4 J. Grinham 1 07.4 K. Jobson 1 06.7 4 34.6 4 301 5. France 1 08.4 O. Vouaux 5. Japan H. Jinno 1 07.8

1 081 1 08.8

1 11.3

4 35.8

E. Wada

Y. Sato

Y. Otaka

The world record-breaking Australian team. From Left—Sandra Morgan, Faith Leech, Dawn Fraser, and Lorraine Crapp.

V. Gouverneur

G. Sendral

H. Frost

1 10.4

1 10.6

1 07.2

4 36.6





The South African Bronze Medallists (left to right), Susan Roberts, Jeanette Myburgh, Natalie Myburgh, and Moira Abernethy.

# FINAL

		m. s. m. s.			m. s. m. s.
1. AUSTRALIA	D. Fraser F. Leech S. Morgan L. Crapp	1 040 1 05.3 1 04.7 1 03.1 4 17.1**	5 Canada	H. Stewart G. Priestley S. Barber V. Grant	1 07.1 1 07.1 1 07.5 1 06.6 4 28.3
2. U.S.A.	S. Ruuska S. Mann N. Simons J. Rosazza	1 06.3 1 03.9 1 04.6 1 04.4 4 19.2	6. Sweden	A. Hellström B. Wängberg A. Larsson K. Jobson	1 08.8 1 07.7 1 07.4 1 06.1 4 300
3. SOUTH AFRICA	N. Myburgh S. Roberts M. Abernethy J. Myburgh	1 07.7 1 05.3 1 080 1 04.7 4 25.7	7. Hungary	M. Littomericzky K. Szóke J. Temes V. Gyenge	1 09.9 1 06.7 1 06.7 1 07.8 4 31.1
4. Germany	I. Künzel H. Haase K. Jansen B. Klomp	1 06.6 1 06.7 1 05.7 1 07.1 4 26.1	8. Gt. Britain and . N. Ireland	F. Hogben J. Grinham M. Girvan F. Ewart	1 08.8 1 090 1 09.4 1 08.6 4 35.8

\*\* New World Record and New Olympic Record.

The American girls after being placed second. From left—Joan Rosazza, Nancy Simons, Shelley Mann, and Sylvia Ruuska.



# SPRINGBOARD DIVING (WOMEN)


#### Previous Olympic Winners

1920	A. Riggin	U.S.A.
1924	E. Becker	U.S.A.
1928	H. Meany	U.S.A.
1932	G. Coleman	U.S.A.
1936	M. Gestring	U.S.A.
1948	V. Draves	U.S.A.
1952	P. McCormick	U.S.A.

There were 18 entries from 9 nations; 17 participants from 8 nations.

The Ladies' Springboard Competition consisted of five voluntary dives with limited degrees of difficulty, and one voluntary dive without limit. The twelve divers with the highest scores then competed in a final consisting of four voluntary dives without limit.

Place	Name	Country	1	2	3	4	5	6	Total	7	8	9	10	Total	Result
1	P. McCORMICK	U.S.A.	10.78	13.43	14.63	10.01	14.30	13.65	76.80	15.96	16.72	15.84	17.04	65.56	142.36
2	J. STUNYO	U.S.A.	9.94	11.73	13.68	9.23	13.86	12.60	71.04	11.13	14.52	13.60	15.60	54.85	125.89
3	I. M. MACDONALD	Canada	11.04	10.80	12.73	8.19	14.74	15.75	73.25	12.81	6.60	13.86	14.88	48.15	121.40
4	B. Gilders	U.S.A.	10.22	11.73	12.92	9.36	13.80	13.44	71.47	13.23	11.00	13.40	11.66	49.29	120.76
5	V. Tchoumitcheva	U.S.S.R.	9.44	11.22	10.80	13.00	7.32	13.64	65.42	14.03	10.29	13.64	15.12	53.08	118.50
6	P. A. Long	Gt. Britain and N. Ireland	10.20	11.73	8.45	12.35	9.72	10.78	63.23	9.24	10.80	14.00	10.34	44.38	107.61
7	N. Darrigrand	France	9.18	9.86	11.40	8.58	8.46	13.00	60.48	14.49	8.36	11.44	11.55	45.84	106.32
8	K. Tsutani	Japan	10.24	12.20	12.16	8.19	9.76	11.44	63.99	10.20	11.22	11.55	6.16	39.13	103.12
9	B. Hansson	Sweden	9.92	11.39	7.65	8.71	12.54	12.60	62.81	10.37	9.12	11.97	7.92	39.38	102.19
10	N. Kroutova	U.S.S.R.	9.92	8.85	11.02	9.15	11.60	11.00	61.54	11.22	11.76	9.66	6.16	38.80	100.34
11	Z. Bluvass	U.S.S.R.	10.72	8.19	12.20	9.69	9.12	12.20	62.12	8.82	11.55	8.40	7.26	36.03	98.15
12	AS. Baidinger	Sweden	8.32	11.73	10.07	8.58	10.60	11.00	60.30	9.18	7.35	11.44	9.02	36.99	97.29
13	B. McAulay	Australia	10.72	9.15	10.64	7.67	12.98	9.03	60.19						
14	C. I. Welsh	Gt. Britain and N. Ireland	11.52	10.80	5.61	5.85	10.07	15.60	59.45						
15	R. Barton	Australia	9.12	9.45	11.59	8.32	9.02	11.00	58.50						
16	H. Hirose	Japan	9.44	8.70	10.26	7.80	10.62	9.20	56.02						
17	P. Howard	Australia	9.92	9.00	7.22	7.28	11.44	9.03	53.89						



Pat McCormick was the clear winner in both springboard and highboard diving events, thus repeating her Helsinki successes.

# HIGH DIVING (WOMEN)

## Previous Olympic Winners

 1912
 G. Johanson
 Sweden

 1920
 S. Fryland
 Denmark

 1924
 C. Smith
 U.S.A.

 1928
 E. Pinkston
 U.S.A.

 1932
 D. Poynton
 U.S.A.

 1936
 D. Poynton-Hill
 U.S.A.


 1948
 V. Draves
 U.S.A.

 1952
 P. McCormick
 U.S.A.

There were 19 entries from 11 nations; 18 participants from 10 nations.

The Ladies' High Diving Competition consisted of three voluntary dives with limited degrees of difficulty, and one voluntary dive without limit. The twelve divers with the highest scores then competed in a final consisting of two voluntary dives without limit.

Place	Name	Country	1	2	3	4	Total	5	6	Total	Result
1	P. McCORMICK	U.S.A.	11.36	13.50	13.40	13.02	51.28	15.40	18.17	33.57	84.85
2	J. IRWIN	U.S.A.	10.88	12.06	13.80	14.07	50.81	14.96	15.87	30.83	81.64
3	P. MYERS	U.S.A.	11.36	12.24	14.40	14.96	52.96	13.44	15.18	28.62	81.58
4	N. Darrigrand	France	11.70	12.16	10.98	15.18	50.02	12.19	16.59	28.78	78.80
5	T. Karakachiants	U.S.S.R.	13.32	12.24	10.07	16.56	52.19	11.34	13.42	24.76	76.95
6	L. Jigalova	U.S.S.R.	11.70	13.14	13.11	11.27	49.22	12.00	15.18	27.18	76.40
7	P. A. Long	Gt. Britain and N. Ireland	12.06	10.72	12.80	13.57	49.15	12.60	14.40	27.00	76.15
8	B. Hansson	Sweden	12.42	14.06	10.80	13.20	50.48	11.73	13.00	24.73	75.21
9	R. Gorokhovskaia	U.S.S.R.	13.14	12.42	11.02	16.06	52.64	4.41	16.79	21.20	73.84
10	K. Tsutani	Japan	11.04	11.40	11.52	14.49	48.45	12.60	9.90	22.50	70.95
11	H. Hirose	Japan	13.32	12.35	10.80	9.68	46.15	11.97	11.59	23.56	69.71
12	C. Welsh	Gt. Britain and N. Ireland	10.24	13.00	11.21	12.10	46.55	12.00	10.50	22.50	69.05
13	E. Pfarrhofer	Austria	10.24	11.40	11.40	12.98	46.02				
14	B. McAulay	Australia	11.70	12.40	9.69	11.88	45.67				
15	R. Barton	Australia	9.60	13.40	12.06	6.90	41.96				
16	M. Proenca	Brazil	8.48	11.59	6.20	10.44	36.71				
17	H. Laursen	Denmark	9.36	11.52	11.78	12.73	35.39				
18	A. Price	Australia	10.40	10.62	9.20	5.06	35.28				



The three American place-getters. From left—Juno Irwin (second), Paula Myers (third), and Pat McCormick (first).

# WATER POLO

## Previous Olympic Winners

1900	Great Britain	1928	Germany
1908	Great Britain		Hungary
1912	Great Britain		Hungary
1920	Great Britain		Italy
1924	France	1952	Hungary

There were 118 entries from 11 nations; 92 participants from 10 nations.

## FIRST ROUND

The first two teams in each group qualified for the Final.

		GROU	UP A											GR	OUP :	В			
	M.	W.	L.	D.	F.	A.	Pts.						M.	W.	L.	D.	F.	A.	Pts.
Yugoslavia U.S.S.R. Rumania Australia	3 3 3	3 2 1 0	0 1 0 3	0 0 0 0	15 9 9 3	5 6 9 16	6 4 2 0						2 2 2 2 2 2	2 1 0	0 1 2	0 0 0	12 7 4	3 9 11	4 2 0
								GRO	OUP C	2									
				Italy Ger Sing	y many gapor	e	M. 2 2 2	W. 2 1 0	L. 0 1 2	D. 0 0	F. 11 7 1	A. 3 5 9	Pts. 4 2 0						


## FINAL GROUP

	M.	W.	L.	D.	F.	A.	Pts.
1. HUNGARY	5	5	0	0	20	3	10
2. YUGOSLAVIA	5	3	1	1	13	8	7
3. U.S.S.R.	5	3	2	0	14	14	6
4. Italy	5	2	3	0	10	13	4
5. <i>U.S.A</i> .	5	1	4	0	10	20	2
6. Germany	5	0	4	1	11	20	1

## LOSERS ROUND

Gt. Britain and N. Ireland	3	3	0	0	21	9	6
Rumania	3	2	1	0	21	8	4
Australia	3	1	2	0	7	11	2
Singapore	3	0	3	0	8	29	0

U.S.S.R. scores during their final round match with Germany.



## **MATCHES**

#### FIRST ROUND

#### GROUP A

#### Rumania (4) d. Australia (2) (Half-time: 2-1)

Rumania: A. Marinescu, Z. Hospodar, A. Zahan, G. Nagy, F. Simon, A. Badita, A. Szabo. Australia: D. Laing, R. Smee, K. Whitehead, P. Bennett, W. Orchard, J. Foster, E. Pierce.

Referee: J. Bauwens.

#### Yugoslavia (3) d. U.S.S.R. (2) (Half-time : 2—1)

Yugoslavia: Z. Kovacic, 1. Cipci, H. Kacic, M. Zuzej, Z. Jezic, L. Radonic, T. Franjkovic.

U.S.S.R.: B. Goikhman, V. Prokopov, I. Chliapine, V. Kourennoi, P. Breous, P. Mchvenieradze, B. Markarov.

Referee: S. Zuckerman.

#### **U.S.S.R.** (4) d. **Rumania** (3) (Half-time : 2—1)

U.S.S.R.: B. Goikhman, V. Prokopov, I. Chliapine, V. Kourennoi, P. Breous, P. Mchvenieradze, B. Markarov.

Rumania: A. Marinescu, Z. Hospodar, A. Zahan, G. Nagy, F. Simon, A. Badita, I. Bordi.

Referee: A. Costa.

#### Yugoslavia (9) d. Australia (1)

Yugoslavia: Z. Kovacic, I. Cipci, H. Kacic, M. Zuzej, Z. Jezic, L. Radonic, T. Franjkovic.

Australia: D. Laing, R. Smee, K. Whitehead, P. Bennett, J. O'Brien, W. Orchard, E. Pierce.

Referee: Rajki Béla.

#### Yugoslavia (3) d. Rumania (2) (Half-time: 2—2)

Yugoslavia: Z. Kovacic, I. Cipci, H. Kacic, M. Zuzej, Z. Jezic, V. Ivkovic, T. Franjkovic.

Rumania: A. Marinescu, Z. Hospodar, A. Zahan, G. Nagy, F. Simon, I. Bordi, A. Szabo.

Referee: J. Bauwens.

#### U.S.S.R. (3) d. Australia (0)

U.S.S.R.: M. Pyjak, V. Prokopov, I. Chliapine, V. Kourennoi, V. Agueev, P. Mchvenieradze, N. Gvakharia.

Australia: W. McCabe, R. Smee, J. Foster, P. Bennett, J. O'Brien, W. Orchard, E. Pierce.

Referee: R. Honikman.

#### GROUP B

### U.S.A. (5) d. Gt. Britain and N. Ireland (3) (Half-time: 3—3)

U.S.A.: K. Hahn, W. Ross, R. Frojen, R. Severa, W. Wolf, R. Hughes, S. Kooistra.

**Gt. Britain and N. Ireland**: A. Grady, G. Worsell, J. S. Jones, P. Pass, R. Turner, T. C. Miller, J. Ferguson. *Referee*: T. Batalle.

Hungary (6) d. Gt. Britain and N. Ireland (1) (Half-time: 4-0)

Hungary: L. Jenei, I. Hevesi, D. Gyarmati, K. Markovits, T. Kanizsa, I. Szivós, G. Kárpáti.

Gt. Britain and N. Ireland: A. Grady, G. Worsell, J. S. Jones, P. Pass, R. Turner, E. Spooner, J. Ferguson.

Referee: H. Getz.

#### Hungary (6) d. U.S.A. (2) (Half-time : 6—2)

Hungary: O. Boros, M. Mayer, D. Gyarmati, K. Markovits, A. Bolvari, E. Zador, G. Kárpáti.

U.S.A.: R. Horn, W. Ross, R. Frojen, S. Kooistra, R. Severa, R. Hughes, W. Kooistra.

Referee: S. Zuckerman.

## GROUP C

#### Germany (5) d. Singapore (1) (Half-time: 2—0)

Germany: E. Bildstein, A. Obschernikat, W. Bode, H.-J. Schneider, F. Osselmann, H.-W. Seher, W. Sturm.

Singapore: D. Lim, G. H. Thio, L. Chee, E. Yeo, E. T. Gan, W. Wolters, E. B. Tan.

Referee: V. Polic.

#### Italy (7) d. Singapore (1) (Half-time: 3—1)

Italy: C. Antonelli, G. D'Altrui, A. Marciani, C. Rubini, F. Dennerlein, L. Mannelli, M. D'Achille.

Singapore: D. Lim, E. T. Gan, A. N. Wolters, E. Yeo, C. H. Oh, W. Wolters, E. B. Tan.

Referee: R. Traynor.

#### Italy (4) d. Germany (2)

Italy: E. Cavazzoni, C. Rubini, A. Marciani, P. Pucci, F. Dennerlein, M. D'Achille, A. Buonocore.

Germany: E. Bildstein, A. Obschernikat, W. Bode, H.-J. Schneider, F. Osselmann, H.-W. Seher, W. Sturm.

Referee: N. Prostiakov.

#### FINAL ROUND

#### U.S.S.R. (3) d. Italy (2) (Half-time: 3-2)

U.S.S.R.: B. Goikhman, V. Prokopov, I. Chliapine, V. Kourennoi, P. Breous, P. Mchvenieradze, B. Markarov.

Italy: E. Cavazzoni, C. Rubini, A. Marciani, P. Pucci, G. D'Altrui, F. Dennerlein, A. Buonocore.

Referee: V. Polic.

#### Yugoslavia (5) d. U.S.A. (1) (Half-time : 3—0)

Yugoslavia : Z. Kovacic, I. Cipci, H. Kacic, M. Zuzej, Z. Jezic, L. Radonic, T. Franjkovic.

U.S.A.: R. Horn, W. Ross, R. Frojen, W. Wolf, J. Gaughran, R. Hughes, W. Kooistra.

Referee: J. Bauwens.

#### **U.S.A.** (4) d. Germany (3)

U.S.A.: R. Horn, W. Ross, R. Frojen, S. Kooistra, W. Wolf, R. Hughes, W. Kooistra.

Germany: E. Bildstein, A. Obschernikat, W. Bode, E. Pennekamp, F. Osselmann, H.-J. Schneider, W. Sturm.

Referee: T. Batalle.

#### Hungary (4) d. Italy (0)

Hungary: O. Boros, M. Mayer, D. Gyarmati, K. Markovits, A. Bolvari, E. Zador, G. Kárpáti.

Italy: E. Cavazzoni, C. Rubini, A. Marciani, P. Pucci, G. D'Altrui, F. Dennerlein, A. Buonocore.

Referee: J. Bauwens.

#### Italy (3) d. U.S.A. (2)

Italy: E. Cavazzoni, C. Rubini, A. Marciani, P. Pucci, G. D'Altrui, A. Buomocore, F. Dennerlein.

U.S.A.: R. Horn, W. Ross, R. Frojen, W. Wolf, S. Kooistra, R. Hughes, W. Kooistra.

Referee: S. Zuckerman.

#### Yugoslavia (2) drew Germany (2)

Yugoslavia: Z. Kovacic, I. Cipci, H. Kacic, M. Zuzej, Z. Jezic, L. Radonic, V. Ivkovic.

Germany: E. Bildstein, H.-J. Schneider, W. Bode, A. Obschernikat, W. Sturm, H.-W. Seher, H.-G. Hilker.

Referee: I. Laserow.

#### U.S.S.R. (3) d. U.S.A. (1)

U.S.S.R.: B. Goikhman, V. Prokopov, I. Chliapine, V. Kourennoi, P. Breous, P. Mchvenieradze, N. Gvakharia.

U.S.A.: R. Horn, W. Ross, R. Frojen, W. Wolf, R. Severa, J. Gaughran, W. Kooistra.

Referee: A. Costa.

#### Hungary (4) d. Germany (0)

Hungary: L. Jenei, I. Hevesi, D. Gyarmati, K. Markovits, T. Kanizsa, E. Zador, G. Kárpáti.

Germany: E. Bildstein, H.-J. Schneider, W. Bode, A. Obschernikat, F. Osselmann, W. Sturm, H.-G. Hilker.

Referee: S. Thompson.

#### Hungary (2) d. Yugoslavia (1)

Hungary: O. Boros, I. Hevesi, D. Gyarmati, K. Markovits, A. Bolvari, M. Mayer, G. Kárpáti.

Yugoslavia: Z. Kovacic, I. Cipci, H. Kacic, M. Zuzej, Z. Jezic, L. Radonic, T. Franjkovic.

Referee: T. Batalle.

#### U.S.S.R. (6) d. Germany (4)

U.S.S.R.: B. Goikhman, V. Agueev, I. Chliapine, V. Kourennoi, P. Breous, P. Mchvenieradze, N. Gvakharia.

Germany: K. Neuse, A. Obschernikat, W. Bode, H.-J. Schneider, W. Sturm, H.-G. Hilker, F. Osselmann.

Referee: J. Bauwens.

#### Hungary (4) d. U.S.S.R. (0) (Half-time: 2-0)

Hungary: O. Boros, M. Mayer, D. Gyarmati, K. Markovits, A. Bolvari, E. Zador, G. Kárpáti.

U.S.S.R.: B. Goikhman, V. Prokopov, I. Chliapine, P. Breous, V. Kourennoi, P. Mchvenieradze, B. Markarov.

Referee: S. Zuckerman.

#### Yugoslavia (2) d. Italy (1)

Yugoslavia: Z. Kovacic, I. Cipci, H. Kacic, M. Zuzej, Z. Jezic, L. Radonic, T. Franjkovic.

Italy: E. Cavazzoni, C. Rubini, A. Marciani, P. Pucci, F. Dennerlein, G. D'Altrui, A. Buonocore.

Referee: N. Prostiakov.

## LOSERS ROUND

#### Gt. Britain and N. Ireland (11) d. Singapore (5)

Gt. Britain and N. Ireland: A. Grady, G. Worsell, R. Knights, P. Pass, R. Turner, T. C. Miller, J. Ferguson.

Singapore: D. Lim, E. T. Gan, L. Chee, E. Yeo, C. H. Oh, W. Wolters, E. B. Tan.

Referee: S. Thompson.

#### Gt. Britain and N. Ireland (5) d. Australia (2)

Gt. Britain and N. Ireland: A. Grady, G. Worsell, J. S. Jones, P. Pass, R. Turner, T. C. Miller, E. Spooner.

Australia: W. McCabe, R. Smee, K. Whitehead, J. Foster, J. O'Brien, P. Bennett, E. Pierce.

Referee: H. Getz.

#### Rumania (15) d. Singapore (1)

Rumania: I. Deutsch, Z. Hospodar, A. Zahan, G. Nagy, F. Simon, A. Badita, A. Szabo. Singapore: T. P. Lim, A. N. Wolters, E. T. Gan, E. Yeo, E. B. Tan, W. Wolters, C. H. Oh.

Referee: R. Traynor.

#### Gt. Britain and N. Ireland (5) d. Rumania (2)

Gt. Britain and N. Ireland: A. Grady, G. Worsell, J. S. Jones, P. Pass, R. Turner, T. C. Miller, E. Spooner.

Rumania: A. Marinescu, Z. Hospodar, A. Zahan, G. Nagy, F. Simon, I. Bordi, A. Szabo.

Referee: S. Zuckerman.

#### Australia (3) d. Singapore (2) (Half-time: 1—1)

Australia: W. McCabe, R. Smee, J. Foster, J. O'Brien, E. Pearce, P. Bennett, W. Orchard. Singapore: D. Lim, A. N. Wolters, E. T. Gan, E. Yeo, C. H. Oh, W. Wolters, E. B. Tan.

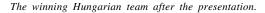
Referee: S. J. Greller.

#### Rumania (4) d. Australia (2)

Rumania: A. Marinescu, Z. Hospodar, A. Zahan, G. Nagy, F. Simon, A. Badita, A. Szabo. Australia: D. Laing, R. Smee, K. Whitehead, P. Bennett, W. Orchard, J. Foster, E. Pierce.

Referee: J. Bauwens.









## INTERNATIONAL WEIGHTLIFTING FEDERATION

President: Bruno Nyberg (Finland)

Secretary-General and Treasurer: E. Gouleau (France)

## JURY OF APPEAL

B. Nyberg (Finland)

E. Gouleau (France)

C. Johnson (U.S.A.)

H. N. Kabasi (India)

K. Nazarov (U.S.S.R.)

# AUSTRALIAN AMATEUR WEIGHTLIFTERS' FEDERATION

President: E. J. Hanlon

Honorary Secretary and Arena Manager: M. C. Keipert

Master of Ceremonies: O. State (Great Britain)

#### **JUDGES**


Aslankhani (Iran) A. Wunderer (Austria) E. Sandgren (Australia) R. Fossati (*Italy*) D. Nasiri (Iran) V. Simakov (U.S.S.R.) J. Terpak (U.S.A.) P. Gabetti (*Italy*) H. McBain (Australia) J. Szpringer (Poland) Siek Ik Hoo (Indonesia) J. Dame (France) W. McKie (Australia) A. Naderi (Iran) C. Walker (Canada) A. Bafico (*Italy*)

A. B. Chapman (Trinidad)

Assistant Arena Manager

L. Aarons

EquipmentOfficer E. Kaye



Three Gold Medallists from U.S.A. From left: Vinci (bantamweight), Kono (light-heavyweight) and Berger (featherweight).

## WEIGHTLIFTING

Weightlifting at the 1956 Olympic Games was conducted at the Exhibition Building. Actual competitors numbered one hundred and five and represented thirty four countries. The most noteworthy features of the weightlifting contests were the fact that the result of each class was in doubt until the final lifts, and that the lifting was of such a high standard that eight World records and twenty four of the twenty eight Olympic records were broken. Every session was watched by large attendances who, notwithstanding the length of the sessions, applauded the lifting enthusiastically. It would appear that in future at least one day should be added to the three now allotted for lifting. If this extension of time could not be arranged, qualifying totals would be the alternative.

The standard of judging met with approval generally, but still leaves a lot to be desired, particularly as to the operation of the Jury of Appeal. This has been a bone of contention at Olympic Games ever since its inception. There were seven protests to the Jury, fewer by one than at the 1952 Games. A milestone in the history of Australian weightlifting was the selection of an Australian referee and two Australian judges to officiate for the first time at an Olympic Games meeting.

The 3 ft. 6 in. high stage (with base 43 ft. 1 in., top 36 ft. 1 in. and sides sloping at an angle of 45 degrees) was so placed that an uninterrupted view was ensured to spectators on all three sides of the arena. The 4-metres square lifting platform was set up on the stage, centrally and within 8 feet of the front edge. On the left, right and front sides of the platform a protective surround of hardwood covered with masonite extended approximately 8 feet outwards.

The type of lifting platform used (13-feet lengths, 2½ inches thick, of various widths to form 13 feet, of Australian mountain ash timber, air-dried one and a half to two years, tongue-and-grooved, and fastened together with three tie rods of sufficient lengths) showed no sign of splitting or splintering. The only attention the platform received during the competition was a very slight re-surfacing, to ensure a level surface, on the final night.


To ensure against mishap, a new British Amateur Weightlifters' Association Olympic revolving bar, imported from England, was placed on the platform, complete with Australian-made discs of kilogram denominations, at the commencement of each class.

Most of the bars stood up to the hard work imposed upon them but two or three, after use, were slightly bent. The same bars used in training brought favourable comment from international lifters and officials, particularly as to the type of steel used. They withstood extraordinary strain in training, the only fault that was observed was the full chrome finish as against the dull chrome of the English bars. The former condition caused the bar to slip in the hands and on the chest.

At the rear of the stage were placed, on stands, two large trays containing magnesium carbonate (chalk); two large trays filled with resin; platform scales of 200-kilogram capacity; and, in the left rear corner a revolving Scoreboard showing the competitor's name, attempt and weight in pounds and kilos. In the right corner a fixed Scoreboard was set up showing, as each successive lift was contested, the World record and Olympic record, name of holder and weight in pounds and kilos.

Suspended over the centre of the platform was a large frame to which the stage lighting was attached, together with the judging lights, and visual timing clocks, which were visible to all spectators, lifters and officials.

The Jury of Appeal was seated behind the referee, facing the lifting platform. The team officials were in an enclosure directly behind the Jury of Appeal. The main officials, arena manager, master of ceremonies, recorders, timekeepers and chief marshal were seated at a long table, to which were connected a microphone and telephones, at the right side of the stage. The Scoreboard operators and loaders were located at each of the rear corners. The area surrounding the platform and officials was roped off. Press officials were allotted two rows of seating and tables at the left side of the stage and the radio commentators occupied two rows in a balcony to the rear and above the lifting area.



Vorobiev (U.S.S.R.), winner of middle heavyweight.

The large weighing-in room at the rear of the lifting area proved to be satisfactory. In addition to massage tables, blankets, lockers, chairs, water jugs and glasses there was a set of scales of 200-kilo capacity.

The area directly behind the lifting platform and adjacent to the weighing-room was used as a "warming-up" section for preparing competitors. Three platforms (from the training quarters) 10 feet square, were laid along the wall on one side with four "warming-up" bars. Close to the platforms were four beds, with mattresses and blankets, to enable the lifters to relax between attempts.

Adequate cubicle-style dressing rooms were arranged to the rear of the lifting platform opposite the warming-up area. Each room was furnished with a bed, mattress, blanket, massage table and chair. Each door was fitted with a yale-type lock, team managers being held responsible for the keys. A room with a power point, massage tables, and ray-lamps was set aside for the purposes of physiotherapy and massage.

Showers, toilet, and medical room were located at one end of the section. Power points were readily accessible.

A set of scales of 200-kilo capacity was available in the dressing room area.


## Training Venue

A large Army drill hall at Hawthorn, approximately 6 miles from the Village, was selected for training quarters.


Training times (about 2½ hours' duration) were staggered and allocated to every competing nation on application. Often several countries trained together; they were in no way inconvenienced by this and trained on the most mutually friendly terms. Provision was made for spectators to view the training.

There were six training platforms laid out with the same number of Olympic revolving bars and sufficient discs (kilos) on each platform. The platforms were each 10 feet square, and consisted of 1½-inch kiln-dried Australian mountain ash attached to 3 inches by 2 inches joists, spaced 12 inches apart. Owing to the nature of the training performed on the platforms they were readily damaged and repairs had to be effected practically every day. This was not unexpected, and did not upset the lifters in their training. The best type of platform would be one without joists, which could rest flat on the floor, being either bolted together like the competition platform, or made with two layers of timber, with the top layer screwed across the bottom layer (cross-hatch fashion). In either case, breaking or splintering of the timber would be obviated. One inch flooring would be suitable for this purpose.

Adjacent to the platforms and in one corner of the hall, provision was made for an area where the lifters could perform strength exercises. Placed in this section was miscellaneous equipment, such as flat benches and shoulder-high supporting stands, together with cambered bars and weights, adjustable incline boards, six dumb-bell bars with discs (pounds) and a set of scales 200-kilo capacity. Throughout the hall, charts were displayed showing metric weight conversion tables. There were also many trays of resin and chalk. One important item of equipment not provided was an adjustable inclined bench having high and low positions from 35 to 80 degrees angles.



K. B. Tan of Malaya.



Onuma of Japan.

## **Competitors**

From the U.S.A. and U.S.S.R. came the principal contestants who divided between them all the Gold and six out of the seven Silver Medals; Selvetti (Argentine) in the heavyweight class winning the remaining Silver Medal.

The standard of lifting was very high, 8 World and 24 of the 28 Olympic records being broken.

#### **Competitions**

Bantamweight.—Vinci (U.S.A.) and Stogov (U.S.S.R.) matched each other with identical new Olympic record lifts in press and snatch, 105 kg. (231¼ lb.) in each weight, but Stogov failed in his two last attempts in the jerk and Vinci created a new World and Olympic total record of 342.5 kg. (754½ lb.). Namdjou (Iran) was third. The fourth place-getter, Yu In Ho (Korea) established a new Olympic record in the jerk with a lift of 135 kg. (297½ lb.).

Featherweight.—Two newcomers to international lifting, Berger (U.S.A.) and Minaev (U.S.S.R.), disputed the first two places. Minaev with a World record lift of 115 kg. (253½ lb.) in the press, took the lead but Berger with an Olympic record snatch of 107.5 kg. (236¾ lb.), almost evened the contest. With Minaev failing his last two attempts in the jerk, Berger went ahead to a new World record total of 353.5 kg. (776¼ lb.)

Lightweight.—There were no American entrants in this weight and the two U.S.S.R. competitors shared the principal honours. The ultimate winner Rybak caused some surprise by commencing with a very moderate press of 110 kg. (242½ lb.), which was 15 kg. less than Khaboutdinov's new Olympic record of 125 kg. (275½ lb.). However, Rybak by establishing new Olympic records in both snatch and jerk, was able to win the Gold Medal. Khaboutdinov rapidly lost his advantage, but took the Silver Medal by 2.5 kg. (5¾ lb.) from Kim (Korea).


Middleweight.—This weight produced a very close and thrilling contest between Bogdanovskii (U.S.S.R.) and P. George (U.S.A.). The lead fluctuated several times, with George's final attempt failing to overhaul Bogdanovskii's World record total. Between them they had made new Olympic records for each section Pignatti (Italy) took the Bronze Medal.

Light-heavyweight.—T. Kono (U.S.A.) was not seriously opposed in any lift. He established new Olympic records in the press and snatch and followed these by World records in jerk and total, to finish 20 kg. (421/4 lb.) better than Stepanov (U.S.S.R.). J. George (U.S.A.) was third.

Middle heavyweight.—This was similar to the light-heavyweight with Vorobiev (U.S.S.R.) having a lead well-established in the first lift by a new World record press of 147.5 kg. (325 lb.). Sheppard (U.S.A.) tied with him in the snatch but Vorobiev's Olympic record jerk of 177.5 kg. (391½ lb.) gave him the Gold Medal and a new World total of 462.5 kg. (1,019½ lb.). As in the previous weight an Irani was outjerked for third place. On this occasion Debuf (France) defeating Rahnavardi.

Heavyweight.—Anderson (U.S.A.) began undoubted favourite but was rudely shocked in the first lift by Selvetti (Argentine) who pressed 175 kg. (383¾ lb.) to set a new Olympic record. Anderson was 7.5 kg. (16½ lb.) behind. In the snatch they matched each other with an equal new Olympic record of 145 kg. (319½ lb.). In the final jerk at his last attempt after two failures, Anderson was able to make up the 7.5 kg. lost in the press and finish with a total equal to Selvetti's 500 kg. (1,102 lb.) to share the new Olympic total record. Anderson was awarded the Gold Medal because of lighter body weight. In no other weight had there been such clear superiority as these two had established. The Bronze Medallist, Pigaiani (Italy) recorded a total of 47.5 kg. (104¾ lb.) less than Anderson and Selvetti.

Silver Medallist, Selvetti of Argentine.



## BANTAMWEIGHT

(Up to 56 kg. : 123½ lb.)

#### 23rd November

Previous Olympic Winners

1948 J. de Pietro *U.S.A.* 1952 I. Udodov *U.S.S.R.* 

World Records:

Press 107 Snatch 102 Jerk 133 Total 335	8 kg.	V. Stogov C. Vinci Chen Ching Kai V. Stogov	U.S.S.R. U.S.A. China U.S.S.R.	1956 1955 1956 1955
Olympic Record	ls:			
Press 105	5 kg.	J. de Pietro	U.S.A.	1948
Snatch 97	7.5 kg.	I. Udodov	U.S.S.R.	1952
Jerk 127	7.5 kg.	I. Udodov	U.S.S.R.	1952
Total 315	kg.	I. Udodov	U.S.S.R.	1952

There were 19 entries from 15 nations; 16 participants from 13 nations.

Referee: Aslankhani (Iran) Judges: A. Wunderer (Austria)

E. Sandgren (Australia)

The first line of figures gives the weight in kilos; the second line, the corresponding figure in pounds.


		_	Body.		Pre	ss			Snat	ch			Jei	rk		
Place	Name	Country	weight	1	2	3	Best	1	2	3	Best	1	2	3	Best	Total
1	VINCI, C.	U.S.A.	56 123½	100 2201/4	†105 †231¼	105 231 <sup>1</sup> / <sub>4</sub>	105 231¼	100 2201/4	105 231 <sup>1</sup> / <sub>4</sub>	†107.5 †236¾		127.5 281	132.5 292	†135 †297½		342.5 754½
2	STOGOV, V.	U.S.S.R.	56	100	105	†107.5	105	97.5	102.5	105	105	127.5	†132.5	†132.5	127.5	337.5
3	NAMDJOU, M.	Iran	123½ 56 123½	220 <sup>1</sup> / <sub>4</sub> 95 209 <sup>1</sup> / <sub>4</sub>	231¼ 100 220¼	†236¾ †105 †231¼	231 <sup>1</sup> / <sub>4</sub> 100 220 <sup>1</sup> / <sub>4</sub>	214 <sup>3</sup> / <sub>4</sub> 95 209 <sup>1</sup> / <sub>4</sub>	225¾ 100 220¼	231 <sup>1</sup> / <sub>4</sub> 102.5 225 <sup>3</sup> / <sub>4</sub>	231 <sup>1</sup> / <sub>4</sub> 102.5 225 <sup>3</sup> / <sub>4</sub>	281 125 257½	†292 †130 †286½	†292 130 286½	281 130 286½	743½ 332.5 732½
4	Yu In Ho	Korea	55.7 122½	82.5 181¾	87.5 192¾	90 198 <sup>1</sup> / <sub>4</sub>	90 198¼	90 198¼	†95 †209¼	95 2091/4	95 209 <sup>1</sup> / <sub>4</sub>	130 286½	135 297½	†140 †308½	135	320 705
5	Kim Hae Nam	Korea	55.7	85 1871/4	† 90 †1981/4	†90 †198¼	85 187 <sup>1</sup> / <sub>4</sub>	95 2091/4	†100 †2201/4	†100	95 209 <sup>1</sup> / <sub>4</sub>	120 264½	125 275½			307.5 677½
6	Nanbu, Y.	Japan	122½ 55.6 122¼	†82.5 †18134	82.5 181 <sup>3</sup> / <sub>4</sub>	87.5 1923/4	87.5 192¾	90 198 <sup>1</sup> / <sub>4</sub>	95 209 <sup>1</sup> / <sub>4</sub>	97.5 214 <sup>3</sup> / <sub>4</sub>	97.5 21434	115 253½	120 264½	†125 †275½	120	305 672
7	Gaffley, R.	South Africa	56 123½	85 187 <sup>1</sup> / <sub>4</sub>	92.5 203¾	97.5	97.5 214¾	85 1871/4	90 198 <sup>1</sup> / <sub>4</sub>	† 92.5 †203¾	90 198 <sup>1</sup> / <sub>4</sub>	110 242½	117.5 259		117.5	305 672
8	Furuyama, Y.	Japan	55.8	85	90	† 92.5	90	87.5	† 92.5	† 92.5	87.5 1923/4	115 253½	120 264½	125	125	302.5
9	Song, R.	Republic of	122¾ 55.1	187 <sup>1</sup> / <sub>4</sub> †85	198¼ 85	†203¾ †90	198¼ 85	192¾ 77.5	†203¾ 82.5	†203¾ 85	85	105	112.5	117.5	117.5	
10	Gaffney, G.	China South Africa	121½ 55.7 122½	†187¼ 82.5 181¾	187 <sup>1</sup> / <sub>4</sub> 87.5 192 <sup>3</sup> / <sub>4</sub>	†198¼ † 92.5 †203¾	187¼ 87.5 192¾	170¾ 80 176¼	181 <sup>1</sup> / <sub>4</sub> 85 187 <sup>1</sup> / <sub>4</sub>	187 <sup>1</sup> / <sub>4</sub> † 87.5 †192 <sup>3</sup> / <sub>4</sub>	187¼ 85 187¼	231½ 112.5 248	248 †117.5 †259	259 †117.5 †259	259 112.5 248	633½ 285 628
11	Aw, C.	Burma	56 123½	† 85 †1871/4	†85 †1871/4	85 1871/4	85 1871/4	80 176¼	†85 †187¼	† 85 †187¼	80 176¼	†110 †242½	110 242½	†115 †253½	110	275 606
12	Mookan, V. A.	India	55 121	72.5 1593/4	80 1761/4	† 82.5 †181¾	80 1761/4	75 165¼	80 1761/4	† 85 †1871/4	80 1761/4	107.5 236¾	†112.5 †248		112.5	272.5 600½
13	Henderson, C.	Australia	55.5 122	72.5 159¾	†77.5 †170¾	† 77.5 †1703/4	72.5 159¾	85 1871/4	†90 †198¼	† 90 †198 <sup>1</sup> / <sub>4</sub>	85 1871/4	105 231½	110 242½	115	115	272.5 600½
	Swain, H. M.	British Guiana	55.5 122	75 165¼	80 176¼	† 82.5 †181¼	80 176¼	82.5 181¾	† 87.5 †192¾	† 87.5 †192¾	82.5 181¾	110 242½	†115 †253½	†115 †253½	110 242½	$272.5$ $600\frac{1}{2}$
15	Rahman, H.	Pakistan	55.7 122½	75 165¼	80 176¼	† 82.5 †181¼	80 176¼	† 72.5 †159¾		†75		90 198¼	95 209 <sup>1</sup> / <sub>4</sub>	97.5		N.C1.
16	Landero, R.	Philippines	55.7 122½	†95 †209¼	†95 †209¼	†95 †209 <sup>1</sup> / <sub>4</sub>			Ret		••	15074	Ret			N.C1.

Vinci and Stogov equalled Olympic Press Record, 105 kg., and set New Olympic Snatch Record, 105 kg.

Yu In Ho set a New Olympic Jerk Record, 135 kg.


Vinci set a New Olympic and World Total Record, 342.5 kg.

† Failed




Vinci of U.S.A.

Stogov of U.S.S.R.



Yu In Ho of Korea.



## **FEATHERWEIGHT**

(Up to 60 kg. : 132¼ lb.)

23rd November

Previous Olympic Winners 1920 L. de Haes Belgium 1924 P. Gabetti Italy Austria 1928 F. Andrysek 1932 R. Suvigny France A. Terlazzo M. Fayad 1936 U.S.A.1948 Egypt R. Tchimiskian U.S.S.R.

World Records : Olympic Records :

Press	114 kg.	E. Minaev	U.S.S.R.	1956	105 kg.	R. Del Rosario	Philippines	1952
Snatch	110 kg.	R. Tchimiskian	U.S.S.R.	1955	105 kg.	√M. Fayad √R. Tchimiskian	Egypt U.S.S.R.	1948 1952
Jerk	143 kg.	R. Tchimiskian	U.S.S.R.	1954	135 kg.	N. Saksonov M. Fayad	U.S.S.R. Egypt	1952 1948
Total	350 kg.	R. Tchimiskian I. Udodov	U.S.S.R. U.S.S.R.	1954 1954	337.5 kg.	R. Tchimiskian T. Tchimiskian	U.S.S.R. U.S.S.R.	1952 1952

There were 24 entries from 22 nations; 21 participants from 19 nations

Referee: R. Fossati (Italy)


Judges: V. Simakov (U.S.S.R.)

D. Nasiri (Iran)

The first line of figures gives the weight in kilos; the second line, the corresponding figure in pounds.


D.	.v	G .	Body.		Pre	ss			Sna	tch			Jei	rk		
Place	Name	Country	weight	1	2	3	Best	1	2	3	Best	1	2	3	Best	Total
1	BERGER, I.	U.S.A.	59.3 130½	102.5 225¾	†107.5 †236¾	107.5 2363	107.5 236¾	100 2201/4	105 231 <sup>1</sup> / <sub>4</sub>	107.5 236¾	107.5 236¾	132.5 292	†137.5 †303	137.5 303	137.5 303	352.5 776½
2	MINAEV, E.	U.S.S.R.	59.8 131½	107.5 236¾	112.5	115	115 253½	100 2201/4	†105 †231¼	†105 †231¼	100 220 <sup>1</sup> / <sub>4</sub>		†132.5 †292	†135	127.5 281	
3	ZIELINSKI, M.	Poland	59.9 131¾	†100 †2201/4	100 2201/4	105	105 231¼	97.5 214¾	102.5 225¾	†105 †231¼	102.5 225¾		†132.5 †292			
4	Wilkes, R.	Trinidad	60 132¼	95 209¼	100 2201/4	†102.5 †225¾	100 220¼	95 209¼	100 2201/4	105 231 <sup>1</sup> / <sub>4</sub>	105 231 <sup>1</sup> / <sub>4</sub>	125 275½	†132.5 †292	†135 †297½	125 275½	330 727
5	Shiratori, H.	Japan	59.8 131½	97.5 214¾	†102.5 †225¾	†102.5 †225¾	97.5 214¾	95 209¼	100 2201/4	†102.5 †225¾	100 2201/4	270	†127.5 †281	127.5 281	281	325 716
6	Miske, G.	Germany	59.9 <b>131¾</b>	95 209¼	100 2201/4	†102.5 †225¾		90 198¼	95 209¼	† 97.5 †214¾	95 209¼	120 264½	†125 †275½	125 275½		320 705
7	Tan Ser Cher	Singapore	59.1 130	87.5 192¾	92.5 203¾	† 95 †209¼	92.5 203¾	85 187¼	90 198¼	92.5 203¾	92.5 203¾	125 2754	†130 †286½	130 286½	130 286½	315 694
8	Lee Kyung Sob	Korea	59.9 131¾	90 198¼	† 95 †209¼	† 95 †209¼	90 198¼	† 95 †209¼	95 209¼	†102.5 †225¾	2091/4	117.5 259	281		127.5 281	312.5 688½
9	Sylvain, J.	Canada	59.7 131¼	92.5 203¾	† 97.5 †214¾	†2143/4		90 198¼	† 95 †209¼	95 209¼	95 209¼	115 253½	†122.5 †270	270	270	310 683
10	Yamaguchi, T.	Japan	60 132¼	87.5 192¾	92.5 203¾	† 95 †209¼		92.5 203¾	† 97.5 †214¾	† 97.5 †214¾	92.5 203¾	125 275½	†130 †286½	†130 †286½		310 683
11	Creus, J.  Megennis, M.	Gt. Britain and N. Ireland Gt. Britain and	60 132¼ 60	85 187 <sup>1</sup> / <sub>4</sub> 87.5	90 198¼ 92.5	† 92.5 †203¾ † 95	90 198¼ 92.5	95 209 <sup>1</sup> / <sub>4</sub> 87.5	†100 †220¼ 92.5	†100 †220¼ †95	95 209 <sup>1</sup> / <sub>4</sub> 92.5	117.5 259 117.5	†122.5 †270 122.5	270	270	307.5 677½ 307.5
13	Zariny, H.	N. Ireland Iran	1321/4	192¾ 92.5		† 97.5	203¾ 92.5	192¾ 92.5	2033/4 † 97.5	†209¼ † 97.5	203¾ 92.5	259 115	270 120	†281 †125	270 120	677½ 305
14	Tun Kywe	Burma	132 <sup>1</sup> / <sub>4</sub> 58.2 128	203¾ 85 187¼	†214 90 198¼	†214¾ † 92.5 †203¾	203¾ 90 198¼	203¾ 85 187¼	†214¾ 90 198¼	†214¾ 92.5 203¾	203¾ 92.5 203¾	253½ †115 †253½	264½ †115 †253½	115	115	672 297.5 655½
15	Liem King Ling	Indonesia	59 129¾	87.5 192¾	† 92.5 †203¾		87.5 1923/4	92.5	† 97.5 †21434	† 97.5 †21434	92.5	†112.5 †248	†112.5			292.5 644½
16	Caple, K.	Australia	59.6 131	82.5 181 <sup>3</sup> / <sub>4</sub>	87.5 1923/4	† 92.5 †203¾	87.5 192¾	82.5 181 <sup>3</sup> / <sub>4</sub>	87.5 1923/4	90 198¼	90 198¼	110 242½	†115 †253½	†115 †253½	110	287.5 633½
17	Koh Eng Tong	Malaya	59.6 131	82.5 181 <sup>3</sup> / <sub>4</sub>	87.5 192¾	90	90 198¼	†82.5 †181¾	82.5 181¾	† 87.5 †192¾	82.5 181¾	107.5 236¾		†117.5 †259		285 628
18	Bashir, M.	Pakistan	59.6 131	72.5 1593/4	† 77.5 †170¾	† 77.5 †170¾	72.5 159¾	† 72.5 †159¾	72.5 159¾	77.5 170¾	77.5 170¾	97.5 214¾	†102.5	†102.5 †225¾	97.5	247.5 545 <sup>1</sup> / <sub>4</sub>
19	Mannironi, S.	Italy	59.3 130½	95 209¼	†100 †2201/4	100	100 220¼	100 2201/4	†105 †231¼	• •	100 2201/4			ired		N.C1.
20	Del Rosario, R.	Philippines	59.8 131½	102.5 225¾	†107.5 †236¾	†107.5 †236¾	102.5 225¾	†87.5 †192¾	†87.5 †192¾	87.5 192¾	87.5 192¾	†117.5 †259	†117.5 †259	†117.5 †259	• •	N.C1.
21	Lim Jose	Republic of China	59.6 131	87.5 192¾	† 95 †209¼	† 95 †209¼	87.5 192¾	†87.5 †192¾	† 92.5 †203¾	† 92.5 †203¾			Reti	ired		N.C1.

Berger set a New Olympic Snatch Record, 107.5 kg. Minaev set a New Olympic and World Press Record, 115 kg. Berger set a New Olympic Jerk Record, 137.5 kg., and a New Olympic and World Total Record, 352.5 kg.






Wong of Singapore.



Three unplaced competitors.



Lopez (Colombia) makes a press in the lightweight division.

## LIGHTWEIGHT

(Up to 67½ kg. : 148¾ lb.)

#### 24th November

## Previous Olympic Winners

1920 A. Neyland 1924 E. Decottignies 1928 H. Haas K. Helbig	1952 T. Ko	France 1936 { I Austria Germany 1948 I	R. Duverger  1. Mohamed Ahmed  R. Fein  1. Shams  U.S.A.	Mesbah	France Egypt Austria Egypt
World Reco	ords :				
Press	123 kg.	R. Khaboutdinov	U.S.S.R.	1956	
Snatch	125 kg.	N. Kostilev	U.S.S.R.	1956	
Jerk	153.5 kg.	I. Shams	Egypt	1939	
Total	382.5 kg.	N. Kostilev	U.S.S.R.	1955	
Olympic Re	cords :				
Press	107.5 kg.	J. Stuart	Canada	1948	
Snatch	117.5 kg.	T. Kono	U.S.A.	1952	
Larls	147 512	I Chame	Fount	1049	

There were 20 entries from 19 nations; 18 participants from 17 nations.

 $Referee: J. \ Terpak \ (U.S.A.) \qquad \qquad Judges: P. \ Gabetti \ (Italy)$ 

Total

362.5 kg.

E. Sandgren (Australia)

1952


The first line of figures gives the weight in kilos; the second line, the corresponding figure in pounds.

												_				
			Body-		Pre	ess			Sna	tch			Jei	·k		
Place	Name	Country	weight	1	2	3	Best	1	2	3	Best	1	2	3	Best	Total
-																
1	RYBAK, I	U.S.S.R.	67.2	110	†115	†115	110	112.5	117.5	120	120	142.5	147.5	150	150	380
•	KIDAK, I	C.B.B.R.	1473/4	2421/2	†2531/2	†2531/2	2421/2	248	259	2641/2	2641/2	314	325	3301/2	3301/2	
2	KHABOUTDINOV, R.	U.S.S.R.	67.4	117.5	122.5	125	125	105	110	†112.5	110	137.5	†142.5	†142.5	137.5	372.5
			1481/4	259	270	2751/2		2311/4	2421/2	†248	2421/2	303	†314	†314	303	821
3	KIM CHANG HEE	Korea	67.2		105		107.5	107.5	112.5	†115	112.5	140	145	150	150	370
			147¾	2201/4	2311/4	236¾		236¾	248		248	3081/2	3191/2	3301/2		8151/4
4	Onuma, K.	Japan	66.5		105	110	110	105	†110	110	110	142.5	147.5	†152.5		367.5
			1461/4	†2311/4	2311/4	2421/2		2311/4	†2421/2		2421/2	314	325	†336	325	810
5	Tamraz, H.	Iran	67.2	110	115	†117.5		105	†110	†110	105	†140	145	†150	145	365
	a	B 1 1	1473/4	2421/2	2531/2	†259	2531/2	2311/4	†242½	†242½		†308½	3191/2	†330½	3191/2	8041/4
6	Czepullkowski, J.	Poland	67.3	115 253½	120 264½	†122.5 †270	120 264½	105	†110 †242½	†110	105	130 286½	135 297½	†137.5		360
_	A.1. 111 Y	n / '	148 67.1		†107.5			231¼ 110	115	†242½ 117.5	117.5		†137.5	†303 137.5		7931/4
7	Abadjiev, I.	Bulgaria	147%	2253/4	†23634	†23634	2253/4	2421/2	2531/2		259	292	†303	303	303	357.5 787¾
0	Т М	n	66.4		†115	†115	110	†100	100	105	105		†142.5	†142.5		352.5
8	Tun Maung	Burma	146	2421/2	†253½		2421/2	†2201/4	2201/4		2311/4	303	†314	†314		7763/4
9	Tan Howe Liang	Singapore		1.107.5	107.5	†110	107.5	100	†107.5		100	135	140			350
9	Tan Howe Liang	Singapore	1431/2	†2363/4	2363/4	†2421/2			†2363/4		2201/4	2971/2	3081/2	314		771
10	Tauchner, J.	Austria		†105	105	†110	105	100	†107.5	107.5	107.5	135	†140	†140		347.5
10	radenner, J.	7105714	147 <b>%</b>	†2311/4	2311/4		2311/4	2201/4	†2363/4		2363/4	2971/2	†3081/2			7651/2
11	Barberis, V.	Australia	67.5	100	105	†107.5		100	105	†110	105	132.5		†142.5		347.5
	Burberrs, v.	111101111111111111111111111111111111111	1483/4	2201/4	2311/4	†236¾		2201/4	2311/4		2311/4	292	303	†314		7651/2
12	Kolb, W.	Germany	66.8	110	†115	†115	110	95	100	†105	100	125	130	†135		340
	,		147	2421/2	†2531/2	†2531/2	2421/2	2091/4	2201/4	†2311/4	2201/4	2751/2	2861/2			7491/4
13	Helfgott, B.	Gt. Britain and	67.2	105	110	112.5		95	100	†105	100	127.5	†132.5	†132.5		340
		N. Ireland	1473/4	2311/4	2421/2	248	248	2091/4	2201/4	†2311/4	2201/4	281	†292	†292	281	7491/4
14	Ayala Ferreira, A.	Brazil	66.8	102.5	†107.5	†107.5	102.5	92.5	97.5	†100	97.5	130	†135	135	135	335
			147	225¾	†236¾	†236¾	225¾	203¾	2143/4	†2201/4	2143/4	2861/2	†2971/2	2971/2	2971/2	738
15	Gerber, R.	France	67.5	97.5	102.5	105	105	95	100	†102.5	100	125	†130	130	130	335
			148¾	2143/4	225¾		2311/4	2091/4	2201/4		2201/4	2751/2	†2861/2		2861/2	738
16	De Genova, L.	Italy	66.2		†112.5	†112.5		95	†100	100	100	†122.5	122.5	†130		330
			145 <b>%</b>	236¾	†248	†248	236¾	2091/4	†2201/4		2201/4	†270	270	†2861/2		727
17	Balboa Valtierra, G.	Mexico	67	92.5	† 97.5			92.5	97.5	100	100		†132.5		127.5	
			1471/2	203¾	†214¾	†214¾	203¾	203¾	2143/4		2201/4	281	†292	†292		705
18	Lopez, N.	Colombia	65.7	†105	†105	†105		95	100	†102.5			†127.5			N.C1.
			1441/2	†2311/4	†2311/4	†2311/4		2091/4	2201/4	†225¾	2201/4	270	†281	†281	270	

Khaboutdinov set a New Olympic Press Record, 125 kg. Rybak and Kim set a New Olympic Jerk Record, 150 kg.

Rybak set a New Olympic Snatch Record, 120 kg. Rybak set a New Olympic Total Record, 380 kg.

† Failed.



Rybak lifts 150 kg. to win the Gold Medal



Bronze Medallist, Kim Chang Hee.

## **MIDDLEWEIGHT**

(Up to 75 kg. : 165% lb.)

#### 24th November

#### Previous Olympic Winners

1920	F.	Gance	France
1924	С.	Galimberti	Italy
1928	R.	Francois	France
1932	R.	Ismayr	Germany
1936	Κ.	el Touni	Egypt
1948	F.	Spellman	U.S.A.
1952	Ρ.	George	U.S.A.

#### World Records:

Press	134 kg.	F. Bogdanovskii	U.S.S.R.	1956
Snatch	133 kg.	Y. Dovganov	U.S.S.R.	1955
Jerk	168.5 kg.	T. Kono	U.S.A.	1953
Total	415 kg.	F. Bogdanovskii	U.S.S.R.	1956
Olympic Re	ecords:			
Press	122.5 kg	S. J. Kim	Korea	1948, 1952
11000		G. Gratton	Canada	1952
Snatch	127.5 kg.	P. George	U.S.A.	1952
Jerk	157.5 kg.	P. George	U.S.A.	1952
Total	400 kg.	P. George	U.S.A.	1952

There were 19 entries from 17 nations; 16 participants from 15 nations.

Referee: H. McBain (Australia) Judges: Siek Ik Hoo (Indonesia)


J. Szpringer (Poland)

The first line of figures gives the weight in kilos; the second line, the corresponding figure in pounds.

Di	Y.	Commitme	Body. weight		Pre	ss			Snat	ich			Jerl	k		m . 1
Place	Name	Country	weight	1	2	3	Best	1	2	3	Best	1	2	3	Best	Total
	POCDANOVSKII E	H C C P	7.4.0	125	120	122.5	122.5	117.5	122.5	1105	100.5	157.5	160.5	165	1.65	420
1	BOGDANOVSKII, F.	U.S.S.R.	74.8 164½	125 275½	130 286½	132.5 292	292	117.5 259	122.5 270	†275½	122.5 270	157.5 347	162.5 358	165 363¾	165 363¾	420 925¾
2	GEORGE, P.	U.S.A.	74.4	117.5	†122.5	122.5		122.5			127.5	157.5		†170		412.5
_	, , , , ,		163¾	259	†270	270	270	270	281	†2861/2	281	347	358	†3743/4	358	909
3	PIGNATTI, E.	Italy	74.1		†117.5	117.5			†117.5	117.5		140	145		147.5	382.5
			163	248	†259	259	259	248	†259		259	3081/2	3191/2	325	325	843
4	Bochenek, J.	Poland	74.2	-	115	120	120	107.5	112.5		112.5		†147.5		150	382.5
_	V: C I:-	<i>V</i>	1631/4	†253½	253½	2641/2	2641/2	2363/4	248		248	314	†325	330½	330½	843
5	Kim Sung Jip	Korea	74.3 163½	120 264½	†125 †275½	125 275½	125 275½	105 231¼	110 242½	†112.5 †248	2421/2	140 308½	145 319½	†150 †330½	145 319½	380 837½
6	Beck, K.	Poland	74.5	122.5					107.5	112.5		140		†147.5	145	380
0	Beek, K.	1 Otana	164	270	†281	†281	270	†2363/4	2363/4	248	248	3081/2		†325	3191/2	8371/2
7	Payravi Reza Kolai, E.	Iran	74.8	102.5	107.5	†100	107.5				117.5	142.5		†150	147.5	372.5
	.,		1641/2	225¾	236¾	†2421/2	236¾	248	259	†2641/2	259	314	325	†3301/2	325	8203/4
8	Gilbert, A	Canada	74.7	105	110	112.5		105	†112.5		115	132.5	137.5	142.5	142.:	370
			1641/4	2311/4	2421/2	248	248	2311/4	†248	2531/2	2531/2	292	303	314	314	8151/2
9	Wong Kay Poh	Singapore	71.6	100	105	107.5				†117.5		140	-	†150	145	365
1.0	0 1 22	Cond. A.C.	1571/2	2201/4	2311/4		236¾	248	†259	†259	248	308½	3191/2	†330½	3191/2	8041/4
10	Greeff, J. C.	South Africa	74.7 164 <sup>1</sup> / <sub>4</sub>	†115 †253½	115 253½	†120 †264½	115 253½	102.5 225¾	2363/4	†112.5 †248	2363/4	†137.5 †303	137.5 303	142.5 314	142.5 314	365 804 <sup>1</sup> / <sub>4</sub>
11	McArthur, W. R.	British Guiana	75	95	100	†105	100	102.5	107.5	112.5		1303	140	†142.5	140	352.5
11	Werthur, W. K.	Dritish Guidha	165 3/8	2091/4	2201/4	†2311/4	2201/4	2253/4	2363/4	248	248	2861/2	3081/2	†314	3081/2	7763/4
12	Ko Bu-Beng	Republic of		†90	90	† 95	90	92.5		100	100	135	†145	†145	135	325
		China	158¾	†1981/4	1981/4	†2091/4	1981/4	203¾	†2201/4	2201/4	2201/4	2971/2	†3191/2	†3191/2	2971/2	716
13	Baugh, F.	Australia	74.3	100	†107.5	107.5	107.5	95	†102.5	†102.5	95	†122.5	122.5		122.5	325
			1631/2	2201/4	†236¾	236¾		2091/4	†225¾		2091/4	†270	270		270	7 6
14	Chan Pak Lum	Malaya	72.2	†100	†100	100	100	†100	100	102.5	102.5		Ret	ired		N.C1
		G 1 11	158¾	†2201/4	†2201/4	2201/4		†2201/4	2201/4	225¾	225¾			.122.5		
15	Caballero, C.	Colombia	69.8 153½	92.5	97.5	†100 +22014	97.5	100 2201/4	†105	••	100		†132.5			N.C1
16	Franzén, I.	Sweden	74	203 <sup>1</sup> / <sub>4</sub> †110	214¾ †115	†220¼ †115	214%	2201/4	†231¼	ired	2201/4	†292	†292 Ret	†292		N.C1
10	rianzen, i.	Sweden	1623/4	†242½	†253½	†253½			Ket	lieu			Ket.	licu		N.CI
			102/4	1212/2	123372	123372										


Bogdanovskii set a New Olympic Press Record, 132.5 kg. George equalled Olympic Snatch Record, 127.5 kg. Bogdanovskii set a New Olympic and World Total Record, 420 kg. Bogdanovskii set a New Olympic Jerk Record, 165 kg.

†Failed




From left: George, Bogdanovskii and Pignatti with their Medals.

Pignatti jerks 147.5 kg.



George snatches 127.5 kg.



41

## LIGHT-HEAVYWEIGHT

(Up to 82.5 kg. : 181% lb.)

#### 26th November

	Previous	Olympic	Winners
--	----------	---------	---------

1920	E. (	Cadine	France
1924	C. I	Rigoulot	France
1928	E. N	Vosseir	Egypt
1932	L. F	Hostin	France
1936	L. F	Hostin	France
1948	S. S	tanczyk	U.S.A.
1952	ТІ	omakin	IISSR

#### World Records:

olla liccolus .			
Press 144 kg.	T. Kono	U.S.A.	1956
Snatch 136 kg.	<ul> <li>A. Vorobiev</li> </ul>	U.S.S.R.	1953
Jerk 173 kg.	T. Lomakin	U.S.S.R.	1955
Total 435 kg.	T. Kono	U.S.A.	1954
Olympic Records:			
Press 130kg.	S. Stanczyk	U.S.A.	1948

Press	130kg.	S. Stanczyk	U.S.A.	1948
Snatch	130kg.	S. Stanczyk	U.S.A.	1948
Jerk	165 kg.	T. Lomakin	U.S.S.R.	1952
Total	417.5kg.	S. Stanczyk	U.S.A.	1948
rotar	41/.3Kg.	T. Lomakin	U.S.S.R.	1952

There were 12 entries from 11 nations; 10 participants from 9 nations.

Referee : J. Dame (France) Judges : A. Naderi (Iran)

W. McKie (Australia)

The first line of figures gives the weight in kilos; the second line, the corresponding figure in pounds.

DI	N	Gt	Body.		Pre	ss			Sna	tch		Jerk				Total
Place	Name	Country	weight	1	2	3	Best	1	2	3	Best	1	2	3	Best	Total
1	KONO, T.	U.S.A.	80.9	135	140	†142.5		125	130	132.5		160	167.5		175	447.5
_	CERTAINON V	ria a n	178	2971	3081/2	†314	3081/2	2751/2	2861/2	292	292	3521/2	3691/4	385¾	385¾	9861/4
2	STEPANOV, V.	U.S.S.R.	82.2	130	135 297½	†137.5		130	†135	†135	130	157.5	†162.5	162.5 358	162.5 358	427.5
3	GEORGE, J.	U.S.A.	180¾ 81.3	286½ 120	†125	†303 †125	297½ 120	286½ 125	†297½ 130	†297½ †135	286½ 130	347 160	†358 †167.5			942 417.5
3	GEORGE, J.	U.S.A.	17834	2641/2	†275½	†275½	_	2751/2	2861/2	†2971/2	2861/2	3521/2	†3691/4	3691/4		9201/4
4	Ghafarzadeh Mansour.	Iran	82.5		130	132.5			†122.5			155	†160		162.5	417.5
7	MD.	17471	181%	†2751/2	2861/2		292	259	†270	270	270	3411/2	†3521/2	358	358	920
5	Caira, P.	Gt. Britain and	81.5	122.5	127.5	-		112.5		122.5		145	150	155	155	405
		N. Ireland	1791/4	270	281		281	248	259	270	270	3191/2	3301/2	3411/2	3411/2	8921/2
6	Psenicka, V.	Czechoslovakia	82.1	120	125	†127.5	125	112.5	117.5	120	120	150	155	†160	155	400
			1801/2	2641/2	2751/2	†281	2751/2	248	259	2641/2	2641/2	3301/2	3411/2	†3521/2	3411/2	8811/2
7	Paterni, M.	France	81.7	125	130	132.5		110	115	†117.5		140	145		147.5	395
			179¾	2751/2	2861/2		292	2421/2	2531/2		2531/2	3081/2	3191	325	325	8701/2
8	Powell, J.	Australia	81.8	110	115	120	120	107.5	112.5	117.5		†145	145	†155	145	382.5
			180	2421/2	2531/2		2641/2	236¾	248		259	†319½	3191/2	†341½	3191/2	843
9	Claes, W.	Belgium	80.5	107.5	†112.5			107.5	112.5	†115	112.5	†137.5	137.5		137.5	357.5
10	D. W. M. T.	n	177	236¾	†248		236¾	236¾	248	†253½		†303	303	†319½	303	7873/4
10	Butt, M. I.	Pakistan	82.5	100	†105	105	105	95 209¼	100	102.5		130	†135	†135 †297½	130	337.5
			181 <b>%</b>	2201/4	†2311/4	2311/4	2311/4	2091/4	2201/4	225¾	225¾	2861/2	†297½	1 29 / 1/2	20072	7431/2

Kono set a New Olympic Press Record, 140 kg., and a New Olympic Snatch Record, 132.5 kg.

Kono set a New Olympic and World Jerk Record, 175 Kg., and set a New Olympic and World Total Record, 447.5 kg.

† Failed.



Kono being congratulated by George after winning the light-heavyweight division and setting two World and four Olympic Records. Stepanov looks on. The press and broadcasting gallery can be seen in the background.

## MIDDLE-HEAVYWEIGHT

(Up to 90 kg. : 198⅓ lb.) **26th November** 

## Previous Olympic Winner

1952 N. Schemansky .. U.S.A.

World Records:

Press	146 kg.	T. Kono	U.S.A.	1956
Snatch	143 kg.	A. Vorobiev	U.S.S.R.	1956
Jerk	181 kg.	N. Schemansky	U.S.A.	1953
Total	460 kg.	A. Vorobiev	U.S.S.R.	1954
	C			

Olympic Records:

Press	140 kg.	G. Novak	U.S.S.R.	1952
Snatch	140 kg.	N. Schemansky	U.S.A.	1952
Jerk	177.5 kg.	N. Schemansky	U.S.A.	1952
Total	445 kg.	N. Schemansky	U.S.A.	1952

There were 17 entries from 16 nations; 15 participants from 14 nations.

Referee : C. Walker (Canada)

Judges : W. McKie (Australia)

A. Bafico (Italy)


The first line of figures gives the weight in kilos; the second line, the corresponding figure in pounds.

DI			Body.		Pre	ss			Sna	tch			Jei	·k		
Place	e Name	Country	weight	1	2	3	Best	1	2	3	Best	1	2	3	Best	Total
1	VOROBIEV, A.	U.S.S.R.	89.8 197½	140 308½	145 319½	147.5 325	147.5 325	137.5 303	†142.5 †314	†142.5 †314	137.5 303	170 374¾	175 385½	177.5 391 <sup>1</sup> / <sub>4</sub>	177.5 391 <sup>1</sup> / <sub>4</sub>	462.5 1019 <sup>1</sup> / <sub>4</sub>
2	SHEPPARD, D.	U.S.A.				†145 †319½	140 308½	†137.5 †303		137.5		†165 †363¾	165 363¾	†185 †407¾	165 363¾	442.5 975 <sup>1</sup> / <sub>4</sub>
3	DEBUF, J.	France	87.6 192¾	122.5 270	127.5 281	130 286½	130 286½	122.5 270	127.5 281	†130 †286½	127.5 281	162.5 358	167.5 369¼		167.5 369¼	425 936¾
4	Rahnavardi, MH.	Iran	89.5 196¾	127.5 281	135 297½	140 308½	140 308½	122.5 270	127.5 281	†130 †286½	127.5 281	157.5 347	†162.5 †358	†162.5 †358	157.5 347	425 936½
5	Vesselinov, I.	Bulgaria	88.6 195	127.5 281	132.5 292	†135 †297½	132.5 292	120 264½	†125 †275½	†125 †275½	120 264½	†155 †341½	155 341½	†160 †352½	155 341½	407.5 898
6	Tan, K. B.	Malaya	86.2 189½	112.5 248	†117.5 †259	117.5 259	117.5 259	115 253½	122.5 270		122.5 270	150 330½	155 341½	†160 †352½	155 341½	395 870½
7	Kilgour, L.	Trinidad	89.1 196	122.5 270	127.5 281	†132.5 †292	127.5 281	112.5 248	117.5 259	†122.5 †270	117.5 259	140 308½	145 319½	†150 †330½	145 319½	390 859½
8	Treganowan, L.	Australia	89.7 197¼	†117.5 †259	117.5 259	122.5 270	122.5 270	117.5 259	†122.5 †270		117.5 259	†150 †330½	150 330½	†155 †341½	150 330½	390 859½
9	Harrington, S.	Gt. Britain and N. Ireland	88.2 194	110 242½	†115 †253½	115 253½	115 253½	112.5 248	117.5 259	†120 †264½	117.5 259	145 319½	152.5 336	†157.5 †347	152.5 336	385 848½
	Santos, M.	Australia	88.2 194	120 264½	125 275½	†130 †286½	125 275½	110 242½	†115 †253½	†115 †253½	110 242½	†150 †330½	150 330½	†160 †352½	150 330½	385 848½
11	Eswararao, K.	India	1941/2	†117.5 †259	117.5 259	122.5 270	122.5 270	100 2201/4	110 242½	†115 †253½	110 242½	135 297½	142.5 314	325	147.5 325	380 837½
12	Barabani, B.	Brazil	89.7 197¼	105 231¼	110 242½	†115 †253½	110 242½	248	†117.5 †259	†120 †264½	112.5 248	†145 †319½	145 319½	†155 †341½	145 319½	367.5 810
13	Seigelshifer, C.	Argentine	89.5 196¾	117.5 259	122.5 270	125 275½	125 275½	248	†117.5 †259	†259	112.5 248	†150 †330½	†150 †330½	†150 †330½		N.C1.
14	Bialas, C	Poland	89.6 197	130 286½	†135 †297½	†135 †297½	130 286½	†120 †264½	†125 †275½	†125 †275½			Reti	ired 		N.C1.
15	Bark, D. C.	Korea	87.6 192¾	115 253½	120 264½	†122.5 †270	120 264½	†120 †264½	†125 †275½	†125 †275½			Ret	tired		N.C1.


Vorobiev set a New Olympic and World Press Record, 147.5 kg., and set a New Olympic Jerk Record, 177.5 kg. Vorobiev set a New Olympic and World Total Record, 462.5 kg.

† Failed.


Vorobiev jerks 177.5 kg. a New Olympic Record.



Debuf of France.



Sheppard of U.S.A.



## HEAVYWEIGHT

(Over 90 kg. : 198% lb.)

#### 26th November

## Previous Olympic Winners

1920	F. Bottini	Italy
1924	G. Tonani	Italy
1928	J. Strassberger	Germany
1932	J. Skobla	Czechoslovakia
1936	J. Manger	Germany
1948	J. Davis	U.S.A.
1952	J. Davis	U.S.A.

#### World Records:

volla Record				
Press	185.5 kg.	P. Anderson	U.S.A.	1955
Snatch	150 kg.	N. Schemansky	U.S.A.	1954
Jerk	196.5 kg.	P. Anderson	U.S.A.	1955
Total	512.5 kg.	P. Anderson	U.S.A.	1955
Olympic Re	ecords :			
Press	150 kg.	J. Davis	U.S.A.	1952
Snatch	145 kg.	J. Davis	U.S.A.	1952
Jerk	177.5 kg.	J. Davis	U.S.A.	1948
Total	460 kg.	J. Davis	U.S.A.	1952

There were 10 entries from 10 nations; 9 participants from 9 nations.


Judges: A. B. Chapman (Trinidad) E. Sandgren (Australia) Referee: D. Nasiri (Iran)

The first line of figures gives the weight in kilos; the second line, the corresponding figure in pounds.

DI	N	Committee	Body.		Pre	ss			Sna	tch			Jei	·k			
Place	Name	Country	Body. weight	1	2	3	Best	1	2	3	Best	1	2	3	180 3964 172.5 3804 170 3744 5 167.5 3694 5 162.5 358 157.5 347 150 330½	Total	
1	ANDERSON, P. E.	U.S.A.	137.9	167.5	†172.5	†172.5	167.5	140	†145	145	145	†187.5	†187.5	187.5	187.5	500	
			3031/4	3691/4	†3801/4	†3801/4	3691/4	3081/2	†3191/2	3191/2	3191/2	†4131/4	†4131/4	4131/4	4134	1,102	
2	SELVETTI, H.	Argentine	143.5	165	175	†180	175	135	140	145	145	170	180	†185	180	500	
			315¾	363¾	385¾	†396¾	3851/4	2971/2	3081/2	3191/2	3191/2	374¾	396¾	†407¾	3964	1,102	
3	PIGAIANI, A.	Italy	131.8	145	†150	150	150	125	†130	130	130	165	172.5	†175	172.5	452.5	
			290	3191/2	†3301/2	3301/2	3301/2	2751/2	†2861/2	2861/2	2861/2	363¾	3801/4	†385¾		9971/4	
4	Pejhan, F	Iran	99.5	140	147.5	†150	147.5	125	130	132.5		162.5	170	†175		450	
			219	3081/2	325	†330½	325	2751/2	2861/2	292	292	358	374¾			991¾	
5	Mäkinen, E. M.	Finland	108.6	122.5	127.5	†130	127.5	130	135	137.5		162.5	167.5				
			239	270	281	†2861/2	281	2861/2	2971/2	303	303	358	3691/4	†3801/4		9531/4	
6	Baillie, D.	Canada	125.6	140	147.5		147.5	122.5		†130	122.5	155	†162.5			432.5	
			2761/4	3081/2	325		325	270	†2861/2	†2861/2	270	3411/2	†358	358		953	
7	Hölbl, F.	Austria	123.8	142.5			142.5	120	125	†127.5		†157.5	157.5	†165		425	
			2721/4	314	†325		314	2641/2	2751/2		2751/2	†347	347	†363¾		9361/2	
8	Jones, R. H.	New Zealand	120.7	117.5	125	†130	125	115	122.5			145	150	†155	150	397.5	
			2651/2	259	2751/2	†2861/2	2751/2	2531/2	270	†281	270	3191/2	3301/2	†3411/2		876	
9	Rajagopal, D.	India	113	115	122.5	†130	122.5	100	105	†110	105	†132.5	132.5			360	
			2481/2	2531/2	270	†2861/2	270	2201/4	2311/4	†2421/2	2314	†292	292	†303	292	7931/4	

Selvetti set a New Olympic Press Record, 175 kg. Anderson set a New Olympic Jerk Record, 187.5 kg. Anderson and Selvetti set a New Olympic Total Record, 500 kg. Anderson and Selvetti equalled the Olympic Snatch Record, 145 kg. † Failed.

646





# INTERNATIONAL AMATEUR WRESTLING FEDERATION

President: Roger Coulon (France)

### JURIES OF APPEAL

MAT 1

President: A. Himberg (Finland)

Dr. De Ferrari (U.S.A.)

M. Matura (Hungary)

G. McKenzie (Gt. Britain

and N. Ireland)

J. Bafico (Italy)

A. Barany (Rumania)

Gen. Dr. A. Izadpanah (*Iran*)

B. B. Roy (India)

MAT 2

President: V. Emre (Turkey)

R. Cortenbach (Belgium)

M. Katulin (U.S.S.R.)

M. Ercegan (Yugoslavia)

V. Strombek (Sweden)

R. Aheid (Pakistan)

I. Hatta (Japan)

### AUSTRALIAN AMATEUR WRESTLING UNION

President: R. Garrard

Hon. Secretary-Treasurer: E. Hayman

### REFEREES AND JUDGES

A. Bolmoluki (Iran)

H. Bostanci (Turkey)

C. Cornianu (Rumania)

K. Erkmen (Turkey)

E. Friman (Finland)

M. Goksan (Turkey)

M. Hayashi (Japan)

J. Henson (U.S.A.)

N. Ikari (Japan)

S. Ishii (Japan)

M. Jooste (South Africa)

A. Karabuber (Turkey)

A. E. Knott (Australia)

L. Latifi (Iran)

T. Nishide (Japan)

P. Puusep (U.S.S.R.)

E. Puustinen (Finland)

A. Quaglia (Italy)

R. Rounov (U.S.S.R.)

K. Sanjo (Japan)

R. Swartz (U.S.A)

J. Scalzo (U.S.A)

T. Tzenoy (Bulgaria)

E. Wasanci (Turkey)

Z. Yaltarian (U.S.S.R.)

O. Zimakuridze (U.S.S.R.)

O. Zombori (Argentine)

### ARENA MANAGER

A. E. Knott



Bayrak (Turkey) carried off in triumph after beating Maneev (U.S.S.R.) in the Greco-Roman welterweight final.

## WRESTLING

At the Exhibition Building, site of both free-style and Greco-Roman wrestling competitions, dressing rooms, showers, toilets and offices were constructed for competitors and officials. A "warming-up" room with two small mats for the use of competitors prior to their contests, was also added. Tiered seating for the public was erected on three sides of the arena and press and radio representatives were accommodated in a gallery above the wrestling platform. This platform conforming to international specification was 22 metres (72 ft. 2 in.) x 11 metres (36 ft. 1 in.) x 1.1 metres (3 ft. 6 in.) high with sides sloping at 45 degress.

Two 8 metres x 8 metres imported Swedish mats located on the platform top were separated by 3 metres (10 feet) and around each mat was a space of 1.5 metres (5 feet) padded with felt under a cover of white plastic.

The mats, mat-covers and surrounds were cleaned and sterilized after each session.

Wrestling sessions were held in the mornings and evenings on the eight days from 28th November to 6th December.

Victory ceremonies were conducted on the platform immediately after the final bout in each style.

The President of the International Amateur Wrestling Federation, Mr. Roger Coulon (France) and his Committee conducted the tournament, assisted by visiting officials from eighteen countries, and 43 Australian officials.


There were 123 entries from 28 countries for free-style events and 110 entries from 20 countries for Greco-Roman. Injuries and withdrawals reduced these numbers to 110 free-style and 85 Greco-Roman, making a grand total of 195 entrants from 30 countries.

There were 180 bouts in free-style wrestling and 138 bouts in Greco-Roman, a total of 318 bouts.

Three protests were upheld by the Juries of Appeal during the free-style contests. Seven protests were upheld by the Juries of Appeal during the Greco-Roman bouts.

Three of the 1952 free-style Olympic winners, Sit (Turkey), Anderberg (Sweden) and Palm (Sweden) were defeated and unplaced in Melbourne, whilst place-getters of 1952, Givehtchi (Iran), Evans (U.S.A.), Berlin (Sweden), Atan (Turkey) and Richmond (Great Britain and Northern Ireland) also failed to gain medals.

Anderberg of Sweden (right) avoids Hakkarainen of Finland during their lightweight match.





Kaplan (Turkey) and Ram (India) during their heavyweight bout.

On the other hand, Takhti (Iran), who was second in the middleweight division at Helsinki, improved in the light-heavy division to win the 1956 Gold Medal. Kangasniemi (Finland) improved also to take third placing in the heavyweight division.


In the Greco-Roman events the 1952 bantam winner Hódos (Hungary) finished in fourth position. Two Silver Medallists, Fabra (Italy) and Polyák (Hungary) repeated their performances to gain second placings in the fly and featherweight divisions. Trippa (Italy), fourth in 1952, finished in sixth position in the featherweight.

Kaplan (Turkey), winner of the free-style heavyweight class wrestled exceptionally well to fill fourth place in the Greco-Roman ; Kämmerer (Germany), Berlin (Sweden), Sterr (Germany) and Kangasniemi (Finland) finished within the first six placings of both Greco-Roman and free-style divisions.

Australians failed to impress in their debut, but lack of experience weighed against them. U.S.A. had some promising representatives, particularly Holt and Thomas who finished fifth in their divisions. Thomas wrestled exceptionally well.

The entries were numerous from all countries in both styles.

In 1952 U.S.S.R. had dominated free-style events, but the representatives of Russia had to yield in 1956 to the Japanese, Iranians and Turks, who improved on their promising Helsinki performances. Competitors from each of these countries gained two Gold Medals and from Russia and Bulgaria one each.



Alichev (Bulgaria), right, assists Richmond (Gt. Britain and N. Ireland) back on to the platform.

U.S.A. and Sweden showed a serious falling away. The only award to go to either was a third placing to America, a poor performance in comparison with that shown by these countries in recent years.

U.S.S.R. competitors dominated in the Greco-Roman events; they gained five Gold Medals, one Silver and one Bronze Medal. The Finnish and Turkish wrestlers were next best, the former winning two Gold Medals, the latter one Gold, one Silver and one Bronze Medal. Other minor placings were shared by Bulgaria, Italy, Hungary, Rumania, Sweden and Germany.

Weighing-in of contestants took place at Olympic Village. Eight sets of scales were used and sixteen doctors attended the first weigh-in. Thereafter eight doctors examined competitors at the daily weigh-in every morning.

The "draw" was held immediately after the weigh-in on the first day and telephoned to the competition office at the Exhibition Building, where daily schedules of the competition bouts were typed and duplicated in readiness for commencing at 10 a.m.

Sauna baths and test scales were available for contestants every morning of the weigh-in.

### Free-Style

The first contests were in free-style. Bouts in the eight divisions began on the morning of 28th November and Finals were decided on the evening of the fourth day, 1st December, when Victory Ceremonies were held for all place getters. Wrestling sessions were held every morning and evening. Bouts began at 10 a.m. and ended at noon, resuming each evening at 7 p.m. and ending at approximately 11.30 p.m.

The wrestling was of a very high standard in all eight divisions. In all 180 bouts were contested, the greatest number being wrestled by the lightweights with a total of 32 contests between the 19 competitors. This was one of the hardest fought divisions, victory going to the brilliant Iranian Habibi, who pinned 1952 Gold Medallist Anderberg (Sweden) in his first bout, at four and one-half minutes. Anderberg later withdrew, injured, from the competitions.

The outstanding American, Evans, second in 1952, retained all his cleverness but was eliminated by Tóth (Hungary) after two points victories.

Gaining a bye first round, the Russian Bestaev looked a probable winner with three "fall" victories, but his points decision against Tóth (Hungary) was reversed by the Jury of Appeal after a protest.

Kasahara (Japan) beaten earlier on points by Evans was also defeated on points by Habibi and finished in second placing. Bestaev finished in third place, being pinned by Habibi in the last bout.

Having won all his contests in the flyweight division Khojastehpour, of Iran, was unlucky to lose his last bout on a fall to the hard, fast-moving Tsalkalamanidze, who won the first Gold Medal. In a "Round-robin" final the Iranian defeated Akbas (Turkey) who in the morning contests had beaten the Russian on points.

However, two hard bouts within an hour was a hard task and the fesher, faster Tsalkalamanidze won on a fall at four minutes to take the Gold Medal. The final placings were—Tsalkalamanidze, Khojastehpour, Akbas.

Undefeated in his five contests Dagistanli by his victory in the bantamweight division gained the first of two Gold Medals won by Turkish competitors. His points victory over Chakhov (U.S.S.R.) was unanimous, Judges' voting 3.0. Yaghoubi (Iran) improved on his Helsinki performances by gaining third place.

Perhaps the safest wrestler of the series, the Japanese Sasahara used balance and technical skill to win the featherweight division in which 13 competitors contested 21 bouts. His points victory over Helsinki Gold Medallist Sit (Turkey) in the third round of contests

paved the way to success which was ensured when Sit defeated the 1952 runner-up Givehtchi (Iran) and Sasahara himself received a walkover from the talented Finn Penttilä, who nevertheless finished in third place.

Japan gained a second Gold Medal with the victory of Ikeda in the welterweight division. He defeated the second place-getter Zengin (Turkey) and third man Balavadze (U.S.S.R.) on unanimous points decisions. An agile matman, he combined speed with splendid balance and perfect timing.

Berlin (Sweden), runner-up at Helsinki, was pinned at eleven and one-half minutes by Balavadze. He finished fourth, the first three placings going to Ikeda, Zengin and Balavadze.


The first of the middleweight bouts brought a protest in the bout between ultimate winner Nikolov (Bulgaria) and third place-getter Skhirtladze (U.S.S.R.), the decision of the Jury of Appeal going to Nikolov. A strong, aggressive wrestler he won three bouts on falls, but was himself pinned in his second bout by Katsuramoto (Japan) at twelve minutes. His victories on falls, however, assured him of being the only Bulgarian Gold Medallist.

The most brilliant performer in free-style wrestling was the Iranian Takhti, who had advanced from middleweight in 1952 to the light-heavy division. He defeated a powerful field of contestants to win the Gold Medal. The Russian Koulaev was second, and America gained its only placing with Blair taking the Bronze Medal. Blair showed surprisingly good form to finish in third place.

Two 1952 finalists Palm (Sweden) first and Atan (Turkey) third were eliminated in preliminary rounds. Palm lost to Koulaev in his first bout and Atan in his third. Atan thus reversed the 1952 result, but to no avail as he was eliminated by Blair.



Maneev (U.S.S.R.), top, defeating Rantanen (Finland) in their Greco-Roman welterweight bout.



Wilson (U.S.A.), standing, has the advantage over Zoete (France).

Takhti showed brilliance to win three bouts on falls under five minutes, one under eight minutes and two unanimous points decisions.

The eleven heavyweight competitors provided eighteen entertaining bouts, final victory going to Kaplan (Turkey) whose first bout against Kerslake (U.S.A.) resulted in a split decision. Kaplan was perhaps the most technically exact wrestler of the series and proved his worth with clear cut victories against stronger and heavier opponents. His fitness, speed and scientific attack earned him the Gold Medal.

Richmond (Great Britain and Northern Ireland), third in 1952, wrestled well to gain fourth place, whilst Kangasniemi (Finland) improved on his sixth position at Helsinki to take the Bronze Medal.

Of the total free-style bouts 73 ended on falls; 87 ended in unanimous points decisions; 18 ended in 2.1 Judges' verdicts and there were 2 forfeits.

### Greco-Roman

Greco-Roman events in all weights began on the morning of Monday, 3rd December, and concluded in the evening of Thursday, 6th December. Victory Ceremonies were held at the conclusion of the last contest on 6th December.

Sessions were the same as for free-style—morning and evening.

Owing to the select entry, most nations having nominated only their outstanding representatives, the wrestling was of a very high quality. Full teams were entered by U.S.A., Australia, Japan and U.S.S.R. It was the first occasion Australia and U.S.A. had contested Olympic Games Greco-Roman events. Japan withdrew her team, all of whom had competed in free-style events.

One of the most brilliant Greco exponents was Fabra (Italy) who, however, was pinned by the winner, Soloviev (U.S.S.R.) in the last bout of the flyweight class. Fabra, second at Helsinki, again received a Silver Medal. Soloviev, was outpointed by third place-getter Egribas (Turkey) but his fall victory over Fabra earned him Russia's first Greco-Roman Gold Medal.

Although beaten in his first bout by Bronze Medallist Horvat (Rumania), the Russian bantam Vyroupaev convincingly won his remaining bouts and gained a second Gold Medal for the U.S.S.R. He defeated Hódos, 1952 winner on points and in the final bout was too clever and strong for Vesterby (Sweden) who finished in second position, with Horvat third.


The featherweight class was won by Mäkinen (Finland) whose father was a Gold Medallist in the 1928 Olympic Games. Beaten by Dzneladze (U.S.S.R.) on a split decision (2.1) who survived the "Round-robin" and won the title from Polyák (Hungary) and Dzneladze, who was outpointed by the tactical Hungarian. Mäkinen proved a resourceful and clever wrestler with a wealth of stamina.

In the lightweight division a second Gold Medal went to Finland with the victory of the brilliant Lehtonen, a powerful and scientific wrestler who outclassed his opponents to take first place.

Dogan (Turkey) finished in second position to the undefeated Lehtonen and the Bronze Medal went to Tóth (Hungary) who was also fourth in the free-style class.

There were sixteen bouts in the welterweight class which was won by Bayrak (Turkey) from strong opposition. Some of the best wrestling occurred in this division, the final bout, Bayrak and Maneev (U.S.S.R.) being a highlight. Bayrak opened his account with a split points decision (2.1) over the 1952 winner Szilvasi (Hungary), who finished unplaced. His three other victories were earned with aggression, skill and stamina. His victory was Turkey's only success in Greco-Roman events.

Kartosia (U.S.S.R.) continued Russia's success by taking first placing in the middleweight division. He won three bouts on points decisions and one with a quick fall at three minutes. Two decisions in this class were reversed by the Jury of Appeal after protests, thus enabling Dobrev (Bulgaria) to finish in second position and Jansson (Sweden) to take the Bronze Medal.



The referee intervenes as the Australian, Hakansson, dumps M. Mewis of Belgium, in the Greco-Roman flyweight division.

Another Russian, Nikolaev was undefeated to win the light-heavyweight class. Although his four bouts were won on points decisions, he proved himself the best of a talented division. The second and third place-getters, Sirakov (Bulgaria) and Nilsson (Sweden) both suffered defeat during the rounds, Nilsson losing on points to Sirakov for second placing.

The fifth Gold Medal to be taken by U.S.S.R. competitors was the heavyweight title won by Parfenov. Beaten in his second bout by Antonsson (Sweden) after a disputed decision against the German Dietrich in the first round, he convincingly outpointed Bulgarelli (Italy) to ensure first placing. The brilliant free-style winner Kaplan (Turkey) finished in fourth place behind Dietrich (second) and Bulgarelli (third). Kangasniemi (Finland), Bronze Medal winner in 1952, finished in sixth position.

Of the Greco-Roman contests 37 ended in falls; 68 contests ended in unanimous points decisions; 29 contests ended in split points (2.1) decisions and 4 bouts were decided by forfeit.

## FREE-STYLE WRESTLING

## FLYWEIGHT

(Up to 52 kg. : 114½ lb.)

Previous Olympic Winners

1948 L. Viitala Finland 1952 H. Gemici Turkey

There were 12 entries from 12 nations; 11 participants from 11 nations.

### FIRST ROUND


### 28th November (morning)

Akbas, H. Zoete, A. Lee, J. K. Asai, T. Tsalkalamanidze, N. Khojastehpour, M.	Turkey France Korea Japan U.S.S.R. Iran	defeated " " " " Bye	Chinazzo, L. Flannery, F. Aziz, A. Daware, B. Delgado, R.	Italy Australia Pakistan India U.S.A.	Points Fall Fall Fall Points	3—0 12 m. 2 m. 49 sec. 2 m. 3—0	
		SEC	OND ROUND				
		29th N	November (morning)				
Khojastehpour, M. Akbas, H. Aziz, A. Daware, B. *Tsalkalamanidze, N. Delgado, R.	Iran Turkey Pakistan India U.S.S.R. U.S.A.	defeated " " " " Bye	Chinazzo, L. Zoete, A. Flannery, F. Lee, J. K. Asai, T.	Italy France Australia Korea Japan	Points Fall Points Points Points	3—0 5 m. 3—0 3—0 2—1	
			IRD ROUND				
		30th N	November (morning)				
Khojastehpour, M. Akbas, H. Asai, T. Tsalkalamanidze, N.	Iran Turkey Japan U.S.S.R.	defeated " " "	Delgado, R. Aziz, A. Zoete, A. Daware, B.	U.S.A. Pakistan France India	Points Fall Points Fall	3—0 5 m. 55 sec. 3—0 8 m. 50 sec.	
		FOU	RTH ROUND				
		1st D	ecember (morning)				
Khojastehpour, M. Akbas, H.	Iran Turkey	defeated ,,	Asai, T. Tsalkalamanidze, N.	Japan U.S.S.R.	Points Points	3—0 3—0	
		FII	TH ROUND				
		1st D	ecember (evening)				
Khojastehpour, M. Tsalkalamanidze, N.	Iran U.S.S.R.	defeated Bye	Akbas, H.	Turkey	Points	3—0	
SIXTH ROUND							
		1st D	December (evening)				
Tsalkalamanidze, N.	U.S.S.R.	defeated	Khojastehpour, M.	Iran	Fall	4 m.	


## FINAL PLACINGS

\* Won on protest upheld by Jury of Appeal.

1 N. TSALKALAMANIDZE	U.S.S.R.
2. M. KHOJASTEHPOUR	Iran
3. H. AKBAS	Turkey
4. T. Asai	Japan
5. A. Zoete	France \ Equal
R. Delgado	<i>U.S.A.</i> ∫ fifth



Silver Medallist, Khojastehpour, defeats Chinazzo.



Tsalkalamanidze receives first aid during his bout with Akbas.

## **BANTAMWEIGHT**

(Up to 57 kg. : 125½ lb.)

	Previous (	Olympic W	inners		
1904 G. Mehnert	U.S.A.	1932	R. Pearce	U.S.A.	
1908 G. Mehnert	U.S.A.	1936	O. Zombori	Hungary	
1924 K. Pihlajamäki	Finland	1948	N. Akar	Turkey	
1928 K. Mäkinen	Finland	1952	S. Ishii	Japan	
There were 18 entries from 18 nations; 14 participants from 14 nations.					

### FIRST ROUND

28th November (morning)

Dagistanli, M.	Turkey	defeated	Iizuka, M.	Japan	Points	3—0
Jaskari, T.	Finland	,,	Allen, L.	U.S.A.	Points	3—0
Diaz, A. A.	Argentine	,,	Vercauteren, O.	Belgium	Points	3—0
Kämmerer, F.	Germany	,,	Pandey, T.	India	Points	3—0
Yaghoubi, M. M.	Iran	,,	Chakhov, M.	U.S.S.R.	Points	3—0
Zahur, D.	Pakistan	,,	Jameson, G.	Australia	Points	3—0
Lee, S. K.	Korea	,,	Ramel, E.	Philippines	Fall	3 m. 50 sec.
Zahur, D.	Pakistan	,,	Jameson, G.	Australia	Points	3—0

### SECOND ROUND


### 29th November (morning)

Iizuka, M.	Japan	defeated	Jaskari, T.	Finland	Points	3—0
Dagistanli, M.	Turkey	,,	Allen, L.	U.S.A.	Fall	5 m. 30 sec.
Kämmerer, F.	Germany	,,	Diaz, A. A.	Argentine	Points	3—0
Pandey, T.	India	,,	Vercauteren, O.	Belgium	Points	3—0
Yaghoubi, M. M.	Iran	,,	Jameson, G.	Australia	Fall	6 m. 30 sec.
Chakhov, M.	U.S.S.R.	,,	Ramel, E.	Philippines	Fall	3 m. 30 sec.
Lee, S. K.	Korea	,,	Zahur, D.	Pakistan	Points	2—1

### THIRD ROUND

### 30th November (morning)

Iizuka, M.	Japan	defeated	Diaz, A. A.	Argentine	Fall	5 m.
Dagistanli, M.	Turkey	,,	Kämmerer,F.	Germany	Points	3—0
Yaghoubi, M. M.	Iran	,,	Pandey, T.	India	Fall	2 m. 36 sec.
Chakhov, M.	U.S.S.R.	,,	Zahur, D.	Pakistan	Fall	6 min.
Lee S K	Korea	Rve				





Congratulations after Bantamweight Victory Ceremony.

#### **FOURTH** ROUND

		1st Dec	cember (morning)				
Iizuka, M. Dagistanli, M. Chakhov, M.	Japan Turkey U.S.S.R.		Lee, S. K. Yaghoubi, M. M.	Korea Iran	Points Points	3—0 2—1	
	FIFTH ROUND						
	1st December (evening)						
Dagistanli, M. Yaghoubi, M. M.	Turkey Iran		Chakhov, <b>M.</b> Lee,S.K.	U.S.S.R. Korea	Points Points	3—0 3—0	

## FINAL PLACINGS

1. M. DAGISTANLI	Turkey
2. M. M. YAGHOUBI	Iran
3. M. CHATKOV	U.S.S.R.
4. S. K. Lee	Korea
5. M. Iizuka	Japan
6. F. Kämmerer	Germany

## **FEATHERWEIGHT**

(Up to 62 kg. : 136½ lb.)

## Previous Olympic Winners

1904	J. Niflot	U.S.A.
1908	G. Dole	U.S.A.
1920	C. Ackerley	U.S.A.
1924	R. Reed	U.S.A.
1928	A. R. Morrison	U.S.A.
1932	H. Pihlajamäki	Finland
1936	K. Pihlajamäki	Finland
1948	G. Bilge	Turkey
1952	B. Sit	Turkey

There were 15 entries from 15 nations; 13 participants from 13 nations.


### FIRST ROUND

		-	THE ROUND			
		28th 1	November (morning)			
Sasahara, S. Sit, B. Roderick, M. W. Givehtchi, N. Penttilä, E. A.  Mewis, J. Salimoulline, L.	Japan Turkey U.S.A. Iran Finland Belgium U.S.S.R.	defeated " " " " Bye	Nazir, M. Elliott, R. J. Galántai, B. Geldenhuys, A. Hall, H. Sarup, R.	Pakistan Australia Hungary South Africa Gt. Britain and N. Ireland India	Points Fall Points Points Fall Points	3—0 9 m. 3—0 3—0 11 m. 3—0
		SEC	OND ROUND			
			November (morning)			
Sasahara, S. Sit, B. Roderick, M. W. Geldenhuys, A. Givehtchi, N.	Japan Turkey U.S.A. South Africa Iran		Nazir, M. Elliott, R. J. Galántai,B. Hall, H.	U.S.S.R. Pakistan Australia Hungary Gt. Britain and N. Ireland	Points Points Fall Points Fall	2—1 2—1 2 m. 3—0 5 m.
Mewis, J. Sarup, R.	Belgium India	Bye "	Penttilä, E. A.	Finland	Points	3—0
			IRD ROUND			
A 11 111 T			November (morning)			
Salimoulline, L. Sasahara, S. Roderick, M. W. Penttilä, E. A. Mewis, J.	U.S.S.R. Japan U.S.A. Finland Belgium	defeated " Bye	Sarup, R. Sit, B. Geldenhuys, A. Givehtchi, N.	India Turkey South Africa Iran	Points Points Points Points	3—0 3—0 3—0 2—1
		FOU	RTH ROUND			
		1st D	ecember (morning)			
Mewis, J. Sasahara, S. Sit, B. Penttilä, E. A.	Belgium Japan Turkey Finland	defeated " Bye	Salimoulline, L. Roderick, M. W. Givehtchi, N.	U.S.S.R. U.S.A. Iran	Points Points Points	3—0 3—0 3—0
		FIF	TH ROUND			
		1st D	ecember (evening)			
Sasahara, S. Mewis, J.	Japan Belgium	defeated Bye	Penttilä, E. A.	Finland	Forfeit	

### SIXTH ROUND

### 1st December (evening)

Sasahara S. Japan defeated Mewis, J. Belgium Points



Dr. Sh. Takaishi, I.O.C. member in Japan, presents the Gold Medal to Sasahara.

## FINAL PLACINGS

1. S. SASAHARA	Japan	
2. J. MEWIS	Belgium	
3. E. A. PENTTILA	Finland	
4. B. Sit	Turkey \	Equal
M. W. Roderick	U.S.A.	fourth
<ol><li>N. Givehtchi</li></ol>	Iran )	Equal
L. Salimoulline	U.S.S.R.	sixth



The three Medallists, Kasahara, Habibi, and Bestaev,

## LIGHTWEIGHT

(Up to 67 kg. : 147½ lb.)

## Previous Olympic Winners

1904	J. Bradshaw	U.S.A.
1908	G. de Relwyskow	Great Britain
	K. Anttila	Finland
1924	R. Vis	U.S.A.
1928	O. Käpp	Esthonia
1932	C. Pacome	France
1936	K. Kárpáti	Hungary
1948	C. Atik	Turkey
1952	O. Anderberg	Sweden

There were 21 entries from 21 nations ; 19 participants from 19 nations.

## FIRST ROUND

### 28th November (evening)

			, ,,,			
Ashraf, M.	Pakistan	defeated	Oh, T. K.	Korea	Fall	1 m. 52 sec.
Tovar González, M.	Mexico	,,	Tanaquin, M.	Philippines	Fall	5 m. 30 sec.
Evans, J. T.	U.S.A.	,,	Taylor, J.	Gt. Britain and	Fall	
			•	N. Ireland		
Kasahara, S.	Japan	,,	Schumacher, D.	Australia	Fall	3 m. 30 sec.
Tóth, G.	Hungary	,,	Rolon, J. A.	Argentine	Fall	12 m. 15 sec.
Habibi, E.	Iran	,,	Anderberg, O.	Sweden	Fall	4 m. 35 sec.
Bielle, R.	France	,,	Hakkarainen, V. V.	Finland	Points	2—1
Nizzola, G.	Italy	,,	Pandey, L. K.	India	Fall	9 m. 30 sec.
Güngör, R.	Turkey	,,	Zaitchev, G. D.	Bulgaria	Points	3—0
Bestaev A.	U.S.Š.R.	Bve		S		

### SECOND ROUND

### 29th November (evening)

			` 8'						
Bestaev, A. Tovar González, M. Taylor, J.	U.S.S.R. Mexico Gt. Britain and	defeated "	Oh, T. K. Ashraf, M. Tanaquin, M.	Korea Pakistan Philippines	Fall Points Points	3 m. 5 sec. 2—1 3—0			
Evans, J. T. Rolon, J. A. Habibi, E. Anderberg, O. Nizzola, G. Güngör, R. Zaitchev, G. D.	N. Ireland U.S.A. Argentine Iran Sweden Italy Turkey Bulgaria	" " " Bye	Kasahara, S. Schumacher, D. Tóth, G. Hakkarainen, V. V. Bielle, R. Pandey, L. K.	Japan Australia Hungary Finland France India	Points Points Points Points Points Points	3—0 3—0 3—0 2—1 2—1 3—0			
THIRD ROUND									
		30th 1	November (evening)						
Bestaev, A. Ashraf, M.	U.S.S.R. Pakistan	defeated	Zaitchev, G. D. Taylor J.	Bulgaria Gt. Britain and N. Ireland	Fall Points	5 m. 50 sec. 3—0			
Evans, J. T. Kasahara, S. Tóth, G.	U.S.A. Japan Hungary	" "	Tovar González, M. Rolon, J. A. Anderberg, O.	Mexico Argentine Sweden	Points Fall Forfeit	3—0 13 m. 57 sec.			
Habibi, E. Nizzola, G.	Iran Italy	"	Bielle, R. Güngör, R.	France Turkey	Points Points	3—0 2—1			
		FOU	URTH ROUND						
		1st D	December (morning)						
Bestaev, A. Kasahara, S. Tóth, G. Habibi, E.	U.S.S.R. Japan Hungary Iran	defeated " " "	Ashraf, M. Tovar González, M. Evans, J. T. Nizzola, G.	Pakistan Mexico U.S.A. Italy	Fall Fall Points Points	1 m. 21 sec. 7 m. 55 sec. 3—0 3—0			
		FII	FTH ROUND						
		1st I	December (evening)						
*Tóth, G. Habibi, E.	Hungary Iran	defeated	Bestaev, A. Kasahara, S.	U.S.S.R. Japan	Points Points	2—1 3—0			
SIXTH ROUND 1st December (evening)									

<sup>\*</sup> Won on protest upheld by Jury of Appeal.

U.S.S.R.

Fall

2 m.

defeated Bestaev, A.

Iran

Habibi, E.

## FINAL PLACINGS

1. E. HABIBI	Iran
2. S. KASAHARA	Japan
3. A. BESTAEV	Û.S.S.R.
4. G.Tóth	Hungary_
J. T. Evans	U.S.A. Equal
5. G. Nizzola	<i>Italy</i> fifth

## WELTERWEIGHT

(Up to 73 kg. :  $160\frac{1}{2}$  lb.)

### **Previous Olympic Winners**

1904	O. Roehm	U.S.A.
1920	E. Leino	Finland
1924	E. Gehri	Switzerland
1928	A. Haavisto	Finland
1932	F. van Bebber	U.S.A.
1936	F. W. Lewis	U.S.A.
1948	Y. Dogu	Turkey
1952	W. Smith	U.S.A.

There were 15 entries from 15 nations; 15 participants from 15 nations.

### FIRST ROUND

### 28th November (evening)

Petkov, M. G. Sorouri, N. Ikeda, M. Zengin, I. Berlin, P. G. Balavadze, V. Tischendorf, A. de Villiers, C. W.	Bulgaria Iran Japan Turkey Sweden U.S.S.R. Germany South Africa	defeated " " " " " " Bye	Ochman, B. Singh, D. Fischer, W. Wandaller, E. Granger, N. Rantanen, T. V. Latif, M.	Canada India U.S.A. Austria Australia Finland Pakistan	Fall Points Fall Points Points Points Points	9 m. 45 sec. 9 m. 29 sec. 3—0 6 m. 30 sec. 3—0 3—0 3—0			
SECOND ROUND									
		29th	November (evening)						
de Villiers, C. W. Fischer, W. Ikeda, M. Zengin, I. Berlin, P. G. Balavadze, V. Latif, M.	South Africa U.S.A. Japan Turkey Sweden U.S.S.R. Pakistan	defeated " " " " " Bye	Petkov, M. G. Sorouri, N. Singh, D. Granger, N. Wandaller, E. Tischendorf, A.	Bulgaria Iran India Australia Austria Germany	Points Points Fall Fall Fall Fall	3—0 3—0 9 m. 50 sec. 4 m. 8 m. 46 sec. 2 m. 50 sec.			
			IRD ROUND						
		<b>30th</b> 1	November (evening)						
de Villiers, C. W. Sorouri, N. Zengin, I. Ikeda, M. Berlin, P. G.	South Africa Iran Turkey Japan Sweden	defeated " " " "	Latif, M. Petkov, M. G. Fischer, W. Balavadze, N. Tischendorf, A.	Pakistan Bulgaria U.S.A. U.S.S.R. Germany	Points Points Points Points Points	3—0 3—0 3—0 3—0 3—0			
		FOU	RTH ROUND						
	1st December (morning)								
Sorouri, N. Ikeda, M. Balavadze, V.	Iran Japan U.S.S.R.	defeated "	de Villiers, C. W. Zengin, I. Berlin, P. G.	South Africa Turkey Sweden	Points Points Fall	3—0 3—0 11 m. 45 sec.			
	FIFTH ROUND  1st December (evening)								

## FINAL PLACINGS

defeated Balavadze, V.

U.S.S.R.


Fall

8 m. 3 sec.

1. M. IKEDA	Japan
2. I. ZENGIN	Turkey
3. V. BALAVADZE	U.S.Š.R.
N. Sorouri	Iran Equal
4. P. G. Berlin	Sweden Equal fourth
C. W. de Villiers	South Africa


Zengin, I.

Turkey



Zengin and Balavadze (standing) in their final. round match to decide second and third placings.

First-round match between Ikeda (below) and Fischer.



## MIDDLEWEIGHT

(Up to 79 kg. : 174 lb.)

### Previous Olympic Winners

1904	Ch. Erikson	U.S.A.
1908	S. V. Bacon	Great Britain
1920	E. Leino	Finland
1924	F. Haggman	Switzerland
1928	E. Kyburz	Switzerland
1932	I. Johansson	Sweden
1936	E. Poilvé	France
1948	G. Brand	U.S.A.
1952	D. Cimakuridze	U.S.S.R.

There were 15 entries from 15 nations; 15 participants from 15 nations.

## FIRST ROUND 28th November (evening)


Singh, B. India "Davies, W. M. Australia Points 3—0 Lindblad, B. O. Sweden "van Zyl, H. J. P. South Africa. Points 3—0	<ul><li>15 sec.</li><li>50 sec.</li></ul>								
Singh, B. India "Davies, W. M. Australia Points 3—0 Lindblad, B. O. Sweden "van Zyl, H. J. P. South Africa. Points 3—0 Sterr, J. Germany "Arcales, N. Philippines Fall 9 m. *Nikolov, N. S. Bulgaria "Skhirtladze, G. U.S.S.R. Points 3—0 Zandi, A. Iran "Katsuramoto, K. Japan Points 3—0	50 sec.								
,									
SECOND ROUND									
29th November (evening)									
Atli, I. Turkey defeated Faiz, M. Pakistan Fall 5 m Hodge, D. A. U.S.A. "Punkari, V. M. Finland Points 3—0 Davies, W. M. Australia "Farquhar, G. H. Gt. Britain and N. Ireland N. Ireland									
van Zyl, H. J. P. South Africa "Singh, B. India Points 3—0 Sterr, J. Germany "Lindblad, B. O. Sweden Fall 7 m.	15 sec.								
THIRD ROUND									
30th November (evening)									
Lindblad, B. O. Sweden "Singh, B. India Fall 3 m Skhirtladze, G. U.S.S.R. "van Zyl, H. J. P. South Africa Fall 4 m.	45 sec. 55 sec. 10 sec. 23 sec.								
FOURTH ROUND									
1st December (morning)									
Nikolov, N. S. Bulgaria "Lindblad, B. O. Sweden Fall 14 m	. 15 sec. . 50 sec. . 40 sec.								
FIFTH ROUND									
1st December (evening)									
Skhirtladze, G. U.S.S.R. defeated Atli, I. Turkey Points 2—1 Nikolov, N. S. Bulgaria "Hodge, D. A. U.S.A. Fall 11 m									
SIXTH ROUND									
1st December (evening)									
Hodge, D. A. U.S.A. defeated Skhirtladze, G. U.S.S.R. Fall 11 m									

Nikolov prepares to throw Hodge during their final match.


#### FINAL **PLACINGS**


N. S. NIKOLOV
D. A. HODGE
G. SKHIRTLADZE
I. Atli
J. Sterr
K. Katsuramoto

Bulgaria
U.S.A.
U.S.S.R.
Turkey
Germany
Japan
Fifth



Third and fourth place-getters, Skhirtladze (rear) and Atli.





Takhti (left) defeats Ohira by a fall in three minutes.

## LIGHT HEAVYWEIGHT

(Up to 87 kg. : 191 lb.)

### Previous Olympic Winners

1920	A. Larsson	Sweden
1924	J. Spellman	U.S.A.
1928	T. Sjöstedt	Sweden
1932	P. Mehringer	U.S.A.
1936	K. Fridell	Sweden
1948	H. Wittenberg	U.S.A.
1952	B. W. Palm	Sweden

There were 15 entries from 15 nations; 12 participants from 12 nations.

### FIRST ROUND

### 28th November (evening)

Coote, K. M. Takhti, GR. Blair, P. S. Atan, A. Koulaev, B. Martina, G. A.	Australia Iran U.S.A. Turkey U.S.S.R. Ireland	defeated " " " " "	Steckle, R. J. Theron, J. L. Lahti, V. O. I. Ohira, M. Palm, B. W. Defteraios, S.	Canada South Africa Finland Japan Sweden Greece	Points Fall Fall Fall Points Fall	3—0 7 m. 12 m. 37 sec. 6 m. 15 sec. 3—0 3 m.		
CECOND BOUND								

### SECOND ROUND

### 29th November (evening)

Theron, J. L.	South Africa	defeated	Coote, K. M.	Australia	Points	3—0
Takhti, GR.	Iran	,,	Steckle, R. J.	Canada	Fall	4 m. 46 sec.
Ohira, M.	Japan	,,	Lahti, V. O. I.	Finland	Points	2—1
Palm, B. W.	Sweden	,,	Blair, P. S.	U.S.A.	Points	3—0
Koulaev, B.	U.S.S.R.	,,	Atan, A.	Turkey	Points	2—1
Martina, G. A	Ireland	Bye	•	•		

### THIRD ROUND

### 30th November (evening)

Coote, K. M.	Australia	defeated	Martina, G. A.	Ireland	Fall	11 m.
Blair, P. S.	U.S.A.	,,	Theron, J. L.	South Africa	Fall	5 m.
Takhti, GR.	Iran	,,	Ohira, M.	Japan	Fall	3 m.
Atan, A.	Turkey	,,	Palm, B. W.	Sweden	Points	2—1
Koulaev, B.	U.S.S.R.	Bve				

### FOURTH ROUND

### 1st December (morning)

Koulaev, B. Takhti, GR. Blair, P. S.	U.S.S.R. Iran U.S.A.	defeated "	Martina, G. A. Coote, K. M. Atan, A.	Ireland Australia Turkey	Fall Fall Points	7 m. 55 sec. 3 m. 20 sec. 3—0		
FIFTH ROUND								

1st December (evening)

Takhti, G.-R. Iran defeated Koulaev, B. U.S.S.R. Points 3—0 Blair, P. S. U.S.A. Bye

SIXTH ROUND 1st December (evening)

Koulaev, B. U.S.S.R. defeated Blair, P. S. U.S.A. Points 3-0

## SEVENTH ROUND 1st December (evening)


Takhti, G.-R. Iran defeated
Blair, P. S. U.S.A.

Points 3—0

# FINAL PLACINGS

1. G.-R. TAKHTI
2. B. KOULAEV
3. P. S. BLAIR
4. G. A. Martina
5. K. M. Coote
A. Atari
Equal fifth

Iran
U.S.S.R.
Ireland
Australia
Turkey



Blair (white shirt) in a tackle with Koulaev.

## HEAVYWEIGHT

(Over 87 kg. : 191 lb.)

## Previous Olympic Winners

1004	D II	U.S.A.
	B. Hansen	
1908	G. O'Kelly	Great Britain
1920	G. Roth	Switzerland
1924	H. Steele	U.S.A.
1928	J. Richthoff	Sweden
1932	J. Richthoff	Sweden
1936	K. Palusalu	Esthonia
1948	G. Bobis	Hungary
1952	<ol> <li>A. Mekokishvili</li> </ol>	U.S.S.Ř.

There were 12 entries from 12 nations; 11 participants from 11 nations.



Heavyweight victors shake hands on the Victory Stand.

### FIRST ROUND

### 28th November (evening)

Alichev, U. M. Vykhristiouk, I. Richmond, K.	Bulgaria U.S.S.R. Gt. Britain and N. Ireland	defeated "	Nouri, H. Silva, J. W. Ram, L.	Iran New Zealand India	Points Points Points	3—0 3—0 3—0
Kaplan, H. Mitchell, R. Kangasniemi, T. I.	Turkey Australia Finland	 Bye	Kerslake, W. R. Nakao, S.	U.S.A. Japan	Points Points	2—1 2—1

### SECOND ROUND

### 29th November (evening)

Alichev, U. M. Nouri, H.	Bulgaria Iran	defeated	Kangasniemi, T. I. Silva, J. W.	Finland New Zealand	Fall Points	2 m. 45 sec. 3—0
Vykhristiouk, I.	U.S.S.R.	,,	Richmond, K.	Gt. Britain and	Points	3—0
				N. Ireland		
Kaplan, H.	Turkey	,,	Ram, L.	India	Fall	14 m. 45 sec.
Kerslake, W. R.	U.S.A.	,,	Mitchell, R.	Australia	Fall	3 m.
Nakao, Ś.	Japan	Bye				

### THIRD ROUND

### 30th November (evening)

Kangasniemi, T. I.	Finland	defeated	Nakao, S.	Japan	Fall	2 m.
Alichev, U. M.	Bulgaria	,,	Vykhristiouk, I.	Ú.S.S.R.	Points	3—0
Kaplan, H.	Turkey	,,	Nouri, H.	Iran	Fall	11 m. 30 sec.
Richmond, K.	Gt. Britain and N. Ireland	,,	Kerslake, W. R.	U.S.A.	Fall	3 m. 45 sec.
Mitchell, R.	Australia	Bye				

### FOURTH ROUND

### 1st December (morning)

Kangasniemi, T. I. Alichev, U. M.	Finland	defeated	Mitchell, R.	Australia	Fall	6 m. 40 sec.
Alichev, U. M.	Bulgaria	,,	Richmond, K.	Gt. Britain and	Points	3—0
		_		N. Ireland		
Kaplan, H.	Turkey	Bye				

### FIFTH ROUND

### 1st December (evening)

Kaplan, H.	Turkey	defeated Alichev, U. M.	Bulgaria	Points	3—0
Kangasniemi, T. I.	Finland	Bye	· ·		

### SIXTH ROUND

### 1st December (evening)

Kaplan, H.	Turkey	defeated	Kangasniemi, T. I.	Finland	Points	3—0
------------	--------	----------	--------------------	---------	--------	-----

## FINAL PLACINGS

1. H. KAPLAN
2. U. M. ALICHEV
3. T. I. KANGASNIEMI
4. R. Mitchell
6. I. Vykhristiouk

Turkey
Bulgaria
Finland
Gt. Britain and N. Ireland | Equal
Australia | fourth

43 673

## GRECO-ROMAN WRESTLING

### FLYWEIGHT

(Up to 52 kg. : 114½ lb.)

### Previous Olympic Winners

1948 Pietro Lombardi Italy 1952 B. Gurevitch U.S.S.R.

There were 13 entries from 13 nations; 11 participants from 11 nations.

### FIRST ROUND


### 3rd December (morning)

		ora December (m	orimig)				
Baranya, I. Mewis, M. Fabra, I. Wilson, J. R. *Soloviev, N. Johansson, K. B.	Hungary Belgium Italy U.S.A. U.S.S.R. Sweden	defeated Vukov, B.  "Hakansson, I Egribas, D. Zoete, A. Pirvulescu, E Bye	Turkey France	Points Fall Points Points Points	3—0 4 m. 45 sec. 2—1 3—0 2—1		
		SECOND RO	UND				
		4th December (m	orning)				
Vukov, B. Baranya, I. Egribas, D. Fabra, I. Soloviev, N. Pirvulescu, D.	Yugoslavia Hungary Turkey Italy U.S.S.R. Rumania	defeated Johansson, K " Mewis, M. " Hakansson, I " Wilson, J. R " Zoete, A. Bye	Belgium M. Australia	Points Points Fall Points Fall	3—0 3—0 1 m. 45 sec. 3—0 4 m. 45 sec.		
		THIRD ROU	J <b>ND</b>				
		5th December (m	orning)				
Pirvulescu, D. Vukov, B. Fabra, I. Egribas, D. Soloviev, N.	Rumania Yugoslavia Italy Turkey U.S.S.R	defeated Johansson, K " Mewis, M. " Baranya, I. " Wilson, J. R. Bye	. B. Sweden France Hungary	Points Points Points Fall	3—0 3—0 3—0 6 m.		
		FOURTH RO	UND				
		6th December (me	orning)				
Egribas, D. Fabra, I.	Turkey Italy	defeated Soloviev, N. " Pirvulescu, D	U.S.S.R. Rumania	Points Points	3—0 3—0		
	FIFTH ROUND						
		6th December (evo	3,				
Soloviev, N.	U.S.S.R.	defeated Fabra, I.	Italy	Fall	11 m.		

## FINAL PLACINGS


\*Won on protest upheld by Jury of Appeal.


1.	N. SOLOVIEV	U.S.S.R.
2.	I. FABRA	Italy
3.	D. EGRIBAS	Turkey
4.	D. Pirvulescu	Rumania
5.	I. Baranya	Hungary
6.	B. Vukov	Yugoslavia



The three place-getters. From left: Fabra, Soloviev, and Egribas.

Fabra (lower) and Bar any a in their third-round match.





From left—Vesterby, Vyroupaev, and Horvat.

### BANTAMWEIGHT

(Up to 57 kg. : 125½ lb.)

### Previous Olympic Winners

1924	E. Pütsepp	Esthonia
1928	K. Leucht	Germany
1932	J. Brendel	Germany
1936	M. Lörincz	Hungary
1948	K.Pettersén	Sweden
1952	<ol> <li>Hódos</li> </ol>	Hungary

There were 15 entries from 15 nations: 13 participants from 13 nations.

### FIRST ROUND

### 3rd December (morning)

Hódos, I.				Hung	gary
defeated	Nykänen,	R.	F.	Finland	
				Points	3-0

Diaz, A.			Argentine
defeated	Sweeney,	R. J.	Australia
		Fall	6 m. 5 sec.

\*Horvat, F. Rumania defeated Vyroupaev, K. U.S.S.R.

Yilmaz, Y. Turkey defeated Vercauteren, O. Belgium Points 3—

Stoykov, D. P. Bulgaria defeated Vesterby, E. Sweden Points 2—

\* Kämmerer, F. Germany defeated Brunner, F. Austria

Points 2—1

Points

\* Won on protest upheld by Jury of Appeal.

### SECOND ROUND

### 4th December (morning)

Hódos, I. Nykänen, R. F. Horvat, F. Vyroupaev, K. Stoykov, D. P. Vesterby E.	Hungary Finland Rumania U.S.S.R. Bulgaria Sweden	defeated " " " " "	Townley, K. H. Diaz, A. Sweeney, R. J. Yilmaz, Y. Vercauteren, O. Brunner, F.	U.S.A. Argentine Australia Turkey Belgium Austria	Points Points Points Points Points Points	3—0 2—1 3—0 3—0 3—0 3—0
Vesterby, E. Kämmerer, F.	Sweden Germany	Bye			Points	3—0

### THIRD ROUND

### 5th December (morning)


Kämmerer, F. Hódos, I. Horvat, F. Vyroupaev, K. Vesterby, E.	Germany Hungary Rumania U.S.S.R. Sweden	defeated Townley, K. H. " Diaz, A. " Nykänen, R. F. " Stoykov, D. P. " Yilmaz, Y.	U.S.A. Argentine Finland Bulgaria Turkey	Points Fall Points Fall Forfeit	3—0 3 m. 45 sec. 2—1 11 m. 30 sec.
		FOURTH ROUND			
		6th December (morning)			
Horvat, F. Vyroupaev, K. Vesterby, E.	Rumania U.S.S.R. Sweden	defeated Kämmerer, F. " Hódos, I. Bye	Germany Hungary	Points Points	3—0 3—0
		FIFTH ROUND 6th December (evening)			
Vesterby, E.	Sweden	defeated Horvat, F.	Rumania	Points	2—1
		SIXTH ROUND 6th December (evening)			
Vyroupaev, K.	U.S.S.R.	defeated Vesterby, E.	Sweden	Points	3—0

## FINAL PLACINGS

1. K. VYROUPAEV
2. E. VESTERBY
3. F. HORVAT
4. I. Hódos
5. F. Kämmerer
6. D. P. Stoykov

U.S.S.R.
Rweden
Rumania
Hungary
Germany
Bulgaria

Vesterby (right), defeats Horvat for the Silver Medal.



## FEATHERWEIGHT

(Up to 62 kg. : 136½ lb.)

### Previous Olympic Winners

1912	K. Koskelo	Finland
	O. Friman	Finland
	K. Anttila	Finland
1928	V. Väli	Esthonia
	G. Gozzi	Italy
	Y. Erkan	Turkey
	M. Oktav	Turkey
	J. Punkin	U.S.S.R.

There were 13 entries from 13 nations ; 10 participants from 10 nations.


### FIRST ROUND

### 3rd December (morning)

Popescu, I. Polyák, I. Hakansson, E. M. Sille, M. Mäkinen, R. L.	Rumania Hungary Sweden Turkey Finland	defeated " " " "	Rice, A. H. Trippa, U. Bielle, R. Dzneladze, R. Ickeringill, N. T.	U.S.A. Italy France U.S.S.R. Australia	Points Points Points Fall Fall	3—0 2—1 3—0 8 m. 2 sec. 4 m. 12 sec.
		SEC	COND ROUND			
		4th I	December (morning)			
Trippa, U. Polyák, I. Dzneladze, R. Mäkinen, R. L. Sille, M.	Italy Hungary U.S.S.R. Finland Turkey	defeated " " " "	Popescu, I. Rice, A. H. Hakansson, E. M. Bielle, R. Ickeringill, N. T.	Rumania U.S.A. Sweden France Australia	Points Points Fall Points Fall	3—0 3—0 5 m. 2—1 5 m. 47 sec.
		TH	IIRD ROUND			
		5th I	December (morning)			
Polyák, I. Dzneladze, R. Hakansson, E. M. Mäkinen, R. L.	Hungary U.S.S.R. Sweden Finland	defeated " Bye	Popescu, T. Trippa, U. Sille, M.	Rumania Italy Turkey	Points Fall Points	3—0 10 m. 6 sec. 3—0
		FO	URTH ROUND			
		5th I	December (morning)			
Dzneladze, R. Polyák, I.	U.S.S.R. Hungary	defeated	Mäkinen, R. L. Sille, M.	Finland Turkey	Points Fall	2—1 4 m. 38 sec.
		FI	FTH ROUND			
		6th 1	December (evening)			
Mäkinen, R. L. Dzneladze, R.	Finland U.S.S.R.	defeated Bye	Polyák, I.	Hungary	Points	2—1
		SE	XTH ROUND			
		6th 1	December (evening)			
Polyák, I.	Hungary	defeated	Dzneladze, R.	U.S.S.R.	Points	2—1

## FINAL PLACINGS

1.	R.	L. MAKINEN	Finland
2.	I.	POLYAK	Hungary
3.	R.	DZNELADZE	U.S.S.R.
4.	Μ.	Sille	Turkey
5.	E.	M. Hakansson	Sweden
6.	U.	Trippa	Italy



Mäkinen, (left), winner of the featherweight division, was defeated by Dzneladze during their fourth-round bout.



From left—Dogan, Lehtonen, and Tóth.

## LIGHTWEIGHT

(Up to 67 kg. : 147½ lb.)

### Previous Olympic Winners

1908	E. Porro	Italy	1928	L. Keresztes	Hungary
1912	E. Ware	Finland	1932	E. Malmberg	Sweden
1920	E. Ware	Finland	1936	L. Koskela	Finland
1924	O. Friman	Finland	1948	K. G. Freij	Sweden
		1952 C. Safin		U.S.S.R.	

There were 14 entries from 14 nations: 10 participants from 10 nations.

### FIRST ROUND

### 3rd December (evening)

Stoyanov, D. Y. defeated Anderberg, O. H.			garia eden
Lehtonen, K. E. defeated Evans, J. T.		Fin	3—0 land S.A.
defeated Divals, of 11	Fall		10 sec.
Brötzner, B. defeated Rossine, V.		U.S	stria S.S.R.
		Points	3—0
Dogan, R. defeated Rolon, J. A.		Tur Arg Points	entine
Tóth, G. defeated Gheorghe, D.		Hur	ngary nania
	Fall	11 m.:	55 sec.

### **SECOND ROUND**

### 4th December (evening)

Lehtonen, K. E. defeated Anderberg, O. H.	Finland Sweden
	Forfeit
Stoyanov, D. Y. defeated Evans, J. T.	Bulgaria U.S.A.
	Points 3—0
Brötzner, B. defeated Dogan, R.	Austria Turkey
	Points 2—1
Tóth, G. defeated Rossine, V.	Hungary U.S.S.R.
	Points 2—1
Gheorghe, D. defeated Rolon, J. A.	Rumania Argentine

Points

### THIRD ROUND

### 5th December (morning)

Lehtonen, K. E.	Finland	defeated	Stoyanov, D. Y.	Bulgaria	Points	3-0
Tóth, G.	Hungary	,,	Brötzner, B.	Austria	Points	3-0
Dogan, R.	Turkey	,,	Gheorghe, D.	Rumania	Points	3—0

### FOURTH ROUND

6th December (morning)

Stoyanov, D. Y. Bulgaria defeated Brötzner, B. Austria Points 3-0

FIFTH ROUND

6th December (morning)

Dogan, R. Turkey defeated Stoyanov, D. Y. Bulgaria Points 2-1

SIXTH ROUND

6th December (evening)

Lehtonen, K. E. Finland defeated Dogan, R. Turkey Points 2—1 Toth, G. Bye

**SEVENTH ROUND** 

6th December (evening)

Dogan, R. Turkey defeated Tóth, G. Hungary Fall 7 m. 15 sec. Lehtonen, K. E. Finland Bye

**EIGHTH ROUND** 

6th December (evening)


Lehtonen, K. E. Finland defeated Toth, G. Hungary Fall 8 m. 6 sec.


### FINAL PLACINGS

1. K. E. LEHTONEN
2. R. DOGAN
3. G. TOTH
4. B. Brötzner
5. D. Y. Stoyanov
6. D. Gheorghe

Finland
Turkey
Hungary
Hungary
Bulgaria
Rumania


Dogan (underneath), defeating Stoyanov during the fifth round.





Bayrak receives his Gold Medal from Mr. Avery Brundage.

First and third place-getters, Bayrak (top), and Berlin, meet in the fourth round.



# WELTERWEIGHT

(Up to 73 kg. : 160½ lb.)

# Previous Olympic Winners

1932	I. Johansson	Sweden
1936	R. Svedberg	Sweden
1948	E. G. Andersson	Sweden
1952	M. Szilvási	Hungary

There were 13 entries from 13 nations; 11 participants from 11 nations.

# FIRST ROUND

# 3rd December (evening)

		Stu December (evening)			
Bayrak, M. Petkov, M. G. Schäfer, S. Maneev, V. Berlin, P. G. Holt, J. J.	Turkey Bulgaria Germany U.S.S.R. Sweden U.S.A.	defeated Szilvási, M.  "Vargset, G. "Murphy, F. "Rantanen, T. V. "Wandaller, E.  Bye	Hungary Norway Australia Finland Austria	Points Points Fall Points Fall	2—1 3—0 5 m. 3—0 1 m.
		SECOND ROUND			
		4th December (evening)			
Szilvási, M. Bayrak, M. Rantanen, T. V. Berlin, P. G. Maneev, V. Vargset, O.	Hungary Turkey Finland Sweden U.S.S.R. Norway	defeated Holt, J. J.  "Petkov, M. G. "Schäfer, S. "Murphy, F. "Wandaller, E. Withdrew	U.S.A. Bulgaria Germany Australia Austria	Points Forfeit Points Fall Fall	3—0 8 m. 15 sec. 3—0 4 m. 8 m. 20 sec.
		THIRD ROUND			
		5th December (evening)			
Bayrak, M. Rantanen, T. V. Maneev, V. Berlin, P. G. Petkov, M. G.	Turkey Finland U.S.S.R. Sweden Bulgaria	defeated Holt, J. J. "Szilvási, M. "Schäfer, S. Bye Withdrew	U.S.A. Hungary Germany	Points Points Points	3—0 3—0 2—1
		FOURTH ROUND			
		6th December (morning)			
Bayrak, M. Maneev, V.	Turkey U.S.S.R.	defeated Berlin, P. G. Bye	Sweden	Points	3—0
		FIFTH ROUND 6th December (evening)			
Berlin, P. G. Bayrak, M.	Sweden Turkey	defeated Maneev, V. Bye	U.S.S.R.	Points	3—0
		SIXTH ROUND 6th December (evening)			
Bayrak, M.	Turkey	defeated Maneev, V.	U.S.S.R.	Points	3—0

# FINAL PLACINGS

\* Petkov retired injured.

1. M. BAYRAK	Turkey
2. V. MANEEV	U.S.S.R.
3. P. G. BERLIN	Sweden
4. T. V. Rantanen	Finland
<ol> <li>S. Schäfer</li> </ol>	Germany \ Equal
J. J. Holt	U.S.A. ∫ fifth

# MIDDLEWEIGHT

(Up to 79 kg.: 174 lb.)

# Previous Olympic Winners

1908	F. Martinsson	Sweden
1912	C. Johansson	Sweden
1920	C. Westergren	Sweden
1924	E. Vesterlund	Finland
1928	V. Kokkinen	Finland
1932	V. Kokkinen	Finland
1936	<ol> <li>Johansson</li> </ol>	Sweden
1948	<ul> <li>A. Grönberg</li> </ul>	Sweden
1952	<ul> <li>A. Grönberg</li> </ul>	Sweden

There were 11 entries from 11 nations; 10 participants from 10 nations.

# FIRST ROUND


## 3rd December (evening)

		ora 1	December (evening)			
Punkari, V. M. Kartosia, G. Gurics, G. Sterr, J. Dobrev, D. D.	Finland U.S.S.R. Hungary Germany Bulgaria	defeated " " " "	Paterson, W. Jansson, KA. R. Peckham, J. Atli, I. Simic, B.	Australia Sweden U.S.A. Turkey Yugoslavia	Fall Points Points Fall Fall	2 m. 58 sec. 3—0 2—1 8 m. 15 sec. 9 m. 42 sec.
		SEC	OND ROUND			
		4th I	December (evening)			
Jansson, KA. R. Kartosia, G. Peckham, J. Gurics, G. Dobrev, D. D. Simic, B.	Sweden U.S.S.R. U.S.A. Hungary Bulgaria Yugoslavia	defeated " " " Bye Withdrey	Paterson, W. Sterr, J. Atli, I.	Finland Australia Germany Turkey	Fall Fall Points Points	11 sec. 3 m. 2—1 3—0
		TH	IRD ROUND			
			December (evening)			
*Dobrev, D. D. *Jansson, KA. R. Kartosia, G. Sterr, J.	Bulgaria Sweden U.S.S.R. Germany		Punkari, V. M. Peckham, J. Gurics, G.	Finland U.S.A. Hungary	Points Points Points	2—1 2—1 3—0
		FOU	RTH ROUND			
		6th D	ecember (evening)			
Jansson, KA. R. Kartosia, G.	Sweden U.S.S.R.	defeated "	Sterr, J. Dobrev, D. D.	Germany Bulgaria	Points Points	3—0 2—1
		FII	FTH ROUND			
		6th I	December (evening)			
Dobrev, D. D.	Bulgaria	defeated	Jansson, KA. R.	Sweden	Points	3—0

# FINAL PLACINGS

\* Won on protest upheld by Jury of Appeal.

1. G. KARTOSIA	U.S.S.R.
2. D. D. DOBREV	Bulgaria
3. KA. R. JANSSON	Sweden
4. J. Sterr	Germany
5. G. Gurics	Hungary
6. V. M. Punkari	Finland



Jansson, winner of the Bronze Medal, defeating Sterr (above) in their fourth-round match.

# LIGHT HEAVYWEIGHT

(Up to 87 kg. : 191 lb.)

# Previous Olympic Winners

1908	W.Weckman	Finland
1912	A. Ahlgren	Sweden
1912	I. Böhling	Finland
1920	C. Johansson	Sweden
1924	C. Westergren	Sweden
1928	I. Mustafa	Egypt
1932	R. Svensson	Sweden
1936	<ul> <li>A. Cadier</li> </ul>	Sweden
1948	K. Nilsson	Sweden
1952	K. Gröndahl	Finland

There were 12 entries from 12 nations; 10 participants from 10 nations.

# FIRST ROUND

# 3rd December (evening)

		ora Beccinsor (croming)					
Atan, A. Nikolaev, V. Thomas, D. O. Nilsson, KE. Steckle, R. J.	Turkey U.S.S.R. U.S.A. Sweden Canada	defeated Kovács, G.  "Sirakov, P. A. "Wiesberger, E. "Lahti, V. O. "Mucha, V. V.	Hungary Bulgaria Austria Finland Australia	Points Points Fall Points Points	2—1 3—0 7 m. 15 sec. 3—0 2—1		
		SECOND ROUND					
		4th December (evening)					
*Sirakov, P. A. Nikolaev, V. Lahti, V. O. Wiesberger, E. Nilsson,KE.	Bulgaria U.S.S.R. Finland Austria Sweden	defeated Atan, A.  "Kovács, G. "Thomas, D. O. "Mucha, V. V. "Steckle, R. J.	Turkey Hungary U.S.A. Australia Canada	Points Points Fall Fall Fall	2—1 3—0 2 m. 45 sec. 4 m. 5 sec. 4 m. 48 sec.		
		THIRD ROUND					
		5th December (evening)					
Sirakov, P. A. Nikolaev, V. Nilsson, KE. Steckle, R. J. Atan, A.	Bulgaria U.S.S.R. Sweden Canada Turkey	defeated Thomas, D. O. " Lahti, V. O. " Wiesberger, E. Bye Withdrew (injured)	U.S.A. Finland Austria	Fall Points Points	7 m. 20 sec. 3—0 3—0		
FOURTH ROUND 6th December (evening)							
Sirakov, P. A. Nikolaev, V.	Bulgaria U.S.S.R.	defeated Steckle, R. J. " Nilsson, KE.	Canada Sweden	Fall Points	11 m. 53 sec. 3—0		
FIFTH ROUND 6th December (evening)							

<sup>\*</sup> Won on protest upheld by Jury of Appeal.

Sweden

Points

3-0


defeated Nilsson, K.-E.

# FINAL PLACINGS

1. V. NIKOLAEV	U.S.S.R.
2. P. A. SIRAKOV	Bulgaria
3. KE. NILSSON	Sweden
4. R. J. Steckle	Canada
5. D. O. Thomas	U.S.A.
6. E. Wiesberger	Austria


Sirakov, P. A.


Bulgaria



A second-round match between Atari and Sirakov (lower). Won by Sirakov on protest.

Bronze Medallist, Nilsson (left), defeating Lahti in their first-round match.





Antonsson hits the floor sending the judge's table flying whilst Dietrich just saves himself.

# HEAVYWEIGHT

(Over 87 kg.: 191 lb.)

# Previous Olympic Winners

1896	K. Schumann	Germany
1908	R. Weiss	Hungary
1912	Y. Saarela	Finland
1920	<ul> <li>A. Lindfors</li> </ul>	Finland
1924	H. Deglane	France
1928	R. Svensson	Sweden
1932	C. Westergren	Sweden
1936	K. Palusalu	Esthonia
1948	<ul> <li>A. Kirecci</li> </ul>	Turkey
1952	I. Kotkas	USSR

There were 11 entries from 11 nations; 10 participants from 10 nations.

# FIRST ROUND

# 3rd December (evening)

Kaplan, H.	Turkey	defeated	Bulgarelli, A.	Italy	Points	3—0
Georgoulis A.	Greece	,,	Zammit, J.	Australia	Points	3—0
Alichev, U. M.	Bulgaria	,,	Kangasniemi, T. I.	Finland	Points	3—0
Antonsson, H. B.	Sweden	,,	Lewis, D. F.	U.S.A.	Fall	10 m.
*Parfenov. A.	U.S.S.R.	,,	Dietrich, W.	Germany	Points	2—1

## SECOND ROUND

# 4th December (evening)


Bulgarelli, A. Kaplan, H. Kangasniemi, T. I. Dietrich, W. Antonsson, H. B.	Italy Turkey Finland Germany Sweden	defeated " " " "	Zammit, J. Georgoulis, A. Lewis, D. F. Alichev, U. M. Parfenov, A.	Australia Greece U.S.A. Bulgaria U.S.S.R.	Fall Points Fall Fall Points	11 m. 3—0 14 m. 52 sec. 7 m. 9 sec. 3—0
		TH	IRD ROUND			
		5th I	December (evening)			
Bulgarelli, A. Kaplan, H. Parfenov, A. Dietrich, W.	Italy Turkey U.S.S.R. Germany	defeated ", ", "	Georgoulis, A. Kangasniemi, T. I. Alichev, U. M. Antonsson, H. B.	Greece Finland Bulgaria Sweden	Fall Points Forfeit Points	9 m. 2—1 3—0
		FOU	RTH ROUND			
		6th D	December (evening)			
Bulgarelli, A. Dietrich, W. Parfenov, A.	Italy Germany U.S.S.R.	defeated Bye	Antonsson, H. B. Kaplan, H.	Sweden Turkey	Points Points	3—0 3—0
		FII	TH ROUND			
		6th D	December (evening)			
Parfenov, A. Dietrich, W.	U.S.S.R. Germany	defeated Bye	Bulgarelli, A.	Italy	Points	3—0
		SIX	TH ROUND			
		6th D	ecember (evening)			
Dietrich, W.	Germany	defeated	Bulgarelli, A.	Italy	Points	3—0

<sup>\*</sup> Won on protest upheld by Jury of Appeal.

# FINAL PLACINGS

1. A. PARFENOV
2. W. DIETRICH
3. A. BULGARELLI
4. H. Kaplan
5. H. B. Antonsson
6. T. I. Kangasniemi

U.S.S.R.
Germany
Italy
Turkey
Sweden
Finland



The Medallists receive their awards. From left: Dietrich, Parfenov, and Bulgarelli.



# INTERNATIONAL YACHT RACING UNION

President: P. M. Scott, C.B.E., D.S.C. (Great Britain) Secretary: F. P. Usborne, M.B.E. (Great Britain)

## JURY OF APPEAL

Chairman: P. M. Scott, C.B.E., D.S.C. (Great Britain)

S. Wiese (Norway)

Commandant Marcel de Kerviler (France)

Count Giulio Figarolo di Gropello (Italy)

J. K. Roosevelt (U.S.A.)

W. D. Higgins (Australia)

N. M. Goddard (Australia)

# AUSTRALIAN YACHTING FEDERATION

President: C. R. Tadgell

Hon. Secretary: L. T. Burgess

Hon. Organizing Secretary and Arena Manager: A. T. Rose

## OLYMPIC YACHTING COMMITTEE

R. FarrowA. C. FinlayA. D. MackenzieE. R. Scott

J. Stooke

#### RACE COMMITTEE

5.5 Metre and Dragon
Classes
D. L. McKean

Star and 12 sq. Metre
Classes
W. J. Lucas

D. L. McKean
W. J. Lucas
F. F. Buchanan
W. C. Pritchett
P. A. Roberts
K. J. Honeybone
E. B. Lighton
D. C. McLean
A. J. Hobbs
O. C. Froude
T. L. Banks
A. R. Bennett
W. J. Ould
J. W. Crosbie
P. S. Hunter

Finn Class

0. G. Herbert

Finn Dinghy Controller Chief Measurer

E. O. Digby
D. S. Carment

Headquarters

Equipment Officer

S. W. Wedderburn

C. J. Gillan

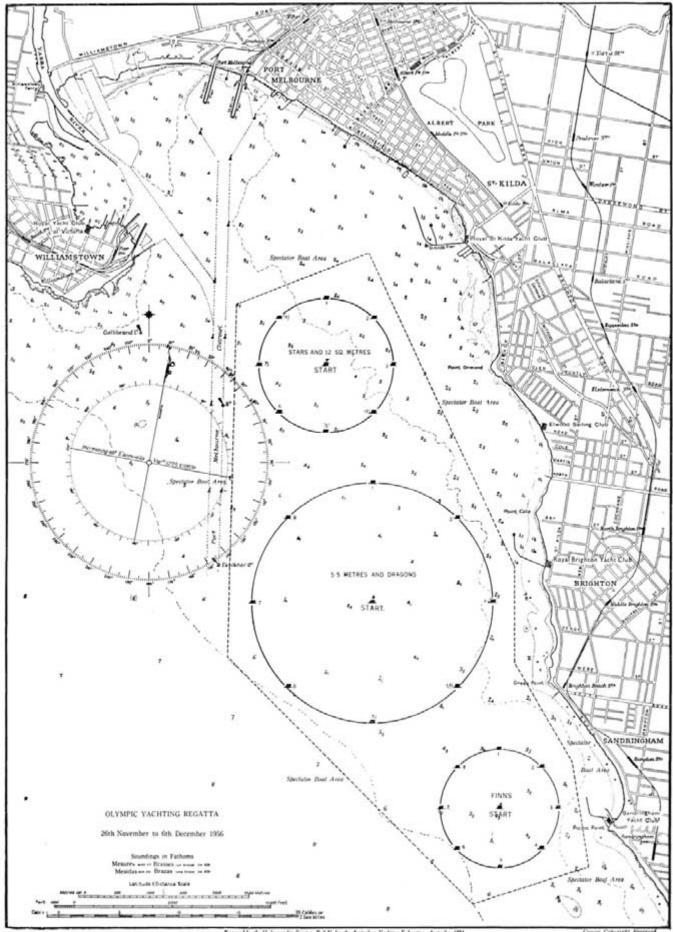
W. O. Hardy



Almost together, seven 5.5 yachts near a buoy.

# YACHTING

The open waters of Port Phillip Bay provided an ideal setting for the greatest event in Australia's yachting history. By common consent the yachting regatta was adjudged among the most successful in the history of the Olympic Games.



Twenty-eight nations competed. Five classes of boats were used: International 5.5 metres, International Dragon, International Star, International 12 square metres, and the Finn Monotype for the single-handed event was of the same class as used in Helsinki in 1952.

Ten nations competed in the 5.5 metres racing, sixteen in the Dragon, twelve in the Star, thirteen in the 12 square metres and twenty in the Finn Monotype. Thus, seventy-one vessels were engaged daily in the racing, which began on 26th November and ended on 5th December.

Port Phillip Bay is virtually a land-locked 725 square miles of water, free of reefs. To the north, the waters narrow into what is known as Hobson's Bay, a mere 8 miles from the Main Stadium.

The only entrance to the enclosed waters of Port Phillip is through the Heads—Point Lonsdale and Point Nepean. Here, through a gap of about 2 land miles in width, the Bay meets the turbulent Southern Ocean. The Bay waters are therefore virtually free of tidal stream or current. The tidal rise is 2 ft. 3 in. in spring, with the same variation for neap. Rarely, perhaps once or twice a year and then only in exceptional weather, is the rise higher, and then no more than 4 feet.

Winds, too, are ideal for sailing. Throughout the yachting season there are predominant southerlies—generally light airs in the morning, freshening in the afternoon from about 10 to 18 miles an hour, and then easing and backing south-east about sun-down. Occasionally, perhaps once a fortnight, the southerly is replaced by the spice of a vigorous northerly, but within a day or two the prevailing southerly returns. All winds are true winds, the shores of Port Phillip Bay being devoid of narrow inlets or craggy headlands.

Racing conditions vary from smooth to seas about 3 feet high. The absence of tidal streams and currents and of trick winds means that the local yachtsmen have no advantage over the visiting sportsmen. Even choppy conditions are rare, occurring at the north end of Port Phillip Bay only during the infrequent strong northerlies.

Around the area selected for the Olympic events, the bay is fringed with golden sandy beaches behind which lie the many foreshore public gardens maintained by bayside municipalities, and the thousands of suburban homes that cluster near the beaches. Here and there the flatness is broken by dun-coloured cliffs topped with the grey-green of native ti-tree. Foreshores and cliffs offer outstanding vantage points for spectators.

Promenade jetties run out from the bayside at frequent intervals, offering ample mooring accommodation. In addition, several protected yacht havens provide safe all-the-year-round harborage for large numbers of small craft.

Most of the yachtsmen who race on Port Phillip are based on the 25 clubs which skirt the shores. Many of these clubs offer the highest requirements of club life. Most provide slipways, laying-up births, masting derricks, gear lockers, and spar and dinghy racks. None of them is residential, but all have water frontages. Their total membership approximates 6,000.

Three circular courses were planned for the northern end of Port Phillip Bay, each consisting of eight buoys—the nearest inshore, at Sandringham for the Finn Monotype, of approximately 6 miles; the large course for the 5.5 metres and the Dragon classes approximately 14 miles, and the intermediate one for the Star and 12 square metres classes of approximately 10 miles.



The Victory Ceremonies taking place on the lawns overlooking St. Kilda harborage.

The surveying, marking and buoying of the courses were undertaken by the Royal Australian Navy from H.M.A.S. *Lonsdale*, Port Melbourne, which also supplied the starting vessels for the events.

The marks were laid to give the maximum amount of windward work, with the first leg of all courses so arranged as to give a beat to windward at the start of each race. Eight buoys were laid on each course and smoke signals were fired on the first round as an additional aid to the identification of the turning marks.

The Olympic yachting headquarters were established at the Royal St. Kilda Yacht Club. Rooms were made available for the Jury of Appeal and international and Australian press representatives. Official results to the Main Stadium, broadcasting and telephone facilities were made available from this central position. The results were roneoed immediately the races were completed, and despatched to all host clubs.

Yachts were moored in classes at the clubs near the sailing courses. Host clubs were the Royal Yacht Club of Victoria—5.5 metres; Royal Brighton Yacht Club—Dragon; Royal St. Kilda Yacht Club—Stars; Elwood Sailing Club—12 square metres; Sandringham Yacht Club—Finn Monotype.

The planning and conduct of the Regatta were entrusted to the Australian Yachting Federation. Officials were selected from a panel of names submitted by the yachting authorities of all the States of the Commonwealth.

Thirty-five Finn Monotype boats were built in Australia of Australian materials by a Melbourne firm of yacht builders. They were a moulded shell of four veneers of Queensland maple, built strictly to the Scandanavian specifications. The mast and boom were of sitka spruce, and the mainsails were imported from Great Britain. They were a perfect example of the boat-builder's art.

#### The Events

True to form, the weather on Port Phillip Bay provided different conditions for every day of the racing, and so did not favour any particular yacht or nation. The weather, throughout the series, was fine, with moderate sea breezes and pleasant sunshine, on every day except the fourth, when a wind up to 40 knots, with a heavy sea, gave the competitors really hard sailing. On this day two boats were dismasted in the 5.5 metres class and several 12 square metres boats capsized. The Finn Monotype event was postponed until the following day, when conditions were again ideal.

In all classes the results were in doubt up to the last event.



The 12 sq. metre yachts Nikhi (Greece), Kannibaltje (France), and Romolo (Italy) hit rough weather.

In the 5.5 metres' class the Swedish yacht *Rush V*. (L. Thorn) sailed consistently throughout, securing three firsts, two seconds and one third. *Vision* of Great Britain and Northern Ireland (R. S. Perry) was second, with *Buraddoo* of Australia (A. S. Sturrock) third. *Rush IV*. of U.S.A. (F. P. Schoettle, Jr.) performed very well, narrowly failing to gain a medal.

#### **Dragon Class**

The Dragon class was hotly contested in every event and the result was always very open. The Danish boat *Tip* (O. V. H. Bernsten) led throughout the series until the last race, when she finished sixth. This produced a tie with the Swedish boat *Slaghoken II*. (F. Bohlin), which ultimately won on a count back of placings. *Bluebottle*, owned by Her Majesty the Queen and H.R.H. the Duke of Edinburgh and sailed by G. H. Mann, was placed third. Its performance on the heavier days was outstanding.

#### Star Class

The Star class developed into a triangular contest between yachts from U.S.A., Italy and Bahamas, which finished in that order. *Kathleen* (H. P. Williams) sailed remarkably well to defeat the Italian champion A. Straulino (*Merope III.*), and the equally famous Bahaman helmsman D. R. Knowles (*Gem IV.*).

Willing hands help to launch the 12 sq. metre through choppy seas on the Elwood beach.





Bluebottle (K 192)—owned jointly by Her Majesty the Queen and H.R.H. the Duke of Edinburgh—and the Norwegian yacht Pan II (N 222), competing in the Dragon class.

## 12 Square Meters Class

From the outset the 12 square metres' contest became a duel between New Zealand and Australia, and ended in the second dead heat of the Regatta. On the count back the New Zealand boat *Jest* (P. G. Mander) won from the Australian *Falcon IV*. (R. L. Tasker), who suffered disqualification in the vital last race. Great Britain and Northern Ireland *Chuckles* (J. R. Blackall) was third.

This class was a new one in Olympic competition.

# Finn Monotype

In the Finn Monotype class the Danish champion P. B. Elvstrom again demonstrated his great skill as a single-handed helmsman and secured first place in this type of craft for the third consecutive Olympiad. A Nelis (Belgium) was second, with J. Marvin (U.S.A.) third.



The start of the 5.5 race on the last day. From left: Yeoman V (SA 4), Druzhba (SR 5), Vision (K 17), Tilly (G 4), Rush V (S 24), Buraddoo (KA 5), Twins VIII (I 17), Gilliatt V (F 8).

# 5.5 METRE CLASS

Previous Olympic Winner 1952 U.S.A.

There were 40 entries from 10 nations; 33 participants from 10 nations.

# **PARTICIPANTS**

Country Australia	<i>Yacht</i> Buraddoo	Crew A. S. Sturrock†, D. R. Mytton, D. R. Buxton
France Germany Gt. Britain and N. Ireland Italy Norway South Africa Sweden U.S.S.R. U.S.A.	Gilliatt V. Tilly Vision Twins VIII. Viking Yeoman V. Rush V. Druzhba Rush IV.	A. Cadot†, JJ. Herbulot, D. Perroud H. Lubinus†, A. F. Stein, L. Bielenberg R. S. Perry†, N. A. Cochran-Patrick, J. D. Dillon, D. G. Bowker M. Oberti†, A. Carattino, C. M. Spirito, A. Cosentino P. Lunde†, O. Harsheim, H. Ditlev-Simonsen, Jnr. L. N. Horsfield†, D. Hegarty, V. G. Myburgh L. Thörn†, H. Karlsson, S. Stork K. Alexandrov†, K. Melgounov, L. Alexeev F. B. Schoettle, Jnr.†, V. F. Sheronas, J. Bryant, R. Stinson † Denotes helmsman.

# DAILY RESULTS

	26	th November				29	Oth November		
			Finishing					Finishing	
Place	Yacht	Country	Time	Pts.	Place	Yacht	Country	Time	Pts.
		•	h. m. s.				Ý	h. m. s.	
1	Viking	Norway	2 33 20	1,101	1	Vision	Gt. Britain and	2 29 55	1,101
2	Rush IV.	U.S.A.	2 33 28	800			N. Irelamd		
3	Vision	Gt. Britain and	2 34 06	624	2	Rush IV.	U.S.A.	2 30 08	800
4	Buraddoo	N. Ireland Australia	2 35 07	499	3	Rush V.	Sweden	2 30 28	624
4 5	Rush V.	Australia Sweden	2 36 30	402	4	Buraddoo	Australia	2 31 16 2 32 46	499 402
6	Yeoman V.	Sweden South Africa	2 40 07	323	5	Viking Twins VIII.	Norway Italy	2 32 40	323
7	Druzhba	U.S.S.R.	2 40 13	256	7	Tilly	Germany	2 36 03	256
8	Tilly	Germany	2 42 01	198	8	Gilliatt V.	France	2 36 20	198
9	Twins VIII.	Italy	2 42 03	147			h Africa) and Dru		
10	Gilliatt V.	France	2 45 47	101		not finish.	rigited) and Bre	iznou (O.S	,,
	27	th November				3	rd December		
1	Rush V.	Sweden	2 47 25	1.101					
2	Vision	Gt. Britain and		800	1	Buraddoo	Australia	2 24 45	1,101
~	V 151011	N. Ireland	2 40 03	000	2	Rush V.	Sweden	2 24 53	800
3	Rush IV.	U.S.A.	2 49 17	624	3	Viking	Norway	2 27 36	624
4	Buraddoo	Australia	2 49 52	499	4	Vision	Gt. Britain and	2 28 09	499
5	Twins VIII.	Italy	2 50 04	402	-	D 11	N. Ireland	2 20 25	400
6	Gilliatt V.	France	2 50 05	323	5 6	Druzhba Bush IV	U.S.S.R. U.S.A.	2 28 25 2 29 02	402 323
7	Viking	Norway	2 50 56	256	7	Rush IV. Gilliatt V.	U.S.A. France	2 29 02 29 23	256
8 9	Yeoman V. Druzhba	South Africa U.S.S.R.	2 51 39 2 51 49	198 147	8	Yeoman V.	South Africa	2 29 23	198
10	Tilly	Germany	2 51 49	101	9	Twins VIII.	Italy	2 30 14	147
10	Tilly	Germany	2 32 13	101		Tilly	Germany	2 33 53	101
	20	(1 <b>X</b> )							
	28	th November				41	th December		
1	Rush V.	Sweden	3 33 53	1,101					
	Buraddoo	Australia	3 36 17	800	1	Rush V.	Compadara	2 22 02	1.101
	Rush IV.	U.S.A.	3 38 07	624		Rush IV.	Sweden U.S.A.	3 33 03 3 33 05	800
4	Yeoman V.	South Africa	3 41 11	499	_	Buraddoo	Australia	3 33 43	624
	Twins VIII.	Italy	3 42 20	402		Gilliatt V.	France	3 34 03	499
	Viking	Norway	3 42 56	323		Vision	Gt. Britain and	3 34 14	402
7	Vision	Gt. Britain and	3 43 23	256			N. Ireland		
o	T:11	N. Ireland	2 42 20	198		Druzhba	U.S.S.R.	3 35 31	323
	Tilly Druzhba	Germany U.S.S.R.	3 43 38 3 47 20	198 147		Twins VIII.	Italy	3 37 03	256
						Viking	Norway	3 37 18	198
		y) was disqualified	after a p	rotest		Tilly Yeoman V.	Germany South Africa	3 41 34 3 41 39	147 101
by '	Yeoman V. (Sout	n Africa).			10	reoman v.	South Africa	5 41 59	101

# 5th December

Place	Yacht	Country	Finishing Time h. m. s.	Pts.
1	Viking	Norway	2 37 15	1,101
2	Rush V.	Sweden	2 38 28	800
3	Vision	Gt. Britain and	2 38 36	624
		N. Ireland		
4	Buraddoo	Australia	2 39 51	499
5	Gilliatt V.	France	2 40 06	402
6	Druzhba	U.S.S.R.	2 40 23	323
7	Yeoman V.	South Africa	2 41 15	256
8	Rush IV.	U.S.A.	2 41 31	198
9	Tilly	Germany	2 42 05	147

Twins VIII. (Italy) did not finish.

# FINAL PLACINGS

			26th Novem	ı ber	27th Novem	n iber	28th Novem	ber	29th Novem	ber	3rd Decem	ber	4th Decem	ber	5th Decem	ber	Total
Place	Yacht	Country	Points	Place	Points	Place	Points	Place	Points	Place	Points	Place	Points	Place	Points	Place	Total (6 Best Scores)
1 2	RUSH V. VISION	Sweden Gt. Britain and	402 624	5	1,101 800	1 2	1,101 256	1 7	624 1,101	3	800 499	2 4	1,101 402	1 5	800 624	2 3	5,527 4,050
3	BURADDOO	N. Ireland Australia	499	4	499	4	800	2	499	4	1,101	1	624	3	499	4	4,022
4	Rush IV.	U.S.A.	800	2	624	3	624	3	800	2	323	6	800	2	198	8	3,971
5	Viking	Norway	1,101	1	256	7	323	6	402	5	624	3	198	8	1,101	1	3,807
6	Gilliatt V.	France	101	10	323	6			198	8	256	7	499	4	402	5	1,779
7	Twins VIII.	Italy	147	9	402	5	402	5	323	6	147	9	256	7			1,677
8	Druzhba	U.S.S.R.	256	7	147	9	147	9			402	5	323	6	323	6	1,598
9	Yeoman V.	South Africa	323	6	198	8	499	4			198	8	101	10	256	7	1,575
10	Tilly	Germany	198	8	101	10	198	8	256	7	101	10	147	9	147	9	1,047

# POINTS SCORED

 $5.5 \quad \textit{Metres.} - 1 \text{st}, \quad 1,101 \; \; ; \; \; 2 \text{nd}, \; 800 \; \; ; \; \; 3 \text{rd}, \; 624 \; \; ; \; \; 4 \text{th}, \; 499 \; \; ; \; \; 5 \text{th}, \; 402 \; \; ; \; \; 6 \text{th}, \; 323 \; \; ; \; \; 7 \text{th}, \; 256 \; \; ; \; \; 8 \text{th}, \; 198 \; \; ; \; \; 9 \text{th}, \; 147 \; \; ; \; \; 10 \text{th}, \; 101.$ 

5.5 Victors. From left: Sweden, Australia, Gt. Britain and N. Ireland.



# DRAGON CLASS

Previous Olympic Winners

1948 Norway 1952 Norway

There were 66 entries from 17 nations; 49 participants from 16 nations.

# **PARTICIPANTS**

Country	Yacht	Crew
Argentine	Pampero	J. A. Salas Chaves <sup>†</sup> , A. Pekelharing, B. A. Belada
Australia	Paula	G. H. Drane <sup>†</sup> , B. B. Carolan, J. A. Carolane
Bermuda	Pam	H. B. Eve†, J. B. Ward, J. W. Kempe
Canada	Tomahawk III.	D. E. Howard <sup>†</sup> , H. C. Howard, D. M. Tytler
Denmark	Tip	O. V. H. Berntsen <sup>†</sup> , C. R. Andresen, C. R. von Bulow
Finland	Xantippa	J. Flinkenberg <sup>†</sup> , TK. Lind, J. Jahn
Germany	Gustl XL	T. Thomsen <sup>†</sup> , E. Natusch, G. Nowka
Gt. Britain and N. Ireland	Bluebottle	G. H. Mann <sup>†</sup> , R. Backus, J. Janson
Italy	Aretusa	S. Sorrentino <sup>†</sup> , P. Gorgatto, A. Pelaschiar
New Zealand	Red Dragon	R. L. Stewart <sup>†</sup> , A. W. Cuthbertson, W. E. Swinnerton
Norway	Pan II.	T. Thorvaldsen <sup>†</sup> , C. O. Svae, B. Gulbrandsen
Portugal	Canopus	B. M. D'Almeida, Conde de Caria <sup>†</sup> , C. R. Lourenco, S. Marquis
Singapore	Rika II.	E. G. Holiday†, K. D. Golding, R. Ho, K. L. Johnson
Sweden	Slaghoken II.	F. Bohlin <sup>†</sup> , B. Palmquist, L. Wikstrom
U.S.A.	Spirit III.	E. H. Walet III.†, Eugene H. Walet, Jnr., C. Echeverria, D. K. Killeen
U.S.S.R.	Neptun II.	I. Matveev <sup>†</sup> , A. Mazovka, P. Tolstikhine
		Danatas halmaman

<sup>†</sup> Denotes helmsman.

#### DAILY RESULTS

	26t	h November				281	h November		
			Finishing					Finishing	
Place	Yacht	Country	Time	Pts.	Place	Yacht	Country	Time	Pts.
1 2 3 4 5 6	Tip Paula Pampero Bluebottle Gustl XI. Tomahawk III.	Denmark Australia Argentine Gt. Britain and N. Ireland Germany Canada	h. m. s. 3 05 14 3 06 39 3 09 04 3 09 23 3 09 51 3 10 05	1,305 1,004 828 703 606 527	2 3 4 5 6 7	Slaghoken II. Pampero Aretusa Tip Gustl XI. Canopus Neptun II.	Sweden Argentine Italy Denmark Germany Portugal U.S.S.R.	n. m. s. 4 05 14 4 05 48 4 05 49 4 0614 4 0617 4 07 07 4 07 59	1,305 1,004 828 703 606 527 460
7 8	Pan II. Slaghoken II.	Norway Sweden	3 10 43 3 11 25	460 402	8	Bluebottle	Gt. Britain and N. Ireland	4 09 53	402
9	Red Dragon	New Zealand	3 12 13	351		Pan II.	Norway	4 11 02	351
11 12 13	Xantippa Pam Neptun II. Canopus Rika II.	Finland Bermuda U.S.S.R. Portugal Singapore	3 12 53 3 14 35 3 15 23 3 17 11 3 17 58	305 264 226 191 159	11 12 13 14	Tomahawk III. Spirit III. Xantippa Rika II. Paula	Canada U.S.A. Finland Singapore Australia	4 13 55 4 14 46 4 15 23 4 15 47 4 17 15	305 264 226 191 159
A retir	retusa (Italy) was red.	disqualified. Sp	oirit III. (U	V.S.A.)		Red Dragon Pam	New Zealand Bermuda	4 18 00 4 20 19	129 101

## 27th November

1	Aretusa	Italy	3	14 13	1,305
2	Slaghoken II.	Sweden	3	14 51	1,004
3	Neptun II.	U.S.S.R.	3	15 16	828
4	Tip	Denmark	3	15 32	703
5	Pan II.	Norway	3	15 58	606
6	Gustl XI.	Germany	3	16 15	527
7	Tomahawk III.	Canada	3	16 37	460
8	Pampero	Argentine	3	16 49	402
9	Canopus	Portugal	3	16 52	351
10	Paula	Australia	3	17 32	305
11	Spirit III.	U.S.A.	3	18 36	264
12	Bluebottle	Gt. Britain and	3	18 56	226
		N. Ireland			
13	Xantippa	Finland	3	20 07	191
14	Rika II.	Singapore	3	20 20	159
15	Pam	Bermuda	3	24 00	129

Red Dragon (New Zealand) was disqualified on protest from Bluebottle (Gt. Britain and N. Ireland.)

#### 29th November


1	Bluebottle	Gt. Britain and N. Ireland	3 02 13	1,305
2	Tip	Denmark	3 02 29	1,004
3	Red Dragon	New Zealand	3 03 18	828
4	Paula	Australia	3 05 31	703
5	Pan II.	Norway	3 06 28	606
6	Spirit III.	U.S.A.	3 06 39	527
7	Pampero	Argentine	3 07 26	460
8	Slaghoken II.	Sweden	3 07 43	402
9	Gustl XI.	Germany	3 11 00	351
10	Pam	Bermuda	3 11 11	305
11	Tomahawk III.	Canada	3 11 21	264
12	Canopus	Portugal	3 11 59	226
13	Neptun II.	U.S.S.R.	3 13 48	191

Xantippa (Finland), Aretusa (Italy), and Rika II. (Singapore) retired.



Major-General Dyrssen presenting the Medals to Bohlin, Palmquist and Wikstrom. Seatedfrom left: H.R.H. Prince Axel of Denmark, W. D. Higgins, A. D. Mackenzie, C. E. Patience, Mrs. A. T. Rose, Mrs. Avery Brundage.

Dragon class yachts. From left: Slaghoken II (S 194), Tip (D 132), Aretusa (I 18).



# 3rd December

# 4th December

2 Tip Denmark 2 55 57 1,004 2 Tip 3 Tomahawk III. Canada 2 56 10 828 3 Pam 4 Paula Australia 2 56 38 703 4 Paul 5 Gustl XI. Germany 2 57 26 606 5 Blue 6 Bluebottle Gt. Britain and N. Ireland 7 Aretusa Italy 2 57 54 460 7 Tom 8 Pan II. Norway 2 59 01 402 8 Can 9 Slaghoken II. Sweden 2 59 23 351 9 Aret	ghoken II. Sweden 4 05 38 1,305 Denmark 4 09 00 1,004
N. Ireland       6 Spir         7 Aretusa       Italy       2 57 54 460       7 Tom         8 Pan II.       Norway       2 59 01 402       8 Can         9 Slaghoken II.       Sweden       2 59 23 351       9 Aret	mpero         Argentine         4 10 00         828           ala         Australia         4 10 30         703           nebottle         Gt. Britain and 4 10 46         606
11       Xantippa       Finland       3 00 32 264       11 Xan         12       Neptun II.       U.S.S.R.       3 01 02 226       12 Nep         13       Canopus       Portugal       3 01 35 191       13 Pam         14       Pam       Bernuda       3 06 25 159       14 Riks         15       Rika II       Singapore       3 07 20 129	N. Ireland   V.S.A.   4   11   43   527   11   12   13   402   14   15   351   15   16   16   16   16   16   16

# 5th December

Place	Yacht	Country	Finishing Time	Pts.
1 1000	10000		h. m. s.	
1	Slaghoken II.	Sweden	3 06 23	1,305
2	Bluebottle	Gt. Britain and	3 07 33	1,004
		N. Ireland		
3	Pan II.	Norway	3 08 34	828
4	Pampero	Argentine	3 08 54	703
5	Tomahawk III.	Canada	3 11 04	606
6	Tip	Denmark	3 11 43	527
7	Aretusa	Italy	3 11 53	460
8	Red Dragon	New Zealand	3 12 40	402
9	Paula	Australia	3 13 38	351
10	Canopus	Portugal	3 13 39	305
11	Spirit III.	U.S.A.	3 14 40	264
12	Gustl XI.	Germany	3 14 47	226
13	Neptun II.	U.S.S.R.	3 15 07	191
14	Xantippa	Finland	3 15 39	159
15	Rika II.	Singapore	3 17 20	129
16	Pam	Bermuda	3 19 35	101

# FINAL PLACINGS

Place	(6 Best
PI	Scores)
	5,723
	5,723 4,547
1 9	4,225 3,769 3,404
8 3 5	3,253 3,186
6 12	3,151 2,922 2,157
2 8 5 10	2,015 2,002
1 16	1,409 1,149 926
52 00 70 35 46 82 60 26 22 19 40 30 15	527 6 004 2 703 4 351 9 460 7 828 3 606 5 264 11 226 12 191 13 402 8 305 10 159 14 101 16

**POINTS SCORED.** *Dragons.*—1st, 1,305; 2nd, 1,004; 3rd, 828; 4th, 703; 5th, 606; 6th, 527; 7th, 460; 8th, 402; 9th, 351; 10th, 305; 11th, 264; 12th, 226; 13th, 191; 14th, 159; 15th, 129; 16th, 101.

# STAR CLASS

Previous Olympic Winners

1932 U.S.A. 1936 Germany 1948 U.S.A. 1952 Italy

There were 34 entries from 12 nations; 24 participants from 12 nations.

# **PARTICIPANTS**

Country	Yacht	Crew
Argentine	Covunco III.	O. M. Lagos†, J. D. Brown
Australia	Naiad	R. E. French <sup>†</sup> , J. McK. Downey
Bahamas	Gem IV.	D. R. Knowles <sup>†</sup> , S. E. Farrington
Canada	Manana	E. H. Pennell <sup>†</sup> , G. R. Parsons
Cuba	Kurush IV.	C. de Cardenas <sup>†</sup> , J. de Cardenas
France	Gam II.	P. Chancerel <sup>†</sup> , M. Parent
Gt. Britain and N. Ireland	Starlight III.	B. B. Banks†, S. A. Potter
Italy	Merope III.	A. Straulino†, N. Rode
Portugal	Faneca	D. A. Bello <sup>†</sup> , J. B. Silva
Thailand	Tichiboo	Prince Birabongse Bhanubandh <sup>†</sup> , L. Pradiyat Navayudh
U.S.A.	Kathleen	H. P. Williams†, L. E. Low
U.S.S.R.	Tulilind	T. Pineguine†, F. Choutkov

<sup>†</sup> Denotes helmsman.

# DAILY RESULTS

	2	26th November				28th November					
Place	Yacht	Country	Finishing Time h. m.s.	Pts.	Place	Yacht	Country	Finishing Time h. m. s.	Pts.		
1	Kathleen	U.S.A.	2 55 19	1,180	1	Merope III.	Italy	3 26 29	1,180		
2	Gem IV.	Bahamas	2 56 04	879	2	Kathleen	U.S.A.	3 26 42	879		
3	Merope III.	Italy	2 57 40	703	3	Faneca	Portugal	3 26 57	703		
4	Kurush IV.	Cuba	3 00 57	578	4	Gam II.	France	3 27 07	578		
5	Gam II.	France	3 02 55	481	5	Gem IV.	Bahamas	3 29 14	481		
6	Starlight III.	Gt. Britain and	3 03 21	402	6	Kurush IV.	Cuba	3 30 08	402		
	· ·	N. Ireland			7	Starlight III.	Gt. Britain and	3 32 10	335		
7	Tulilind	U.S.S.R.	3 03 48	335			N. Ireland				
8	Naiad	Australia	3 08 16	277	8	Tulilind	U.S.S.R.	3 35 14	277		
9	Covunco III.	Argentine	3 09 00	226	9	Manana	Canada	3 35 23	226		
10	Faneca	Portugal	3 11 49	180	10	Covunco III.	Argentine	3 37 59	180		
11	Manana	Canada	3 13 34	139	11	Tichiboo	Thailand	3 40 02	139		
Т		nd) did not finish.			12	Naiad	Australia	3 40 17	101		

## 27th November

1	Faneca	Portugal	3	10 57	1,180
2	Gem IV.	Bahamas	3	11 24	879
3	Gam II.	France	3	14 41	703
4	Starlight III.	Gt. Britain and	3	14 44	578
	C	N. Ireland			
5	Kathleen	U.S.A.	3	15 08	481
6	Covunco III	. Argentine	3	15 44	402
7	Manana	Canada	3	17 15	335
8	Tulilind	U.S.S.R.	3	17 40	277
9	Naiad	Australia	3	17 47	226
10	Tichiboo	Thailand	3	19 04	180

Merope III. (Italy) was disqualified after protest by Kurush IV. (Cuba).

Kurush IV. (Cuba) was disqualified after protest by Kathleen (U.S.A.).

## 29th November

4	Kathleen	U.S.A.	2 55 06	1,180
	Gem IV.	Bahamas	2 56 50	879
	Merope III.	Italy	3 03 55	703
	Faneca	Portugal	3 06 44	578
	GamII.	France	3 11 32	481
	GamII.	France	3 11 32	481
	Naiad	Australia	3 16 35	402
	Tulilind	U.S.S.R.	3 17 12	335
	Starlight III.	Gt. Britain and N Ireland	3 25 41	277

Covunco III. (Argentine), Manana (Canada), Kurush IV. (Cuba), and Tichiboo (Thailand) retired.



The Star class met heavy weather on the fourth day.

Manana of Canada (left) and Faneca of Portugal.



The winning crews.

From left—Bahamas U.S.A. and Italy.

## 3rd December

#### 4th December

Place	Yacht	Country	Finishing Time h. m. s.	Pts.	Place	Yacht	Country	Finishing Time h. m.s.	Pts.
1	Gem IV.	Bahamas	3 03 59	1,180	1	Merope III.	. Italy	3 23 02	1,180
2	Kathleen	U.S.A.	3 04 48	879	2	Kathleen	U.S.A.	3 23 15	879
3	Merope III.	Italy	3 06 10	703	3	Gem IV.	Bahamas	3 23 20	703
4	Kurush IV.	Cuba	3 06 16	578	4	Kurush IV.	Cuba	3 23 26	578
5	Gam II.	France	3 06 53	481	5	Faneca	Portugal	3 26 13	481
6	Faneca	Portugal	3 07 50	402	6	Starlight III		3 27 15	402
7	Starlight III.	Gt. Britain and	3 07 59	335			N. Ireland		
	•	N. Ireland			7	Manana	Canada	3 29 50	335
8	Tulilind	U.S.S.R.	3 09 24	277	8	Tulilind	U.S.S.R.	3 32 36	277
9	Covunco III.	Argentine	3 10 32	226	9	Naiad	Australia	3 32 51	226
10	Manana	Canada	3 11 55	180	(	ovunco III	(Argentine), Gam II.	(France)	and
11_	Naiad	Australia	3 12 03	139	Tic	hiboo (Thaila	and) retired.	(1 runce)	, una

Tichiboo (Thailand) retired.

# 5th December

			Finishing		
Place	Yacht	Country	Time	Pts.	
			h. m.s.		
1	Merope III.	Italy	3 01 38	1,180	
2	Kathleen	U.S.A.	3 02 04	879	
3	Gem IV.	Bahamas	3 02 15	703	
4	Kurush IV.	Cuba	3 02 51	578	
5	Faneca	Portugal	3 05 05	481	
6	Gam II.	France	3 05 18	402	
7	Starlight III.	Gt. Britain and	3 05 30	335	
	•	N. Ireland			
8	Tulilind	U.S.S.R.	3 07 31	277	
9	Covunco III.	Argentine	3 09 57	226	
10	Manana	Canada	3 10 00	180	
11	Naiad	Australia	3 10 21	139	
12	Tichiboo	Thailand	3 14 14	101	

# FINAL PLACINGS

			26th Novem		27th Novem	ber	28th Novem	ber	29th Novem	ber	3rd Decem	ber	4th Decem	ber	5th Decem	ber	Total
Place	Yacht	Country	Points	Place	Points	Place	Points	Place	Points	Place	Points	Place	Points	Place	Points	Place	(6 Best Scores)
	IZ A COLLI EDEDI	II.C.A	1 100	1	401	5	970	2	1 100	1	070	2	970	2	970	2	5.076
I	KATHLEEN	U.S.A.	1,180	1	481	3	879	2	1,180		879	2	879	2	879	2	5,876
2	MEROPE III.	Italy	703	3			1,180	1	703	3	703	3	1,180	1	1,180	1	5,649
3	GEMIV.	Bahamas	879	2	879	2	481	5	879	2	1,180	1	703	3	703	3	5,223
4	Faneca	Portugal	180	10	1,180	1	703	3	578	4	402	6	481	5	481	5	3,825
5	Gam II.	France	481	5	703	3	578	4	481	5	481	5			402	6	3,126
6	Kurush IV.	Cuba	578	4			402	6			578	4	578	4	578	4	2,714
7	Starlight III.	Gt. Britain and	402	6	578	4	335	7	277	8	335	7	402	6	335	7	2,387
	8	N. Ireland															,
8	Tulilind	U.S.S.R.	335	7	277	8	277	8	335	7	277	8	277	8	277	8	1,778
9	Naiad	Australia	277	8	226	9	101	12	402	6	139	11	226	9	139	11	1,409
10	Mariana	Canada	139	11	335	7	226	9			180	10	335	7	180	10	1,395
11	Covunco III.	Argentine	226	9	402	6	180	10			226	9			226	9	1,260
12	Tichiboo	Thailand			180	10	139	11							101	12	420

# POINTS SCORED

# 12 SQUARE METRE CLASS

This event was included for the first time in the Olympic Programme.

There were 39 entries from 14 nations; 26 participants from 13 nations.

# **PARTICIPANTS**

Country	Yacht	Crew
Australia Brazil Burma Canada France Germany Gt. Britain and N. Ireland Greece Italy New Zealand South Africa U.S.S.R. U.S.A.	Falcon IV. Inca Kingfisher Beaver Kannibaltje Wendehals Chuckles Nikh Romolo Jest Impala Kon-Tiki Tineke	R. L. Tasker†, J. M. Scott A. J. Ebling Bercht†, R. F. Bercht Khin Pe Gyi†, B. Chow A. F. Cameron†, W. G. S. Thomas R. Tiriau†, C. Flahault R. Mulka†, I. von Bredow J. R. Blackall†, T. J. Smith S. Bonas†, S. Bonas M. Capio†, E. Massino P. G. Mander†, J. U. Cropp J. A. Sully†, A. L. Evans B. Iliine†, A. Tchoumakov E. Olsen†, W. N. S. Renehan

<sup>†</sup> Denotes helmsman.

# **DAILY RESULTS**

26th November	28th November

			Finishing					Finishing	
Place	Yacht	Country	Time	Pts.	Place	Yacht	Country	Time	Pts.
		•	h. m. s.					h. m. s.	
1	Falcon IV.	Australia	3 19 42	1,215	1	Wendehals	Germany	3 55 34	1,215
2	Jest	New Zealand	3 20 59	914	2	Falcon IV.	Australia	3 57 01	914
3	Chuckles	Gt. Britain and	3 25 14	738	3	Chuckles	Gt. Britain and	3 58 12	738
		N. Ireland					N. Ireland		
4	Romolo	Italy	3 31 40	613	4	Romolo	Italy	3 59 26	613
5	Kon-Tiki	U.S.S.R.	3 32 53	516	5	Jest	New Zealand	4 01 45	516
6	Kannibaltje	France	3 37 27	437	6	Kannibaltje	France	4 02 06	437
7	Wendehals	Germany	3 45 18	370	7	Inca	Brazil	4 02 17	370
8	Impala	South Africa	3 50 03	312	8	Beaver	Canada	4 03 37	312
9	Niĥh	Greece	4 26 40	261	9	Kon-Tiki	U.S.S.R.	4 05 00	261
Ir	ica (Brazil), Beave	er (Canada) and	Tineke (I	ISA)	10	Nikh	Greece	4 05 50	215
	sized, and Kingfis			7.5.21.)	11	Kingfisher	Burma	4 08 27	174
сара	nzeu, und Kingns	nei ( <i>Burmu</i> ) rein	icu.		It	npala (South	Africa) and Tineke	(U.S.A.) r	etired.

## 27th November

1	Jest	New Zealand	3 43 08	1,215	29th November
2	Falcon IV.	Australia	3 44 49	914	
3	Impala	South Africa	3 47 32	738	
4	Romolo	Italy U.S.A. Canada Gt. Britain and N. Ireland	3 47 50	613	1 Falcon IV. Australia 3 48 43 1,215
5	Tineke		3 48 51	516	2 Chuckles Gt. Britain and 3 50 01 914
6	Beaver		3 48 57	437	N. Ireland
7	Chuckles		3 49 07	370	3 Romolo Italy 4 00 05 738
8	Kannibaltje	France	3 50 28	312	4 Jest New Zealand 4 23 03 613 5 Tineke U.S.A. 4 55 59 516 Inca (Brazil), Kingfisher (Burma), Beaver (Canada), Kannibaltje (France), Wendehals (Germany), Nikh
9	Wendehals	Germany	3 50 54	261	
10	Kon-Tiki	U.S.S.R.	3 51 43	215	
11	Inca	Brazil	3 52 31	174	
12	Nikh	Greece	3 53 45	136	(Greece), Impala (South Africa), and Kon-Tiki (U.S.S.R.) retired.
13	Kingfisher	Burma	4 01 52	101	



Victory Ceremony. From left— Gt. Britain and N. Ireland, New Zealand and Australia.

12 Square Metres. From left—identified are—Falcon IV (KA 2), Beaver (KC 1), Jest (KZ 2), Kannibaltje (F 1).



## 3rd December

## 4th December

Place	Yacht	Country	Finishing Time h. m. s.	Pts.	Place	Yacht	Country	Finishing Time h. m. s.	Pts.
1	Jest	New Zealand	3 27 40	1,215	1	Jest	New Zealand	3 46 24	1,215
2	Falcon IV.	Australia	3 33 07	914	2	Falcon IV.	Australia	3 47 52	914
3	Romolo	Italy	3 35 41	738	3	Chuckles	Gt. Britain and	3 49 07	738
4	Impala	South Africa	3 35 47	613			N. Ireland	, .,	
5	Chuckles	Gt. Britain and	3 37 40	516	4	Romolo	Italy	3 52 35	613
		N. Ireland			5	Impala	South Africa	3 53 20	516
6	Kon-Tiki	U.S.S.R.	3 38 28	437	6	Kon-Tiki	U.S.S.R.	3 55 48	437
7	Tineke	U.S.A.	3 38 49	370	7	Inca	Brazil	3 57 03	370
8	Wendehals	Germany	3 39 03	312	8	Wendehals	Germany	3 58 20	312
9	Kannibaltje	France	3 44 01	261	9	Beaver	Canada	3 59 38	261
10	Nikh	Greece	3 44 21	215	10	Tineke	U.S.A.	4 00 04	215
11	Inca	Brazil	3 45 53	174	11	Kannibaltje	France	4 00 19	174
	ingfisher (Burma)	retired. Beaver	(Canada	) was	12	Nikh	Greece	4 10 01	136
disq	ualified.				K	Kingfisher (Burma)	did not start.		

## 5th December

Place	Yacht	Country	Finishing Time h. m. s.	Pts.
1	Chuckles	Gt. Britain and N. Ireland	3 23 59	1,215
2	Jest	New Zealand	3 25 29	914
3	Impala	South Africa	3 29 45	738
4	Kon-Tiki	U.S.S.R.	3 30 18	613
5	Romolo	Italy	3 30 37	516
6	Kannibaltje	France	3 31 37	437
7	Wendehals	Germany	3 33 09	370
8	Tineke	U.S.A.	3 33 13	312
9	Inca	Brazil	3 35 02	261
10	Beaver	Canada	3 36 48	215
11	Nikh	Greece	3 46 32	174

Falcon IV. (Australia) was disqualified on a protest by Kannibaltje (France).

Kingfisher (Burma) did not start.

# FINAL PLACINGS

			26th Novem		27th Novem	ber	28th Novem	ı ber	29th Novem	ber	3rd Decem	ber	4th Decem	ber	5th Decem	ber	
Place	Yacht	Country	Points	Place	Points	Place	Points	Place	Points	Place	Points	Place	Points	Place	Points	Place	
1 2 3	JEST FALCON IV. CHUCKLES	New Zealand Australia Gt. Britain and N. Ireland	914 1,215 738	2 1 3	1,215 914 370	1 2 7	516 914 738	5 2 3	613 1,215 914	4 1 2	1,215 914 516	1 2 5	1,215 914 738	1 2 3	914  1,215	2  1	6,086 6,086 4,859
4 5 6 7 8 9 10 11 12 13	Romolo Impala Wendehals Kon-Tiki Kannibaltje Tineke Inca Beaver Nikh Kingfisher	N. Fredana Haly South Africa Germany U.S.S.R. France U.S.A. Brazil Canada Greece Burma	613 312 370 516 437  261	4 8 7 5 6  9	613 738 261 215 312 516 174 437 136 101	4 3 9 10 8 5 11 6 12 13	613 1,215 261 437  370 312 215 174	4 1 9 6  7 8 10 11	738   516 	3 5	738 613 312 437 261 370 174  215	3 4 8 6 9 7 11 	613 516 312 437 174 215 370 261 136	4 5 8 6 11 10 7 9 12	516 738 370 613 437 312 261 215 174	5 3 7 4 6 8 9 10 11	3,928 2,917 2,840 2,479 2,058 1,929 1,349 1,225 1,137 275

# POINTS SCORED

 $12 \ \textit{Square Metres.} -1 \text{st}, \ 1,\!215 \ ; \ 2 \text{nd}, \ 914 \ ; \ 3 \text{rd}, \ 738 \ ; \ 4 \text{th}, \ 613 \ ; \ 5 \text{th}, \ 516 \ ; \ 6 \text{th}, \ 437 \ ; \ 7 \text{th}, \ 370 \ ; \ 8 \text{th}, \ 312 \ ; \ 9 \text{th}, \ 261 \ ; \ 10 \text{th}, \ 215 \ ; \ 11 \text{th}, \ 174 \ ; \ 12 \text{th}, \ 136 \ ; \ 13 \text{th}, \ 101.$ 

#### MONOTYPE FINN

# Previous Olympic Winners

1924	L. Huybrechts	Belgium
1928	S. Thorell	Sweden
1932	J. Lebrun	France
1936	D. M. J. Kagchelland	Holland
1948	P. B. Elvstrom	Denmark
1952	P. B. Elvstrom	Denmark

There were 32 entries from 21 nations; 20 participants from 20 nations.

# **DAILY RESULTS**

#### 26th November 28th November

Place	Name	Country	Finishing Time h. m. s.	Pts.	Place	Name	Country	Finishing Time h. m. s.	Pts.
1. 2 3 4 5 6 7	P. B. Elvstrom J. Marvin R. Sarby C. S. Ryrie B. R. W. Kirby A. Nelis A. Pelaschiar	Denmark U.S.A. Sweden Australia Canada Belgium Italy	3 29 33 3 29 45 3 30 23 3 31 00 3 31 01 3 32 30 3 32 45	1,402 1,101 925 800 703 624 557	2 3 4 5 6	E. Bongers J. Vogler A. Pelaschiar D. Poissant I. Chavrine B. R. W. Kirby R. P. Creagh-	South Africa Germany Italy France U.S.S.R. Canada Gt. Britain and	3 47 40 3 48 07 3 48 09 3 48 20 3 48 31 3 48 40 3 49 18	1,402 1,101 925 800 703 624 557
8 9 10 11 12 13 14 15 16 17	R. P. Creagh-Osborne J. S. Payne I. Chavrine D. Poissant E. Bongers J. Snowden W. Erndl K. H. E. Albury J. Roderbourg Maung Maung Lwin	Gt. Britain and N. Ireland Ireland U.S.S.R. France South Africa Singapore Austria Bahamas Brazil Burma	3 33 01 3 33 25 3 34 27 3 34 35 3 35 28 3 35 48 3 35 50 3 37 44 3 39 43	499 448 402 361 323 288 256 226 198 172	8 9 10 11 12 13 14 15	Osborne J. Marvin J. S. Payne W. Erndl C. S. Ryrie R. Sarby E. L. Berisso J. Snowden P. B. Elvstrom K. H. E. Albury Maung Lwin	N. Ireland U.S.A. Ireland Austria Australia Sweden Argentine Singapore Denmark Bahamas Burma	3 49 56 3 50 15 3 50 16 3 50 44 3 51 28 3 51 32 3 51 34 3 51 40 3 52 19 3 53 23	499 448 402 361 323 288 256 226 198 172
	E. L. Berisso  C. Bentley (Fiji)	Argentine lid not finish. J. V	3 40 41 Vogler (Ger	147 many)	J.	N. C. Bentley Roderbourg (Bragium) retired.	<i>Fiji</i> uzil) was disqual	3 53 33 lified. A.	147 Nelis

27th November

30th November

1	A. Nelis	Belgium	3 38 03	1,402	1 P. B. Elvstrom <i>Denmark</i> 3 14 59 1,402
2	J. Marvin	U.S.A.	3 38 44	1,101	2 A. Nelis <i>Belgium</i> 3 16 39 1,101
3	J. Vogler	Germany	3 38 45	925	3 J. Marvin <i>U.S.A.</i> 3 17 07 925
4	J. Snowden	Singapore	3 39 31	800	4 E. Bongers South Africa 3 17 30 800
5	R. Sarby	Sweden	3 39 57	703	5 K. H. E. Albury <i>Bahamas</i> 3 18 52 703
6	R. P. Creagh-	Gt. Britain and	3 40 02	624	6 A. Pelaschiar <i>Italy</i> 3 19 03 624
	Osborne	N. Ireland			7 R. Sarby Sweden 3 19 10 557
7	D. Poissant	France	3 40 12	557	8 R. P. Creagh- Gt. Britain and 3 19 22 499
8	P. B. Elvstrom	Denmark	3 40 13	499	Osborne N. Ireland
9	K. H. E. Albury	Bahamas	3 40 25	448	9 J. Vogler <i>Germany</i> 3 19 28 448
10	I. Chavrine	U.S.S.R.	3 40 36	402	10 B. R. W. Kirby <i>Canada</i> 3 19 31 402
11	J. Roderbourg	Brazil	3 40 45	361	11 J. Snowden Singapore 3 20 14 361
12	E. Bongers	South Africa	3 41 37	323	12 J. S. Payne <i>Ireland</i> 3 20 23 323
13	C. S. Ryrie	Australia	3 41 44	288	13 D. Poissant <i>France</i> 3 21 06 288
14	E. L. Berisso	Argentine	3 41 50	256	14 J. Roderbourg Brazil 3 21 25 256
15	W. Erndl	Austria	3 42 20	226	15 I. Chavrine <i>U.S.S.R.</i> 3 21 44 226
16	<ul> <li>A. Pelaschiar</li> </ul>	Italy	3 42 48	198	16 E. L. Berisso <i>Argentine</i> 3 23 36 198
17	B. R. W. Kirby	Canada	3 42 57	172	17 Maung Maung <i>Burma</i> 3 24 00 172
18	Maung Maung	Burma	3 45 03	147	Lwin
	Lwin				18 N. C. Bentley <i>Fiji</i> 3 24 40 147
19	N. C. Bentley	Fiji	3 45 28	123	C. S. Ryrie (Australia) and W. Erndl (Austria)
J	. S. Payne (Ireland	d) retired.			retired.

# 3rd December

			Finishing	
Place	Name	Country	Time	Pts.
			h. m. s.	
1	P. B. Elvstrom	Denmark	3 29 17	1,402
2	A. Nelis	Belgium	3 30 54	1,101
3	J. Marvin	U.S.A.	3 32 05	925
4	K. H. E. Albury	Bahamas	3 32 24	800
	W. Erndl	Austria	3 32 52	703
6	R. Sarby	Sweden	3 33 28	624
7	C. S. Ryrie	Australia	3 33 45	557
8	B. R. W. Kirby	Canada	3 33 55	499
9	J. Roderbourg	Brazil	3 34 10	448
10	A. Pelaschiar	Italy	3 35 15	402
11	J. Snowden	Singapore	3 35 25	361
12	D. Poissant	France	3 35 27	323
13	J. S. Payne	Ireland	3 35 55	288
14		U.S.S.R.	3 36 08	256
15	E. L. Berisso	Argentine	3 37 37	226
	N. C. Bentley	Fiji	3 41 02	198
17	Maung Maung		3 45 10	172
1,	Lwin	2	2 13 10	- / -
	L WIII			

J. Vogler (Germany), R. P. Creagh-Osborne (Gt. Britain and N. Ireland), and E. Bongers (South Africa) retired.

# 4th December

1	P. B. Elvstrom	Denmark		25		1,402
2	J. Marvin	U.S.A.		26		1,101
3	A. Nelis	Belgium	3	27	35	925
4	J. Vogler	Germany	3	28	00	800
5	E. Bongers	South Africa	3	28	10	703
6	R. Sarby	Sweden	3	28	35	624
7	K. H. E. Albury	Bahamas	3	28	46	557
8	A. Pelaschiar	Italy	3	28	58	499
9	R. P. Creagh-	Gt. Britain and	3	29	12	448
	Osborne	N. Ireland				
10	I. Chavrine	U.S.S.R.	3	29	16	402
11	B. R. W. Kirby	Canada	3	29	26	361
12	J. S. Payne	Ireland	3	30	14	323
13	E. L. Berisso	Argentine	3	30	32	288
14		Australia	3	30	35	256
15		France	3		56	226
16	J. Snowden	Singapore	3	32	06	198
17	Maung Maung	Burma	3	35	32	172
	Lwin	Burna				
18	N. C. Bentley	Fiji	3	35	47	147
V	V. Erndl (Austric	and J. Rode	rb	our	g (i	Brazil)
	red.	.,	-	(	J (-	
1011	104.					

## 5th December

1	P. B. Elvstrom	Denmark	3	20	52	1,402
2	A. Nelis	Belgium	3	21 -	45	1,101
3	J. Vogler	Germany	3	22	30	925
4	J. Marvin	U.S.A.	3	22	35	800
5	C. S. Ryrie	Australia	3	22	54	703
6	B. R. W. Kirby	Canada	3	23	07	624
7	R. Sarby	Sweden	3	23	39	557
8	I. Chavrine	U.S.S.R.	3	24	35	499
9	K. H. E. Albury	Bahamas	3	24	45	448
10	A. Pelaschiar	Italy	3	24	47	402
11	E. Bongers	South Africa	3	25	00	361
12	W. Erndl	Austria	3	25	18	323
13	J. Snowden	Singapore	3	25	20	288
14	J. Roderbourg		3	25	50	256
15	R. P. Creagh-		3	26	00	226
	Osborne	N. Ireland				
16	D. Poissant	France	3	26	38	198
17	N. C. Bentley	Fiji	3	27	32	172
18	Maung Maung		3	30	30	147
	Lwin					

E. L. Berisso (Argentine) and J. S. Payne (Ireland) retired.



Elvstrom of Denmark.



Medallists in the Finn Monotype. From left: Nelis, Elvstrom and Marvin.

#### FINAL **PLACINGS**

			26th Novem	ber	27th Novem		28th Novem	ber	30th Novem	ber	3rd Decem	ber	4th Decem	ber	5th Decem	ber	Total
Place	Name	Country	Points	Place	Points	Place	Points	Place	Points	Place	Points	Place	Points	Place	Points	Place	(6 Best Scores)
1 2 3 4 5 6 7 8 9 10 11 12 13 144 15 16 17 18 19	P. B. ELVSTROM A. NELIS J. MARVIN J. Vogler R. Sarby E. Bongers A. Pelaschiar B. R. W. Kirby K. H. E. Albury C. S. Ryrie R. P. Creagh- Osborne I. Chavrine D. Poissant J. Snowden W. Erndl J. S. Payne J. Roderbourg E. L. Berisso Maung Maung Lwin	Belgium U.S.A. Germany Sweden South Africa Italy Canada Bahamas Australia Gt. Britain and N. Ireland U.S.S.R. France Singapore Austria Ireland Brazil Argentine Burma	1,402 624 1,101  925 323 557 703 226 800 499 402 361 288 256 448 198 147 172	1 6 2 3 12 7 5 15 4 8 10 11 13 14 9 16 18 17	499 1,402 1,101 925 703 323 323 198 172 448 288 624 402 557 800 226  361 256 147	8 1 2 3 5 12 16 17 9 13 6 10 7 4 15  11 14	226  499 1,101 323 1,402 925 624 198 361 557 703 800 256 402 448  288 172	15  8 2 12 1 3 6 16 11 7 5 4 14 10 9  13 17	1,402 1,101 925 448 557 800 624 402 703  499 226 288 361 323 256 198 172	1 2 3 9 7 4 6 10 5 8 15 13 11 12 14 16 17	1,402 1,101 925  624  402 499 800 557  256 323 361 703 288 448 226 172	1 2 3 6 10 8 4 7 14 12 11 5 13 9 15 17	1,402 925 1,101 800 624 703 499 361 557 256 448 402 226 198 	1 3 2 4 6 5 8 11 7 14 9 10 15 16  11 	1,402 1,101 800 925 557 361 402 624 448 703 226 499 198 288 323  256 	1 2 4 3 7 11 10 6 9 5 15 8 16 13 12  14 	7,509 6,254 5,953 4,199 3,990 3,912 3,409 3,213 3,182 2,965 2,853 2,664 2,555 2,354 1,910 1,830 1,519 1,403 1,007
20	N. C. Bentley	Fiji			123	19	147	18	147	18	198	16	147	18	172	17	934

**POINTS SCORED**Finns.—1st, 1,402; 2nd, 1,101; 3rd, 925; 4th, 800; 5th, 703; 6th, 624; 7th, 557; 8th, 499; 9th, 448; 10th, 402 11th, 361; 12th, 323; 13th, 288; 14th, 256; 15th, 226; 16th, 198; 17th, 172; 18th, 147; 19th 123; 20th, 101.

# **DEMONSTRATIONS**

The general rules for the celebration of the Olympic Games provide that the Organizing Committee may add two demonstrations to the programme: (i) a national sport, (ii) a sport foreign to the organizing country. After careful consideration the Organizing Committee decided, in October, 1954, to stage Australian Football as the national sport and Baseball as the foreign sport.

#### **Australian Football**

The demonstration match was played at the Main Stadium on Friday, 7th December, at 4.10 p.m. The competing teams were one representing the Victorian Amateur Football Association and the other representing the Victorian Football League and the Victorian Football Association. All who took part were amateurs. Members of the teams were:—

#### V.A.F.A.

#### Combined V.F.L. and V.F.A.

J. D. Anderson	J. R. Hayes	*K. C. Marshall	R. A. Allsopp
A. G. Capes	M. Keogh	N. McNeill	D. Cordner (Captain)
R. Collins	W. M. Mitchell	V. H. Naismith	B. T. Collopy
G. W. Empey	I. Merrick	D. J. Plunkett	F. X. Dunin
R. C. Fenton-Smith	R. F. Pettigrove	J. S. Sassella	L. J. Dwyer
G. J. Gill	P. Rochow	D. T. Tobin	B. C. Edwards
*L. Grant	W. B. Thomas	K. E. Turner	R. A. Gabelich
J. N. Hannan	*R. W. Tindale	B. J. Walsh	B. J. Gaze
P. K. Harkness	L. J. Wakeling	J. B. Westacott	B. J. Gray
G. W. Hibbins (Captain)	L. E. Williams	K. Woolnough	*T. J. Hussey

<sup>\*</sup> Reserves,

The Australian game, incorporating features from both soccer and rugby but with some rules distinctly its own, is played on a grassed surface with an oval ball. The area is oval in shape, 150 to 200 yards in length and 120 to 170 yards in width; the area available for the demonstration was 170 by 145 yards.

A team consists of eighteen players, being three full forwards, three half-forwards, three centres, three half-backs, three full backs, and three players known as ruckmen who move over the entire field. Reserves, of whom there are two, can be used to replace injured players who cannot return after replacement.

Five Umpires control the game—one field (in sole control), two boundary and two goal Umpires.

The goal consists of an inner and outer pair of posts, a goal being scored from a ball kicked between the inner posts, earning six points; if kicked between the outer posts, a behind is scored, registering one point.

Australian Football is a winter game and has a considerable following throughout Australia, but most particularly in Victoria, where it is the major winter sport.

The game was played in the true amateur spirit, with abundance of vigour and speed, plenty of good kicking and high marking, system and other characteristics of Australian Football. The spectator participation which as outspoken "barracking" is such a marked feature of the game in Australia, was missing; this was to be expected, perhaps, as the game was played not so much to spectators of this kind as to overseas visitors, to demonstrate the finer points of the game. The demonstration, as such, did not suffer a whit from this lack of traditional Saturday atmosphere; it was soundly played, all members of the teams acquitting themselves with honour.

The match ended in a convincing win for the Victorian Amateur Football Association team. The scores, quarter by quarter, were :—

V.A.F.A. Team	Combined V.F.L. and V.F.A. Team.
1st Quarter— 6 goals 1 behind 37 points	1 goal 0 behinds 6 points
2nd Quarter— 9 goals 4 behinds 58 points	6 goals 0 behinds 36 points
3rd Quarter— 11 goals 8 behinds 74 points	6 goals 2 behinds 38 points
Final— 12 goals 9 behinds 81 points	8 goals 7 behinds 55 points

During the game, an expert interesting commentary was broadcast, explaining the rules as interpreted by the Umpire. This commentary was of the highest value to those who had hitherto been strangers to the game.

#### Baseball

A demonstration of America's national game, Baseball, was staged.

Baseball in Australia dates from the days before the Federation of the Australian Colonies in 1900. The first recorded game was played in Victoria as early as 1857. Regular competition did not begin until 1889, the year in which the first Australian inter-colonial match between South Australia and Victoria was played. Since that year, these series have gone steadily ahead; five of the six States of the Australian Commonwealth are now affiliated with the Australian Baseball Council and take part in the Australian Baseball Championship series, which is played in the several States in annual rotation.

When Baseball was selected for demonstration an invitation was sent through the United States Ambassador to Australia for an American amateur team to take part, and the U.S. Far East Command was instructed to select and send a team.

The United States side was fully representative of the Services in the Far East Command and was also the first all-American team ever to visit Australia.

#### Members of the respective teams were :—

#### United States.

Colonel Leonard A. Weissinger (Officer-in-Charge)

Staff Sergeant Walter Koziatek Tech. Sergeant Vane Sutton 1st Lieutenant Anthony Denicole

Corporal Joe Belack Seaman Joseph Poglajen

Airman 2nd Class Garethe Methvin Private 1st Class Rudolph Martinez

1st Lieutenant John Clement
2nd Lieutenant Ken Cochran
Private 1st Class Ken Lowe
Lieutenant Floyd Lasser
Private 1st Class Alvin Pfeffer
2nd Lieutenant John Riley
Private George Zucca

Seaman Apprentice Tom Black Airman 2nd Class Jesse Finch Private 1st Class Richard Griesser 1st Lieutenant W. Bruce Holt 2nd Lieutenant Ben Dolson

#### Australia.

Reg Darling (Manager)

Eddie Moule
Peter Box
Robert Teasdale
Max Lord
Barry Wappett
Colin Payne
Ken Smith

Neil Turl Norman Tyshing Ken Morrison Norman White Peter McDade John Langley

Max Puckett

Neville Pratt Ross Straw

The day of the demonstration, Saturday, 1st December, was one of perfect southern Australian summer, with clear sunny weather and a temperature about 85 degrees—perfect Baseball conditions. The ground at the Main Stadium was likewise ideal for play. Fast and thrilling play delighted the spectators who were especially appreciative of the performance of the United States team, which was of exceptionally high standard.

The game commenced at 12.30 p.m., the United States batting first, and, in the opening inning, three hits from Finch, Pfeffer and Holt produced two runs. Australia failed to score in its turn at bat, and, in the second inning, the United States also failed to score. Australia opened its account in the second when White crashed a long home run over right field. In the first half of the third inning, a smash for a full circuit by Sutton, with bases loaded, produced four runs, to give the visitors a 6 to 1 lead, as Australia was shut out in the equal inning. Neither side scored in the fourth, but the United States went further ahead in the next inning when two hits followed two fielding errors and two more runs were scored. Australia got one run back in the equalizer when Tyshing scored after reaching first on a hit to left field, Pratt driving in the run. United States scored three more runs in the first half of the sixth from three hits, and Australia went into the last half of the inning trailing 11 runs to 2 runs—a hopeless position—but a fight back brought three runs to Australia.

Final Scores:—United States 2 0 4 0 2 3—11

Australia 0 1 0 0 1 3— 5

# CLOSING CEREMONY

The basis of planning for the Closing Ceremony fell into the same broad categories as for the Opening Ceremony—the March, the Music of bands and choirs, the Ceremonial and the Flame—but in every case having less detail and requiring far less rehearsal. There was, in fact, no rehearsal except for the music and for extinguishing the flame. Timing presented some difficulty. As the Closing Ceremony was scheduled to take place immediately after the football final, it was not possible to lay down firm timings because of the likelihood of a draw at the end of the normal term for the match—it might have been necessary to play "extra time". A week before the ceremony firm timing was requested, particularly for the broadcasting and telephoning for which fixed times had to be booked in advance. Times could be given only approximately, with a warning that they might be subject to delay up to, say, half an hour. This delay, had it occurred, would have presented difficulties in timing world broadcasts and in filing despatches to catch newspaper editions.

Thought had to be given to the note on which the ceremony was to close. The fact that the choir was to sing was defined, but nothing had been decided about the choral item until a few months before the Games, when the suggestion was made by Sir Bernard Heinze, conductor of choir and band, that *Waltzing Matilda*, which has become something of an Australian national song, should be adapted and rendered by the choir as a *Song of Farewell* as the *Londonderry Air* had been in 1948. William Tainsh, an Australian poet, was accordingly invited to write appropriate words to the air of *Waltzing Matilda* to be sung during the march out to the accompaniment of music by the Royal Australian Air Force band. This he did and the verses were adopted. The words, were:—

"Homeward, homeward, soon you will be going now; Momok wonargo or a go-yai,\*

Joy of our meeting, pain of our parting,

Shine in our eyes as we bid you good-bye.

Good-bye, Olympians; good-bye, Olympians, (On comes the evening, west goes the day.) Roll up your swags and pack them full of memories, Fair be the wind as you speed on your way.

Blessings attend you, Fortune befriend you, All good go with you over the sea. May the song of our fathers—" Will ye no' come back again?" Sing in your hearts thro' the years yet to be.

Come to Australia, back to Australia, (Mist on the hills and the sun breaking through) With the sliprails down and the billy boiling merrily, Wide open arms will be waiting for you."

<sup>\*</sup> Aboriginal words meaning "Farewell, brother. By and by come back ".



Three examples of Army co-operation. The saluting guns, the band and the name board bearers were all supplied by the Australian Military Forces.

Naturally, the choir and band needed to be rehearsed. Of the remainder of the ceremony the only part which occasioned concern was extinguishing the flame. The supply of gas was held in containers some 20 feet removed from the cauldron itself and in the pipes between the bottles of gas and the cauldron a pressure was built up which, when turned out at the source, would take some time to die in accordance with precedent. No other part of the programme rated a rehearsal. Instructions were issued accordingly on the basis of the ceremony as performed at the Games of previous Olympiads.

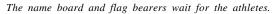



The parade takes up almost the entire straight.

It was originally intended that there should be only flag bearers and name board bearers in the entry and exit marches for the Closing Ceremony—that is, only two people for every team. Two or three days before the ceremony however, a suggestion had been freely discussed that the athletes and officials should be asked to take a more active part in the Closing Ceremony. This required the sanction of the International Olympic Committee, and the co-operation of all concerned. It was not until mid-day on the day before the ceremony that the organizers were instructed that, if sufficient nations undertook to parade their athletes and officials who were available, arrangements should be made for them to parade in the Closing Ceremony. At such short notice, this course naturally presented obstacles. All Chefs de Mission were promptly invited to a meeting to take place in the Village that evening. Unfortunately, not all were able to attend but those who did were in wholehearted accord that the athletes and officials should play a leading role in the Closing Ceremony, and undertook to co-operate. With no possibility of being able to arrange precise procedure as for the Opening Ceremony, they

foresaw difficulties which nevertheless, in the long run, proved to be largely non-existent. They could not, for instance, marshall the competitors since no marshalling area was available. The area which had been used on Opening Day was already bespoken for other purposes and the barricades had been dismantled. A small space had by good fortune been retained adjacent to the Main Stadium from which the fencing had not been removed and here, with the addition of some temporary barriers, a small area was arranged in which to marshal the parade.

Transport was not on hand to bring everyone from the Village in one convoy. The organizers had to be content with the existing transport and the teams travelled not in one convoy, but in a series. Since there was keen interest in the football final, it was decided to seat the team members in the competitors' stand until the conclusion of the match approached and then to move them into the marshalling area. As the football was interesting up to the





very last moment of play, the competitors were somewhat reluctant to leave their seats, but they did so and the procession was marshalled and ready to enter the ground on time, members of all teams that were represented massed in one group. To arrange markers or markings on the ground was not practicable but it was arranged that eight Australian athletes should lead the parade. Set up purely as an expedient this was the subject of criticism afterwards. Perhaps had time allowed, a more satisfactory course could have been followed, but time being the essence, the organizers necessarily sought contestants to whom explanations could be made most easily, promptly and clearly and used them as markers.

Before the football opened, the choir and the Royal Australian Air Force band were placed in the position they had occupied for the Opening Ceremony—immediately opposite the Royal Box and the rostrum. The moment the match ended, the Army massed bands entered and took up position in the centre of the ground, ready to play-in the march. At the same time the rostrum, the one which had been used before but now equipped with two wings to accommodate additional participants in the ceremony, was set up. To add to the spectacle, the guns for the salute were driven on to the arena. These preparations were only a matter of moments. Once they were executed, the Victory Ceremony for the footballers was performed.

The flag bearers form a semi-circle around the rostrum as Mr. E. von Frenckell delivers the Olympic flag to Mr. Brundage. Trumpeters of the Royal Australian Air Force band wait to play the "Retreat".





Mr. Brundage hands the Olympic flag to the Lord Mayor of Melbourne for safe custody until 1960.

The bearers of the name boards and the flags now marched in from the parade entry. Making a three-quarter circuit of the track and then turning on to the grass, they occupied the entire parade frontage as they did for the Opening Ceremony. As soon as they were in position, the parade of the athletes entered, made an almost complete circuit of the track, then came up the centre of the arena and turned right, facing the rostrum. The reception given to this unexpected parade was as moving as it was spontaneous. Mr. Brundage, Mr. Kent Hughes and Sir Frank Selleck, Lord Mayor of Melbourne, advanced to the rostrum while the flag-bearers formed a semi-circle around them. Mr. E. von Frenckell, representing the City of Helsinki, carried on to the arena the International Olympic Committee's ceremonial flag. The Greek National Anthem was played and the Greek flag raised on the right-hand flag-pole; the Australian National Anthem was played and the Australian flag raised at the left. Mounting the rostrum, Mr. Brundage delivered his closing remarks:

"In the name of the International Olympic Committee I offer to Her Majesty Queen Elizabeth, to her husband His Royal Highness the Duke of Edinburgh, to His Excellency Governor-General Field-Marshal Sir William Slim, to His Excellency







All eyes were on the flame as it slowly died.

Governor Sir Dallas Brooks, to Prime Minister Menzies, to Premier Bolte and to the people of Australia, to Lord Mayor Selleck and the Council of the City of Melbourne and to the Organizing Committee of the Games our deepest gratitude.

I declare the 1956 Olympic Games closed and in accordance with tradition I call upon the youth of all countries to assemble four years from now at Rome, there to celebrate with us the Games of the XVII Olympiad. May they display cheerfulness and concord so that the Olympic torch will be carried on with ever greater eagerness, courage and honour for the good of humanity throughout the ages."

Mr. von Frenckell handed the Olympic flag to Mr. Brundage who passed it to the Lord Mayor of Melbourne to be kept in safe custody until the next Games. The *Retreat* was played by the trumpeters of the Royal Australian Air Force band—the echo of the call and the flicker of the flame died together.




The Olympic flag is slowly lowered. The Australian, Greek, and Italian flags can be seen on the Scoreboard.

The *Olympic Hymn* was sung by the choir while the Olympic flag which had been flying in the arena was slowly lowered and carried out by six sergeants of the Australian Army. They carried the flag at the slow march along the whole face of the parade and as they reached the end, broke instantly into march time. The salute of guns had meanwhile been fired at intervals to synchronize with the slow march, the last gun as quick march commenced.



The flag is borne away and out of the Stadium.





From left—The Hon. W. S. Kent Hughes, Mr. Avery Brundage, Sir Frank Selleck, and Mr. E. von Frenckell leave the Arena.

The bearers of the name boards and the flags abruptly turned right and marched behind the Olympic flag and so out of sight. They were followed by the athletes, moving as one to the *Song of Farewell* which was taken up by the whole throng, many singing maybe a little unsteadily from the upsurge of sudden emotion. Athletes from all nations inter-mingled, some of them walking rather than marching out of the vast Stadium to the lingering lilt of the old bush air and its cry of *Good-bye, Olympians*; *Good-bye, Olympians* followed by *Will ye no' come back again*?, taken up, still with that emotional tremor in their voices, by the scores of thousands of spectators. The last athlete walked out of the arena. The last bars of the music ceased with scarcely an echo.

The only figures left on the arena in the failing light were those of the Army massed bands. They marched out in silence, not playing. The arena was at once like an ant-hill with spectators filled with a desire for one last look at the track, one last contact with so memorable a scene.

The Games were over but the crowd lingered.



## INDEX OF COMPETITORS

(Date of birth, where available, is given after name of country.)

Α

Aasnaes, Hans Norway 1902. Shooting

—clay pigeon
Abadie, René France 1935. Cycling road race

Abadjiev, Ivan Nikolov Bulgaria 1932.

Weightlifting—lightweight 67½ kg. **Abdul Kadir, Nooristani** *Afghanistan*. Hockey

Abdullah, H. A. Hamid Singapore.

Abernethy, Moira South Africa 1939. Swimming—100 m. backstroke—4 x

100 m. relay, women **Abrams, John Charles** New Zealand
1934. Hockey

Achten, Roger Belgium 1927. Fencing —epee, individual and team
Achurch, James Dudley Australia 1928.

Athletics—javelin

Adleat, Alberto Philippines 1934. Boxing
—bantamweight 54 kg.

Agostini, Michael Trinidad
Athletics—100 m.—200 m.

Agueev, Victor U.S.S.R. 1936. Swim-

Ahlund, Gustav Rune Sweden 1930.
Athletics—5,000 m.—10,000 m.
Ahmad, M. Z. Pakistan. Shooting—free pistol—small bore, prone and three positions.

three positions

Ahmad Shah, Abouwi Afghanistan.

Hockey

Ahmed Husain *India* 1932. Football Ahn, Young Sik *Korea*. Basketball Ahrens, Marlene *Chile* 1933. Athletics

—javelin, women Åhsman, Thorner G. E. Sweden 1931. Boxing—heavyweight over 81 kg. **Ahumada Rodriguez, René** *Mexico* 1935.

Athletics—100 m.—200 m. Aihara, Nobayaki Japan 1934. Gymnastics

Aikman, Michael Hirst Australia 1933.

Rowing—eights **Ajado, Edward Alabi** Nigeria 1928.

Athletics—100 m.—4 x 100 m. relay **Ajit Singh** India 1931. Athletics.

high jump

Akagi, Kangi Japan 1933. Athletics—
200 m.—400 m.—4 x 100 m. relay
4 x 400 m. relay

Akbas, Huseyin Turkey 1932. Wrestling
—free style—flyweight 52 kg.
Akhtar, Husain Pakistan. Hockey
Alam, Noor Pakistan. Hockey
Alard, Pierre France 1937. Athletics.

Albury, Kenneth H. E. Bahamas 1920.

Yachting—Finn **Alexandrov, Konstantin** *U.S.S.R.* 1920.

Yachting—5.5 m. **Alexeev, Lev.** *U.S.S.R.* 1926. Yachting

-5.5 m.

Alichev, Ussein Mehmedov Bulgaria 1924. Wrestling—Greco-Roman and free style-heavyweight over 87 kg.

Allday, Peter Charles Great Britain and Northern Ireland 1927. Athletics.

hammer throw Allday, Suzanne Great Britain and Northern Ireland 1934. Athletics shot put-discus, women

Allen, Ian Australia 1938. Rowingfour-oars with cox

Allen, Lee Dale U.S.A. 1934. Wrestling —free style—bantamweight 57 kg. **Allsopp, Edward James** Australia 1926. Athletics—20 km. road walk—50 km. road walk

Almada Félix, Antonio Mexico 1931. Modern Pentathlon

Almqvist, Ingrid Margareta Sweden 1927. Athletics—javelin, women Amato, Antonio Italy 1934. Rowing

eights Amiragov, Slava U.S.S.R.1926. Rowing

Amu, Abdul-Karim O. Nigeria 1933. Athletics—400 m.—4 x 100 m. relay **An, Byoung Suk** *Korea*. Basketball **Anant Ram,** *India* 1932. Gymnastics

Anastasescu, Mircea Rumania 1931. Canoeing—1,000 m. K-2

Canoeing—1,000 m. K-2

Anderberg, Olle Henrik M. Sweden
1919. Wrestling—Greco-Roman and
free-style—lightweight 67 kg.

Andersen, Christian Jens Denmark 1929.

Poving middleweight 75 kg.

Boxing—middleweight 75 kg. **Anderson, Colin** *Australia* 1912. Shoot-

ing—running deer
Anderson, David Rollo Australia 1932. Rowing—four-oars without cox **Anderson, Karen Linnea** *U.S.A.* 1938.

Athletics—javelin, women **Anderson, Paul** E. *U.S.A.* 1932.

Weightlifting—heavyweight over 90

Andersson, Karl-Ivan Sweden 1933.

Cycling-road race Andersson, Lennart Sweden. Rowing

-eights Andersson, Rune Ivar C. Sweden. Row-

ing—eights
Andre, Nicholas South Africa 1934.

Boxing—welterweight 67 kg.

Andre, William Jules U.S.A. 1931.

Modern Pentathlon

Andreson, Cyril Roman Denmark 1929.

Yachting—dragon

Androssov, Guennadii U.S.S.R. 1939.
Swimming—1,500 m. free style

Anglesio, Giorgio Italy 1922. Fencing

—epee, team
Anthony, Donald William J. Great
Britain and Northern Ireland 1928.

Athletics—hammer throw **Antic, Sava** *Yugoslavia* 1930. Football

Antoch, Eduard Czechoslovakia. Row--eights

Antonelli, Cosimo Italy 1925. Swimming—water polo

Antonescu, Constantin Rumania 1923. Shooting—free rifle—small bore rifle, prone and three positions **Antonov, Anatolii** *U.S.S.R.* 1934. Row-

ing—eights

Antonsson, Hans Bertil A. Sweden 1921. Wrestling—Greco-Roman— light-heavyweight 87 kg.

Anwar, Ahmad Pakistan. Hockey Aoki, Yukiyoshi Japan 1934. Swimming—1,500 m. free style

Aparicio, Jaime Colombia 1929. Athletics-400 m.-400 m. hurdles-4 x 400 m. relay

Ara, Virgilio Cuba 1936. Rowing.

four-oars with cox **Arabani, Dakula** Philippines 1938. Swimming—100 m. free style—4 x 200 m. relay

Arai, Riichi Japan 1933. Basketball
Aranda Rojas, Gilda Mexico 1937.
Swimming—400 m. free style, women
Araya, Pedro Chile 1925. Basketball
Arcales, Nicolas Philippines 1915.
Wrestling—free style—middleweight

Archer, David Douglas Great Britain and Northern Ireland 1928. Hockey Arere, Anentia Kenya 1931. Athletics -5,000 m.

Argenton, Anesio Brazil 1931. Cycling —1,000 m. time trial—1,000 m. scratch

Arifin, Indonesia. Football Arkhipov, Andrei U.S.S.R. 1931. Row-

ing—four-oars with cox Armitage, Heather Joy Great Britain and Northern Ireland 1933. Athletics—100 m.—200 m.—4 x 100 m.

relay, women Armitage, Norman C. U.S.A. 1907.

Fencing—sabre, team

Armstrong, Ivan Desmond New Zealand
1928. Hockey

Arndt, Horst Germany 1934. Rowing

-pair-oars with cox

Arnold, Donald John Canada 1935.

Rowing—four-oars without cox **Aronsson, Ivar Mauritz** *Sweden*. Rowing-four-oars with cox-eights

Arthur, George Australia 1925. Foot-

Ami, Noel Malaya. Hockey

Asai, Tadashi, Japan 1935. Wro-free style—flyweight 52 kg.

Ashenfelter, Horace U.S.A. 1923. letics—3,000 m. steeplechase

Ashraf, Muhammad Pakistan Ath-

1927 Wrestling—free style, lightweight 67

Aslam, Muhammad Pakistan 1924. Athletics—marathon

Asplund, Karl Birger Sweden 1929. Athletics—hammer throw

Asselin, Roland George A. Canada
1917. Fencing—foil, individual—
epee, individual—sabre, individual
Astakhova, Polina U.S.S.R. 1936.

Gymnastics, women

Atan, Adil Turkey 1929. Wrestling—Greco-Roman, light-heavyweight— Atan, Adıl Turkey 1929. Wicsung—Greco-Roman, light-heavyweight—free style, light-heavyweight 87 kg.

Atanassov, Atanas Vassilev Bulgaria 1935. Basketball

Atif, M. H. Pakistan. Hockey

Atli, Ismet Turkey 1931. Wrestling—middleweight—free

Greco-Roman, middleweight—free

style, middleweight 79 kg. **Ats, Jenó** *Hungary* 1936. Swimming

—200 m. butterfly—400 m. free

style—4 x 200 m. relay

Auer, Ilkka Kullervo Finland 1930. Athletics—3,000 m. steeplechase Austrin, Benkt Adolf Sweden 1909.

Shooting—running deer

Avellan, Isabel Ercilla Argentine 1933. Athletics-discus, women

**Aw, Chukee** Burma 1926. Weight. lifting—bantamweight 56 kg. **Axelrod, Albert** *U.S.A.* 1921. Fencing -foil, individual and team

Ayala Ferreira, Americo Brazil 1934. Weightlifting—lightweight 67½ kg. Ayrault, Arthur D. Jnr. U.S.A. 1935.

Rowing—pair-oars with cox **Ayub, Muhammad** *Pakistan* 1932. letics—discus

Azarian, Albert U.S.S.R. 1929. Gym-

Aziz, Abdul Pakistan 1924. Athletics —200 m.—4 x 100 m. relay Aziz, Abdul Pakistan 1935. Wrestling —free style, flyweight 52 kg.

Aziz, Syed Khaja India 1929. Football

Baba, Yutaka Japan 1934. Swimming -springboard diving—high diving Babol, Ulpiano Philippines 1936. Swimming-400 m. free style-4 x 200 m. relav

Bachachkine, Anatolii U.S.S.R. 1924. Football

Backus, Ronald Great Britain and Northern Ireland 1922. Yachting dragon

Bacik, Ladislav Czechoslovakia 1933. Swimming—100 m. backstroke Badion, Carlos Philippines. Basketball

Badita. **Alexandra** Rumania 1937. Swimming—water polo

Baetens, Robert Belgium 1930. Rowing

—pair-oars without cox **Baghbanbashi, Ali** *Iran* 1924. Athletics -marathon

Baidinger, Anna-Stina Sweden diving, Swimming — springboard women

Baik, Do Sun Korea 1930. Boxing-

lightweight 60 kg.

Baikam, Kasem Thailand. Football
Bailey, James John Australia 1929. Athletics—800 m.

Baillie, David Canada 1928. Weight. lifting—heavyweight over 90 kg. **Bainbridge, Beverley Ann** Australia
1940. Swimming—100 m. butterfly,

women

Bajaj, Sri Chand India 1934. Swim-

ming—100 m. free style **Baker, Walter T.** *U.S.A.* 1931. Athletics—100 m.—200 m.—4 x 100 m.

Bakhshish Singh India 1925. Wrestling —free style, middleweight 79 kg. Bakhteyar Gul, Mangal Afghanistan.

Bakshi, Ámit Singh *India* 1936. Hockey Bakshish Singh India 1929. Hockey Balandine, Lev U.S.S.R. 1934. Swimming—100 m. free style

Balaram, Tulsidas India 1937. Foot-

Balas, Iolanda Rumania 1936. letics—high jump, women **Balavadze, Vakhtang** *U.S.S.R.* 1927.

Wrestling—free style, welterweight

73 kg. **Balbir Singh** *India* 1924. Hockey **Balboa Valtierra, Guillermo** *Mexico*1930. Weightlifting—lightweight 67½

**Baldini, Ercole** *Italy* 1933. Cycling. road race

Baldwin, Guillermo Peru 1910. Shooting—free rifle

Baldwin, Maxwell Allen Australia 1928. Canoeing—10,000 m. K.1 **Baliaev, Boris** *U.S.S.R.* 1933. Ath-

letics—shot put

Balkishan Singh India 1933. Hockey Ballieux, Andre Belgium 1933. Ath-,500 m. letics-

Ballod, Valentina U.S.S.R. 1937. Athletics—high jump, women

Balodis, Vesmonis 1933. Australia Athletics—discus

Balthazár, Lajos Hungary 1921. Fencing—epee, individual and team Baltzer, Christian France 1936. Basket-

ball Banchi, Alvaro Italy 1925. Rowing pair-oars without cox

Shooting—small bore, three positions

Banerjee, Pradip Kuma India 1936.

Football

Banerjee, Samar India 1932. Football Banks, Bruce Bernard Great Britain and Northern Ireland 1918. Yacht-

ing—star Bantum, Kenneth O. U.S.A. 1935

Athletics—shot put **Bantz, Helmuth** *Germany* 1921. Gymnastics

Bar, Andre Belgium 1935. Cycling—4,000 m. pursuit
Barabani, Bruno Brazil 1932. Weight. lifting—middleweight 75 kg.
Baraldi, Gianfranco Italy 1935. Athletics—800 m.—1,500 m.

Baranowski, Zenon Poland 1930. Athletics—4 x 100 m. relay

Baranya, István Hungary 1931. Wrestling—Greco-Roman, flyweight

**Barber, Sara** Canada 1941. Swimming —100 m. backstroke—100 m. butterfly -4 x 100 m. relay, women

Barberis, Verdi Australia 1928. Weight. lifting—lightweight 67½ kg. **Barblett, Alan James** Australia 1929.

Hockey Barbu, Ion Rumania 1930. Athletics –20 km. road walk—50 km. road

Bark, Dong Chai Korea 1930. Weight. lifting—middle-heavyweight 90 kg.

Barnard, Johan Hendrickus South Africa 1930. Athletics—marathon Barretto, Rafael Philippines. Basket-

Baronda, Ciriaco Philippines 1934.

Athletics—high jump

Barrientos, Claudio Chile 1935. Boxing
—bantamweight 54 kg.

Barron Serrano, Blanca Luz Mexico
1937. Swimming—100 m. free style, women

Bartenev, Leonid U.S.S.R. 1933. letics-100 m.-200 m.-4 x 100 m. relay

**Barthel, Josy** *Luxembourg* 1927. Athletics—1,500 m.

Barton, Roslyn Australia 1938. Swimming — springboard diving — high diving women

Bartonjo Rotich Kenya 1938. At letics—400 m.—4 x 400 m. relay

Bas, Maurice France 1935. Rowing-

Basel, Edgar Germany 1930. Boxing —flyweight 51 kg.
Bashay Feleke Ethiopia 1920. Athletics

-marathon

Bashir, Muhammad Pakistan Weightlifting—featherweight 60 kg.

Batchelor, Warner Stanton Australia

1934. Boxing—flyweight 51 kg. **Bath, Robert** Australia. Boxing—bantamweight 54 kg. **Battista, Eric** France 1933. Athletics

—hop, step and jump **Baudoux, Bernard** France 1928. Fenc-

ing—foil, team **Baugh, Frederick** 

Baugh, Frederick Australia 1925. Weightlifting—middleweight 75 kg. Bayene Ayanew Ethiopia 1936. Ath-letics—400 m.—800 m.—4 x 400 m. relay

Bayrak, Mithat Turkey 1929. Wrest-ling—Greco-Roman, welterweight 73

Beattie, Edward Canada 1934. Boxing —lightweight 60 kg. **Beaumont, John H. Jnr.** *U.S.A.* 1924.

Shooting—silhouette

Beck, Krzysztof Poland 1930. Weight.

lifting—middleweight 75 kg. **Becker, Joseph H.** *U.S.A.* 

Cycling—road race

Beckert, Lothar Germany 1931. Ath-

letics—marathon **Beckitt, Gerganyia** Australia 1940. Swimming—100 m. backstroke, women

Becklean, William R. U.S.A. 1936. Rowing—eights **Beckner, John G.** *U.S.A.* 1930. Gym-

nastics Beckner, Richard A. U.S.A. 1927.

Gymnastics Beech, Enrique Philippines 1920. Shoot-

ing—clay pigeon

Beer, Donald A. E. U.S.A. 1935.

Rowing—eights **Begliakova, Irina** U.S.S.R. 1933. Athletics—discus, women

Behrendt, Wolfgang Germany

Boxing—bantamweight 54 kg Bekele Haile Ethiopia 1927. A

—4 x 100 m. relay **Bekker, Daniel Wepener** South Africa
1932. Boxing—heavyweight over 81

Belada, Boris Aloisio Argentine 1920.

Yachting—dragon **Bell, Allen** C. U.S.A. 1933. Cycling— 1,000 m. time trial—4,000 m. pursuit Bell, Gregory C. U.S.A. 1930. Athletics—long jump
Bello, Duarte M. de A. Portugal.

Yachting—star enedek, Gábor

Benedek, Gábor Modern Pentathlon Hungary

Benfield, Angus Fred Australia 1937. Rowing—eights Benner, Huelet Leo U.S.A.1917.

Shooting—free pistol

Bennett, Audrey Ethel Great Britain
and Northern Ireland 1936. Athletics

—high jump, women **Bennett, John D.** *U.S.A.* 1930. Ath-

letics—long jump

Bennett, Peter Australia. Swimming water polo

Bentley, Nesbit Chris. Fiji 1929. Yacht-

Bercht, Rolf Fernando Brazil 1925.

Yachting—12 sq. m. **Bergamini, Giancarlo** *Italy* 1926. Fencing—foil, individual and team

Berger, Issac *U.S.A.* 1936. lifting—featherweight 60 kg. Bergersen, Rolf *Norway* 1906. Weight.

Shooting—running deer

Berggren, Evy Sweden 1934. Gymnastics, women

Berisso, Esteban Luis Argentine 1937.

Yachting—Finn Berkes, Gyuláné Hungary 1931. Canoe-ing—500 m. K-1, women

Berkoutov, Alexandra U.S.S.R. 1933. Rowing—double sculls Berlin, Per Gunnar Börje Sweden 1921.

Wrestling—Greco-German, welter-weight—free style, welterweight 73 kg. **Bernal Rugeles, José I.** *Venezuela* 1927.

Shooting—free pistol

Bernard, Jean-Claude France 1933. Athletics—110 m. hurdles

Bernedo, Rufino Chile 1926. Basketball Bernoth, Carole Estelle Australia 1938. Athletics—high jump, women Bernsten, Ole Valdemar H. Denmark

Yachting—dragon 1915.

Bertinetti, Franco Italy 1923. Fencing -epee, team

**Bertoni, Letizia** *Italy* 1937. Athletics —200 m.—4 x 100 m. relay, women Berzsenyi, Barnabás Hungary 1918. Fencing—epee, team

Bessedina, Nila U.S.S.R. 1935. Athletics—80 m. hurdles, women **Bestaev, Alimbeg** *U.S.S.R.* 

1936. Wrestling—free style, lightweight 67

Betsa, Iosif *U.S.S.R.* 1929. Football Beugnot, Jean-Paul *France* 1931. Basketball

Bhola, Raghbir Singh India 1927. Hockey

Bialas, Czeslaw Poland 1931. Weight. lifting—middle-heavyweight 90 kg. Bianchi, René France 1934. Cycling—

4,000 m. pursuit

**Bielenberg, Ludwig** Germany 1930. Yachting—5.5 m.

Bielle, Roger France 1928. Wrestling —Greco-Roman, featherweight 62 kg.—free style, lightweight 67 kg. **Bignell, Robert Francis** Australia 1922.

Football

Bildstein, Emil Germany 1931. Swimming—water polo
Bim, Jaroslav Czechoslovakia. Gym-

nastics Biogradlic, Ibrahim Yugoslavia 1931.

Football

Birabongse Bhanubandh (Prince) Thailand 1914. Yachting—star Bispo dos Santos, Edson Brazil 1935.

Basketball

Bissett, Ronald Canada 1931. Basketball

Black, E. Newbold U.S.A. 1929 Hockey

Blackall, Jasper Ray Great Britain and Northern Ireland 1920. Yachting-12 sq. m.

Blackburn, Brian Reginald Australia 1928. Gymnastics

Blackney, Ronald Leslie Australia 1933. Athletics—3,000 m. steeplechase

Blair, Peter Steele U.S.A. 1932. Wrestling-free style, light-heavyweight 87

Blando, Gabriel Colombia 1925 Fenc--foil, individual and team

Blasinski, Kazimierz Poland. Rowing -four-oars without cox

Bleeker, Horst Germany 1938. Swimming-100 m. free style-4 x 200 m. relay

Blick, Raymond Charles Great Britain and Northern Ireland 1930. Canoeing—1,000 m. K-2—10,000 m. K-2 Blixen, Carlos Uruguay 1936. Basket-

Bluvass, Zoia U.S.S.R. 1936. Swim-

ming—springboard diving, women

Boa, Gilmour Stuart Canada 1924.
Shooting—small bore, prone and

Bochenek, Jan Poland 1931. Weight. lifting—middleweight 75 kg.

Bode, Wilfried Germany 1929. Swim-

ming—water polo **Bódi, Janos** *Hungary* 1932. Modern

Pentathlon

Bodó, Andrea Hungary 1934. Gym-

nastics, women **Bogdanov, Anatolii** *U.S.S.R.* Shooting—small bore, prone and three positions

Bogdanov, Leonid U.S.S.R. 1927. Fencing—sabre, team

Bogdanovskii, Fedor U.S.S.R. 1930. Weightlifting—middleweight 75 kg. Bohlin, Folke Sweden. Yachting dragon

Bolteux, Jean France 1933. Swimming —400 m. free style—4 X 200 m. relay—1,500 m. free style

Bolotnikov, Petr U.S.S.R. 1930. Athletics—5,000 m.—10,000 m.

Bolvari, Antal Hungary 1932. Swimming—water polo

ming—water polo **Bombarda, Wilson** *Brazil* 1930. Basket-

Bonas, Clive Venezuela 1934. Athletics

—100 m.— 4 x 100 m. relay **Bonas, Spyridon** *Greece* 1932. Yachting −12 sq. m.

Bonas, Styianos Greece 1930. Yachting -12 sq. m.

Bond, Graham Australia 1937. Gym-

**Bondarenko, Dmitrii** U.S.S.R. 1936. Athletics—long jump Bonfietti, Angelo Brazil 1926. Basket-

Bongers, Eric South Africa 1934.

Yachting—Finn

Bonino, René France 1930. Athletics —100 m.—4 x 100 m. relay Bonus, Federico Philippines 1936. Box-

ing—flyweight 51 kg. **Bordi, Ivan** *Rumania* 1938. Swimming —water polo

orissov, Edouard U.S.S.R. Boxing—welterweight 67 kg. Borissov, 1934

U.S.S.R. Vassili 1922 Borissov, Shooting — free rifle — sm prone and three positions Borkowsky, Rainer German Rowing—pair-oars with cox - small bore,

Germany 1942.

Boros, Otto Hungary 1929. Swimming -water polo

Borriello, Michelangelo Italy Shooting—silhouette 1909 Bortel, Walter Austria 1926. Cycling

—4,000 m. pursuit—road race Borwick, Nancy Australia 1938. letics—long jump, women

Bosáková, Eva Czechoslovakia. Gymnastics, women

Bossy, George Walter Canada 1927. Canoeing—1,000 m. C-1 Botchkarev, Arkadii U.S.S.R. 1931.

Basketbáll

Botchkareva, Irina U.S.S.R. 1935. Athletics—4 x 100 m. relay, women Botella Medina, Juan Mexico 1941. Swimming—springboard high diving

Botev, Gratsian U.S.S.R. 1928. Canoeing—1,000 m. C-2—10,000 m. C-2 **Both, Maria** *Rumania* 1941. Swimming

—100 m. backstroke, women **Boukhantsov, Kim** *U.S.S.R.* 1931. letics—discus

Boukharine, Guennadii U.S.S.R. 1929. Canoeing—1,000 m. C-l—10,000 m.

Boulatov, Vladimir U.S.S.R.Athletics—pole vault

Bouldakov, Igor U.S.S.R. 1932. ing—pair-oars without cox **Boushka, Richard J.** U.S.A.

Basketball

Bowden, Donald P. Athletics—1,500 m.

Bowker, David George Great Britain and Northern Ireland 1922. Yachting –5.5 m.

Box, Kenneth James Great Britain and Northern Ireland 1930. Athletics

—100 m.—4 x 100 m. relay **Boyd, Ian Hugh** Great Britain and Northern Ireland 1933. Athletics—

Boyd, James Felton U.S.A. 1 Boxing—light-heavyweight 81 kg

Boykett, David Herbert Australia 1934. Rowing—eights **Boysen, Audum** *Norway* 1929. Athletics

Bozon, Gilbert France 1935. Swimming

—100 m. backstroke **Bozzano, Giacomo** *Italy* 1933. Boxing

—heavyweight over 81 kg. **Bozzi, Leon A.** Argentine 1928. Shoot-

ing—clay pigeon **Branner, Regina** Austria 1931. Ath-

letics—shot put, women rar, Tejparkash Sin Brar, Singh Kenya.

Hockey
Brasher, Christopher W. Great Britain and Northern Ireland 1928. Athletics -3,000 m. steeplechase

Brazier, Frank Australia 1934. Cycling —4,000 m. pursuit **Brdicková, Miroslava** Czechoslovakia.

Gymnastics, women
Breen, George Thomas U.S.A. 1935.

Swimming—400 m. free style—1,500 m. free style—4 x 200 m. relay

Breen, Mary Patricia Australia 1933. Athletics—shot put, women **Brener, Roman** *U.S.S.R.* 1932. Swim-

ming - springboard diving -high

**Brennecke, Günther** Germany 1927. Hockey

**Breous, Petr** U.S.S.R. 1927. Swimming -water polo

Brey, Betty Mullen U.S.A. 1931. Swimming—4 x 100 m. relay, women Bricefio Martinez, German E. Venezuela

1919. Shooting—running deer Briel, Fritz Germany 1934. Canoeing

–10,000 m. K-2 Brinham, Douglas Stanley Canada 1934.

Basketball Briscoe, Anthony Wellesley South Africa

1939. Swimming—400 m. free style

—4 x 200 m. relay

Brittain, Arthur Stanley Great Britain
and Northern Ireland 1931. Cycling –road race

Brockway, William John Great Britain and Northern Ireland 1928. Swimming—100 m. backstroke

Brömmel, Almut Germany 1935. Ath-

letics—discus—javelin, women Brötzner, Bartholomews Austria 1928. Greco-Roman, light-Wrestling — weight 67 kg.

Bromilow, George Joseph Great Britain and Northern Ireland 1930. Football

Brotherton, Peter Frederick Great Britain and Northern Ireland 1931. Cycling—2,000 m. tandem

**Broussard, Hugues** France 1934. Swimming—200 m. breaststroke

Brown, Earlene U.S.A. 1935. Athletics

—discus—shot put, women

Brown, Jorge Diego Argentine 1929.

Yachting—star

Brown, Melvin Canada 1935. Basketball

Walter William Australia. Brown. Canoeing—1,000 m. K-2—10,000 m.

Browne, Ian S. Australia 1931. Cycling -2,000 m. tandem

Bruce, Ian Baines Australia 1933. Athletics—decathlon—long jump Bruni, Dino Italy 1932. Cycling.

Bruni, Dino Italy road race

Brunner, Franz Austria 1931. Wrestling
—Greco-Roman, bantamweight 57

Bruno, Alfonso Venezuela 1933. Athletics—4 x 100 m. relay

Bryant, John U.S.A. 1930. Yachting

—5.5 m.

Bryant, John Jnr. Australia 1930.

Shooting—clay pigeon
Buckingham, Raymond Neville Australia 1930. Fencing—foil, team
Budinger, Hugo Germany 1927.

Hockey Buffiere, Maurice France 1934. Basket-

Bukantz, Daniel U.S.A. 1917. Fencing

—foil, team **Bulgarelli, Adelmo** *Italy* 1932. Wrest-Greco-Roman, heavyweight ling — Gr over 87 kg.

Bullivant, Brian Mitton Great Britain and Northern Ireland 1937. Canoeing

—1,000 m. K-2—10,000 m. K-2 **Bumbers, Peter** Australia. Basketball Burdett, Colin J. Australia. Basketball Bumroongpruck, Manun Thailand 1936. –200 m. Athletics-

Buonocore, Alfonso Italy 1933. Swim-

ming—water polo **Burgess, Donald** C. Great Britain and
Northern Ireland 1933. Cycling— 4,000 m. pursuit

**Burger, Mechiel Daniel** South Africa 1933. Athletics—110 m. hurdles

**Burruni, Salvatore** *Italy* 1933. Boxing —flyweight 51 kg.

Burtwell, Robert Thomas Canada 1927.

Basketball

Burvill, Clifford James Australia 1937. Cycling—4,000 m. pursuit **Butchart, Bill Erskine** *Australia* 1933.

Athletics—800 m.

Butt, Muhammad Iqbal Pakistan 1939. Weightlifting—light-heavyweight 821/2

Buxton, Douglas Raymond Australia

1917. Yachting—5.5 m. **Byers, George** *U.S.A.* 1916. Canoeing
— 1,000 m. C-2

Bygrave, Phillip George New Zealand 1929. Hockey Byrne, Anthony Ireland 1930. Boxing

—lightweight 60 kg. **Bystrova, Galina** *U.S.S.R.* 

Athletics—80 m. hurdles, women

**Caballero, Carlos** Colombia 1926. Weightlifting—middleweight 75 kg. **Caccioni, Franco** Venezuela 1933. Cycling—4,000 m. pursuit—road race Caceres, Oscar Peru 1932. Shooting—

small bore, prone and three positions Cadot, Albert France. Yachting—5.5

Cain, Carl C. U.S.A. 1934. Basketball Caira, Phillip Martin Great Britain and Northern Ireland 1933. Weight. lifting—light-heavyweight 82½ kg. **Caldwell, Earl Grove** Canada 1912.

Shooting—clay pigeon

Caldwell, John Ireland 1938. Boxing

dwell, John ... -flyweight 51 kg.

Calhoun, Lee Q. U.S.A. 1933. Athletics—110 m. hurdles Calsi, Elisa Italy 1937. Gymnastics,

women Camargo, Emiliano Colombia 1917.

Fencing—foil, team—epee, individual and team

m. hurdles—400 m. Cambadellis, John Greece 1927. letics—110 hurdles Cameron, Archibald F. Canada 1919.

Yachting—12 sq. m. **Campbell, Milton** *U.S.A.* 1933. Ath-

letics—decathlon Campiato, Cosimo Teodoro Italy 1934.

Rowing—eights Campos, Ramon **Jnr.** Philippines.

Basketball Camus, Yves France 1930. Athletics —200 m.

Cann, John Australia 1938. Athletics -decathlon

Cann, Raymond Great Britain and Northern Ireland 1937. Swimming —springboard diving—high diving

Cano Medina, Magdaleno Mexico 1933. Cycling—road race

Cantoni, Attilio Italy 1931. Rowing. four-oars without cox

Capdevielle, Catherine France 1938. Athletics—100 m.—4 x 100 m. relay, women

Capek, Frantisek Czechoslovakia 1914.

Shooting—clay pigeon

Capilla Pérez, Alberto Mexico 1926. Swimming—high diving

Capilla Pérez, Joaquin Mexico 1928. wimming — springboard diving high diving

Capio, Mario Italy 1924. Yachting-

12 sq. m.

Caple, Keith Alexander Australia 1923.
Weightlifting—featherweight 60 kg.
Carattino, Antonio Italy 1923. Yachting—5.5 m.
Carbond Loreto Philippines. Basket-

Carbonel, Loreto Philippines. Basketball

Carbonnelle, Andre Belgium 1923.

Carbonnelle, Eddy Belgium 1926. Hockey Cardwell, Ronald E. U.S.A.

Rowing—four-oars with cox Carleson, Per Sweden 1917. Fencing

—epee, individual and team Carlos, Max Australia. Boxing—light.

welterweight 63½ kg. Carmona, Hector Chile 1925. Modern Pentathlon

Carmona Kopp, Juan Chile 1932.

Rowing—pair-oars with cox Carnill, Denys John Great Britain and Northern Ireland 1926. Hockey

Carolan, Brian Barrett Australia 1927. Yachting—dragon

Carolane, James Arthur Australia 1928.

Yachting—dragon Carpaneda, Luigi Arturo Italy 1925.

Fencing—foil, team
Carr, Gerald Anthony Great Britain and Northern Ireland 1936. Athletics –discus

Carragher, Gavin Australia 1933. Athletics—100 m.—4 x 100 m. relay **Carton, Kevin Meredith** *Australia* 1933.

Hockey. Carvalho, Paulo Uruguay 1935. Row-

ing—double sculls Casalini, Gian Carlo Italy 1934. Row-

ing—eights

Castafieda Jiménez, Alfonso Mexico 1920. Shooting—silhouette Castelo, Hernando Philippines 1906.

Shooting—small bore, prone Casuar, Antonio Italy 1934. Rowing -eights

Cavazzoni, Enzo Italy 1932. Swimming

—water polo Cayco, Pedro S. Philippines 1932.

Swimming—100 m. backstroke

Cepcianský, Ladislav Czechoslovakia 1931. Canoeing—**1,000** m. **K-1**—10,000 m. K-1

Cerný, Vladimír Czechoslovakia 1926.

Modern Pentathlon
Cervo, Oscar R. A
Shooting—silhouette Argentine 1920.

Cesari, Velleda Italy 1920. Fencing — foil, women

Cestari, Aurelio Italy 1934. Cycling -road race

Chai Hon Yan Singapore. Hockey Chaiyonk, Samruay Thailand. Football Chakhov, Mikhail U.S.S.R. 1931. Wrestling—free style, bantamweight

Chakhline, Boris U.S.S.R. 1932. Gymnastics

Chan, Pak Lum Malaya 1930. Weight.

lifting—middleweight 75 kg. Chancerel, Philippe France. Yachting

Chapman, Gary Australia 1937. Swimming—100 m. free style—4 x 200 m. relay

Chapron, Gilbert France 1933. Boxing —middleweight 75 kg.

Chaprounova, Valentina U.S.S.R. 1937.

Athletics—long jump, women Charlton, Thomas J. Jnr. U.S.A. 1934.

Rowing—eights

Chataway, Christopher John Athletics—5,000 m.

Chatkov, Guennadii U.S.S.R. 1932.
Boxing—middleweight 75 kg.

Chatvalwong, Kirindr Thailand. Basket-

Chaudary, S. Pakistan. Shooting free rifle

Chavrine, Iuri U.S.S.R. 1924. Yachting

Chee, Lionel Singapore. Swimming water polo

Cheff, Alexandre U.S.S.R. 1931. Row--four-oars without cox Chelle, Nelson Uruguay 1931. Basket-

ball Chen, Sho Fa Singapore. Basketball

Chen, Tsu-Li Republic of China. Basketball

Cherbakov, Leonid U.S.S.R. 1927. Athletics—hop, step and jump Chermudhai, Pratheep Thailand. Foot-

Cheung, Kin-Man Hong Kong 1932. Swimming—100 m. free style—100 m. backstroke

Chien, Kok-Ching Republic of China. Basketball

Chiesa, Guilio Italy 1928. Athletics

—pole vault **Chigbolu, Julius Obiefuna** *Nigeria* 1929. Athletics—high jump Chinazzo, Luigi Italy 1932.

Wrestling free style, flyweight 52 kg. rinos, Arsonio Venezuela

1934 Chirinos, Arsonio Cycling—4,000 m. pursuit—road race
Chitikoya, Nadejda U.S.S.R. 1923.
Fencing—foil, women
Chitranukhroh, Sulsit Thailand. Foot-

Chittick, John Australia 1937. Athletics—110 m. hurdles Chivacharern, Visit Thailand. Basket-

ball

Chliapine, Iuri U.S.S.R. 1932. Swimming—water polo **Cho, Byung Hyun** Korea. Basketball

Choi, Choong Sik Korea 1931. Athletics—marathon

Choi, Tae Kon Korea. Basketball Choi, Young Ke Korea 1925. Athletics

hop, step and jump Chong, Joseph Kwee Lim Malaya 1922.

Shooting—free pistol

Choong, Annie Malaya 1936. Athletics
—100 m. women Choutkov, U.S.S.R.1924. Fedor

Yachting—star

Chovanec, Josef Czechoslovakia 1933. Boxing—lightweight 60 kg. Chow, Bing Burma. Yachting—12 sq.

Christiansen, Gerner Denmark 1928.

Canoeing—1,000 m. C-2
Christiansen, Villy Denmark
Canoeing—1,000 m. K-1 1935.

Christophe, Robert France 1938. Swimming—100 m. backstroke

Chromik, Jerzy Poland 1931. Athletics

Chryssafis, Evangelos Greece 1915.

Shooting—silhouette

Chu, Hwa II Korea 1932. Shooting.

free rifle **Chu, Willie** *Republic of China*. Basket-

Chua Eng Cheng Malaya. Hockey Chua Eng Kim Malaya. Hockey Chundakowsolya, Sub Thailand 1933.

Boxing—lightweight 60 kg. **Chung, Dong Hun** *Korea* 1932. Boxing

—featherweight 57 kg.

Chutimawongse, Suraphongs Thailand.

Ciceri, Alessandro Italy 1932. Shooting —clay pigeon
Cicognani, Miranda Italy 1936. Gym-

nastics, women
Cicognani, Rosella Italy 1939. Gym-

nastics, women

Cihlar, Jaroslav Czechoslovakia. Cycling—4,000 m. pursuit—road Cinco, Manolita Philippines Athletics—80 m. hurdles, women

Cipci, Ivo Yugoslavia 1933. Swimming —water polo Claes, Willy Belgium 1937.

Claes, Willy Belgium 1937. Weight. lifting—light-heavyweight 82½ kg. Clark, Ronald Sydney Great Britain and Northern Ireland 1930. Athletics

-marathon Claudius, Leslie Walter India 1927. Hockey

Clement, Douglas B. Canada 1933. Athletics—800 m.—4 x 400 m. relay Clerc, Emile France 1934. Rowing-

Clerici, Maurizio Italy 1929. Rowing -pair-oars without cox

Clifford, Henry C. U.S.A.1928. Hockey

Closset, Roger France 1933. Fencing -foil, team Clotworthy, Robert Lynn U.S.A. 1931.

Swimming—springboard diving Cobley, Donald Great Britain Northern Ireland 1928. Mo Modern Pentathlon

Cochran-Patrick, Neil A. Great Britain and Northern Ireland 1926. Yachting –5.5 m.

Edith Australia Cochrane,

Canoeing—500 m. K-1, women Cockbill, John Australia 1940. Rowing

—pair-oars with cox

Cockburn, Murray Canada 1933.

Athletics—400 m.—4 x 400 m. relay

Cockett, John Ashley Great Britain and Northern Ireland 1927. Hockey

Cohen, Abram D. U.S.A. 1924. Fencing-epee, team-sabre, team

Coicaud, René France 1927. Fencing -foil, team

Coignot, Gerard France 1936. Swimming—100 m. backstroke

Colarossi, Mario Italy 1929. –100 m.

Coleman, George William Great Britain and Northern Ireland 1916. Athletics -20 km. road walk

Coleman, Philip Y. U.S.A. 1
Athletics—3,000 m. steeplechase

Collignon, Jacques France 1936. Swimming—400 m. free style—1,500 m. free style-4 x 200 m. relay

Colling, Ann-Sofi Sweden 1932. Gymnastics, women

Gerald Joseph M. Canada Collins, Boxing—light-heavyweight 81 1933.

Collins, William Jerome Canada 1932.

Canoeing—1,000 m. C-2 Colombetti, Bruna Italy 1936. Fencing -foil, women

Colzi, Renzo France 1937. Cycling— 1,000 m. time trial

Comini, Guiseppe Italy 1922. Fencing –sabre, tean

Cone, Carin Alice U.S.A. 1940. Swimming—100 m. backstroke, women
Congreve, Roy Kenya 1913. Shooting
—small bore, prone and three positions

Conley, Philip R. U.S.A.
Athletics—javelin
Connolly, Harold V. U.S.A. 1934.

1931. Athletics—hammer throw

Connor, Richard Carroll U.S.A. 1934.

Swimming—high diving Conroy, John Valentine Great Britain and Northern Ireland 1928. Hockey Consolini, Adolfo Italy 1917. Athletics

-discus Constantinidis, Dimitrios Greece 1933.

Athletics—800 m.

Conterio, William A. U.S.A. 1929. Football

Contreras Valck, Jorge Chile 1936

Rowing—pair-oars with cox Cooke, Gloria Janet Australia 1934. Athletics—80 m. hurdles, women Cooke, John P. U.S.A. 1937. Rowing

-eights

Coomer, Sven Michael Australia 1940. Modern Pentathlon

Cooper, Fred Great Britain Northern Ireland 1910. Shooting free pistol-silhouette

Cooper, Janice Australia
Athletics—high jump, women
Cooperman, Arnold Ralph

Britain and Northern Ireland 1927. Fencing — foil, team sabre individual and team

Coote, Kevin Melville Australia 1931. Wrestling — free style, light-heavy weight 87 kg.

Cornejo, Guillermo Peru 1919. Shoot-

ing—silhouette

Coquis, Luis Peru 1919. Shooting. small bore, prone and three positions Cortes, Gerardo Chile 1928. Modern

Pentathlon Cortes, Ramiro Basketball 1931. Uruguay

Cortright, Richard W. U.S.A. 1929. Cycling—4,000 m. pursuit

Cosentino, Antonio *Italy*. 5.5 m.

Cossia, Agostino Italy 1930. Boxing —featherweight 57 kg. Costa, Hector Uruguay 1929. Basket-

Costello, Bernard P., Jnr. U.S.A. 1929. Rowing—double sculls **Costes, Nicholas** *U.S.A.* 1926. Ath-

letics—marathon

Cotton, Shirley Veronica Australia 1934. Athletics—discus, women

Coulson, Dudley Henry Kenya. Hockey Courtney, Thomas W. U.S.A. 1933. Athletics—800 m.—4 x 400 m. relay

Coutts, Burdett Mathew Singapore. Hockey

Cowey, Gordon Craig Australia 1930.

Rowing—four-oars with cox Cranmer, Steffen Borries O. Great Britain and Northern Ireland 1934. Shooting—free rifle—small prone and three positions bore.

Crapp, Lorraine Joyce Australia 1938. Swimming—100 m. free style—400 m. free style—4 x 100 m. relay, women

Crassus Moreno, Carlos Venezuela 1920.

Shooting—silhouette Crawford, Ronald Australia 1936. Athletics—20 km. road walk—50 km. road walk

Creagh-Osborne, Richard P. Great Britain and Northern Ireland 1928. Yachting—Finn

Creus, Julian Great Britain and Northern Ireland 1917. Weightlifting—featherweight 60 kg.

Croker, Norma Wilson Australia 1934 Athletics—200 m.—4 x 100 m. relay, women

Cropp, John Urquhart New Zealand 1927. Yachting—12 sq. m. Cross, Thomas George Australia 1931.

Fencing—foil, team Crowe, Martin Francis Australia 1923

Athletics—hammer throw Cruttenden, Arthur Roy Great Britain and Northern Ireland 1925. Ahletics

—long jump **Cruz, Rolando** *Puerto Rico* 1939. Athletics—pole vault

Cruzat, Ignacio Chile 1913. Shooting

—free pistol—silhouette

Csányi, György Hungary 1922. Athletics—4 x 100 m. relay

Csermák, József Hungary 1932. Athletics—hammer throw

Csordás, György Hungary 1928. Swimming-1,500 m. free style-4 x 200 m. relay **Culbreath, Josh** *U.S.A.* 1932. Ath-

letics—400 m. hurdles

Cullen, Peter Sydney Great Britain
and Northern Ireland 1932. Athletics –iavelin

Cunningham, Barbara Australia 1926.

Gymnastics, women
Currie, Archie Campbell New Zealand
1933. Hockey

Cury, Guy France 1930. Athletics—400 m. hurdles

Cuthbert, Betty Australia 1938. Athletics—100 m.—200 m.—4 x 100 m. relay, women

Cuthbertson, Albert Wallace New Zealand 1909. Yachting—dragon

Cutter, Geoffrey Michael Britain and Northern Ireland 1934.

Czepulkowski, Jan Poland Weightlifting—lightweight 67½ kg.

D'Achille, Maurizio Italy 1932. Swimming—water polo

da Costa Lemôs, Salvio Brazil 1933. Modern Pentathlon

da Costa Rocha, Adhaury Brazil 1920. Shooting—silhouette

Dagallier, Daniel France 1926. Fencing epee, individual and team

Dagistanli, Mustafa Turkey 1931. Wrestling—free style, bantamweight

57 kg.

Dale, Colin Henry Great Britain and Northern Ireland 1931. Hockey

Dalgado, Rosario S. P. Kenya. Hockey

Onder the Conde de Caria

D'Almeida, B. M. . . Conde de Caria Portugal. Yachting—dragon

Portugat. Tachting—tragon

Dalton, Warwick Dashwood H. New

Zealand 1937. Cycling—1,000 m.

time trial—4,000 m. pursuit

D'Altrui, Guseppe Italy 1934. Swim-

ming—water polo Dancis, J. O. (G ancis, J. O. (George) Australia. Basketball

Daniels, Isabelle F. U.S.A. 1937. Athletics—100 m.—4 x 100 m. relay,

Daniels, Jack T. U.S.A. 1933. Modern Pentathlon

Danielsen, Egil Norway 1933. Athletics -javelin

Danis, Ferdinand Czechoslovakia. Gymnastics

Danoe, — Indonesia. Football Danson, Alan Great Britain an Northern Ireland 1933. Cycling-1,000 m. time trial

Dare, Gastone Italy 1918. Fencing-

sabre, individual and team

Dargis, Stan Australia. Basketball

Darling, Charles F. U.S.A. 193 Basketball

Darnowski, Constance S. U.S.A. 1934. Athletics—80 m. hurdles, women

Darrigrand, Nicole France 1931. Swimming — springboard diving — high diving, women

D'Asnasch, Sergio Italy 1934. Ath-

letics—200 m. **David, Alain** France 1932. Athletics

-100 m. relay

Davidge, Christopher G. V. Great Britain and Northern Ireland 1929. Rowing—eights

Davies, Mercer John South Africa

1924. Athletics—marathon

Davies, William Maurice J. Australia
1931. Wrestling—free style

weight 79 kg.

Davis, Francis Howard Great Britain

and Northern Ireland 1932. Hockey Davis, Glenn A. U.S.A. 1934. Athletics 400 m. hurdles

Davis, Ira S. U.S.A. 1936. Athletics

—hop, step and jump **Davis, Jack W.** *U.S.A.* 1930. Athletics –110 m. hurdles

Davis, Muriel E. U.S.A. 1940. Gymnastics, women

Daware, Baban Dharamaji India 1931.

Wrestling—free style, flyweight 52 kg. de Azevedo, Zenny *Brazil* 1925. Basketball

**Debeur, Jacques** Belgium 1936. Fencing —epee, individual and team—foil team

Debuf, Jean France 1924. Weight. lifting—middle-heavyweight 90 kg. de Cardenas, Carlos Cuba 1904.

Yachting—star de Cardenas, Jorge Cuba 1933. Yacht-

de Carvalho Filho, José Brazil 1931. Rowing—four-oars with cox

**Deceja, René** *Uruguay*. Cycling—4,000

m. pursuit—road race

Decrop, Luc Henri Belgium 1929. Hockey

Defteraios, Spyridon Greece 1919 Wrestling — free style, light-heavy-weight 82½ kg.

Degats, Jacques France 1930. Athletics

400 m.—4 x 400 m. relay

De Genova, Luciano Italy 1931.

Weightlifting—lightweight 6½ kg.

Dehez, François Belgium 1931. Fencing

epee, team—foil, individual **De Jesus, Ovidio** Puerto Rico 1935.

Athletics—400 m. hurdles—4 x 400 m. relay

Delacour, Yves France 1930. Rowing -four-oars without cox

Delahooke, Michael Garwood Great Britain and Northern Ireland 1935.

Rowing—eights

Delany, Ronald Michael Ireland 1935. Athletics—1,500 m.

Delaunois, Ghislain Belgium 1923. Fencing—epee, individual and team
—foil, individual and team

Delbarre, Kate France 1925. Fencing -foil, women

**Delecourt, J.** France. Athletics—4 X 100 m. relay **Delfino, Giuseppe** *Italy* 1921. Fencing

—epee, individual and team **Delgado, Richard Alfred** *U.S.A.* 

Wrestling—free style, flyweight 52 kg. **Delgado**, **Ismael** *Puerto Rico* 1929.

Athletics—4 x 400 m. relay **Dellinger, William** S. *U.S.A.* 1934.

Athletics—5,000 m. elmes, Werner Germany Delmes,

Hockey
de los Santos, Manuel Philippines
1928. Boxing — light-welterweight 63½ kg.

Del Rosario, Rodrigo Philippines 1917. Weightlifting—featherweight 60 kg.

Demarco, Nelson Uruguay 1925.

Basketball

de Melo Lara, Haroldo Brazil 1934. Swimming—100 m. free style

Dementieva, Elisaveta U.S.S.R. 1 Canoeing—500 m. K-1, women Demitkov, Anatolii U.S.S.R. 1 1928. 1926.

Canoeing—1,000 m. K-2 **Demos, Peter** Australia. Basketball **Denman, Elliott** U.S.A. 1934. Athletics

-50 km. road walk Dennerlein, Federico Italy Swimming-4 x 200 m. relay-water

polo Denton, Peter Lindsay Australia 1926.

Athletics—pole vault **Deol, Surject Singh** *Kenya*. Hockey 1932. epastas, Evangelos Greece Athletics—800 m.—1,500 m. eriuguine, Ivan U.S.S.R. Depastas,

Deriuguine, 1928. Modern Pentathlon

Dermond, Russell U.S.A.1936. Canoeing—1,000 m. K—2

De Rozario, Osbert John Singapore. Hockey

des Jamonieres, Charles A. France 1902. Shooting — free pietel Shooting — free pistol silhouette

De Smet, Gustave Belgium 1935. Cycling—4,000 m. pursuit—road race Desmit, Gilbert Belgium 1937. Swimming—200 m. breaststroke

**De Souza, Andre** France 1936. Boxing

—featherweight 57 kg. de Souza, Sylvio Augusto *Brazil* 1935. Rowing—four-oars with cox **Deubel, Paula** *U.S.A.* 1935. Athletics

—shot put, women **Deutsch, Iosif** *Rumania* 1932. Swim-

ming—water polo **Devadas, Velupillai** Singapore. Hockey

Devendran Malaya. Hockey
Devi Singh India 1926. Wrestling.
free style, welterweight 73 kg.
de Villiers, Coenraad South Africa
1933. Wrestling—free style, welterweight 73 kg.

Devitt, John Australia 1937. Swimming -100 m. free style—4 x 200 m.

De Wagheneire, François Belgium 1937. Cycling—4,000 m. pursuit—road race d'Hondt, Ignace Walter Canada 1936.

Rowing—four-oars without cox
Diaz, Adolfo Anselmo Argentine 1924. Wrestling—free style, bantamweight —Greco-Roman, bantamweight 57

Diaz, Alejandro Chile 1920. Athletics hammer throw

Diaz, Bertha Cuba 1925. Athletics-80 m. hurdles, women

Diaz, Rodolfo Luciano Argentine 1936. Boxing—light-heavyweight 81 kg. **Dick, Ian Robinson** Australia 1926.

Hockey Dickson, Bruce Donald Australia 1932.

Rowing—pair-oars with cox ietrich, Wilfried Germany Dietrich, Wrestling — Greco-Roman, heavy-weight over 87 kg.

Dieudonne, Jacqueline France 1933.

Gymnastics, women

Diev, Thodor Nedialkov Bulgaria 1934.

Football Dillon, John Desmond Great Britain and Northern Ireland 1921. Yachting

Din Mohd, Nooristani Afghanistan.

Hockey

Di Rosa, Manlio Italy 1914. Fencing -foil, team

Disley, John Ivor Great Britain and Northern Ireland 1928. Athletics-3,000 m. steeplechase

Disney, Jack W. U.S.A. 1931. Cycling -1,000 m. scratch

Ditlev-Simonsen, Jnr. Halfdan Norway 1924. Yachting-5.5 m.

Ditta, Allah Pakistan 1932. Athletics -pole vault

**Djian**, **René** France 1927. Athletics -800 m.

D'Lima Polanco, Hector Venezuela Shooting—free pistol 1911.

**Dobay, Gyula** Hungary 1937. Swimming—100 m. free style—4 x 200 m. relay

Mircea Rumania -flyweight 51 kg. Dobrescu, Boxing-

Dobrey, Dimitar Dimitrov Bulgaria

1931. Wrestling — Greco-Roman, middleweight 79 kg.

do Couto e Silva Marques Lisboa, Nelson Brazil 1934. Basketball Dodkins, Herbert Edward Great

odkins, Herbert Edward Great Britain and Northern Ireland 1929. Football

**Dogan, Riza** Turkey 1931. Wrestling Greco-Roman, lightweight 67 kg.

Granter Germany 1927. Dohrow, Germany Günter

Athletics—800 m.— –1,500 m. 1934. Doinikova, Zinaida *U.S.S.R.* 

Athletics—shot put, women **Dolezal, Josef** *Czechoslovakia* 1923.

Athletics—20 km. road walk—50 km. road walk

Doljova, Ivanka Nenova Bulgaria 1935. Symnastics, women

Hugo 1927. Dollheiser, Germany Hockey

1936. Domenicali, Antonio Italy -4,000 m. pursuit Cycling—4,000 **Dömölki, Lidia** Hungary 1936.

Fencing—foil, women

Donaghy, Jessie Mary New Zealand

1939. Athletics—high jump, women Donath, Barry William Australia 1932.

Athletics—shot put **Donazar, Fermín** *Uruguay* 1933. Athletics—long jump

**Donovan, Thomas Patrick** New Zealand 1936. Boxing—lightweight 60 kg. Doraisamy, Edwin Jeyaceilan Singapore.

Hockey **Dordoni, Giuseppe** *Italy* 1926. Athletics—20 km. road walk

**Dóri, András** *Hungary* 1930. Boxing —welterweight 67 kg.

d'Oriola, Christian France 1928. Fencing—foil, individual and team Dorrian, James P. U.S.A. 1931. Foot-

Dortas Olivieri, Jorge C. Brazil 1931. Basketball

Dossaev, Fridrikh U.S.S.R.Swimming—200 m. breaststroke **Dot, Raymond** France 1926. Gym-

nastics Kenneth Leslie Australia Doubleday,

1926. Athletics—110 m. hurdles oughty. **Michael Owen** *Green* Doughty, Great Britain and Northern Ireland 1932. Hockey

**Reginald** Alexander New 1930. Rowing—pair-oars Douglas, Zealand without cox

Downey, Jack McKenzie Australia 1921. Yachting—star

Doyle, Brian John Australia 1930. Rowing—eights Drane, Graham Horace Australia 1916.

Yachting—dragon

Dransart, Georges France. Canoeing

—1,000 m. C-2—10,000 m. C-2

Drazdíková, Vera Czechoslovakia.

Gymnastics, women Drews, Egon Germany 1926. Canoeing —1,000 m. C-2—10,000 m. C-2
Dreyfus, Yves France 1931. Fencing

epee, team

**Drogosz,** Leszek *Poland* 1933. Boxing —light-welterweight 63½ kg. D'Souza, Neville Stephen J. 1932. Football

D'Souza, Reynold Anthony Kenya. Hockey

**Dubois, Jean Marie Joseph** Belgium 1926. Hockey

Duc, Richard France 1934. Rowing eights

Charles E. U.S.A.Dumas. 1937. Athletics—high jump **Dumitrescu, Constantin** *Rumania* 1931.

Boxing—light-welterweight 63½ kg.

**Dumitru, Alexe** *Rumania* 1935. Canoeing—1,000 m. C-2—10,000 m. C-2 Dumont, Gaston Luxembourg 1932.

Cycling—road race

Duncan, Peter John South Africa 1935. Swimming—100 m. free style—400 m. free style—1,500 m. free style— 4 x 200 m. relay

**Duncan, Robert Bruce** Australia 1931.

Rowing—pair-oars with cox du Plessis, Marthinus J. South Africa 1932. Modern Pentathlon

du Plessis, Stephanus J. South Africa 1930. Athletics—discus **Dupont, Pierre** Belgium 1934. Hockey

Duun, Aksel Ingvar Svane Denmark 1921. Canoeing—10,000 m. C-2 Dvalichvili, Nadejda U.S.S.R. 1933. Athletics—long jump, women Dyer, Rex Richard U.S.A. 1929.

Fencing—sabre, team

Dzneladze, Roman U.S.S.R.

Wrestling—Greco-Roman,
weight 62 kg. feather-

#### Ε

Eagle, Donald Ross New Zealand 1936. Cycling—4,000 m. pursuit Ebling Bercht, Alfredo J. Brazil 1922. Yachting—12 sq. m.

Carlos U.S.A.1930 Echeverria,

Yachting--dragon Echeverry, Emilio Colombia 1929

Fencing—epee, individual and team—foil, individual and team—sabre individual

**Echeverry Bernal, Octavio** *Colombia* 1931. Cycling—1,000 m. time trial 1931. Cycling—1,000 m. time trial—4,000 m. pursuit

Eda, Toshiji Japan 1937. Rowing.

eights

Edwards, Margaret Great Britain and Northern Ireland 1939. Swimming -100 m. backstroke, women

**Efimova, Emma** *U.S.S.R.* 1931. ing—foil, women **Egorov**, **Dmitrii** 

1930. U.S.S.R.Athletics—hammer throw Egorova, Liudmila U.S.S

U.S.S.R.1931. Gymnastics, women

Egribas, Dursan Ali Turkey Wrestling—Greco-Roman, flyweight 52 kg.

Einarsson, Vilhjálmur Iceland 1934. Athletics—hop, step and jump Elkina, Albina U.S.S.R. 1932.

-discus, women letics-

Elliott, Richard John Australia 1930. Wrestling—free style, featherweight 62 kg.

Ellis, Meredith Lorraine U.S.A. 1941. Athletics—200 m., women

Elmi, Guido Italy 1935. Swimming

-4 x 200 m. relay

Elvstrom, Paul Bert Denmark 1928. Yachting—Finn

Eminente, Aldo France 1931. Swimming—100 m. free style—4 x 200 m. relay

Emmanuelli, Miguel Puerto Rico. Shooting—silhouette

Emtchouk, U.S.S.R.Igor Rowing—pair-oars with cox

Enderle, Jean 1920. Hockey Jean Jacques A. Belgium **Engedal, Svend R. H.** *U.S.A.* 1928. Football

Engo, Paul Bamela Nigeria 1931. Athletics—hop, step and jump

Enguibarian, Vladimir U.S.S.R. 1932. Boxing—light-welterweight 63½ kg. **Erdman, Allan** *U.S.S.R.* 1933. Shoot-

ing—free rifle Ericsson, Ingvar Axel H. Sweden 1927.

Athletics—1,500 m. Eriksson, Gösta Gunvald Sweden Rowing—eights—four-oars with cox **Erinle, Titus Abimbola** *Nigeria* 1929.

Athletics—100 m.—4 x 100 m. relay Erndl, Wolfgang Austria 1921. Yacht-

-Finn ing-Esiri, Peter Nigeria 1928. Athletics

—hop, step and jump

Eskola, Eila Kaarina Finland 1931.

Canoeing—500 m. K—1, women

Espinosa, Celedonio Philippines 1933.

David Lightweight 60 learning

Boxing—lightweight 60 kg.

Esselstyn, Caldwell B. U.S.A. 1933. Rowing--eights

Estick, Richard Clement Jamaica 1935. Athletics—200 m. Eswararao, Kamineni India 1926.

Weightlifting—middle-heavyweight 90

Rolando Chile 1929. Etchepare, Basketball

Etcheverregaray, Orlando Chile 1933. Basketball

Ethirveerasingam, Nagalingam Ceylon

1934. Athletics—high jump **Etolu, Patrick** *Uganda* 1935. Athletics

—high jump

Evans, Alfred Lewis South Africa
1920. Yachting—12 sq. m.

Evans, Barbara Elizabeth Australia

Evans, Barbara Elizabeth Amount 1940. Swimming—200 m. breast. stroke, women

**Jay Thomas** U.S.A.1931. Wrestling — Greco-Roman, ngm-weight—free style, lightweight 67 kg.

Evans, Basketball

Evatt Peter Maitland Australia 1922. Rowing—four-oars without cox

Eve, Howard Brownlow Bermuda 1906. Yachting—dragon

Ewart, Fearne Great Britain and Northern Ireland 1936. Swimming -100 m. free style—4 x 100 m. relay, women

Fábián, László Hungary 1936. Canoe-

ing—10,000 m. K-2 **Fabra, Ignazio** *Italy* 1930. Wrestling —Greco-Roman, flyweight 52 kg.

Façanha de Sá, Ary Brazil 1928. Athletics—4 x 100 m. relay—long jump Facchini, Adriano Italy 1927. Modern Pentathlon

Facci, Mayr Brazil 1927. Basketball Adgyas, Leslie Australia 1917. Fencing—sabre, individual and team Fadgyas, Leslie Australia

Faggin, Leandro Italy 1933. Cycling -1,000 m. time trial—4,000 m. pursuit

**Faggs, Mae** *U.S.A.* 1932. Athletics—100 m.—200 m.—4 x 100 m. relay, women

**Muhammad** Pakistan 1930. Faiz. Wrestling—free style, middleweight

Falfan, Tristan Octavio Argentine 1939.
Boxing—featherweight 57 kg.
Farabi, Nadjmedin-Reza Iran 1933.

Athletics—decathlon Farkas, Imre Hungary 1935. Canoeing –10,000 m. C-

Farquhar, George Hardy Great Britain and Northern Ireland 1929. Wrest-

ling—free style, middleweight 79 kg. Farrell, Michael Arthur Great Britain and Northern Ireland 1933. Athletics

Farrell, Thomas Stanley Great Britain and Northern Ireland 1932. Athletics 400 m. hurdles

Farrell, William Cesar U.S.A. 1934. Swimming—high diving Farrer, Leslie Thomas Great Britain and Northern Ireland 1922. Football **Farrington, Sloan Elmo** Bahamas.

Yachting—star nulds, Ronald Faulds, Australia

Swimming—springboard diving
Fear, Ernest Edward Great Britain
and Northern Ireland 1903. Shooting —clay pigeon Fedorov, Boris *U.S.S.R.* 1931. Rowing

-eights

Fedosseev, Oleg U.S.S.R. 1936. Ath-

letics—long jump Ferandez, Frederick Singapore. Hockey Ferguson, Donald U.S.A. 1921. Cycling -2,000 m. tandem

**Ferguson, John Andrew** *Great Britain* and Northern Ireland 1930. Swimming—water polo

Ferrari, Roberto Italy 1923. Fencing

—sabre, individual and team

Ferreira da Silva, Adhemar Brazil
1927. Athletics—hop, step and jump
Ferreira da Silva, Nilo J. Brazil
1932.
Modern Pentathlon
Ferstl, Eberhard Germany
1933.

Hockey

Anatolii U.S.S.R.1940 Fetissov, Rowing—four-oars with cox

Fifer, James T. U.S.A. 1930. Rowing

—pair-oars without cox

Figwer, Urszula Poland 1931. Ath-

letics—javelin, women **Fikotova, Olga** *Czechoslovakia* 1932.

Athletics—discus, women **Filine, Ivan** *U.S.S.R.* 1926. Athletics

-marathon

Finch, Kenneth Roy Australia. Baskethall

Findlay, Conn F. U.S.A.1930. Rowing—pair-oars with cox

Finlay, Graham Paul New Zealand
1936. Boxing—welterweight 67 kg. Fiorentini, Claudio Italy 1921. Shooting—free pistol

Fisch, Erika Germany 1934. Athletics

—long jump, women **Fischer, William E. T.** *U.S.A.* 1930.

Wrestling—free style, welterweight

73 kg.

Fisher, Lenora Canada. Swimming—
100 m. backstroke, women

Cormany 1935. Rowing

Fitze, Manfred Germany 1935. Rowing -four-oars without cox

Flahault, Claude France. Yachting-

12 sq. m. Flannery, Frederick Australia 1924. Wrestling—free style, flyweight 52 kg. Flick, Charles Bruce Australia. Basketball

Flinkenberg, John Finland 1896. -dragon

Yachting—d loody, Nilo Pentathlon Floody, Chile 1921. Modern

Flores García, Rodolfo Mexico 1921. Shooting—free pistol—silhouette **uchot, Micheline** *France* 1934. Fluchot,

Athletics—100 m.—200 m.—4 x 100 m. relay, women

1938. U.S.A.Flynn, Ann Marie

Athletics—high jump, women

Foik, Marian Poland 1933. Athletics -4 x 100 m. relay—100 m

Foldessy, Ödön Hungary 1929. letics—long jump Foley, Maurice Hinton Australia 1930.

Hockey Fong, Seow 1937. Hoo Malava Swimming—200 m. butterfly ontecilla, Eduardo Chile

1929 Fontecilla, Athletics-800 m.-1,500 m.--3,000m. steeplechase-marathon

Fontt, Rigoberto Chile 1925. Shooting -free pistol

Ford, Dennis George South Africa 1931. Swimming—100 m. free style —400 m. free style—4 x 200 m.

Ford, Gilbert U.S.A. 1931. Basketball Foreman, Joseph F. Canada 1935. Athletics—200 m.—4 x 100 m. relay

Forman, John Charles U.S.A. 1925.
Shooting—silhouette

Forssell, Carl Sweden 1917. Fencing

—epee, individual and team

Forster, Neil Milward Great Britain

and Northern Ireland 1927. Hockey Foster, John Australia. Swimming-

water polo **Foucek, Ladislav** *Czechoslovakia* 1930. Cycling—1,000 m. scratch—1,000 m. al—2,000 m. tandem

Maurice France time trial-

Founder,

Athletics—high jump

Fowler, Robert Gerald South Africa
1931. Cycling—4,000 m. pursuit. road race

Fox, Thomas Anthony Great Britain and Northern Ireland 1928. Rowing -single sculls

Francis, Amadeo Puerto Rico 1931.

Athletics—400 m. hurdles rancis, Ranganath India 1920. Francis, Hockey

Franjkovic, Tomislav Yugoslavia 1931.

Swimming—water polo
Frank, Roland J. H. Kenya. Hockey Franzén, Ingemar Sweden 1927. Weightlifting—middleweight 75 kg. Fraser, Dawn Australia 1937. Swim-

ming—100 m. free style—400 m. free style—4 x 100 m. relay, women Fraser, Elizabeth Australia. Swimming 4 x 100 m. relay.

ming—4 x 100 m. relay, women Fraser, Ingeborg Australia 19

Gymnastics, women Fredriksson, Gert Fridolf Sweden 1919. Canoeing—1,000 m. K-1—10,000 m. K-1

Freedman, Yvan Belgium 1926. Hockey

French, Kobert Edward Australia 1918.

Yachting-–star Friedenfelds, Inga Australia. BasketFrojen, Robert C. U.S.A. 1930.

Swimming—water polo Fromming, Svend Theodor Denmark 1918. Canoeing—10,000 m. K-1

Frost, Héda France 1936. Swimming
—100 m. free style—400 m. free
style—4 x 100 m. relay, women
Fuchs, Doris U.S.A. 1938. Gymnastics,

women

Fuhrmann, Inge Germany 1936. Athletics—100 m.—200 m., women Fujita, Manabu Japan 1933. Basketball **Fülöp, Mihály** *Hungary* 1936. Fencing —foil, individual and team

urukawa, Masaru Japan 1 Swimming—200 m. breaststroke Furukawa, Furukawa. Yoshio 1934. Japan

Football

Furuyama, Yukio Japan 1938. Weight. lifting—bantamweight 56 kg.

Fütterer, Heinz Germany 1931. Athletics—100 m.—4 x 100 m. relay

#### G

Gabriel, Vincent Ikechuka Nigeria 1931. —high jump

Gabuh, Bin Piging North Borneo 1932. Athletics—hop, step and jump Gadsden, Neville Edward Australia 1919.

Athletics—hammer throw

Gaffley, Reginald James South Africa 1929. Weightlifting—bantamweight 56 kg.

Gaffney, Gaston Sibert South Africa Weightlifting—bantamweight

Galántai, Balint Hungary Wrestling—free style, featherweight 62 kg.

Gagnier, Edward Canada Gymnastics

Galbiati, Franco Italy 1938. Athletics —100 m.—4 x 100 m. relay Galkine, Guennadii U.S.S.R. 1934.

Swimming—high diving
Galletti, Paolo Italy 1937. Swimming
—4 x 200 m. relay
Gambrill, Michael John Great Britain

and Northern Ireland 1935. Cycling —4,000 m. pursuit **Gamot, Claude** France 1933. Fencing

—sabre, individual and team

Gan, Eng Teck Singapore. Swimming

water polo

Gandini, Franco Italy 1936. Cycling
—4,000 m. pursuit
Gantois, Louis France 1929. Canoeing
—1,000 m. K-1
Garafulic, Maximiliano Chile 1938.

Basketball Garamu Denboba Ethiopia. Cycling-

road race Garcia, Ben B. U.S.A. 1933. Athletics

–javelin Garcia Otero, Hector Uruguay 1926. Basketball

Gardiner, James A. U.S.A. 1930. Rowing—double sculls Gardner, Keith Alvin St. H. Jamaica 1929. Athletics—100 m.—110 m.

hurdles—4 x 400 m. relay Gargano, Nicholas Great Britain and Northern Ireland 1934. Boxing. welterweight 67 kg.

Garilhe, Renee France 1923. Fencing

Garretty, Murray Australia 1938 Swimming—1,500 m. free style— 1938. 4 x 200 m. relay asparella, Valentino

Gasparella, Valentino Ita Cycling—4,000 m. pursuit 1935. Italv

Gastl, Centa Germany 1933. Athletics -80 m. hurdles, women

Gathercole, Terry Australia 1935. Swimming—200 m. breaststroke Gaughran, James A. U.S.A. 1932.

Swimming—water polo

Gebre Birkay Ethiopia 1926. Athletics -marathon

Geddes, John Reuben Great Britain and Northern Ireland 1936. Cycling

and Northern Ireiana 1950. Cycling—4,000 m. pursuit
Gedeão, Jamil Brazil 1931. Basketball
Geiger, Rolf Germany 1934. Football
Gelabert, Francisco Argentine 1935.
Boxing—welterweight 67 kg.
Geldenhuys, Abraham South Africa
1932. Wrestling—free style, featherweight 62 kg.

weight 62 kg.

Gellner, Elzbieta Poland 1935. Swimming—100 m. backstroke, women

Genmell, Donald Leslie New Zealand

1932. Rowing—four-oars with cox **Genato, Antonio** *Philippines*. Basketball

Gentle, Randhir Singh India 1922.

Hockey George, Ida Margaret Canada 1937. Athletics—javelin, women George, James U.S.A. 1935.

George, James U.S.A. 1935. Weight. lifting—light-heavyweight 82½ kg. George, Pete U.S.A. 1929. Weight. lifting—middleweight 75 kg. Georgoulis, Antonios Greece 1928. Wrestling — Greco-Roman, heavyweight over 87 kg. Gerard-Noyak. Fya Beloium 1930.

Gerard-Novak, Eva Belgium 1930. Swimming — 200 m. breaststroke, women

Gerber, Roger France 1933. Weight.

Gerdau, Willi Germany 1929. Football Gerevich, Aladár Hungary 1910. Fencing—sabre, individual and team Gerlach, József Hungary 1938. Swimming — springboard diving high diving

Germar, Manfred Germany Athletics-100 m.-200 m.-4 x 100 m. relay

Geyre, Arnaud France 1935. Cycling road race

Geyser, Hermina Lategan South Africa 1938. Athletics—high jump, women Ghafarzadeh Mansour, Mir-Djalal Iran 1930. Weightlifting — light-heavy-

weight 82½ kg. **Ghazi, Shah** *Pakistan* 1934. Swimming -200 m. butterfly

Gheorghe, Dumitre Rumania Wrestling — weight 67 kg. Greco-Roman, light-

Ghiselli, Giovanni Italy 1934. Athletics—200 m.—4 x 100 m. relay Gian Singh Malaya. Hockey

Gibson, Margaret Australia. Sw ming—4 x 100 m. relay, women Gieseler, Kurt Manfred Germany 1933.

Cycling—4,000 m. pursuit

Gilbert, Adrien Canada 1931. Weight.

lifting—middleweight 75 kg.

Gilders, Barbara Sue U.S.A. 1937.

Swimming — springboard diving,

Giles, Maureen Patricia Australia 1938. Swimming—100 m. butterfly, women Gilroy, Freddy Ireland 1936. Boxing

—bantamweight 54 kg. **Gindre, Juan L. M.** Argentine 1915.

Shooting—clay pigeon
Giorgetti, Jose Saro Argentine 1934.
Boxing—heavyweight over 81 kg.
Gipson, Graham Chater Australia 1932.

Athletics—200 m.—400 m.—4 x 100 m. relay—4 x 400 m. relay

**Girvan, Margaret** Great Britain and Northern Ireland 1932. Swimming -400 m. free style-4 x 100 m. relay, women

Gison, Martin Philippines Shooting—free rifle—silhouette Givehtchi, Nasser Iran 1935. Wrestling

—free style, featherweight 62 kg. **Gleie, Knud Westrup** *Denmark* 1935.

Swimming—200 m. breaststroke Glen Haig, Mary Alison Great Britain and Northern Ireland 1918. Fencing -foil, women

Gnocchi, Luigi Italy 1933. A —100 m.—4 x 100 m. relay Athletics

Goddard, Joseph Trinidad. Athletics—100 m.—200 m. Godefroid, Evrard Belgium 1932.

-1,000 m. scratch—1,000 m. Cycling—1,000 m. scratch—1,000 m. time trial **Goff, Norman** Australia 1921. Shoot-

ing—free rifle Goikhman, Boris

U.S.S.R.Swimming—water polo

Golding, Kenneth Dunstan Singapore. Yachting—dragon Goldoványi, Bela Hungary 1925. Ath-

letics—100 m.—200 m.—4 x 100 m.

Goldsmith, David Moss New Zealand 1931. Hockey

Goldsmith, Harold David U.S.A. 1930. Fencing—foil, individual and team **Goldstein, Ralph M.** *U.S.A.* 1913.

Fencing—epee, team

Goliardi, Teodoro E. A. Uruguay
1927. Fencing—sabre, individual

Golubnichaia, Maria U.S.S.R. 1924.
Athletics—80 m. hurdles, women

Gomez, Alvaro Colombia 1937.
Swimming 200 m. breestetroke

Gomez, Alvaro Colombia 1937. Swimming—200 m. breaststroke Gomez, Jose del Carmen Colombia 1917. Fencing—sabre, individual Gominon, Yves France 1933. Basket-

Gonçalves Filho, Joao Brazil 1934. Swimming—100 m. backstroke

González, Čarlos Uruguay 1930. Basketball

Goodacre, Geoffrey Charles Australia 1927. Athletics—400 m. hurdles Goodman, John William Australia 1937.

Athletics—400 m.

Goodrich, Judy Kay U.S.A. 1939.
Fencing—foly women
Goosens—Colotte

oosens, Colette Belgium 1942. Swimming — 200 m. breaststroke, Goosens, women

Goosens, Roger Jean Albert Belgium 1926. Hockey

Göransson, Bertil Edvard Sweden. Rowing—four-oars with cox—eights Göransson, Gunnar Wilhelm Sweden

1933. Cycling—road race Gorchkov, Alexandre U.S.S.R. 1928. Athletics—javelin

Gordien, Fortune E. U.S.A. 1922. Athletics—discus

Gordon, Helen Orr Great Britain and Northern Ireland 1933. Swimming —200 m. breaststroke, women Gorgatto, Piero Italy 1925. Yachting

dragon

Gorokhovskaia, Raissa U.S.S.R. 1932.

Gorski, Jerzy Poland. Canoeing—1,000 m. K-2—10,000 m. K-2 Görtz, Albert Germany 1933. Football

Gosal, Johannes Edouard W. Indonesia

1936. Athletics—100 m.

Gosden, Christine Loraine Great Britain

and Northern Ireland 1939. Swimming—200 m. breaststroke, women Gosper, Richard Kevin Australia 1933. Athletics—400 m.—4 x 400 m. relay Gouchenko, Gueorgui U.S.S.R. 1931.

Rowing—eights

Goudeau, Jean-Pierre France. Athletics

Gouldan, Jean-Pierre Prance. Admetics
—200 m.—4 X 400 m. relay
Gould, Philippa Mary New Zealand
1940. Swimming — 100 m. backstroke, women
Gourlay, David Munro Australia 1937.

Gymnastics

Goussey, Edouard U.S.S.R. 1936. Cycling—4,000 m. pursuit Gouverneur, Viviane France 1940. Swimming—400 m. free style—4 x 100 m. relay, women

Grabowski, Henryk Poland 1929. Athletics—long jump Grace, Maurice Charles Australia 1929.

Rowing—pair-oars without cox

Gracyk, Jean France 1933. Cycling

4,000 m. pursuit

Grady, Arthur Robert Great Britain

and Northern Ireland 1922. Swim-

ming—water polo

Graffen, Maurice France. Canoeing—
1,000 m. K-2—10,000 m. K-2

Grajczyk, Szczepan Poland. Rowing

—four-oars without cox **Grange, Henri** France 1934. Basket-

Granger, Noel Francis Australia 1931. Wrestling—free style, welterweight 73 kg.

Grant, Robert James Australia 1934. Athletics—javelin

Grant, Virginia Canada 1937. Swimming—100 m. free style—4 x 100

m. relay, women

Gratchev, Konstantine U.S.S.R. 1927. Athletics—400 m.—4 x 400 m. relay Gray, Ronald Australia 1932. Ath-

letics—hop, step and jump Gray, Susan Douglas U.S.A. Swimming—400 m. free style, women Greeff, Johannes Christoffel South Africa 1935. Weightlifting—middleweight 75 kg.

Green, Dennis Allan Canoeing—1,000 m. K-2—10,000 m.

Gregory, Leon Stuart Australia 1932.

Athletics—4 x 400 m. relay

Greppi, Milena Italy 1929. Athletics
—80 m. hurdles—4 x 100 m. relay, women

Gretsch, Emile Luxembourg Fencing—epee, individual and team richaev, Boris U.S.S.R. 1928. Athletics—marathon

**Griffin, Winifred** *New Zealand* 1932. Swimming—100 m. free style—400

m. free style, women

Griffiths, William Edward Australia
1932. Boxing—lightweight 60 kg.

Grigalka, Otto U.S.S.R. 1925.

Athletics—discus Grimes, Charles L. U.S.A. 1935.

Rowing—eights

Grinham, Judith Brenda Great Britain

and Northern Ireland 1939. Swimming—100 m. backstroke—4 x 100

Gröndahl, Tage Henning Denmark
1931. Rowing—four-oars with cox
—four-oars without cox

Grossfeld, Abie U.S.A. 1934. Gymnastics

Gruber, Adolf Austria 1920. Athletics -marathon

**Gruchet, Andre** *France* 1933. Cycling —2,000 m. tandem Guarda, Nelson Brazil 1933. Rowing

-four-oars with cox Guillabert, Guy France 1931. Rowing -four-oars without cox

Guillou, Jean France 1931. Gymnastics

Guissart, René France 1929. Rowing -four-oars without cox 1931.

Guissen, Leonid U.S.S.R.
Rowing—eights
Gulbrandsen, Bjorn Norway
Yachting—dragon 1925.

Yachting—dragon **Gultom, Martha** Indonesia 1939.

Swimming — 100 m. backstroke, women

Gulyas, Karolyne Hungary ulyas, Karuyak Gymnastics, women " Damazan Turkey

Güngör, Ramazan 1931 Wrestling—free style, lightweight 67

Gunnarsson, Sven Evert

Rowing—four-oars with cox—eights

Gurdev Singh India 1933. Hockey

Gurics, György Hungary 1929.

Wrestling—Greco-Roman, middleweight 79 kg.

Robert Gutowski, 1935. Athletics—pole vault **Guzman, Eleazar** Chile 1932.

Shooting—silhouette Gvakharia, Nodar U.S.S.R. 1932.

Swimming—water polo yarmati, Dezsó Hun Hungary Gyarmati, 1927.

Swimming—water polo yarmati, Olga Hun Hungary 1924. Gyarmati, Athletics—long jump, women

1933 Gyenge, Valéria Hungary Swimming—100 m. free style—400 m. free style—4 X 100 m. relay, women

Gyuricza, József Hungary Fencing—foil, individual and team

Н

Haarhoff, Pierre France 1932. Athletics—400 m.—4 x 400 m. relay Haas, John U.S.A. 1909. Canoeing —10,000 m. C-2

Haas, Karl-Friedrich Germany 1931. Athletics—200 m.—400 m.—4 X 400 m. relav

Haase, Bertil Sweden 1923. Modern Pentathlon

Haase, Hertha Germany 1941. Swimming—4 x 100 m. relay, women **Habib**, **Ali** *Pakistan*. Hockey

Habib, Rahman Pakistan. Hockey Habibi, Emamali Iran 1931. Wrest-ling—free style, lightweight 67 kg. Habig, Ernst-Günter Germany 1935.

Football

Hackshall, **Keith** Australia 1927. Fencing—epee, team **Haddad, Hernán** *Chile* 1928. Ath-

letics—discus Hagen, Anker Norway 1920. Shooting

small bore, prone and three positions Hagen, Erich Walter Germany 1936.

Cycling—road race

Hahn, Kenneth A. U.S.A. 1928.
Swimming—water polo

Hailey, Louis Henry Australia 1926.

Hockey

Hockey

Hailou Abbebe Ethiopia 1933. Athletics
—100 m.—200 m.—400 m.—4x 100
m. relay—4 x 400 m. relay

Haisley, Ernie Leighton O. Jamaica
1936. Athletics—high jump

Håkansson, Erik Gumar Sweden
1926. Wrestling — Greco-Roman,
featherweight 62 kg.

Hakansson, Monty Australia. Wrestling—Greco-Roman, flyweight 52 kg.

Hakkarainen, Väinö Viljam Finland
1932. Wrestling—free style, lightweight 67 kg.

Halberg, Murray Gordon New Zealand
1933. Athletics—1,500 m.

Haldorson, Burdette E. U.S.A. 1934.

Haldorson, Burdette E. U.S.A. 1934.
Basketball

Hall, Albert N. U.S.A. 1934. Athletics—hammer throw

Hall, Eric William Great Britain and Northern Ireland 1932. Athletics— 50 km. road walk

Hall, Herbert Great Britain and Northern Ireland 1926. Wrestling— free style, featherweight 62 kg.

Hall, Lars-Göran Ivar Sweden 1927.

Modern Pentathlon

Hall, Noel William Australia 1913. Shooting—running deer Hämäläinen, Pentti Olavi Finland 1929.

Boxing—featherweight 57 kg. **Hamamura, Hideo** Japan 1932. Ath-

letics—marathon **Hamel, Jean Claude** France 1931.

Modern Pentathlon

Hamid, Abdul Pakistan. Hockey Hamilton, Graham Australia.
ming—4 x 200 m. relay
Hammer, Fred Luxembourg Swim-

Athletics—200 m.—long jump

Hámori, Jenó Hungary 1933. Fencing -sabre, team

Hamraberg, Enrique Colombia. Shooting—free pistol—silhouette **Hamzah**, *Malaya*. Hockey **Hanley**, **Richard Dennis** *U.S.A.* 1936.

Swimming—100 m. free style—4 x 200 m. relay

Hanlin, Robert Peter Australia 1931. Athlétics—shot put

Hänninen, Kauko Antero Finland 1930. Rowing-four-oars with cox-fouroars without cox

**Hansen, Borge** *Denmark* 1931. Rowing—four-oars with cox—four. oars without cox

ansen, Jyette Denmark 1932. Swimming — 200 m. breaststroke, Hansen, women

Hansson, Birte Sweden 1924. Swim-- springboard diving — high ming diving, women

Hansson, Karl Sture L. Sweden. Rowing-four-oars with cox-eights Hansson, Kjell Sweden. Rowing-

eights Happe, Ursula Germany 1926. Swimming—200 m. breaststroke, women Hara, Masao Japan 1935. Rowing—

Harding, Richard R. Canada 1934.

Athletics—100 m.—4 x 100 m. relay Hardisty, John Roderick E. Great Britain and Northern Ireland 1921. Football

Hardon, Helen Joyce Australia 1921. Fencing—foil, women

Hardy, Roland Great Britain and

Northern Ireland 1926. Athletics—20 km. road walk
Hardyal Singh India 1928. Hockey
Hari Chandra, Manicka V. Malaya
1930. Athletics—800 m.
Hari Pal India 1934. Hockey
Harper, Bryan Leslie Australia 1927.
Canoning 1 000 m. C.1 10 000 m.

Canoeing-1,000 m. C-l-10,000 m.

Harper, Donald De Wayne U.S.A. 1932. Swimming—springboard diving
Harrington, Sydney Great Britain and
Northern Ireland 1926. Weightlifting
—middle-heavyweight 90 kg.
Harris, Samuel Pakistan 1934.
Boxing—flyweight 51 kg.
Harris, Stanley, Jnr. U.S.A. 1934.
Hockey

Hockey

Harrison, John Young Australia 1924. Rowing—four-oars without cox Harrison, Keith John Great Britain

and Northern Ireland 1933. Cycling -1,000 m. scratch

Harsheim, Odd Norway 1924. Yacht-ing—5.5 m. Hart, Richard L. U.S.A. 1927.

Athletics—10,000 m.

Hartung, Kurt Germany 1925. Ath-

-marathon

Hase, Keiji Japan 1925. Swimming
—100 m. backstroke ,
Haslam, Eleanor Canada 1939. Athletics—100 m.—200 m.—4 x 100

m. relay, women

Hatch, Hector Rex Fiji 1936. Boxing
—welterweight 67 kg.

Hatlaczky, Ferenc Hungary
Canoeing—10,000 m. K-1

Hatziyakoumis, Nicolas Greece 1930.

Rowing—single sculls
Haudegand, Roger France 1932. Basketball

Haunstoft, Finn Denmark 1928.

Canoeing—10,000 m. C-2

Havens, Frank B. U.S.A. 1924.
Canoeing—10,000 m. C-1

Hay, William Douglas Singapore.

Hockey Hayachanta, Sophon Thailand. Foot-

Hayres, John Australia 1938. Swim-

ming—100 m. backstroke Hazard, Noel Edward Australia 1936. Boxing—featherweight 57 kg.

Heath, June Margaret Australia 1929. Athletics—javelin, women

Hecht, Duvall Y. U.S.A. 1930. Rowing—pair-oars without cox **Hedberg, Doris** Sweden 1935. Gym-

nastics, women Héder, János Hungary 1933. Gym-

nastics Hegarty, Denis South Africa 1912.

Yachting—5.5 m. einonen, Raimo 1935. Heinonen, Finland Gymnastics

Helenius, Jaakko Juhani Finland.

Canoeing—1,000 m. K-2 **Helfgott, Ben** *Great Britain and Northern Ireland* 1929. Weightlifting –lightweight 67½ kg.

Hellebrand, Helga Austria 1930. Canoeing—500 m. K-1, women Hellebuyck, Daniel Belgium 1933. Boxing—bantamweight 54 kg. Helliwell, David Leedom Canada 1935.

Rowing—eights
Hellsten, Voitto Valdemar Finland 1932. Athletics—400 m.—4 X 400 m. relay

Hellström, Ingegard Anita Sweden 1940.

Swimming—100 m. free style—400

m. free style—4 X 100 m. relay,

women

Charles Allen Australia Henderson, Weightlifting—bantamweight 1922.

**Henderson, Jerome** Singapore. Basket-

Henricks, Jon Malcolm Australia 1935. Swimming—100 m. free style—4 x 200 m. relay

Henry, Simone France 1938. Athletics —200 m.—4 x 100 m. relay, women Herbulot, Jean-Jacques France.

Herbulot, Jean-Jacques France. Yachting—5.5 m. Herman, Frans Belgium 1927. Athletics—3,000 m. steeplechase—10,000 m.

Hernandez, Enrique Cuba 1937. Rowing—four-oars without cox Hernek, István Hungary 1935. Canoe-ing—1,000 m. C-1

Herrmann, Siegfried Germany 1932. Athletics—1,500 m. Herssens, Walter Belgium 1930. Athletics—hop, step and jump Heskett, Geoffrey Australia. Basket-

ess, Claus-Gert Germany Rowing—pair-oars without cox Hess,

Hettema, Anne Jan South Africa 1933. Cycling—4,000 m. pursuit—road race Heurlin, Erik Ragnar Sweden. Canoe-ing—1,000 m. K-2 Hevesi, István Hungary 1931. Swim-

ming—water polo Hewitt, Harold Neil Australia 1938.

Rowing—eights Hewson, Brian Stanford Great Britain

and Northern Ireland 1933. Athletics –1,500 m.

Hewson, James E. U.S.A. Athletics-20 km. road walk

Hicks, Henry John Great Britain and Northern Ireland 1925. Athletics. marathon

Hietanen, Yrjo J. Finland. Canoeing —10,000 m. K-2 Higgins, Francis Peter Great Britain

and Northern Ireland 1928. Athletics -400 m.—4 x 400 m. relay

Hiki, Yoshiki Japan 1933. Rowing.

Hildreth, Peter Burke Great Britain and Northern Ireland 1928. Athletics -110 m. hurdles

Hilker, Hans-Gunter Germany 1932.

Swimming—water polo **Hill, James Roy** New Zealand 1930.

Rowing—single sculls

Hinde, John Frederick K. Great Britain and Northern Ireland 1928. Rowing eights—

Hindmar, Lars Erik Sweden 1921.
Athletics—20 km. road walk

Hipper, Kurt Germany 1932. Rowing double sculls

Hiraki, Ryuzo Japan 1931. Football Hirose, Hatsuko Japan 1937. Swimming - springboard diving - high diving, women

Hiroshima, Kurao Japan 1928. Athletics-marathon

Hirst, Mary Great Britain and Northern Ireland 1918. Gymnastics, women Hizon, Ricardo Philippines 1921.

Shooting—free pistol **Ho, Lien Siew** Singapore. Basketball **Ho, Robert** Singapore. Yachting dragon

Hobson, Noel Helmore New Zealand 1934. Hockey Hodge, Dan Allen U.S.A. 1932.

Wrestling-free style, middleweight

Hodgson, Thomas Sherlock Canada 1924. Canoeing—10,000 m. C-2

**Hódos, Imre** *Hungary* 1929. Wrestling -Greco-Roman, bantamweight 57

Höfer, Hermann Germany Football

Hoffmann, 1937. **Helga** Germany Athletics—long jump, women **Hoffmann, Karl** *Germany* 1935. Foot-

ball Hoffmann, Rudi Germany 1935. Foot-

Hogan, Hector Dennis Australia 1931.

Athletics—100 m.—200 m.—4 X 100 m. relay

Hogarth, Kevin John Australia 1934. Boxing—welterweight 67 kg. Hogben, Frances Great Britain and

Northern Ireland 1937. Swimming —100 m. free style—4 x 100 m. relay, women

Hoitsma, Kenmont U.S.A.Fencing—epee, individual and team Hölbl, Franz Austria 1927. Weight. lifting—heavyweight over 90 kg. Holiday, Edward Gilbert Singapore.

Yachting—dragon

Holmes, Barry Australia 1935. Swimming—high diving Holmes, William Great Britain and

Northern Ireland 1936. Cyclingroad race

Holmquist, Knut Anders Sweden 1918. Shooting—clay pigeon Holt, Jay James U.S.A.

1923. Wrestling—Gr weight 73 kg. -Greco-Roman, welter-

**Hoo, Cha-Pen** Republic of China. Basketball

Hopkins, Thelma Elizabeth Great Britain and Northern Ireland 1936. Athletics—high jump—long jump, women

Hopkinson, Frederick William Great Britain and Northern Ireland 1922. Shooting—small bore, prone and three positions

Horinek, Otto Czechoslovakia 1929.
Shooting—small bore, prone and

three positions
Horn, Robert M. U.S.A.Swimming—water polo
Horsfield, Leslie Noel South Africa

1913. Yachting—5.5 m. Horvat, Francisc Rumania

Wrestling—Greco-Roman, bantam-weight 57 kg.

Hosack, Ralph Robert Canada 1935.
Boxing—middleweight 75 kg.
Hosaka, Choji Japan 1920. Shooting
—free pistol—silhouette
Hoskin Sheila Great Britain and

Hoskin, Sheila Great Britain and Northern Ireland 1936. Athletics. long jump, women

Hoskyns, Henry William F. Great Britain and Northern Ireland 1931. Fencing—epee, individual—foil, team

–sabre, individual and team spodar, Zoltan Rumania Hospodar, 1933. Swimming—water polo

Maurice France 1931. Houdayer, Rowing—eights **Houghland, William M.** U.S.A.

1930. Basketball

Houston, Edward U.S.A.1937. Canoeing—10,000 m. K-2

Howard, David Ewart Canada 1918. Yachting—dragon Howard, Herald Clifford Canada 1923.

Yachting—dragon

Howard, Michael Great Britain and
Nothem Ireland 1928. Fencing— Fencingepee, individual and team

Howard, Patricia Elsie Australia 1938. Swimming springboard diving,

Howden, James Guthrie Australia 1934.

Rowing—eights
Howe, Judy Hult
Gymnastics, women U.S.A.

Howell, Walter Neville Australia 1939. Rowing—eights

Hoyle, Julie Great Britain and Northern Ireland 1939. Swimming—100 m. backstroke, women

Hoyos Vallejo, Ramon Colombia 1932. Cycling—4,000 m. pursuit Hradil, Karel Czechoslovakia 1937. Canoeing—1,000 m. C-l Hudson, Tom Great Britain and

Northern Ireland 1935. Modern Pentathlon

Hughes, Robert E. U.S.A. 193 Swimming—200 m. breaststrokewater polo

Human, Johannes Wagenar South Africa 1930. Shooting—small bore, prone

Hunits, József Hungary 1936. Canoeing—10,000 m. C-2

Hunter, Oliver Stanford British Guiana Athletics—J00 m.—200 m.

Huntingford, Patricia Ann Australia 1940. Swimming—100 m. back-stroke, women

Hurmuzachi, Georgeta Rumania 1936.

Gymnastics, women **Hurring, Lincoln William** N. New

Zealand 1931. Swimming—100 m. backstroke

Hurtado, Jose Cuba 1937. Rowing –four-oars with cox

Hurtado Castaneda, Pablo Colombia 1933. Cycling—road race

Husain, Báit Pakistan 1933. Boxing —welterweight 67 kg. **Husson, Guy** France 1931. Athletics
—hammer throw

Hwang, Ei Kyung Korea 1930. Boxing –light-welterweight 63½ kg.

**Iachine, Lev** *U.S.S.R.* 1929. Football **Iaounzem, Inessa** *U.S.S.R.* 1932. Athletics—javelin, women

Iassinskii, Anton U.S.S.R.

1911. Shooting—free pistol **Iatsynenko, Evguenii** U.S.S.R. 1925.

Canoeing—10,000 m. K-2

Ibarra Zapata, Raul Mexico

Shooting—free pistol

Ibbotson, George Derek Great Britain and Northern Ireland 1932. Athletics –5,000 m.

Ickeringill, Norman Thomas Australia 1923. Wrestling — Greco-Roman, featherweight 62 kg.

**Iglesias, Evaristo** *Cuba* 1925. Athletics—100 m.—110 m. hurdles Ignatavicius, Algimantas Australia.

Basketball Ignatiev, Ardalion U.S.S.R. 1930. Athletics—400 m.—4 x 400 m. relay Iizuka, Minoru Japan 1933. Wrestling —free style, bantamweight 57 kg. Ikeda, Mitsuka Japan 1932. Gym-

nastics, women

Ikeda, Mitsuo Japan 1935. Wrestling
—free style, welterweight 73 kg.

Iline, Anatolii U.S.S.R. 1931. Foot-

ball **Iliine, Boris** U.S.S.R. 1930. Yachting

Hiline, Victor U.S.S.R. 1932. Cycling

4,000 m. pursuit

Hoy, Nikola Vassilev Bulgaria 1932.

Basketball Im, Sang Jo Korea 1931. Cycling road race

Imaizumi, Kenichi Japan 1934. Basket-

Imamura, Takashi Japan 1934. Rowing

eights

Imnoi, Vichit Thailand. Basketball

Innis, Heather Australia 1939. Ath-

letics—javelin, women
Inokuma, Yukio Japan 1920. Shooting
—small bore, prone and three positions

Inovan, Sonia Rumania 1935. Gym-

nastics, women

Iougova, Vera U.S.S.R. 1937. Athletics
—200 m., women

U.S.S.R.Iouline, 1929 Anatolii U.S.S.R. 1929. Athletics—400 m. hurdles—4 x 400 m. relay

**Kharis** U.S.S.R.Iounitchev,

Swimming—200 m. breatstroke

Iounk, Bromo U.S.S.R. 1929. Athletics—20 km. road walk

Iqbal, Muhammad Pakistan 1927. Athletics—hammer throw

Irwin, Juno R. U.S.A. 1928. Swimming

—high diving, women Ishikawa, Yukio Japan 1932. Athletics –high jump

Ishimaru. Toshihito 1931. Japan

Boxing—lightweight 60 kg.

Ishimoto, Takashi Japan 1935. Swimming—200 m. butterfly

Ismailciuc, Simion Rumania 1930. Canoeing—1,000 m. C-2—10,000 m. C-2

Issaev, Anatolii U.S.S.R. 1932. Foothall

Itkina, Maria U.S.S.R. 1932. Athletics —200 m.—4 x 100 m. relay, women **Itoyama, Takashi** *Japan* 1932. Basket-

Ivanov, Albert U.S.S.R. 1931. Athletics —marathon

Ivanov, Igor U.S.S.R. 1931. Rowing

—four-oars without cox **Ivanov, Iuri** U.S.S.R. 1935. Fencing

—foil, team
anov, Valentine Ivanov. U.S.S.R.1934. Football

Ivanov, Viatcheslav U.S.S.R.1938. Rowing—single sculls Ivanov, Victor U.S.S.R. 1930.

Rowing —páir-oars without cox

Ivkovic, Vladimir Yugoslavia 1929. Swimming—water polo

Iwabuchi, Isao Japan 1932. Football Iwasaki, Yozo Japan 1936. Rowing -eights

Iwata, Tokasaburo 1901. Japan Shooting—clay pigeon

Jack, Hugh Reid Australia 1929.

Athletics—long jump Jackman, Lois Australia 1937. Ath-

letics—discus, women

Jackson, Alan Wharmby Great Britain and Northern Ireland 1933. Cycling -road race

Jackson, Arthur C. U.S.A. Shooting—small bore, prone and

three positions Jagdev Singh, India 1931. Athletics 400 m. hurdles

Jagodzinski, Henryk Poland. Rowing -pair-oars with cox

**Jahan Gul, Nooristani** Afghanistan. Hockey

Jahn, Joel Finland 1934. Yachting. dragon

Jaiswang, Phol Thailand 1930. Ath-

Jakabfy, Sandor Hungary 1932. Atlletics—200 m.—4 x 100 m. relay Jalal, Khan Pakistan 1927. Athletics

—javelin Jameson, Geoffrey Australia 1928.

Wrestling—free style, bantamweight 57 kg. **Janecek, Václav** *Czechoslovakia* 1929.

Athletics—200 m.—4 X 400 m. relay **Janiszewski, Zbigniew** *Poland* 1931. Athletics—pole vault

Janke, Friedrich Germany 1931. Athletics—5.000 m.

Jansen, Kathi Germany 1934. Swimming—100 m. free style—4 X 100 m.

Janson, Jonathan Great Britain and Northern Ireland 1930. Yachting. dragon

Jansson, Karl-Axel Rune Sweden 1932. Wrestling — Greco-Roman, middle-weight 79 kg.

Jany, Alexandre France 1929. Swimming—100 m. free style—4 x 200

**Irzenbowski, Jan** *Poland* 1933. Athletics—100 m.—200 m.—4 x 100 Jarzenbowski, m. relay

Jaskari, Tauno Antero Finland 1934. Wrestling—free style, bantamweight

Jay, Allan Louis Neville Great Britain and Northern Ireland 1931. Fencing
—epee, individual and team—foil, individual and team—sabre, team

Jayasuriya, Chandrasena P. Ceylon 1935. Boxing—lightweight 60 kg. **Jayasuriya**, **Hemapala P.** Ceylon 1930.

Boxing—bantamweight 54 kg. Jayme, Cesar Philippines 1918. Shooting-small bore, prone

Jazy, Michel France 1936. Athletics —1,500 m.

Jdanovitch, Victor Fencing—foil, team U.S.S.R.1938.

Jeangerard, Robert E. U.S.A. 1933.

Basketball

Jecko, Perry Timothy U.S.A. Swimming—4 x 200 m. relay Jemelka, Miroslay Czechoslo 1938.

emelka, Miroslav Czechoslovakia. Canoeing—1,000 m. K-2—10,000 m.

Jenei, Lázsló Hungary 1923. Swim-

ming—water polo Jenkins, Charles L. U.S.A. 1934. Athletics—400 m.—4 x 400 m. relay Jenkinson, John Edward Australia 1941. Rowing—four-oars with cox

Jensen, Ole Christian H. Denmark 1933. Shooting—small bore, prone

and three positions

Jensen, Palle Lykke Denmark 1936.

Cycling—road race

Jericevic, Vinka Yugoslavia Swimming—200 m. breaststroke. women

Jesudason, Janet Elizabeth Singapore

1936. Athletics—100 m., women **Jeszenszki, Lászó** *Hungary* 19 Athletics—3,000 m. steeplechase Jezic, Zdravko Yugoslavia

Swimming—water polo **Jigalova, Liubov** *U.S.S.R.* 1924. ming—high diving, women line, Gueorgui U.S.S.R.

1925. Rowing—pair-oars with cox **Jiminez**, F. Puerto Rico. Shooting—

clay pigeon

Jimenez Pena, Luis Mexico 1928. Fencing—epee, individual **Jindra, Jan** *Czechoslovakia*. Rowing

eights— Jinno, Hitomi Japan 1937. Swimming

-100 m. free style—4 x 100 m. relay

Jirásek, Jaroslav Czechoslovakia 1932. Athletics—4 x 400 m. relay

Jobson, Kate Margareth Sweden 1937.

Swimming—100 m. free style—4 x 100 m. relay, women

Jofre, Eder Brazil 1936. Boxing. bantamweight 54 kg.

Johannsen, Franz Germany 1921.
Canoeing—1,000 m. C-l—10,000 m.

Johansson, Karl Bengt Sweden 1926. Wrestling—Greco-Roman, flyweight 52 kg.

Reginald K. H. New Johansson.

Johnson, Albert Great Britain and Northern Ireland 1931. Athletics— 50 km. road walk Johnson, Derek James N. Great Britain

and Northern Ireland 1933. Athletics

—800 m.—4 x 400 m. relay **Johnson, George** *Liberia* 1938. letics—400 m.—800 m.—4 x 100 m. relay

Johnson, Keith Littlewood Singapore.

Yachting—dragon

Johnson, Margaret Australia 1937. Athletics—long jump, women hnson, Rafer L. U.S.A.

Johnson, 1934. Athletics—decathlon

Johnson, Rodney Australia 1927. Shooting—free pistol Johnson, Stephen Henry Great Britain and Northern Ireland 1929. Hockey

Johnston, Brian William New Zealand 1933. Hockey

Johnston, Richard Elsdon New Zealand 1931. Cycling—2,000 m. tandem Johnston, Warren Thomas New Zealand 1935. Cycling—1,000 m. scratch— 2 000 m. tandam 2,000 m. tandem

Johnstone, Colin Gordon New Zealand

1921. Rowing—four-oars with cox **Jokiel, Dorota** *Poland* 1934. Gymnastics, women

Jones, Charles N. U.S.A. 1934. Ath-

letics—3,000 m. steeplechase

Jones, John Shaw Great Britain and

Northern Ireland 1925. Swimming

—water polo **Jones, K. C.** *U.S.A.* 1932. Basketball **Jones, Louis W.** *U.S.A.* 1932. Athletics —400 m.—4 x 400 m. relay **Jones, Richard Hugh** New Zealand

1930. Weightlifting — heavyweight over 90 kg.

Jones, William Australia. Canoeing 1,000 m. C-2—10,000 m. C-2 Jongeneel, James C. U.S.A. 1922.

Hockey

Jonker, Charles South Africa 1933.
Cycling—4,000 m. pursuit—road race

Joseph, Leresae Stepane Kenya 1937.

Athletics—high jump Joseph, Lois Margaret Australia 1934.

Fencing—foil, women Joyce, James Robert Australia 1936.

Athletics—110 m. hurdles **Julmanichoti, Sopon** *Thailand*. Basketball

Jungwirth, Stanislav Czechoslovakia 1930. Athletics—1,500 m. Frantisek Czech

Czechoslovakia. Cycling—4,000 m. pursuit—road race Juston Indonesia. Football

1931.

Kaaleste, Mikhail U.S.S.R.

Canoeing—1,000 m. K-2 **Kachkarov, Igor** U.S.S. U.S.S.R.1933. Athletics—high jump Kacic, Hrvoje Yugoslavia 1932. Swimming—water polo Kadiaikine, Evguenii U.S.S.R. 1928. Athletics—3,000 m. steeplechase

alim, Khawaja *Pakistan* 1930. Athletics—110 m. hurdles—400 m. Kalim. hurdles

Kalinina, Lidia U.S.S.R. 1937. Gymnastics, women

Kamamoto, Fumio Japan 1918. Athletics—hammer throw

Kämmerer, Alfred Germany Wrestling—free style, bantamweight
—Greco-Roman, bantamweight, 57

Kane, Harry Great Britain and Northern 1933. Athletics—400 m. Ireland hurdles

**Kanev, Gueorgui Stantchev** *Bulgaria* 1934. Basketball

Kangasniemi, Taisto Ilmari Finland 1924. Wrestling—free style, heavy-weight—Greco-Roman, heavyweight

weight—over 87 kg.

onizsa. Tivadar Hungary
nolo Kanizsa, Swimming—water polo

Kannayan, Muhamed India 1932. Football

Kantorek, Pavel Czechoslovakia 1930. Athletics—10,000 m.—marathon

Kanuti, Arap Sum Kenya 1934. Athletics—marathon Kapassazov, Velik Nikolov Bulgaria

1935. Gymnastics U.S.S.R.

Kapitonov, Victor road race Kaplan, Hamit Turkey 1934. Wrestling

-free style, heavyweight—Greco. Roman, heavyweight over 87 kg. **Kaplaniak, Stefan** *Poland* 1933.

Canoeing—1,000 m. K-1—10,000 m.

Karakachiants, Tatiana *U.S.S.R.* 1925. Swimming—high diving, women Karassev, Nikolai *U.S.S.R.* 1927.

Karassev, Nikolai U.S.S.R. 1927. Rowing—four-oars without cox Karim, Amanullah Malaya. Hockey Karlén, Maude Sweden 1932. Gym-

nastics, women

Karlsson, Hjalmar Sweden. Yachting

Kárpáti, Gyorgy Hungary 1935. Swimming—water polo Kárpáti, Rudolf Hung

Hungary 1920. Fencing—sabre, individual and team Karpoy, Richard U.S.S.R. 1931. Boxing—light.middleweight 71 kg. Kartosia, Guivi U.S.S.R. 1929. Wrest-

ling—Greco-Roman, middleweight 79

Karuppiah, Sinniah Malaya 1937. Athletics-–100 m.

Karvonen, Veikko Leo Finland 1926. Athletics—marathon

Kasahara. Shigeru Japan Wrestling—free style, lightweight 67 kg.

Kasakov, Iuri U.S.S.R. 1938. Swim-

ming—springboard diving **Kaschlun, Günther** Germany 1935.

Rowing—four-oars without cox

Kato, Junichi Japan 1935. Rowing

**Katsuramoto, Kazuo** *Japan* 1934. Wrestling—free style, middleweight

79 kg.

Katter, Berndt Leopold Finland 1932. Modern Pentathlon

Kávai, Zoltán Hungary 1931. Rowing -four-oars without cox

Yoshiaki Japan Kawashima Athletics—marathon

Käyhkö, Karri Kalervo Finland 1937. Swimming—100 m . free style—400 m. free style

Keane, Donald Michael Australia 1930. Athletics—20 km. road walk **Kejr, Vladimir** Czechoslovakia. Gym-

nastics

Keleti, Agnes Hungary 1921. Gym-

nastics, women Kelley, John J. U.S.A. 1930. Athletics -marathon

Kelly, John B. Jnr., U.S.A. 1927.

Rowing—single sculls

Kelly dos Santos, Sylvio Brazil 1935.

Swimming—400 m. free style

Kemp, Dennis Arthur Australia 1931.

Hockey

Kempe, James Wasson, Jnr., Bermuda 1923. Yachting—dragon Kempiah, Muhamad

India Footbáll

Kent, Leonard Bruce New Zealand 1928. Cycling—4,000 m. pursuit Keough, Harry J. U.S.A. 1927. Football

Hungary Keresztes, Attila Fencing—sabre team

Kerr, George Ezekiel Jamaica 1937. Athletics—400 m.—4 x 400 m. relay **Kerslake, William Roy** U.S.A. 1929. Wrestling—free style, heavyweight over 87 kg.

Kertész, Alice Hungary 1935. Gym-

nastics, women

Kesavan, Soon Singapore 1938. Athletics—100 m.—200 m.

Khaboutdinov, Ravil U.S.S.R. 1928.

Weightlifting—lightweight 67½ kg. **Khaliq, Abdul** *Pakistan* 1933. Athletics
—100 m.—200 m.—4 x 100 m. relay Athletics Khan, Abdullah Pakistan

Athletics—400 m.—800 m. **Khan, Shamsher** *India* 1931. Swimming—200 m. breaststroke—200 m.

Kharine, Pavel *U.S.S.R.* 1927. Canoeing—1,000 m. C-2—10,000 m. C-2 Khin Pe Gyi *Burma*. Yachting—12

Khojastehpour, Mohamad-Ali Iran 1931. Wrestling—free style, flyweight 52

**Kibet, Boit** Kenya 1934. Athletics—400 m.—4 x 400 m. relay

Kiefer, Jakob Germany 1919. Gymnastics

ienast, Ulrich Germany 1937. Boxing—light-middleweight 71 kg. ilgour, Lennox Trinidad 1928. Weightlifting—middle-heavyweight 90

Kilian, Inge Germany 1935. Athletics

—high jump, women Killeen, Danny K. U.S.A.1933.

Yachting—dragon

Killermann, Klara Hungary 1929.

Swimming — 200 m. breaststroke, women

Kim, Chang Hee Korea 1921. Weight. lifting—lightweight 67½. kg.

Kim, Choon Pae Korea. Basketball Kim, Hyung I. Korea. Basketball Kim, Hae Nam Korea 1929. Weigl Weight. lifting—bantamweight 56 kg.

Kim, Ho Soon Korea 1929. Cycling

road race

**Kim, Sung Jip** *Korea* 1919. Weight. lifting—middleweight 75 kg.

Kim, Yun Ki Korea 1922. Shooting -free pistol

Kim, Young Ki Korea. Basketball Kim, Young Soo Korea. Basketball King, Leamon U.S.A. 1936. Athletics —4 x 100 m. relay x 100 m. relay

Kinsella, Edward Francis Ireland 1931. Athletics—110 m. hurdles

Kiptalam, Arap Keter Kenya 1932.
Athletics—800 m.—4 x 400 m. relay
Kirby, Bruce Robert William Canada
1929. Yachting—Finn
Kirschner, Herbert Germany 1925.
Canoeing—1 000 m. C-2

Canoeing—1,000 m. C-2 **Kiss, Lajos** *Hungary* 1934. Canoeing —1,000 m. K-1

Kiszkurno, Zygmunt Poland 1921. Shooting—clay pigeon

Kittu, Krishna Swamy India 1932.

Football Kivelä, Ezro Olavi Finland 1930.

Athletics—200 m.—4 x 400 m. relay **Kiyofuji, Akira** *Japan* 1932. Athletics –100 m.—200 m.—4 x 100 m. relay **bouch, Rudolf** *Czechoslovakia*. Klabouch, Canoeing—1,000 m. K-2—10,000 m.

Klass, Mary Beatrice Singapore 1935. Athletics—100 m.—200 m., women Klein, Herbert Germany 1923. Swim-

ming—200 m. breaststroke lein, Jaquelyn J. U.S.A U.S.A.1937.

Gymnastics, women Klein, Robert Germany 1925. Gymnastics

Kleine, Theo Germany 1924. Canoeing—10,000 m. K-2 Klics, Ferenc Hungary 1924. Athletics

–discus

Klimov, Grigirii 1933. U.S.S.R.Athletics—50 km. road walk Klimov, Serguei U.S.S.R.1935.

Canoeing—10,000 m. K-2 Klipoya, Liudmila U.S.S.A U.S.S.R.1937. - 100 m. backstroke, Swimming women

Kloimstein, Josef Austria 1929. Rowing -pair-oars with cox—pair-oars without cox

Klomp, Birgit Germany 1940. Swimming—100 m. free style—4 x 100

m. relay, women

Knapp, Kathryn Elizabeth U.S.A. 1938. Swimming—4 X 100 m. relay, women **Knapp, Reinelde** Austria 1933. Ath-

letics—high jump, women

Knights, Robert Edwin Great Britain
and Northern Ireland 1931. Swimming—water polo

Knörzer, Lothar Germany 1933.
Athletics—4 x 100 m. relay
Knowles, Durward Randolph Bahamas.

Yachting—star Michel Knuysen, Belgium

pair-oars without cox Rowing-Ko, Bu-Beng Republic of China 1937.
Weightlifting—middleweight 75 kg.
Ko, Se Te Korea. Basketball
Ko, Tai Cheun Singapore. Basketball
Kobayashi, Tadao Japan 1930. Football

ball

Kocerka, Tedor Poland 1927. Rowing

—single sculls Koch, Desmond D. 1932. U.S.A.Athletics—discus

Kocheleva, Olga U.S.S.R.1932. Athletics—200 m., women

Kocsis, Miklós Hungary 1932. Shoot-

Kocas, Manabu Japan 1935. Swimming — running deer

Koga, Manabu Japan 1935. Swimming — 100 m. free style—4 x 200 m. relay

Kogake, Teruji Japan 1932. Athletics — hop, step and jump

Koh, Eng Tong Malaya 1922. Weight. lifting—featherweight 60 kg

köhler, Gisela Germany 1922. Weight. lifting—featherweight 60 kg. Köhler, Gisela Germany 1931. Athletics—100 m.—200 m.—80 m. hurdles—4 x 100 m. relay, women Köhler, Hans Germany 1936. Swimming—100 m. free style—400 m. free style—4 x 200 m. relay Köhler, Siegfried Germany 1935.

Köhler, Siegfried Germany 1935. Cycling—4,000 m. pursuit

Kohn, René *Luxembourg* 1933. Swimming—200 m. breaststroke
Kojima, Yoshio *Japan* 1931. Athletics

-hammer throw

Kolb, Willi Germany 1934. Weight. lifting—lightweight 67½ kg.

Kolev, Ivan Petkov Bulgaria
Football 1930.

Koloumbet, Nikolai U.S.S.R.1933.

Cycling—road race Erling Norway 1915. -small bore, prone and Kongshaug, Shooting—

three positions Koniaeva, Nadejda U.S.S.R.

Athletics—javelin, women König, Franz Austria 1927. Rowing

König, Franz Austrua D. ...
—pair-oars with cox
Konno, Ford H. U.S.A. 1933. Swimming—4 X 200 m. relay
Konno, Hitoshi Japan 1934. Basketball
Vana Akira Japan 1929. Gymnastics
1930 Weight. Kono, Akira Japan 1929. Gymnastics Kono, Tommy U.S.A. 1930. Weight. lifting—light-heavyweight 82½ kg. Konomi, Vjitoshi Japan 1911. Shooting Weight.

-clay pigeon

**Konovalov, Iuri** *U.S.S.R.* 1929. Athletics—100 m.—200 m.—4 x 100 m. relay Konrad, Walter 1928. Germany

Athletics—10,000 m. Kooistra, Sam G. 1935.

Swimming—water polo poistra, William U.S.A. 1926. Kooistra,

Swimming—water polo
Kopper, Ruy Brazil 1930. Rowing four-oars with cox

Kopyto, Jan Poland 1934. Athletics \_\_javelin Koranda, Miroslav Czechoslovakia.

Rowing-Korhonen, Väinö Kalevi Finland 1926.

epee, individual — Modern Fencing -Pentathlon

Korondi, Margit Hungary 1932.

Gymnastics, women oscak, Mladen Yugoslavia Koscak, 1936. Football

**Koschel, Herbert** Germany 1921. Athletics—javelin

Koski, likaa Finland 1928. Boxing. oski, likaa ruuana. heavyweight over 81 kg. heavyweight over 81 kg. Poland 1938. Gym-Kot, Natalia Poland

nastics, women

Kotila, Paavo Edvard Finland 1927. Athletics—marathon

Kotlusek, Nada Yugoslavia 1934. Athletics—discus—shot put, women Koulaev, Boris U.S.S.R. 1929. Wrest-ling—free style, light-heavyweight 87

Kourennoi, Viatcheslav U.S.S.R. 1932. Swimming—water polo

-clay pigeon

Kouznetsov,

Koutenko, Iuri U.S.S.R. 1932. Ath-

letics—decathlon **Kouts, Vladimir** *U.S.S.R.* 1927. Ath-

letics—5,000 m.—10,000 m. **Koutsis, John** *Greece* 1908. Shooting

U.S.S.R.

1928.

Boris

Football Kouznetsov, Lev U.S.S.R.1930. Fencing-sabre, individual and team Kouznetsov, Vassili U.S.S.R. 1932 Athletics—decathlon **Kouznetsov**, **Vladimir** *U.S.S.R.* 1931. Athletics—javelin Koyacic, Zdravko Yugoslavia 1927. Swimming—water polo **Kovács, Csaba** *Hungary* 1932. Rowing —four-oars without cox **Kovács, Gyula** *Hungary* 1917. Wrestling — Greco-Roman, light-heavy weight 87 kg. Kovács, József Hungary 1926. Athletics—10,000 m. Kovács, Leslie Australia 1925. Fencing -sabre, team Kovács, Miklos Hungary Shooting—running deer **Kovács, Pal** *Hungary* 1912. Fencing —sabre, individual and team **Koyácsné Nyári, Magda** *Hungary* 1921. Fencing—foil, women

Kovatchev, Nikola Dimitrov Bulgaria 1934. Football

Kozak, Dorothy Elsie Canada 1932. Athletics—4 x 100 m. relay—long jump, women

Kozak, Walter Canada 1931. Boxing —welterweight 67 kg. **Kozma, Louis** *Belgium* 1938. Swimming Awert Czechoslovakia.

-double sculls
Sándor Huma –200 m. breaststroke Krajmer, Rowing-Krasznai, Athletics—javelin Krebs, Sándor Hungary 1936. Shooting free rifle—small bore, prone and three positions **Kreer, Vitold** *U.S.S.R.* 1932. Athletics hop, step and jump Krepkina, Vera U.S.S.R. Athletics—100 m.—4 x 100 m. relay, women **Krick, Frank** *U.S.A.* 1910. Canoeing —10,000 m. C-2 Krieger, Byron U.S.A. 1920. Fencing —foil, individual and team 1937. Krier, Annette Luxembourg Gymnastics, women riukov, Vladimir 1925. Kriukov, U.S.S.R.Rowing-eights Krivonossov, Mikhail U.S.S.R. 1929. Athletics—hammer throw Kropidlowski, Kazimierz Poland 1931. Athletics—long jump **Kroumigne, Ian** *U.S.S.R.* 1930. Basket-Kroutova, Ninel U.S.S.R. 1926. Swimming—springboard diving, women Krstic, Dobrosav Yugoslavia 1932. Football Kruize, Gerrit U.S.A. 1923. Hockey Günther Argentine 1934. Athletics—discus

Krzesinska, El bieta Poland 1934. Athletics—long jump, women Krzyszkowiak, Zdzisław Poland 1929. Athletics— 10,000 m.— 3,000 m.

Kubota, Kyoko Japan 1933. Gymnastics, women **Kubota, Masami** Japan 1931. Gym-Kueber, Philip Thomas Canada 1934. Rowing—eights **Kühl, Jürgen** *Germany* 1934. —400 m.—4 x 400 m. relay Kuismanen, Simo Johannes Finland. Canoeing—10,000 m. K-2 Kukier, Henryk Poland 1930. Boxing —flyweight 51 kg.

Kular, Hardev Singh Kenya. Hockey
Kumar, Amir India 1923. Hockey
Kum, Szilárd Hungary 1935. Shooting Künzel, Ingrid Germany 1938. Swim-–400 m. free style—4 x 100 m. relay, women

Kurrell, Pamela Joan U.S.A. 1939. Athletics—discus, women Kurschat, Harry Germany 1933. Boxing—lightweight 60 kg. Kushnir, David Israel 1931. Athletics —long jump **Kusion, Maria** *Poland* 1936. Athletics —100 m.—4 x 100 m. relay—long jump, women Kuszewski, Marek Fencing—sabre, individual and team **Kvissberg, Anders Helge** *Sweden* 1929. Shooting—free rifle—small bore prone and three positions

Kwartler, Allan S. U.S.A. 1917.

Fencing—sabre, individual and team

Kwee, Kiat Sek Indonesia. Football

Kyle, Douglas H. Canada 1932.

Athletics—5,000 m.—10,000 m.

Kyle, Maeve Ireland 1928. Athletics—

100 m.—200 m. women 100 m.—200 m., women L

Athletics—discus—javelin, women

Larsen, Allan Juel Denmark 19:

Cycling—1,000 m. time trial

Larsen, Ernst Norway 1926. Athlet Athletics —3,000 m. steeplechase **Larsen, John H.** *Norway* 1913. Shooting—running deer Larsen, Uffe Schultz Denmark 1921. Shooting—small bore, prone and three positions Larsson, Anna Karin Sweden 1941. Swimming—400 m. free style—4 X 100 m. relay, women Larsson, Olof Henrik Sweden. Rowing —eights—four-oars with cox Laskau, Henry H. U.S.A. 1916. Athletics—20 km. road walk Lassenius, Lars Torbjörn Finland 1931. Athletics—decathlon Lataste, Jaques France 1922. Fencing —foil, individual and team t**eef, Shaikh Abdul** *India* 1934. Lateef. Football **Lachmann, Karen** Denmark 1916. Latif, Muhammad Pakistan Fencing—foil, women

Lafortune, François-J.-M.-G. Belgium Wrestling—free style, welterweight 73 1932. Shooting—small bore, prone and three positions Latif, Rahman Pakistan. Hockey Larisa U.S.S.R. Lafortune, Jean-Josse-Marcel Belgium 1900. Shooting—free pistol Latynina. Gymnastics, women Laudonio, Abel Ricardo Argentine 1938. Lafrenz, Anne-Katrin Germany 1936. Boxing—flyweight 51 kg. **Lauer, Martin** Germany 1937. Athletics—110 m. hurdles—decathlon **Laufer, Heinz** Germany 1925. Athletics—110 m. Athletics—discus—shot put, women Lagorara, Luciana Italy 1936. Gymnastics, women Lagorara, Wilma Elena Italy 1939. letics—3,000 m. steeplechase **Laurent, Andre** *Belgium* 1931. Swim-Gymnastics, women Lagos, Ovidio Manuel Argentine 1912. ming—100 m. free style **Laurent, Ray** New Zealand 1931. Yachting-star Laguetko, Anatolii U.S.S.R. 1936. Boxing—lightweight 60 kg. Lahti, Veikko Olavi I. Finland 1926. Wrestling — free style, light-heavy weight — Greco-Roman, light-heavy Rowing—four-oars with cox Laurindo dos Santos, Ulisses Brazil 1929. Athletics—400 m. hurdles Laursen, Hanna Denmark 1936. Swimming—high diving, women

Lavelli, Giuseppe Fermo Italy 1928. weight 87 kg. Lal, Lam-Kwong Republic of China. Athletics—marathon Basketball **Lavine,** Robin Jerome South Africa 1936. Shooting—small bore, prone Laing, Douglas Australia. Swimming water polo and three positions **Lavrov, Mikhail** U.S.S.R.

Athletics—50 km. road walk Lal, Raghbir India 1929. Hockey Lambert, George H. U.S.A. 1928. Modern Pentathlon Lawrence, Allan Cleve Australia 1930. France Athletics—5,000 m.—10,000 m. **Lawrence, Thomas** *Malaya*. Hockey Lambert, Marthe Athletics—80 m. hurdles—long jump, women Lawrence, Valerie Dawn Australia 1936. Lambrechts, Marcel Belgium 1931. Athletics—400 m. hurdles Athletics—discus—shot put, women **Laxman, Shankar** *India* 1926. Hockey

Land, Raymond Charles Australia 1930. Athletics—100 m.—4 X 100 m. relay Landero, Pedro Philippines 1913. Weightlifting—bantamweight 56 kg. Landstrom, Eeles Enck Finland 1932.

Athletics—1,500 m.

Lane, Pearce Allen U.S.A. 1930.

angenau, Jutta Germany 1933. Swimming—100 m. butterfly, women

Language Community Language Community Language Community Community

Lappalainen, Onni Armas Finland 1922. Gymnastics Larking, Guhhid Maria Sweden 1936.

Athletics—high jump, women Larney, Marjorie L. U.S.A.

Onni Armas Finland

Athletics—pole vault

Boxing—welterweight 67 kg. Langenau, Jutta Germany

steeplechase

**Laybourne, John Sylvester** Great Britain and Northern Ireland 1927. Football

Le-Trung-Ting Viet-Nam. Cyclingroad race

Lea, James G. U.S.A. 1932. Ath-

letics—400 m. Lean, David Francis Australia 1935. Athletics—400 m. hurdles—4 x 400 m. relay

Leane, Pátrick Francis Australia 1930. Athletics—decathlon

Lecante, Jean-Claude *France* 1934. Cycling—4,000 m. pursuit **Lecuona, Raphael** *Cuba* 1928. Gym-

nastics

Lee, Chang Hoon Korea 1935. Athletics—marathon

Lee, Chak Men Singapore. Basketball Lee, Joung Ki Korea 1937. Wrestling —free style, flyweight 52 kg. Lee Kah Fook Malaya 1935. Athletics Basketball

—100 m.—200 m. Lee, Kyung Sob Korea 1922. Weight.

lifting—featherweight 60 kg. Lee, Sang Kyoon Korea 1931.

Wrestling—free style, bantamweight 57 kg. Leech, Faith Yvonne Australia 1941. Swimming—100 m. free 4 x 100 m. relay, women Leegstra, T. Hidde U.S.A. style-

Hockey

Lees, John Asa Lawrey Australia 1931. Gymnastics

Leeson, Keith Cecil Australia 1928. Hockey

Lefevre, Jacques France 1928. Fencing -sabre, individual and team

—sabre, individual and team

Legrand, Eugene France 1934. Boxing
—light-middleweight 71 kg.

Legesse Beyene Ethiopia 1934. Athletics—100 m.—200 m.—400 m.—4 x 100 m. relay—4 x 400 m. relay

Leguery, Edouard France 1934.

Rowing—eights
Lehtelä, Veli Veikko V. Finland 1935. Rowing-four-oars with cox-four. oars without cox

Lehto, Tapio Finland 1930. Athletics

—hop, step and jump

Lehtonen, Kyösti Emil Finland 1931.

Wrestling — Greco-Roman, lightweight 67 kg.

Leimuvirta, Olavi Erkki Finland 1935. Gymnastics

Leischen, J. Fernand Luxembourg 1919. Fencing—epee, individual and team

Leisching, Leonard John South Africa 1934. Boxing—featherweight 57 kg. Len, Shih-Chuan Republic of China 1931. Boxing—welterweight 67 kg.

Lennard, Jack Warner Australia 1930. Football

**Leone, Guiseppina** *Italy* 1934. letics—100 m.—200 m.—4 x 100 m. relay, women

Vladimir U.S.S.R.1937. Leonov. Cycling—2,000 m. tandem

Barbara Poland 1936 Lerczak, Athletics—100 m.—200 m.—4 x 100 m. relay, women

**Leustean, Elena** *R* Gymnastics, women Rumania 1935.

Leva, Emile Belgium 1931. Athletics \_800 m.—1,500 m.

Levenson, Stanley Allan Canada 1938. Athletics—100 m.—4 x 100 m. relay Lewin, Derek James Great Britain and Northern Ireland 1930. Football Lewis, Dale F. U.S.A. 1933. Wrest-

-Greco-Roman, lingheavyweight over 87 kg.

Lewis, James Leonard Great Britain and Northern Ireland 1927. Football Libbis, Reginald Australia 1933. Rowing—four-oars with cox **Libeer, René** France 1934. Boxing—

flyweight 51 kg. **Lichiardopol, Gheorghe** *Rumania* 1913.

Shooting—silhouette

Liem, King Ling Indonesia 192:
Weightlifting—featherweight 60 kg.
Lievore, Giovanni Italy 1932. Atl
letics—javelin Ath-

letics—javeli Liew, Foh Shin Malaya 1898. Shooting—clay pigeon **Liljedahl, Hans Gustaf** Sweden 1913.

Linguali, Hans Gustal Sweden 1913.
Shooting—clay pigeon
Lim, David Ting Khiang Singapore.
Swimming—water polo
Lim, Eduardo Philippines. Basketball
Lim, Heng Chek Malaya 1936.
Swimming—100 m. backstroke

Swimming—100 m. backstroke

Lim, Jose N. Republic of China 1934.

Weightlifting—featherweight 60 kg.

Lim, Tek Pan Singapore. Swimming -water polo

**Lim, Wha Dong** Korea 1938. Athletics

—marathon
Limcharern, Vichai Thailand 1936.
Boxing—bantamweight 54 kg.
Linan Saldana, Felipe Mexico 1931.
Cycling—road race

Linca, Necolae Rumania 1929. Boxing -welterweight 67 kg.

Lincoln, Mervyn George Australia 1933. Athletics—1,500 m.

Tor-Kristian Finland Yachting—dragon
Lindberg, Karin Sweden 1929. Gym-

nastics, women **Lindblad, Bengt Olof** Sweden 1925.

Wrestling—free style, middleweight

Lindblom, Ake Sigvard H. Sweden 1919. Shooting—free pistol **Lindfors, Berndt Torbjörn** Finland 1932.

Gymnastics Lindner, Dieter

Athletics—20 km. road walk

Ling, Jing-Huan Republic of China. Basketball

Ling, Te-Sheng Republic of China 1928. Athletics—long jump Linnosvuo, Pentti Tapio Finland 1933.

Shooting—free pistol—silhouette **Liposinovic, Luka** *Yugoslavia* 1932. Football

Lissenko, Constantin France 1933. Athletics—200 m.—4 X 100 m. relay Litouev, Iuri U.S.S.R. 1925. Athletics —400 m. hurdles—4 x 400 m. relay

Littomericzky, Maria Hungary 1927.
Swimming—100 m. butterfly—4 X
100 m. relay, women
Ljung, Carl-Åke Sweden. Canoeing
—1,000 m. K-2

Ljunggren, John Arthur Sweden 1919. Athletics—20 km. road walk—50 km. road walk

Ljungquist, Bengt Sweden Fencing—epee, team **Llabot Alonso, Juan** Venezuela 1912.

Shooting—small bore, prone and three positions

**Lochilov, Vladimir** U.S.S.R.1932. Athletics—shot put

Lombard, Ronald Peter South Africa

Gymnastics

Lombardo, Vincenzo Italy 1932. Athletics—200 m.—4 x 100 m. relay Long, Phyllis Ann Great Britain and Northern Ireland 1936. Swimming—springboard diving—high diving, women

Longsjo, Arthur M. U.S.A.

Cycling—4,000 m. pursuit **Loo, Hor-Kuay** *Republic of China.* Basketball

Looby, William E. U.S.A. 1931. Football

Loomer, Lome Kenneth Canada 1937.

Rowing—four-oars without cox **Lopez, Ney** Colombia 1925. Weight. lifting—lightweight 67½ kg.

Lopez-Torres, Armando Peru 1928. Shooting—silhouette Lord, Ronald Allan Australia 1929.

Football

Lorette, Franz Belgium 1935. Hockey Lorger, Stanko Yugoslavia Athletics—110 m. hurdles

Loubscher, Henry James South Africa 1936. Boxing — light-welterweight

1936. DOAING — I.G....
63½ kg.

Loudon, Murray Clarke New Zealand
1931. Hockey
Loughran, Francis Patrick Australia
1931. Football
Lourenco, Carlos R. Portugal. Yachting —dragon ing—dragon Low, Lawrence E. U.S.A.

1920. Yachting—star Loyzaga, Carlos Philippines. Basket-

ball **Lozada, Agapito** *Philippines* 1938. Swimming—200 m. butterfly—4 x

200 m. relay Lozada, Gertrudez Philippines 1943. Swimming—100 m. free style—400 m. free style, women

Lozano Borgono, Francisco Mexico Cycling—road race

Lozanov, Bojil Naydenov Bulgaria 1934. Boxing—heavyweight over 81 kg. **Lubell, Nathaniel** *U.S.A.* 1916. Fencing

-foil team **Lubinus, Hans** Germany 1893. Yachting 5.5 m

ing—5.5 m. **Lucarelli, Vittorio** *Italy* 1928. Fencing -foil team

Lucas, Carlos Chile 1930. Boxing-

light-heavyweight 81 kg. **Lucas, Peter** New Zealand
Rowing—four-oars with cox

Lucca Escobar, Enrique Venezuela 1923. Shooting—small bore, prone position Lucht, Edward William Canada 1931. Basketball

Lücker, Alfred Germany 1931. Hockey Ludick, Albert E. R. South Africa 1939. Boxing—flyweight 51 kg. Lund, Ivan Bernard Australia 1929.

Fencing—epee, individual and team **Lundberg, Torsten Ragnar** *Sweden* 1924.

Athletics—pole vault **Lunde, Peder** Norway 1918. Yachting –5.5 m.

Luque Ballen, Jorge A. Colombia. Cycling—road race

Lusien, Odette France 1927. Swimming—100 m. butterfly, women

**Lusk, Stanislav** Czechoslovakia. Rowing—eights
Lüttge, Johanna 1936. Germany

Athletics—shot put, women **Luttimont**, **Bamphen** *Thailand*. Foot-

#### M

Mabuchi, Ryo Japan 1933. Swimming springboard diving—high diving **Donald. Bruce D.** *U.S.A.* 192 MacDonald, Bruce D. U.S.A. 1927. Athletics—20 km. road walk MacDonald, Irene M. Canada 1932,

 springboard diving. Swimming women

MacDonald, Jacqueline Canada 1932. Athletics—discus—shot put, women Machado de Barros, Jorge Brazil 1935. Athletics—100 m.—200 m.—4 x 100 m. relav

Machek, Vaclav Czechoslovakia 1925. Cycling—1,000 m. scratch—2,000 m. tandem

Macintosh, Donald de F. Canada 1931. Basketball

Stuart Australia 1937. Mackenzie,

Rowing—single sculls

Macmillan, Donald R. T. Australia
1928. Athletics—800 m.

Macquet, Michel France 1932. Athletics—1932.

letics—javelin

Madigan, Antony Australia. Boxing
—light-heavyweight 81 kg.

Magai, Daniel Hungary 1932. Fencing

—sabre team **Magyar, László** *Hungary* 1936. Swim-

ming—100 m. backstroke Mahana, Victor Chile 1922. Basketball Mahud, Jan Pakistan. Athletics—800 m.—1,500 m.

Mainka, Bertold Poland. Rowing-

maina, Period Totana. Rowing—pair-oars with cox

Maitland, Francis John V. Australia
1914. Shooting—silhouette

Majdloch, Frantisek Czechoslovakia
1929. Boxing—flyweight 51 kg.

Mäkinen, Eino Matias Finland 1926.

Weightlifting—heavyweight over 90.

Weightlifting—heavyweight over 90

Mäkinen, Rauno Leonard Finland 1931.

Wrestling — Greco-Roman, feather-weight 62 kg.

Malcherczyk, Ryszard Poland 1934.
Athletics—hop, step and jump

Malitz, Werner Germany 1926.

Cycling—4,000 m. pursuit alta, Wenceslau Brazi Modern Pentathlon Malta, 1931. Brazil

Mamo Wold Ethiopia 1929. Athletics —800 m.—1,500 m.—4 X 100 m. relav

Mander, Peter Garth New Zealand 1928. Yachting—12 sq. m.

Mandlík, Vilém Czechoslovakia 1936.

Athletics—200 m.—4 x 400 m. relay laneev, Vladimir U.S.S.R. 1932. Maneev, weight 73 kg.

Edoardo
individ Greco-Roman, welter-

Mangiarotti, Italy 1919. Fencing—epee, individual and team
—foil, individual and team

U.S.S.R.Tamara Manina.

Gymnastics, women
Mann, Graham Hargrave Great Britain and Northern Ireland 1924. Yachting -dragon

Mann, Shelley I. U.S.A. 1937. Swimming—100 m. free style—100 m. butterfly—4 x 100 m. relay, women **Mannelli, Luigi** *Italy* 1939. Swimming

-water polo Sebastiano Italy Mannironi. Weightlifting—featherweight 60 kg.

Mannonen, Olavi Aleksanteri Finland 1930. Modern Pentathlon Manoliu, Lia Rumania 1932. Athletics—discus, women Manolov, Manol Tomov Bulgaria 1925.

Football Mansikka, Martti Finland 1933.

Gymnastics

Mantchenko, Vassil Pavlov Bulgaria

1931. Basketball

Manton, Garth O. V. Australia 1930. Rowing—eights

Manulat, Ramon Philippines. Basket-

Marcelli, Abbondio Italy Rowing—four-oars without cox Marchant, Anthony John Australia 1937.

Cycling—2,000 m. tandem

Marchino, Mary Anne U.S.A. 1938.
Swimming — 100 m. backstroke, women

Marciani, Angelo Italy 1928. Swim-

ming—water polo

Marcilla, Antonio Salvador Argentine
1934. Boxing — light-welterweight 63½kg

Marcoplos, Harry B. U.S.A. 1926.

Hockey Marcuzzi, Santé France 1934. Rowing -eights

Marejkova, Anna Czechoslovakia. Gymnastics, women

Maresch, Rudolf Maria Austria 1934. Cycling—4,000 m. pursuit—road race argarit, Elena Rumania 1936. Margarit, 1936.

Gymnastics, women

Marinescu, Alexandru Rumania 1932.

Swimming—water polo

Marion, Eva France 1925. Canoeing
—500 m. K-1, women

Markarov, Boris U.S.S.R. 1935.

Swimming—water polo

Markovits, Kálmán Hungary 1931.

Swimming—water polo Markus, Fred Canada 1937. Cycling

—1,000 m. scratch—road race

Marosi, József Hungary 1934. Fencing —foil, team—epee, team

Marques, Wlamir Brazil 1937. Basket-

ball Marquis, Serge Portugal. Yachting-

dragon Marquicias, Leonardo Philippines.

Basketball Marshall, John Birnie Australia 1930.

Swimming—200 m. butterfly Martijena, Alberto E. Argentine 1906. Shooting—free pistol

Martin, Raul Cuba 1941. Swimming

—400 m. free style—1,500 m. free Swimming

style

Martina, Gerald A. J. Ireland 1928. Wrestling — free style, light-heavy weight 87 kg.

Martin du Gard, Jean-Paul France Athletics—400 m.—4 x 400 1927. m. relay

Martinez, Gilberto Colombia Swimming—400 m. free style Martinez, Sergio Colombia Swimming—100 m. free style 1934.

Martinoli, Stefano Italy 1935. Rowing -single sculls

Martins, artins, Edward Liberia 1933. Athletics—4 x 100 m. relay—long

Martonffy, Alexander S. Australia 1919. Fencing—sabre team

Maruyama, Tomakazu Japan 1920. Shooting—small bore, prone and three positions

Marvin, John U.S.A. 1927. Yachting -Finn

Masanes, Hernan Chile 1931. Cycling —1,000 m. time trial—1,000 m. scratch

Masdammer, Claudette I. Britis Guiana 1939. Athletics—100 m.-British

—200 m., women

Masek, Zlatko Yugoslavia 1928.
Shooting—small bore, prone and three positions

Mashburn, Jesse W. U.S.A. 1933. 4\_x 400 m. relay Athletics-

Maskinskov, Evguenii U.S.S.R. Athletics—50 km. road walk Maslenkine, Anatolii U.S.S.R. 1930. 1930.

Football Mason, Leslie Thomas Canada 1934.

Boxing—light-welterweight 63½ kg. **Mason, Michele Mary** Australia 1939.

Athletics—high jump, women

Masser, Kenneth Alfred Great Britain
and Northern Ireland 1933. Rowing -eights

Massiasse, René France 1934. Rowing -eights

Massini, Santiago J. Argentine 1914.

Fencing—foil, individual

Massino, Emilio Italy 1925. Yachting –12 sq. m

Masterson, Edward A. U.S.A. 1937. Rowing—four-oars with cox Matheson, Diane Elaine Canada 1936.

Athletics—100 m.—200 m.—4 x 100 m. relay, women

Mathews, Marlene Judith Australia 1937. Athletics—100 m.—200 m. women

Mathiot, Michel France 1926. Gymnastics

atthews, Margaret Rejean U.S.A. 1935. Athletics—4 x 100 m. relay Matthews,

—long jump, women

Matto, Sergio Uruguay. Basketball lattos, George F.
Athletics—pole yault U.S.A. Mattos,

Matyeev, Boris U.S.S.R. 1929. Athletics—discus U.S.S.R. 1914. Yacht-

ing—dragon Maung Maung Lwin Burma 1919.

Yachting—Finn

| Souritz, Matthias Germany Mauritz, Football 1924.

Maxa, Frantisek Czechoslovakia 1923.

Shooting—free pistol

Mayer, Barbara Germany 1935.

Athletics—4 x 100 m. relay, women

Mayer, Mihály Hungary 1933. Swimming—water polo

Mazovka, Andrei U.S.S.R.

Yachting—dragon Mazoyer, Jacques Louis France 1910. Shooting—small bore, prone and

three positions

McArthur, Winston Roy British Guiana

1932. Weightlifting — middleweight 75 kg.

McAulay, Barbara Ethel Australia 1929. Swimming — springboard diving high diving, women

McCabe, William Australia. Swimming water polo

McCann, Joseph Australia 1925. wimming--springboard diving McClure, Richard Neil Canada 1935.

Rowing—eights

McCormack, John Great Britain and
Northern Ireland 1935. Boxing—
light-middleweight 71 kg.

McCormick, Patricia K. U.S.A. 1930.

Swimming — springboard diving — high diving, women

McCowage, Brian Patrick Australia
1934. Fencing—foil, individual and

team

McDaniel, Mildred Louise U.S.A. 1933. Athletics—high jump, women

McDonald, Douglas John Canada 1935. Rowing—eights

McGlynn, Edward Finn Australia 1931. Athletićs—4 x 100 m. relay

McGregor, Guy Dalrymple Zealand 1930. Hockey Mchvenieradze, Petr U.S.S.R. 1929.

Swimming—water polo cIntosh, James S. U.S.A. McIntosh, 1930. Rowing—four-oars without cox

McKechnie, Neil John Great Britain and Northern Ireland 1939. Swimming-400 m. free style-4 x 200 m. relay

McKenzie, David Henry Australia 1936. Fencing—foil, individual and team **McKenzie, Gordon** E. *U.S.A.* 1927.

Athletics—10,000 m. **McKenzie, Graham Philip** Australia 1934. Fencing—sabre, individual

McKerlich, William A. M. Canada 1936. Rowing—eights McKinlay, Arthur F.

U.S.A. Rowing--four-oars without cox McKinlay,

**John D.** *U.S.A.* four-oars without cox Rowing-McKinney, Frank E. Jnr., U.S.A. 1938.

Swimming—100 m. backstroke McKinnon, Archibald A. Canada 1937.

Rowing—four-oars without cox McLeod, John Taylor Canada 1934. Basketball

McMahon, Kevin J. A. Australia 1938. Rowing—four-oars with cox McMillan, **Graham** Australia 1936.

McMullen, James A. U.S.A.Rowing—four-oars with cox McTaggart, Richard Great Britain and

Northern Ireland 1935. Boxinglightweight 60 kg.

Mečoni, Šilvano Italy 1932. Athletics -shot put

Megennis, Maurice Great Britain and Northern Ireland 1929. Weightlifting -featherweight\_60 kg.

Meier, Walter Germany 1927. Athletics—decathlon

Mejía, Leon Angel Colombia 1934. Cycling—1,000 m. scratch Melendrez, Paulino Philippines 1927. Boxing—featherweight 57 kg. Melgounov, Konstantin U.S.S.R. 1926.

Yachting—5.5 m.

Melia, Leslie W. J. Canada 1929.
Canoeing—1,000 m. K-2

Mellor, Fleur Northey Australia 1936. Athlétics—4 x 100 m. relay, women

Mendonca, Aloysius E. Kenya. Hockey Mendoza, Ruben M. U.S.A. 1931. Mendoza. Football

Menghestu Negussie Ethiopia. Cycling road race

Menicocci, Arrigo Italy 1933. Rowing -eights

Mera, Raul Uruguay 1936. Basketball Mercier, Gaston France 1932. Rowing four-oars without cox

Mertova, Stepanka Czechoslovakia 1930. Athletics—discus, women

Merwin, David Pemberton U.S.A. 1936 Canoeing—1,000 m. K-1

Mesfen Tesfaye Ethiopia. Cyclingroad race

Mewis, Joseph Belgium 1931. Wrestling—free style, featherweight 62 kg. lewis, Maurice Belgium 1929. Wrestling—Greco-Roman, flyweight 52 kg.

Meyer, Michel France. Canoeing-

1,000 m. K-2—10,000 m. K-2 **Midler, Mark** *U.S.S.R.* 1931. Fencing. -foil, individual and team

Miersch, Ekkehard Germany Swimming—100 m. backstróke

Mignini Ranochia, Franco Venezuela Shooting—clay pigeon Franjo Yugoslavia Mihalic, 1921.

-marathon Athletics-*U.S.S.R.* Mikenas, Antanas 1924. Athletics—20 km. road walk ikhailov, Anatolii *U.S.S.R.* 

Mikhailov, Anatolii 1936. Athletics— -110 m. hurdles Mikoska, Jaroslav Czechoslovakia.

Gymnastics Mildh, Sven Osvald Finland 1930. Athletics--4 x 400 m. relay--400 m.

hurdles **Zygmunt** Poland 1934. Milewski.

Boxing—lightweight 60 kg. ilinthachinda, Vivathana Thailand. Milinthachinda, Football

Milkha Singh India 1935. Athletics —200 m.—400 m.

Miller, Terence Charles Great Britain and Northern Ireland 1932. Swimming—water polo

Miltenberger, Meinrad Germany 1924.

Canoeing—1,000 m. K-2

Mimoun, Alain France 1921. Athletics
—10,000 m.—marathon

Minaev, Evguenii U.S.S.R. 1933. Weightlifting—featherweight 60 kg. Minicka, Genowefa Poland 1926. Athletics—200 m.—4 x 100 m. relay —long jump, women

Miraj Pakistan. Cycling—4,000 m.

pursuit—road race
Mirtchev, Ilya Guerorguiev Bulgaria
1934. Basketball
Miske, Georg Germany 1928. Weight.

lifting—featherweight 60 kg. Mitchell, Hilton Trinidad 1926. Hilton

Cycling—1,000 m. scratch—1,000 m. time trial—road race Mitchell, Maxine U.S.A.1917.

Fencing--foil, women Mitchell, Ray Australia 1921. Wrestling—free style, heavyweight over 87

Mitine, Vladimir U.S.S.R.

Cycling—4,000 m. pursuit

Mobiglia, Octavio Brazil 1923. Swimming—200 m. breaststroke

Modrachova, Olga Czechoslovakia 1930.

Athletics—high jump, women

Moe, Fu Kiat Malaya 1926. Shooting

—clay pigeon **Moglia, Oscar** *Uruguay* 1925. Basket-

Moguileyskii, Nikolai U.S.S.R. 1926.

Shooting—clay pigeon

Mohácsi, Ferenc Hur

Canoeing—1,000 m. C Hungary 1929. Mohd Amin, Nooristani Afghanistan.

Hockey Mohd Ánees, Sher-Zai Afghanistan.

Hockey Mohinder Singh India 1934. Athletics

—hop, step and jump

Moioli, Giuseppe Italy 1927. Rowing

-four-oars without cox drich, Antal Hungary Moldrich, 1934. Modern Pentathlon

Molina, Louis U.S.A. 1938. Boxing –lightweight 60 kg.

Monckton, John James Australia 1938. Swimming—100 m. backstroke Monclar, Robert France 1930. Basket-

Money, **Kenneth** E. *Canada* 1935.

Athletics—high jump

Monger, Adrian Calero Australia 1932.

Rowing—eights

Monsalve Velasquez, Hector Colombia.

Cycling—4,000 m. pursuit

Monsen, Lloyd U.S.A. 1931. Football

Montag, Wilhelm Germany 1932.

Rowing—four-oars without cox

Monteverde Pérez, Carlos A. Venezuela 1919. Shooting—silhouette

Montgomery, James Peter Canada 1934.
Boxing—light-middleweight 71 kg.
Montilla, Antonio Venezuela 1935.
Cycling—4,000 m. pursuit—road race

Montserret, Guy France 1935. Swimming—400 m. free style—1,500 m. free style

Moody, Patricia J. Great Britain and Northern Ireland 1934. Canoeing—

Northern Irelana 1934. Canocing 500 m. K-1, women Mookan, Valli Asari India 1931. Weightlifting—bantamweight 56 kg. Moore, Roy Thomas Australia 1932. Cycling—4,000 m. pursuit Moran, Richard U.S.A. 1932. Canocing—1,000 m. C-2 Moreira, Severino Brazil 1913.

Shooting-small bore, prone and three positions **Morel, Bernard** France 1925. Fencing

—sabre, team Morey, Robert W., Jnr. U.S.A. 1936.

Rowing—eights
Morgan, Sandra Anne Australia 1942. Swimming—400 m. free style—4 x

100 m. relay, women Moroney, Michael Mathew Australia

1933. Athletics—long jump Morris, Charles James Australia 1926.

Athletics—hammer throw

Morrow, Bobby U.S.A. 1935. Athletics—100 m.—200 m.—4 x 100 m.

Morrow, Bruce Gavan Australia 1936. Football

Morton, Anne Great Britain and Northern Ireland 1937. Swimming—100 m. butterfly, women

Mosbergen, Rudolf William Singapore.

Hockey

Moucheraud, Maurice France 1933. Cycling—road race

XVI OLYMPIAD Mouijnieks, Valdis U.S.S.R.Basketball Moukhine, Lev U.S.S.R.Boxing—heavyweight over 81

Mouraouskas, Romoualdas U Mouratov, Valentine U.S.S.R. Gymnastics Mouratova, Sofia U.S.S.R.Gymnastics, women —epee, individual and team Moy, Mervyn Charles A Basketball road race Football Fencing—foil, women **Mund, Günther** Chile 1934. Football Murphy, 1939. -road race

1935. 1936. 1934. Boxing—light-heavyweight 81 1928. 1929. Mouyal, Armand France 1925. Fencing Moyano, Walter Uruguay. Cycling-Muangson, Phachon Thailand 1933. Boxing—flyweight 51 kg. Mucha, Vitezslav Victor Australia 1921. Wrestling — Greco-Roman, light. heavyweight 87 kg.

Mudford, Clement George Australia 1915. Shooting—clay pigeon

Mueller, Barbara Anne U.S.A. 1933. Athletics—80 m. hurdles, women **Mugosa, Velisa** *Yugoslavia* 193 Athletics—5,000 m. Mujic, Muhamed Yugoslavia 1932. Mulka, Rolf Germany 1927. Yachting —12 sq. m. Muller-Preis, Ellen S. Austria 1912. —springboard diving—high diving

Munir, Ahmad Pakistan. Hockey Muioz, Alfonso Colombia 1932. Athletics—4 x 400 m. relay Murchison, Ira J. U.S.A. 1933. Athletics—100 m.—4 x 100 m. relay Muroya, Yoshitaka Japan 1930.
Athletics—800 m.—4 X 400 m. relay
Murphy, Edward J. U.S.A. 1930. Murphy, Francis Joseph Australia 1928. Swimming—high diving

Murphy, Frederick D. Australia 1925. Wrestling — Greco-Roman, welterweight 73 kg. Maureen Elizabeth U.S.A. Swimming — 100 m. backstroke, women

Murphy, Pat Canada 1933. Cycling Muschs, Andre Belgium 1934. Hockey Mussarat, Husain Pakistan. Hockey Musso, Maria Italy 1931. Athletics —100 m.—4 x 100 m. relay, women Muti, Ullah Pakistan. Hockey Metugun, Sushat Thailand. Football Myburgh, Geoffrey Vivian South Africa 1928. Yachting—5.5 m. Myburgh, Jeanette Evelyn South Africa 1000 Societal Myburgh, Jeanette Evelyn South Africa 1940. Swimming—100 m. free style —4 X 100 m. relay, women Myburgh, Natalie Ann South Africa 1940. Swimming—100 m. free style —400 m. free style—4 x 100 m. relay, women Myers, Paula Jean U.S.A. 1934. Swimming—high diving, women **Myitung, Naw** *Burma* 1933. Athletics -10,000 m.—marathon

Nabiula, Parsons Charles Philippines 1930. Swimming—200 m. breast. stroke—200 m. butterfly Nadarajah Malaya. Hockey Nagy, Ambrus Hungary 1927. Fencing -epee team Nagy, Gavril Rumania 1932. Swimming—water polo Nakao, Saburo Japan 1936. Wrestling —free style, heavyweight over 87 kg. Namdjou, Mahmoud Iran 1918. Weightlifting—bantamweight 56 kg. Nanbu, Yoshio Japan 1933. Weight. lifting—bantamweight 56 kg. Naqi Mullick Pakistan. Cycling—4,000 relav m. pursuit—road race Nara, Setsuo Japan 1936. Basketball Narayan, Subramaniam S. India 1934. Football Narduzzi, Luigi Italy 1932. Fencing —sabre, individual and team

Nasir, Ahmad Pakistan. Hockey Nasrullah, **Tota Khail** Afghanistan. Hockey Habib Nasution, Indonesia Swimming—100 free style—400 m. free style Natusch, Erich Germany 1912. Yachting-dragon Nawaz, Muhammad Pakistan 1924. 1929. 71 kg. Athletics—javelin
Naydenov, Gueorgui Spirov Bulgaria
1931. Football Nikolov, 1931. Nazir, Ahmad Pakistan 1934. Swim-Nikolov, ming-100 m. backstroke Nazir, Muhammad Pakistan Nikolov, Wrestling-free style, featherweight 62 kg. **Nduga, Benjamin Kiyini** *Uganda* 1930. Athletics—100 m.—200 m.

Negrea, Gheorghe Rumania 1934.
Boxing—light-heavyweight 81 kg.

Neider, William H. U.S.A. 1933. Athletics—shot put Nelis, Andre Belgium 1935. Yachting
—Finn Nelson, Jack Weyman U.S.A. 1931. Swimming—200 m. butterfly Nemec, Josef Czechoslovakia

Boxing—heavyweight over 81 kg. Nenci, Franco *Italy* 1935. Boxing—light-welterweight 63½ kg. Nestor, Edward James Australia 1921.

Cycling—road race Netter, Claude France 1924. Fencing -foil, individual and team Netto, Igor U.S.S.R. 1930. Football Neumann, Erhard M. U.S.A. 1932. Football Cycling--road race Neuse, Karl Germany 1930. Swim-

ming—water polo Neuser, Friedrich Germany 1932. Cycling—2,000 m. tandem Nevin, James Julian Australia 1931.

Cycling—road race **Ngo-Thanh-Liem** *Viet-Nam*. Cycling. road race Nguyen.Hw-Thoai Viet-Nam.

Cycling -road race Nguyen-Van-Nhieu Viet-Nam Cycling—1,000 m. time trial **Nicholls, Thomas** *Great Britain and* 

Northern Ireland 1931. Boxingfeatherweight 57 kg.

Nicholls, Wendy Jean Australia 1937. Gymnastics, women Nicoll, George Terrence Australia 1933. Modern Pentathlon
Niedzwiedzki, Henryk Poland
Boxing—featherweight 57 kg.
Nielsen, N. Gunnar Denmark
Athletics—800 m.—1,500 m.
Niemi, Matti Juhani Finland
Powing four over with cox Rowing—four-oars with cox Nietupski, Marian Poland. Rowing four-oars without cox Nigon, Claude France 1928. Fencing —epee, team **Nigousse Robba** Ethiopia 1936. Athletics—100 m.—200 m.—4 X 100 m. Niinivuori, Pentti V. Finland 1931. Boxing—lightweight 60 kg. Nikandrov, Iuri U.S.S.R. 1923. Shooting—clay pigeon

Nikitine, Boris U.S.S.R. 1938. Swimming—400 m. free style—4 X 200 m. relay
Niklas, Alfons Poland 1929. Athletics —hammer throw **Nikolaev, Guennadii** *U.S.S.R.* Swimming—4 x 200 m. relay
Nikolaev, Valentine U.S.S.R. 1936.
Wrestling — Greco-Roman, light.
heavyweight 87 kg. Nikolov, Boris Gueorguiev Bulgaria 1929. Boxing — light.middleweight Gueorgui Dimitrov Bulgaria Football Miltcho Goranov Bulgaria 1928. Football Nikola Stantchen Bulgaria 1930. Wrestling—free style, middleweight 79 kg.

Nilsen, Bjorn Hervik Norway 1937.

Athletics—100 m.—200 m.

Nilsson, Karl.Erik Sweden 1922. Wrestling — Greco-Roman, heavyweight 87 kg. light. Nilsson, Nils Bengt Sweden 1934. Athletics—high jump

Nilsson, Thomas Hilt Sweden 1926. Athletics—marathon Ninomiya, Hideo Japan 1937. Swimming—100 m. backstroke

Nitzsche, Rolf Germany 1930. Cycling —4,000 m. pursuit

Nitzschke, Ullrich Germany 1933.

Boxing—heavyweight over 81 kg.

Nizzola, Garibaldo Italy 1927. Wrestling—free style, lightweight 67 kg. Tetsuro Japan Noborisaka, Basketball Noda, Yoshiro Japan 1936. Swimming 400 m. free style Nonn, Helmut Germany 1933. Hockey Nonn, Wolfgang Ġermany 1935. Hockey Nonoshita, Koji Japan 1937. Swimming 400 m. free style—4 X 200

Norman, George Great Britain and Northern Ireland 1927. Modern Pentathlon Norris, Fred Great Britain and Northern Ireland 1921. Athletics—marathon

Noor, Muhamed India 1925. Football

Nordwall, Lars Sweden 1928. Cycling

m. relay

-road race

Mytton. Devereaux R. Australia 1925.

Yachting—5.5 m.

Kenneth Leonard Norris. Great Britain and Northern Ireland 1931.

Athletics—10,000 m.

Northrop, Margaret E. R. Kenya
1934. Swimming—100 m. free style, women

Nouri, Hossein Iran 1931. Wrestling —free style, heavyweight over 87 kg. Nour Ullah, Nooristani Afghanistan.

Hockey
Nouza, Jirí Czechoslovakia. Cycling —4,000 m. pursuit—road race **Novikov, Igor** *U.S.S.R.* 1929. Modern

Pentathlon

Nowak-Stachow, Danuta Poland 1932. Gymnastics, women Nowka, Georg Germany 1910. Yacht-

ing—dragon
Nundy, Nikhil Kumar India

1932. Football

Nunez, Francisco Argentine 1924. Boxing—lightweight 60 kg.

Nuvoli, Salvatore Italy 1935. Rowing

eights. 1930.

Nyandika, Maiyoro Kenya Athletics--5,000 m.

Nyberg, John Evert
Athletics—marathon Sweden 1925. Nyilas, Tibor A. U.S.A. 1914. Fencing

—sabre, individual and team

Nykänen, Reijo Paivio Finland 1930.

Wrestling—Greco-Roman, flyweight 52 kg. **Nyman, Paul Mauritz** Finland 1929.

Cycling—1,000 m. scratch—1,000 m. time trial-road race

#### 0

Oakley, Alexander H. Canada 1929.

Athletics—20 km. road walk

Oberste, Walter Germany
Athletics—4 x 400 m. relay

Oberti, Massimo Italy 1901. Yachting

5 m. Obi, Thomas Nigeria 1932. Athletics

-100 m. O'Brien, Denise Antonia Australia 1937.

Fencing—foil, women **O'Brien, John** Australia. Swimming

O'Brien, John.
—water polo
O'Brien, Robert W. U.S.A.
Canoeing—10,000 m. K-1
Parry U.S.A. 1933. Canoeing—10,000 m. K-1

O'Brien, William Parry U.S.A. 1932.

Athletics—shot put

Obschernikat, Alfred Germany 1926. Swimming—water polo

Ocampo Pérez, Walter Mexico 1928. Swimming—200 m. butterfly Ochman, Bruno Canada 1929. Wrest-

ling—free style, welterweight 73 kg.

Oerter, Alfred A. U.S.A. 1936. Athletics—discus

Ogawa, Carlton Susumu Canada 1934. Rowing—eights

Ogna, Guiseppe Italy 1933. Cycling —2,000 m. tandem Ogognikov, Mikhail U.S.S.R. 1932.

Football

Ogushi, Keiji Japan 1934. Athletics —400 m. hurdles—4 X 400 m. relay Ogwang, Lawrence Uganda 1932. Athletics—long jump—hop, step and

jump Oh, Chwee Hock Singapore. Swimming —water polo

Oh, Tai Keun Korea 1927. Wrestling

—free style, lightweight 67 kg. **O'Halloran, Kevin** Australia 1937.

Swimming—400 m. free style—4 x 200 m. relay

Ohira, Mitsuhiro Japan 1934. Wrestling—free style, light-heavyweight 87

Ohira, Reizo Japan 1935. Basketball Ohman, Thomas Australia. Canoeing —1,000 m. C-2—10,000 m. C-2

Ojeda Monje, Eusebio Chile 1914.

Rowing—pair-oars with cox Oka Mona, I. Gusti Putu Indonesia 1932. Athletics—high jump Oksanen, Eino Ilmari Finland 1931.

Athletics—marathon Olascoaga, 1929. Ariel Uruguay

Basketball

Oldershaw, Bert Canada 1921. Canoe-ing—1,000 m. C-2 Oliver, Brian Thomas Australia 1930.

Athletics—hop, step and jump Olivera, Luis Cuba 1936. Rowing. four-oars without cox

Oliver Martinez, Reinaldo Puerto Rico 1932. Athletics—javelin Olivo Marquez, Raul A.

Venezuela 1921. Shooting—clay pigeon **Ollerenshaw, Keith** *Australia* 1928.

Athletics—marathon Olowu, Karim Ayinla B. Nigeria 1924.

Athletics—long jump

Olsen, Eric U.S.A. 1916. Yachting

—12 sq. m.

Oluwa, Raffu Adio Nigeria 1929.

Athletics—long jump—4 X 100 m.

Omura, Waichiro Japan 1933. Football

Onekea, George H., Jnr. U.S.A. 1939. Swimming—400 m. free style—1,500 m. free style

Ong, Kiat Guan Singapore. Basketball Ono, Takashi Japan 1931. Gymnastics Onuma, Kenji Japan 1931. Weight. lifting—lightweight 67½ kg. Opavsky, Jirí Czechoslovakia. Cycling—4,000 m. pursuit—road race Opsal, Frank Edward Canada 1928.

Shooting—clay pigeon

Orb, Ecaterina Rumania 1935. Fencing

-foil, women Orban, Kurt U.S.A. 1916. Hockey Orban, Olga Rumania 1938. Fencing

—foil, women Orchard, William Australia. Swimming -water polo

Ordögh, Zsuzsa Hungary 1940. Swimming—100 m. free style, women Osawa, Tetsuo Japan 1936. Cyclin

Cycling -1,000 m. time trial—road race Osborne, Coulter Arthur Canada 1934. Basketball

Osselmann, Friedrich Germany 1934.

Swimming—water polo
Ossipov, Iuri U.S.S.R. 1937. Fencing
—foil, individual and team
Ostby, Knut Norway 1922. Canoeing

–1,000 m. K-1

Ostoic, Juan Chile 1931. Basketball Ostrand, Per Olaf Sweden 1930. Swimming—400 m. free style

Ostrom, Kjeld Denmark 1933. Rowing -pair-oars without cox

O'Sullivan, John B. Australia 1933. Cycling—road race

Otaka, Yukiko *Japan* 1940. Swimming —400 m. free style—4 X 100 m. relav

Otayza, Francisco Peru 1916. Shooting—free pistol
Ottesen, Henrik Iversen Denmark 1934.

Boxing—bantamweight 54 kg. **Oudalov, Guennadii** *U.S.S.R.* 

Swimming—springboard diving

Oudras, Iosas U.S.S.R. 1925. Fencing

Outras, tosas U.S.S.R. 1925. Fencing
—epee, individual and team
Ouellette, Gerald R. Canada 1934.
Shooting—free rifle—small bore,
prone and three positions
Oumaroy, Makhmoud U.S.S.R. 1924.
Shooting—free pistol
Ounanulom, Mongkol Thailand.
Baskethall

Basketball

Oung, Terrence Burma 1935. Boxing
—Tight-welterweight 63½ kg.

Ovsiankine, Alexandre U.S.S.R. 1924. Fencing—foil, team

Fencing—foil, team **Oyakawa**, **Yoshinobu** U.S.A.1933. Swimming—100 m. backstroke

Ozawa, Michihiro Japan 1932. Football

Ozerov, Iuri U.S.S.R. 1928. Basketball

#### P

Pace, Domenico Italy 1924. Fencing -sabre, team

Padilla, Guillermo Colombia. Shooting

—small bore, three positions **Pagkos, John** *U.S.A.* 1936. Canoeing

—1,000 m. K-2

Paik, Nan Chung Korea. Basketball Pajor, Eva Hungary 1937. Swimming -100 m. backstroke, women

1934. Pal, Krishna Chandra India Football

Palm, Bror Wiking Sweden 1923. Wrestling — free style, light-heavy-weight 87 kg.

Palmer, William Barclay Great Britain and Northern Ireland 1932. Athletics

-shot put

Palmquist, Bengt Sweden. Yachtingdragon

Palou, Ouno U.S.S.R. 1933. Athletics -decathlon

Pambianco, 1935. Arnaldo Italv

Cycling—road race
Pamich, Abdon Italy 1933. Athletics
—20 km. road walk—50 km. road walk

Panayotov, Panayot Mitov Bulgaria

1930. Football

Pandey, Lakshmi Kant India 1936.

Wrestling—free style, lightweight 67

Pandey, Tarakeshwar India Wrestling—free style, bantamweight 57 kg.

Panov, Gueorgui M. Bulgaria 1933.

Basketball

Panov, Lyoubomir I. Bulgaria 1933. Basketball

Panunzi, Ottavio Italy 1933. Boxing

—light-heavyweight 81 kg.

Papavassiliou, Georges Greece 1930. Athletics—1,500 m.—3,000 m. steeplechase

Zlatko Papec, Yugoslavia 1934. Football

Papp, Laszlo Hungary 1926. Boxing light-middleweight 71 kg.

Papps, Peter Leo Australia 1939. Shooting—silhouette

Paradowski, Zbigniew Poland. Rowing —four-oars without cox

Paramonov, Alexei U.S.S.R. 1925. Football

Paraschivescu, Dumitru Rumania 1923. Athletics—20 km. road walk—50 km. road walk

Parent, Michel France. Yachting—star Parfenov, Anatolii U.S.S.R. 1925. Wrestling — Greco-Roman, heavy-weight over 87 kg.

Park, George Canada. Swimming—100 m. free style—200 m. butterfly Parker, Frederick John Great Britain and Northern Ireland 1927. Athletics -110 m. hurdles

Parker, Robert Hugh New Zealand 1934. Rowing—pair-oars without

Parker, Ross Australia 1935. Athletics—400 m. hurdles

Parrington, John D. Canada 1933. Athletics—100 m.—200 m.—4 x 100

Parsons, George Robert Canada 1911.

Yachting—star
Parti, Janos Hungary 1932. Canoeing -10,000 m. C-1

Pashley, Anne Great Britain Northern Ireland 1935. Athletics—100 m.—4 x 100 m. relay, women

Pasos, Amaury Antonio Brazil 1935. Basketball

Pass, Peter Walton Great Britain and Northern Ireland 1933. Swimming water polo Paterni, Marcel France 1936. Weight.

lifting—light-heavyweight 82½ kg. **Paternoster, Paola** Italy 1935. Athletics—discus—javelin, women **Paternoster, Roger** Belgium 1934.

Hockey Paterson, W. Australia. Wrestling-Greco-Roman, middleweight 79 kg.

Patrick, William Canada. Swimming

Patrick, William Canada. Swimming —springboard diving—high diving Pattapongse, Chune Thailand 1927.

Boxing—light-welterweight 63½ kg.
Patterson, Logan Reid U.S.A. 1932.

Swimming—100 m. free style
Paul, June Great Britain and Northern Ireland 1934 Athletics—100 m.—

Ireland 1934. Athletics—100 m.—200 m.—4 x 100 m. relay, women

Paul, Raymond R. V. Great Britain
and Northern Ireland 1927. Fencing

—sabre, team—epee, team—foil, in-dividual and team

Paul, R. René C. Great Britain and Northern Ireland 1921. Fencing epee, team—foil, individual and team Pavesi, Carlo Italy 1923. Fencing-

epee, individual and team Pawlas, Zygmunt Poland. Fencing.

sabre, team Pawlowski, Jerzy Poland 1932. Fencing

-sabre, individual and team Payne, John Somers Ireland 1926. Yachting—Finn

**Payravi Reza Kolai, Ebrahim** *Iran* 1933. Weightlifting — middleweight 75 kg.

Pearce, Eric Robert Australia 1931. Hockey

Pearce, Gordon Charles Australia 1934. Hockey

Pearce, Melville G. A. Australia 1929. Hockey

Peckham, James U.S.A. 1929. Wrestling—Greco-Roman, middleweight 79

**Pedersen, Finn** Denmark 1925. Rowing -pair-oars without cox

Pedersoli, Carlo Italy 1929. Swimming -100 m. free style

Peever, Bruce Australia 1931. Ath-

letics—pole vault **Peggion, Franca** *Italy* 1934. Athletics -100 m., women

Peiterz, William Colombia. Shooting -clay pigeon

**Pejhan, Firouz** *Iran* 1930. Weightlifting -heavyweight over 90 kg. Pekelharing, Arnoldo Argentine 1936.

Yachting—dragon
Pelaschiar, Adelchi Italy 1921. Yacht--dragon

ing—Finn Pelaschiar, Annibale Italy 1912. Yacht-

ing—dragon Pellegrino, Alberto Italy 1930. Fencing

enee, team Pennefather, Percy Milton Singapore.

Hockey **Pennekamp, Erich** *Germany* 1929. Swimming—water polo

Pennell, Eugene Henry Canada 1911. Yachting-

Penttilä, Erkki Eino A. Finland 1932. Wrestling—free style, featherweight 62 kg.

Michael Estavo Pereira. Kenva.

Hockey Perera, Kenneth Malaya 1934. Athletics—400 m.—800 m. **Pérez, Joaquin** *Cuba* 1937. Rowing

—four-oars without cox **Pérez, Juan** Chile 1932. Cycling.

road race

Pérez, Ray U.S.A. 1939. Boxing. flyweight 51 kg.
Pérez Mier, Jose Mexico 1928. Modern Pentathlon
Perroud, Dominque France. Yachting

–5.5 m.

Perry, Henry Ireland 1934. Boxinglight-welterweight 63½ kg. Perry, Leslie John Australia 1923.

Athletics—marathon Perry, Robert Stanley Great Britain and Northern Ireland 1909. Yachting

5.5 m. **Perumal, Govind** *India* 1928. Hockey **Pesenti, Guglielmo** *Italy* 1933. Cycling

—1,000 m. scratch **Petersen,** Hans Valdemar Denmark 1930. Boxing — light-welterweight

631/2 kg Petkiavitchous, Kasis U.S.S.R. 1926. Basketball

Petkov, Mitiou Gospodinov Bulgaria 1926. Wrestling — Greco-Roman, welterweight—free style, welterweight 73 kg.

Petrescu, Stefan Rumania 1931. Shooting—silhouette

Anatolii U.S.S.R.1928. Petrov, Athletics—pole vault **Petrov, Vladimir** U.S.S.R.

1932. Rowing—eights—pair-oars with cox **Petrovic, Veselin** *Yugoslavia* 1929. Cycling-road race

Pettersson, Stig Roland H. Sweden 1935. Athletics—high jump Pettigrew, John William Australia 1934.

Football

Pew, Richard Worden U.S.A. 1933. Fencing—epee, individual and team **Pfann, Hans** *Germany* 1920. Gymnastics

Pfarrhofer, Eva Austria 1928. Swimming—high diving, women feiffer, Dieter Germany Pfeiffer,

Swimming—100 m. backstroke

Pharaoh, Mark Great Britain and
Northern Ireland 1931. Athletics. discus

Phwa, Sian Liong Indonesia. Football. Piatkowski, Andrzej Poland. Fencing -sabre, team

Picado, Angele France 1934. Athletics —80 m. hurdles—4 x 100 m. relay, women

Pickel, Bernard Canada 1927. Baskethall

Pierce, Edward Australia. Swimming -water polo

Pietrzykowski, Zbigniew Poland 1934. Boxing—light-middleweight 71 kg. Pigaiani, Alberto Italy 1928. Weight. lifting—heavyweight over 90 kg.

Pignard, Robert France 1902. Shoot-

ing—clay pigeon

Pignatti, Ermanno Italy 1921. Weight. lifting—middleweight 75 kg.

Pinarello, Cesare Italy 1932. Cycling

–2,000 m. tandem eguine, Timir Pineguine, U.S.S.R.1927. Yachting -star

Pinion, Offutt U.S.A. 1910. Shooting —free pistol **Pinto, Celestino** *Brazil* 1931. Boxing

–light-welterweight 63½ kg.

Piorkowski, Zbigniew Poland 1929. Boxing—middleweight 75 kg. **Pipine**, **Piatras-Ionas** *U.S.S.R.* 1935.

Athletics—1,500 m. Pire, Christian France 1930. Swim-

ming—springboard diving ires Sobrinho, Joao Brazil 1934. Athletics—100 m.—200 m.—4 X 100 -4 X 100

m. relay Pirie, D. A. Gordon Great Britain and Northern Ireland 1931. Athletics

—5,000 m.—10,000 m. **Pirolley, René** *France* 1931. Swimming -200 m. butterfly

Pirvulescu, Dumitru Rumania 1933. Wrestling—Greco-Roman, flyweight 52 kg.

Pissarev, Igor *U.S.S.R.* 1931. Canoeing—1,000 m. K-1—10,000 m. K-1 Pissareva, Maria *U.S.S.R.* 1933.

-high jump, women Athletics-Pitkanen, Toimi Johannes Finland 1928. Rowing—four-oars with cox—four.

oars without cox

Pizzali, Virginio Italy 1934. Cycling 4,000 m. pursuit

William Plenderleith, Kenya Hockey

Ploog, Richard Francis Australia 1936. Cycling—1,000 m. scratch

Poerschke, Manfred Germany 1934.

Athletics—4 x 400 m. relay **Pohl, Leo** Germany 1929. Athletics—

200 m.—4 x 100 m. relay Poissant, Didier France 1923. Yacht-

ing-Finn

Poliakov, Vladimir U.S.S.R. 1935. Athletics—high jump Polyák, Imre Hungary 1932. Wrestling

-Greco-Roman, featherweight 62 kg. Pommer, Reinhold Victor 1935. Cycling—road race

Ponomareva, Nina U.S.S.R.1929 Athletics-discus, women

Popescu, Alexandru Rumania 1935. Swimming—200 m. butterfly **Popescu, Ion** *Rumania* 1929. Wrestling

-Greco-Roman, featherweight 62 kg. Popov, Iuri U.S.S.R. 1930. Rowing. four-oars with cox

Popova, Galina U.S.S.R.1932. Athletics—100 m., women

Porbadnik, Klaus Germany 1930. Athletics--10,000 m.—marathon

Porebski, O. B. Richard Great Britain and Northern Ireland 1922. Fencing

—sabre, individual and team

Porrassalmi, Johan Wilhelm Finland 1930. Athletics—long jump

Porter, Charles Michael Australia 1936. Athletics—high jump

Potesil, Leopold Austria 1933. Boxing

-light-welterweight 63½ kg.

Potgieter, Gerhardus C. South Africa 1937. Athletics—400 m. hurdles

Potter, Stanley Arthur Great Britain

and Northern Ireland 1914. Yachting -star

Poutanen, Reino Richard Finland 1928. Rowing—four-oars with cox—four. oars without cox

Powell, John Stanley Australia 1931. Weightlifting—light-heavyweight 82½

Power, David William Australia 1928. Athletics-10,000 m.

Pradiyat Navayudh, Luang Thailand. Yachting—star

Pretty, Donald Wayne Canada 1936.

Rowing-eights Preussger, Manfred Germany 1932.

Athletics—pole vault Prevost, Michel France 1925. Shooting

-clay pigeon Price, Adele Australia 1935. Swim-

ming-high diving, women Price, Neville Graham South Africa

1929. Athletics—long jump

Priestley, Gladys Jean Canada 1938. Swimming—100 m. free style—400 m. free style—4 x 100 m. relay, women

Prince, Stanley Terence Great Britain and Northern Ireland 1927. Football Pritam Singh India 1924. Gymnastics Proenca, Mary Dalva Brazil 1935. Swimming—high diving, women

Prokopov, Valentine U.S.S.R. Swimming—water polo

Psenicka, Vaclav Czechoslovakia 1931. Weightlifting-light-heavyweight 82i kg.

Pucci, Paolo Italy 1935. Swimming -100 m. free style—water polo

Puertollano, Eduardo Uruguay. Cycling -4,000 m. pursuit—road race

Punkari, Viljo Matias Finland 1934. middle-Wrestling—Greco-Roman, weight-free style, middleweight 79

Punton, Alexander Noel Australia 1931. Gymnastics

Putu. Emmanuel George Liberia 1937. Athletics—100 m.—200 m.—4 x 100 m. relay

Pyo, Hyun Ki Korea 1933. Boxing. flyweight 51 kg.

### Q

Queyroux, René France 1927. Fencing -epee, individual and team

Quinton, Carole Louise Great Britain and Northern Ireland 1936. Athletics Athletics –80 m. hurdles, women

### R

Raanan, Yoav Israel 1928. Swimming springboard diving

Raaskoski, Jarmo P. Finland. Canoeing—1,000 m. K-2 Rabeder, Ferdinand Austria 1931

Rowing—single sculls

Racca, Maurice J. A. France 1922. Shooting—small bore, prone and three positions

Racek, Joyce M. U.S.A. 1938. Gymnastics, women

Racic, Kresimir Yugoslavia 1932. Athletics-hammer throw

Radcliff, David Allison U.S.A. 1 Swimming—1,500 m. free style Rademacher, T. Peter U.S.A. 1 1934. 1928.

Boxing—heavyweight over 81 kg. 1934. Radenkovic, Petar Yugoslavia Football

Radev, Viktor Bonev Bulgaria 1936. Basketball

Radonic, Lovro Yugoslavia 1925. Swimming—water polo Radosevic, Dako Yugos Yugoslavia 1934.

Athletics-discus Radovic, Nikola Yugoslavia 1932. Football

Radzikowski, Heinz Germany 1925. Hockey.

Rae, Maurice Leslie New Zealand 1935. Athletics—100 m.—200 m. Raffo, Hernan Chile 1929. Basketball Rahaman, T. Abdul India 1934. Football

Rahim Bin Ahmad Malaya 1933 Athletics—400 m.

Rahkamo, Kari Tapani Finland 1933. Athletics-hop, step and jump

Rahman, Habib Pakistan 1933. Weight. lifting-bantamweight 56 kg.

Rahnavardi, Mohammad-Hossein Iran 1926. Weightlifting-middle-heavy-

weight 90 kg. **Raja Azlam Bin Ngah** Ali *Malaya* 1933. Athletics—100 m.

Rajagopal, Dandumudi India 1916. Weightlifting—heavyweight over 90 kg.

Rakarov, Kiril Manolov Bulgaria 1932. Football

Rakoczy, Helena Poland 1921. Gymnastics, women

Rakura, Mesulami Fiji 1932. Athletics

Ram, Lila India. Wrestling—free style, heavyweight over 87 kg.

Ramang, Indonesia. Football Ramazan. Nooristani Afghanistan.

Hockey Ramel, Ernesto Philippines1934.

Wrestling-free style, featherweight 62 kg. Ramey, Nancy Jane *U.S.A.* 1940. Swimming—100 m. butterfly, women

Ram Mehar India 1934. Athleticslong jump

Ramos Ramos, Benito Mexico 1918. Fencing-foil, individual-sabre, individual

Ramzan, Ali Pakistan 1932. Athletics -hop, step and jump—long jump Sidney Charles Great Britain and Northern Ireland 1934. Rowing -double sculls

Rand, William Henry Great Britain and Northern Ireland 1935. Rowing -double sculls

Rantala, Hannu Kalebi Finland 1936.

Athletics—hop, step and jump
Rantanen, Tono Veikko Finland 1932. Wrestling—free style, welterweight— Greco-Roman, welterweight 73 kg.

Rao, Mary Leela India 1940. Athletics 

Rao, Tejinder Singh Kenya. Hockey Raper, Peter Adrian Australia 1929. Rowing—pair-oars without cox

Rashid, Abdul Pakistan 1928. Athletics -marathon

Rashid, Ahmad Pakistan 1936. Boxing -bantamweight 54 kg.

Rashid, Muhammad Pakistan 1935 Athletics-hop, step and jump-

long jump Rasinskii. Boris USSR1933. Football

Rasjid, Mohammad Indonesia. Football

Rasquin, Gérard Luxembourg 1927. Athletics-400 m.-800 m.

Rastvorova, Valentina U.S.S.R. 1933. Fencing-foil, women

Rasul. Ghulam Pakistan. Hockey Rasul, Ghulam Pakistan 1935. Swimming-200 m. breaststroke

Raub. Maximilian Austria 1926. Canoeing-1,000 m. K-2

Raue, Erika Germany 1938. Athletics -javelin, women

Ravagnan, Mario Italy 1930. Fencing -sabre, team

Rawson, Michael Arthur Great Britain and Northern Ireland 1934. Athletics -800 m.

Raziq, Ghulam Pakistan 1932. Athletics-100 m.-110 m. hurdles-4 x 100 m. relay

Read, Norman Richard New Zealand 1931. Athletics-50 km. road walk Read, Peter Australia 1936. Boxing
—light-middleweight 71 kg.
Reali, Luciana Italy 1936. Gymnastics,

women

Reavis, Philip M. U.S.A.Athletics—high jump Redrup, Ronald Great Britain and

Northern Ireland 1935. Boxingmiddleweight 75 kg.

Rehák, Martin Czechoslovakia 1933. Athletics-hop, step and jump

Rehbinder, Berndt-Otto Sweden 1918. Fencing-epee, individual and team Rehmat, Gul Pakistan 1934. Boxing -light-welterweight 63½ kg.

Reich, Frantisek Czechoslovakia. Rowing—double sculls

Reich, Hans-Joachim Germany 1930. Swimming—1,500 m. free style—4 x 200 m. relay

Reichova, Alena Czechoslovakia. Gym-

Reilly, Owen Great Britain an
Northern Ireland 1937. Boxing—
bantamweight 54 kg.

Reiskup, Ctibor Czechoslovakia. Row-

ing—eights
Rekola, Pentti Jooseppi Finland 1934. Athletics—200 m.—4 X 400 m. relay Renaud, Marcel France. Canoeing—1,000 m. C-2—10,000 m. C-2
Renehan, William N. Stan U.S.A. 1929. Yachting—12 sq. m. Rensburg, Jean-Pierre Belgium 1929.

Rerrich, Bela Hungary 1907. Fencing epee, individual and team

**Rever, Maureen** *Canada* 1938. Athletics—100 m.—200 m.—4 x 100 m. relay, women

Rey, Henri France 1932. Basketball Reynolds, Harold Thomas Great Britain and Northern Ireland 1935. Cycling -road race

Rezchikova, Galina U.S.S.R. 1934. Athletics—100 m.—4 x 100 m. relay,

Rhoads, David S. U.S.A. 1932. Cycling —4,000 m. pursuit—road race Rice, Alan H. U.S.A. 1928. Wrestling

-Greco-Roman, featherweight 62 kg. Rice, Lloyd John Canada Canoeing—10,000 m. K-1

Rich, Maurice William Australia 1932. Athletics—hop, step and jump Richards, Albert William New Zealand

1924. Athletics—marathon **Richards, Robert** E. *U.S.A.* 

Athletics—decathlon—pole vault Richer, Andre Gustavo Brazil 1928.

Rowing—four-oars with cox **Richmond, Kenneth** Great Britain and Northern Ireland 1926. Wrestling. free style, heavyweight over 87 kg. Richter, Halina Poland 1938. Athletics

—100 m.—4 x 100 m. relay, women **Richter, Howard James** *Australia* 1935.

Boxing—middleweight 75 kg. **Richtzenhain, Klaus W.** Germany 1934.

Athletics—800 m.—1,500 m.

Ridgeway, Colin Edwin Australia 1939. Athletics—high jump
Riera, Luis Fernando Argentine 1929.

Modern Pentathlon

Rigby, Haydn Great Britain and Northern Ireland 1936. Swimming —100 m. backstroke

Riheczky, Rezso Hungary 1933. Rowing—four-oars without cox Riley, Murray Australia 1925. Rowing

double sculls

Rinaldi, Giulio Italy 1935. Boxing. middleweight 75 kg.

Rinteenpää, Olavi Osvald Finland 1924. Athletics—3,000 m. steeplechase

Rios Aleman, Eulalio Mexico 1935. Swimming—200 m. butterfly Risberg, Lennart Kurt Sweden 1935.

Boxing—light-heavyweight 81 kg. **Ritchie, Neil** New Zealand 1933. Cycling—4,000 m. pursuit

Rivas, **Domingo** Venezuela Cycling—4,000 m. pursuit—road race Rivera Paniagua, Frank Puerto Rico

Athletics—800 m.—4 X 400 m. relay

Rivner, Shoshana Israel 1938. Swimming—100 m. free style, women **jichine, Semen** *U.S.S.R.* 193 Rjichine, Athletics—3,000 m. steeplechase

Roa, Jose Cuba 1936. Rowing—four. oars with cox

Robbins, Neil James Australia 1929.
Athletics—3,000 m. steeplechase Roberts, James Liberia 1933. Athletics

–100 m.—200 m.

Roberts, Ronald Great Britain and Northern Ireland 1922. Swimming —100 m. free style, 4 x 200 m. relay Roberts, Susan Elizabeth South Africa 939. Swimming—100 m. free style 400 m. free style—4 x 100 m.

Robertson, Irene Rose U.S.A. 1931. -80 m. hurdles, women Athletics-Robinson, Anthony John Great Britain and Northern Ireland 1925. Hockey

relay, women

Robinson, Raymond Leonard South Cycling—2,000 Africa

Robinson, Thomas Augustus Bahamas 1938. Athletics—100 m.—200 m. **Rode, Nicolò** *Italy* 1912. Yachting.

**Roderbourg, Joaquim** Brazil 1918. Yachting—Finn

Yachting—Finn

Roderick, Myron Willis U.S.A. 1934. Wrestling—free style, featherweight

Rodriguez, Carlos Venezuela Boxing—light-welterweight 63½ kg.

Rodriguez, Ivan Puerto Rico 1937. –200 m.—400 m.—4 X 400 Athleticsm. relay

Marrion Douglas New Zealand

1935. Swimming—100 m. free style
—400 m. free style, women

Roesler Froemberg, Jorge E. Mexico
1924. Rowing—single sculls

Róka, Antal Hungary
1927. Athletics

-50 km. road walk Roldan Tapia, Maria del Pilar Mexico

1939. Fencing—foil, women Rolon, Juan Angel Argentine 1929 Wrestling — Greco-Roman, light-weight—free style, lightweight 67 kg.

Romanenko, Vitalii U.S.S.R. 1926.
Shooting—running deer

Romani, Angelo Italy 1934. Swimming light-

Swimming 400 m. free style—4 x 200 m. relay nanov, Boris U.S.S.R. 1937. Romanov,

Cycling—1,000 m. Janice-Lee Romary, Fencing—foil, women

Romero, Jose Cuba 1936. Rowing-

four-oars with cox Romero, Rafael Venezuela 1938. −100 m.—200 m.—4 x 100 m. leticsrelay

Romero Vargas, David Mexico 1929. Modern Pentathlon

Ronstrom, Eva Sweden 1932. Gymnastics, women

Rosazza, Joan Ann U.S.A. 1937. Swimming—100 m. free style—4 x 100 m. relay, women

Rose, Murray Australia 1939. ming—400 m. free style—1,500 m. free style—4 X 200 m. relay Rosenbaum, Werner Germany 1927.

Hockey
oss. William D. Ross, U.S.A.1928. Swimming—water polo Rossi, James J. U.S.A. 1936. Cycling

—2,000 m. tandem ssine, Vladimir U.S.S.R.

Rossine, Wrestling — weight 67 kg. Greco-Roman, light-

Rossini, Galliano Italy 1927. Shooting

—clay pigeon
Rote, John U.S.A. 1928. Hockey
Roth, Willi Germany 1929. Boxing—

light-welterweight 63½ kg.

ottman, Leon Rumania 1934.
Canoeing—1,000 m. C-l—10,000 m. Rottman,

1929. Roubanis, Georges Greece Athletics—pole vault **Roudnitska**, **Edmond Edmond** France 1931.

Athletics—110 m. hurdles **Roudov, Iuri** *U.S.S.R.* 1931. —foil, individual and team

Roulot, Jacques France 1933. Fencing -sabre, individual and team 1934.

Rouse, Roger Wilson U.S.A. Boxing—middleweight 75 kg. Rousseau, Michel France 1936. Cycling

-1,000 m. scratch Roveraro, Gianmario 1936.

Athletics—high jump **Rózsavölgyi, István** Hungary Athletics—1,500 m. 1929.

Rozsnyói, Sándor Hungary 1930. Athletics—3,000 m. steeplechase Rúa Betancourt, Honorio Colombia 1934. Cycling—4,000 m. pursuit Rubini, Cesare Italy 1923. Swimming

—water polo Rubolotta, Vi Vincenzo Italy

Rowing—eights
Ruddick, Sandra U.S.A. 1932. Gym-

nastics, women udolf, Wilma G. U.S.A. Athletics—200 m.—4 x 100 m. relay, women

Rukpanich, Suragit Thailand. Basket-

Rule, Norman Australia 1928. Shooting-small bore, prone and three positions

Russell, Ernestine Jean Canada 1938. Gymnastics, women Russell, John Australia 1932. Ath-

-marathon letics-

Russell, John Alastair L. Great Britain and Northern Ireland 1933. Rowing

eights ssel. William F. U.S.A. Russel, Wil Basketball 1934.

Rut, Tadeusz Poland 1931. Athletics -discus—hammer throw

Ruuska, Sylvia Eliina U.S.A. 1942. Swimming—400 m. free style—4 x 100 m. relay, women

Ruzicka, Zdenek Czechoslovakia. Gymnastics

Rybak, Igor U.S.S.R. 1934. Weight. lifting—lightweight 67½ kg. Ryjak, Mikhail U.S.S.R. 1927.

Ryjak, Mikhau Swimming—water polo Rvikine, Vladimir U.S

Ryjkine, Football U.S.S.R.1930.

Rylskii, Iakov U.S.S.R. 1928. Fencing

—sabre, individual and team

Ryrie, Colin Stirling Australia 1929. Yachting—Finn

Sacalici, Elena Rumania 1937. Gym-

nastics, women aelan, Maulwi *Indonesia*. Football Saelan, Saenz, Alberto Manuel Argentine 1934. Boxing—light-middleweight 71 kg Safdar, Muhammad Pakistan 19

Boxing—light-middleweight 71 kg. Safronov, Vladimir U.S.S.R. 1934. Boxing—featherweight 57 kg.

Sageder, Alfred Austria 1933. Rowing

pair-oars with cox—pair-oars without cox

Sailani, Bana Philippines 1936. Swimming—400 m. free style—1,500 m. free style—1,500 m. free style—4 x 200 m. relay
Sailee, Chantra Thailand. Basketball
Sailee, Kum Thailand. Basketball
Saitchouk, Lev U.S.S.R. 1923.

Fencing—epee, team **Saito, Hiroshi** *Japan* 1933. Basketball **Sakashita, Chizuko** *Japan* 1933. Gymnastics, women
Saketi, Lukman Indonesia

1911. Shooting—silhouette ákovits, József H

Sákovits, Hungary 1927. Fencing—foil, team—epee, individual and team

Sakurai, Koji Japan 1936. Athletics —hop, step and jump Salah-ud-Din, Ghazi

Afghanistan. Hockey

Salam, Muhamed Abdus India 1931. Football

Salas Chaves, Jorge Alberto Argentine

1914. Yachting—dragon
Saleem Farooqi Pakistan. Cycling— 1,000 m. time trial—4,000 m. pursuit -road race

Salimoulline, Linar U.S.S.R. 1932. Wrestling—free style, featherweight

Salisbury, John Edward Great Britain and Northern Ireland 1934. Athletics -400 m.—4 x 400 m. relay nikov, Serguei *U.S.S.R.* 

Salnikov, Football

Salsola, Olavi Armas T. Finland 1933. Athletics—1,500 m.

Saluden, Claude France 1937. Boxing -light-welterweight 63½ kg.

Salvadores, Luis Chile 1932. Basketball Salzner, Hermann Austria

Canoeing—10,000 m. K-2 Samotsvetov, Anatolii U.S.S.R. 1932.

Athletics—hammer throw Samsonov, Evguenii U.S.S.R. 1926. Rowingeights—

Sander, Maria Germany 1924. letics—80 m. hurdles—4 x 100 m. relay, women

Sander, William Clifford Australia 1931. Football

Sando, Frank Great Britain and Northern Ireland 1931. Athletics-10,000 m.

Sandoval, Ramón Chile 1931. Athletics—800 m.—1,500 m.

Sandstrom, Eric Roy Great Britain and Northern Ireland 1931. Athletics –100 m.—200 m.—4 x 100 m. relay

Sandwall, John Sweden 1917. Fencing epee team

Sanguily, Manuel Cuba 1933. Swimming—200 m. breaststroke

Sankey, Philip Selvaraj Malaya. Hockey

Sano, Masayuki Japan 1919. Fencing —epee, individual—foil, individual —sabre, individual

Sañopal, Francisca Philippines 1931.

Athletics—80 m. hurdles, women Santek, Ivan Yugoslavia 1932. Football Santo, Emeric Stephen Australia 1921.

Fencing—sabre, team antos, Manoel Frederick Santos, Manoel Frederick Australia 1935. Weightlifting—middle-heavyweight 90 kg.

Santos Azevedo, 1929. Basketball José Luiz Brazil

Saranont, Ampol Thailand. Basketball Sarby, Rickard Sweden 1912. Yachting
—Finn

Sarup, Ram *India*. Wres style, featherweight 62 kg. Sasahara, Shozo *Japan* 1929. Wrestling—free

Wrestling

—free style, featherweight 62 kg. Sato, Hiroaki Japan 1932. Football Sato, Yoshiko Japan 1938. Swimming -100 m. free style—4 x 100 m.

Sauermilch, Helmut Germany 1933. Rowing—pair-oars without cox **Sauter, Johann** Austria 1925. Gym-

Savel, Hie Rumania 1927. Athletics

—400 m. hurdles **Savostine, Boris** *U.S.S.R.* 1936. Cycling

-1,000 m. time trial Savov, Tzvyatho Rouskov Bulgaria 1934.

Basketball Sayers, Neville Mervyn Australia 1921.

Modern Pentathlon Scarfe, Warren James Australia 1936. Cycling—4,000 m. pursuit—1,000 m.

time trial Scaron, Milton Uruguay 1936. Basket-

Schade, Herbert Germany

Athletics—5,000 m.—10,000 m. Schaefer, William Paul New Zealand 1925. Hockey Schäfer, Herbert 1927.

Germany Football Schäfer, Siegfried 1933 Germany

Wrestling — weight 73 kg. Greco-Roman, welter-

Schein, Kurt Austria 1930. Cycling—1,000 m. time trial—4,000 m. pursuit –road race

Michel Scheuer, Germany Canoeing-1,000 m. K-2-10,000 m.

Schindler, Otto Ernst Austria 1925. Canoeing—1,000 m. C-2—10,000 m.

Schlandt, Uta Rumania 1936. Gymnastics, women
Schlupp, Andre France 1930. Basket-

ball

Schmidt, Edward Poland Athletics—200 m.—4 x 100 m. relay Schmidt, Harry Cecil South Africa 1916. Modern Pentathlon

**Helga** *Germany* 1937. g — 100 m. backstroke, Schmidt, Swimming

Schmidt, Paul Germany 1938. Athletics

Schmidtberger, Alfred Austria 1930. Canoeing—10,000 m. K-2 Schmit, Edouard Luxembourg 1930.

Fencing—epee, individual and team

Schneider, Hans-Joachim Germany 1934.

Swimming—water polo chneider, Thomas Germany 1932. Schneider, Thomas

Dowing—double sculls

Schoettle, Ferdinand P., Jnr. U.S.A. 1933. Yachting—5.5 m. Schröter, Bernhard Germany 1934.

Boxing—featherweight 57 kg. **Schuette, William Henry** *U.S.A.* 1933.

Canoeing—1,000 m. C-l Schumacher, David Australia. ling—free style, lightweight 67 kg.

Schur, Gustav-Adolf Germany 1931.

Cycling—road race Schuster, Thomas Clifford Fiji 1937. Boxing—light-welterweight 63½ kg.

Schwarzer, Zbigniew Poland. Rowing -pair-oars with cox

Scisciani, Franco Italy 1934. Boxing -light-middleweight 71 kg.

Scott, Frederick Hugh Great Britain and Northern Ireland 1933. Hockey Scott, John Malcolm Australia 1934.

Yachting—12 sq. m. Scott, Neville Ian New Zealand 1935. Athletics—1,500 m.

Scrivens, Jean Eileen Great Britain and Northern Ireland 1935. Athletics—200 m.—4 x 100 m. relay, women

ears, Mary Jane *U.S.A.* 1939. Swimming—100 m. butterfly—200 m. Sears, Mary

breaststroke, women
Segal, David Hugh Great Britain and Northern Ireland 1927. Athletics—100 m.—200 m.—4 x 100 m. relay Seher, Hans.Werner Germany 1929.

Swimming—water polo Sehmi, Gursuran Singh Kenya. Hockey Seiffert, A. Kurt U.S.A. 1935. Rowing

—pair-oars with cox Seigelshifer, Carlos Argentine 1928. Weightlifting—middle-heavyweight 90

Seijas, Miguel Uruguay 1930. Rowing -double sculls

Seki, Suzuko Japan 1936. Gymnastics, women

Sekularac, Dragoslav Yugoslavia 1937. Football

Selvanayagam, Malaya. Hockey Selvetti, Humberto Argentine 1932. Weightlifting—heavyweight over 90

Basketball Semenov, 1933. U.S.S.R.

**Semmelmann, Fritz** Germany 1928. Football

Sendral, Ginette France 1932. Swimming—100 m. free style—100 m. backstroke — 4 X 100 m. relay, women

Serra, Luis *Uruguay* 1934. Cycling— 1,000 m. time trial—4,000 m. pursuit Severa, Ronald D. *U.S.A.* 1936. Swimming—water polo Sevriouguine, Vladimir U.S.S.R. 1924.

Shooting—running deer

Scheiz, Romano Italy 1937. Rowing -four-oars with cox

Shahrukh, Pakistan. Cycling—1,000 m. scratch—4,000 m. pursuit—road race Sham Lal *India* 1938. Gymnastics Shankle, Joel W. *U.S.A.* 1933. Ath-

letics—110 m. hurdles

Shanmuganathan Malaya. Hockey

Shardelow, Thomas Frederick South Africa 1931. Cycling—1,000 m. scratch—2,000 m. tandem

**Sharif, Muhammad** Pakistan Athletics—100 m.—200 m.

Sharkey, Patrick Ireland 1931. Boxing -heavyweight over 81 kg.

Sharp, Bruce McLeod Australia 1931. Gymnastics

Sharpe, William J. U.S.A. 1932.
Athletics—hop, step and jump
Sharratt, Harry Great Britain and
Northern Ireland 1929. Football
Shaw, George D. U.S.A. 1931.
Athletics—hop, step and jump
Shaw, Hari Charan India 1922.
Shooting—small bore, three positions
Shaw Iosenh U.S.A. 1938. Boxing Shaw, Joseph U.S.A. 1938. Boxing —light-welterweight 63½ kg.

Shaw, Robert Douglas Great Britain and Northern Ireland 1932. Athletics -400 m. hurdles

Sheen, Gillian Mary Great Britain and Northern Ireland 1928. Fencing -foil, women

Sheikh Ali Malaya. Hockey

Shenton, Brian Great Britain and Northern Ireland 1927. Athletics— 200 m.—4 x 100 m. relay Shepherdson, Michael F.

Malaya. Hockey

Sheppard, Dave U.S.A. 1931. Weight. lifting—middle-heavyweight 90 kg. Sheronas, Victor F. U.S.A. 1909. Yachting—5.5 m.

Shibata, Hiroshi Japan 1935. Athletics

—hop, step and jump Shida, Yoriko Japan 1935. Athletics –javelin, women

Shimada, Śetsuko Japan 1938. Swim-

ming—100 m. free style, women

Shiratori, Hiroyoshi Japan 1933,
Weightlifting—featherweight 60 kg.

Shirley, Eric Great Britain and Northern

Ireland 1929. Athletics—3,000 m. steeplechase

**Shoji, Shutaro** *Japan* 1933. Basketball Shriver, Marley Lynn U.S.A. 1937. Swimming—400 m. free style—4 x

100 m. relay, women

Shurtz, Sewall U.S.A. 1933. Fencing

—epee, individual and team—foil, team

Siák, Ferenc Hungary 1933. Swimming —springboard diving—high diving Sichel, Michael Australia 1934.

Fencing—foil, individual and team **Sicot, Danièle** France 1935. Gymnastics, women

**Sidhu, Balbir Singh** *Kenya*. Hockey **Sidlo, Janusz** *Poland* 1933. Athletics —javelin

Sierra, Carlos Colombia. Athletics-4 x 400 m. relay

Sievänen, Kalle Émil Finland 1911. Shooting—free pistol—silhouette

Sigl, Albert Germany 1911. Shooting -small bore, prone and three positions

Sigl, Rudolf Germany 1937. Shooting -small bore, prone and three positions

**Sille, Müzanir** *Turkey* 1931. Wrestling -Greco-Roman, featherweight 62 kg. Sillon, Victor France 1927. Athletics -pole vault

Silva, John Walter New Zealand 1934. Wrestling—free style, heavyweight over 87

Silva, José Bustorff Portugal. Yachting -star

Silva, Juan Chile 1933. Athletics. marathon

Silva, Orlando Chile 1929. Basketball Sim, Sang Ok Korea 1923. Athletics —800 m.—1,500 m.

Simão, Pedro Brazil 1915. Shooting —silhouette

Simic, Branislav Yugoslavia Wrestling—Greco-Roman, weight 73 kg. Simms, Charles U.S.A. 1928. 1935. welter-

Gymnastics

Simon. Francisc Rumania 1927. Swimming—water polo monian, Nikita U.S Simonian. U.S.S.R. 1926.

Football

Simons, Nancy Joan U.S.A. 1938. Swimming—100 m. free style—4 x 100 m. relay, women Simpson, Thomas Great Britain and Northern Ireland 1937. Cycling—

4,000 m. pursuit

Singleton, Pamela Rochene Australia
1936. Swimming—100 m. backstroke, women

Sinóva, Matvlda Czechoslovakia. Gymnastics, women

Sirakov, Petko Atanassov Bulgaria 1929. Wrestling — Greco-Roman, light. heavyweight 87 kg.

Sirbu, Iosif Rumania 1925. Shooting

-small bore, prone and three positions

Siregar, Chairuddin Indonesia. Foot-

Siri Chand Ram India 1934. Athletics —110 m. hurdles

Sit, Bayram Turkey 1930. Wrestling —free style, featherweight 62 kg. Sitkine, Vladimir U.S.S.R. 1934.

Athletics—high jump

Sitri, Mario Italy 1936. Boxing.
bantamweight 54 kg.

Sium, Bin Diau North Borneo 1935. Athletics—hop, step and jump Sjogren, Leo A. U.S.A. 1914. Athletics

50 km. road walk

Sjölin, Stig Karl Olof Sweden 1928. Boxing—middleweight 75 kg. Skhirtladze, Gueorgui U.S.S.R. 1932. Wrestling—free style, middleweight

79 kg. Skobla, Jirí Czechoslovakia

Athletics—shot put Sköldberg, Per Olaf Sweden 1910.

Shooting—running deer
Skront, Milan Czechoslovakia
Athletics—50 km. road walk Skupilova, Marta Czechoslovakia 1938.

Swimming—100 m. butterfly, women Skvor, Josef Czechoslovakia. Gymnastics

Skwarski, Ryszard Poland. Canoeing -1,000 m. K-2

Slater, William Canada 1939. Swimming-400 m. free style-1,500 m.

free style Slavov, Vladimir Stoyanov Bulgaria 1928. Basketball

Slizowska, Barbara Poland 1935. Gymnastics, women

Sloan, Laird de Lacey Canada 1935. Athletics—400 m.—4 x 400 m. relay

**Sloper, Valerie Isobel** *New Zealand* 1937. Athletics—shot put, women **Smee, Raymond** *Australia*. Swimming

—water polo
Smelczynski, Adam Poland 1930.
Shooting—clay pigeon
Smith, Edward Arthur Australia 1935.

Football

Smith, James M. U.S.A. 1931. Shooting—free rifle

Smith, Laurence Harding Australia 1929. Fencing—epee, individual 1929. Fencing—epee, individual **Smith, Raymond Charles** *Australia* 1929.

Athletics—50 km. road walk Smith, Robert Carlisle Canada 1929. Canoeing—1,000 m. K-2—1,000 m.

Smith, Terence James Great Britain and Northern Ireland 1932. Yachting

—12 sq. m. Smyth, Martin Ireland 1936. Boxing —featherweight 57 kg.

Singapore Snowden. Jack 1923. Yachting—Finn

Snylyk, Zenon U.S.A. 1933. Football Sobocinski, Milton Brazil 1934. Shooting-small bore, prone and three\_positions

Soby, Tove Goltermann Denmark 1933.

Canoeing—500 m. K-1, women

Soekarno Indonesia 1923. Fencing—
epee, individual—sabre, individual

Sogabe, Kazuko Japan 1936. Gymnastics, women

Sohan Singh India 1932. Athletics— 800 m.

Sokolov, Evguenii U.S.S.R.Athletics—1,500 m.

Solorzano, Apolinar Venezuela 1934. Athletics-–200 m.—4 x 100 m. relay **Nikolai** *U.S.S.R.* 1931. Nikolai Soloviev, Wrestling—Greco-Roman, flyweight 52 kg.

Wilfred Soltau, Germany

Canoeing—10,000 m. C-2

Somblingo, Pablo Philippines
Athletics—400 m.—400 m. h Athletics—400 m.—400 m. hurdles **Somodi, Lajos** *Hungary* 1928. Fencing

Somoui, Lagos Hungary 1928. Felicing
—foil, individual and team
Somogyi, Janos Hungary 1922.
Athletics—50 km. road walk
Song, Kyo Sik Korea 1925. Athletics

—hammer throw

Song, Renado Republic of China 1934. Weightlifting—bantamweight 56 kg. Song, Soon Chun Korea 1936. Boxing Sbantamweight 54 kg

Sonoda, Yushiro Japan 1932. Athletics

Sondoa, Yushiro Japan 1932. Athletics
—long jump
Sonthong, Chalaw Thailand. Basketball
Sorensen, Mogens Frederik Denmark
1930. Rowing — four-oars without
cox—four-oars with cox
Sorokine, Visiting U.S.S.R. 1927.

Shooting—silhouette **Vitalii** U.S.S.R.

Sorokine, Swimming—100 m. free style—4 x 200 m. relay

Sorrentino, Sergio Italy 1924. Yachting —dragon

Sorouri, Nabi Iran 1933. Wrestling. free style, welterweight 73 kg. Soukhanov, Serguei U.S.S.R. 1929.

Athletics--1,500 m. Soukharev, Vladimir U.S.S.R. 1924.

Athletics—4 x 100 m. relay Southern, Silas E. U.S.A. Athletics—400 m. hurdles 1938.

- Sowell, Arnold U.S.A. 1935. Athletics -800 m.
- Spackman, Desmond W. Australia 1930. Hockey
- Ljubisa 1926. Spaiic. Yugoslavia Football
- **Spallino, Antonio** *Italy* 1925. Fencing —foil, individual and team
- Spence, Malcolm A. E. Jamaica 1936. Athletics-200 m.-400 m.-4 X 400 m. relay
- Spence, Malcolm Clive South Africa 1937. Athletics—400 m.
- Melville 1936 Spence, Jamaica Athletics-200 m.-400 m.-4 X 400
- m. relay **Spinks, Terence** Great Britain and Northern Ireland 1938. Boxing. flyweight 51 kg.
- Leonid U.S.S.R.1932. Spirine, Athletics-20 km. road walk
- Spirito, Carlo Maria Italy Yachting—5.5 m. 1920.
- Spooner, Edwin Clifford Great Britain and Northern Ireland 1933. Swimming-water polo
- Spurrier, Lonnie Vernon U.S.A. 1932. Athletics—800 m.
- Srinaka, Montri Thailand Athletics-200 m.-4 x 100 m. relay
- Sriratana, Ta Thailand. Basketball Srisombati, Somnerg Thailand 1932. Athletics—1,500 m.
- Stanfield, Andy W. U.S.A.Athletics-200 m.
- Stantcheva, Tzvetana D. Bulgaria 1929. Gymnastics, women **Steckle, Robert John** Canada 1930.
- Wrestling free style, light-heavy weight—Greco-Roman, light-heavy weight 87 kg. **Steel, Roderick M.** Australia 1928.
- Fencing—foil, team
- Steele, Henry Albert Great Britain and Northern Ireland 1911. Shootingfree pistol-silhouette
- Steenacker, Fernand Belgium 1931. Rowing—double sculls
- Steenacker, Henri Belgium 1926 Rowing—double sculls **Stefaniuk, Zenon** *Poland* 1930. Boxing
- –bantamweight 54 kg
- Stefanoni, Ivo Italy 1936. Rowing four-oars with cox
- Stefanov, Stefan B. Bulgaria 1923. Football
- Steffin, Christel Germany 1940. Swimming-100 m. free style, women Stein, Adolf Germany 1931. Yachting
- -5.5 m. Steinbach, Manfred Germany 1933. Athletics—100 m.
- Steines, Bert Germany 1929. Athletics -110 m. hurdles
- Steinhauer, Ernst Germany 1925. Canoeing-1,000 m. K-1
- Stepanov, Boris U.S.S.R. 1930. Boxing —bantamweight 54 kg. **epanov, Vassili** *U.S.S.R.*
- Stepanov. Weightlifting—light-heavyweight 821/2
- Stephen, Charles India 1930. Hockey Stephens, David John Australia 1928. Athletics—10,000 m.
- Sterr, Johann Germany 1933. Wrestling — free style, middleweight — Greco-Roman, middleweight 79 kg.

- Steuart, William South Africa 1936. Swimming—100 m. free style—400 m. free style—4 x 200 m. relay revenson, William Roberts Canada
- Stevenson, 1923. Canoeing—10,000 m. **Stewart, Helen** *Canada* 1938. Canoeing—10,000 m. C-2
- Swimming—100 m. free style—200 m. breaststroke — 4 X 100 m. relay, women
- Stewart, Jean New Zealand 1930. Swimming 100 m. backstroke, women
- Stewart, Robert Leslie New Zealand Yachting-dragon 1906.
- Stinson, Robert U.S.A. 1932. Yachting -5.5 m.
- Stobbe, Horst Germany 1934. Rowing -four-oars without cox
- Stoffel, Joseph Luxembourg 1928. Gymnastics
- Vladimir Stogoy, U.S.S.R.1930. Weightlifting—bantamweight 56 kg. Stoker, Donald Great Britain and Northern Ireland 1922. Football
- **Stolbov, Pavel** *U.S.S.R.* 1929. Gymnastics
- Stoliarov, **Boris** U.S.S.R.1932. Athletics-100 m. hurdles
- Stolnikov, Vladimir U.S.S.R.
  Boxing—flyweight 51 kg.
  Stone, Curtis Charles U.S.A. 1934.
- 1922. Athletics—5,000 m.
- 1926. Stone. Australia Fencing—epee, individual tonkous, Stassis U.S.S.
- Stonkous, U.S.S.R.1931. Basketball
- Stork, Sture Sweden. Yachting-5.5
- Stoudenetskii, Mikhail U.S.S.R. 1934. Basketball
- Stoyanov, Dimitar Milanov Bulgaria 1927. Football
- Stoyanov, Dimitar Yantchev Bulgaria 1931. Wrestling Greco-Roman, 1931. Wiesung lightweight 67 kg. Gavril Thodorov Bulgaria
- Stoyanov, Gavril 1929. Football
- Stoyanov, Stoyan Koev Bulgaria 1931. Gymnastics
- Stoykov, Dinko Petrov Bulgaria 1935. Wrestling — Greco-Roman, bantam-weight 57 kg.
- Strandli, Sverre Norway 1925. Athletics-hammer throw
- Stratmann, Günter Germany 1931. Fencing—epee, individual—sabre, individual—foil, individual
- Straulino, Agostino Italy 1914
- Yachting—star reltsov, Edouard U.S.S.R. Streltsov, 1937. Football
- Strickland (Mrs. de la Hunty), Shirley **B.** Australia 1925. Athletics—100 m.—4 x 100 m. relay—80 m. hurdles, women
- Stringer, Donald Weir Canada 1929. Canoeing—10,000 m. C-1 Strohm, Ernst Roland Sweden 1928.
- Cycling—road race Stromberg, Torvald L. Finland 1931.
- Canoeing-1,000 m. K-1-10,000 m.
- Stroujanoy, Vladimir *U.S.S.R.* Swimming—4 X 200 m. relay
- Strover, John Anthony Great Britain and Northern Ireland 1931. Hockey Stuart, Barry Kenneth Australia 1934. Canoeing-1,000 m. K-1

- Stuart, Margaret Fiona New Zealand 1934. Athletics—100 m.—80 m.
- hurdles, women **Stuart, Ronald** A. 1929. Canada Basketball
- Stuart, Wray Great Britain and Northern Ireland 1927. Gymnastics Stubnick, Christa Germany Athletics—100 m.—200 m.—4 X 100
- m. relay, women Walter W. 1913. Stude. U.S.A.Hockey
- Stulac, Ğeorge William Canada 1933. Basketball
- Stunyo, Jeanne G. U.S.A. 1936. Swimming springboard diving, women
- Sturla, Gérard France 1930. Basketball Wilhelm Germany
- Swimming—water polo Sturrock, Alexander S. Australia 1915. Yachting-5.5 m
- Sucena Rasga Filho, Fausto Brazil 1929. Basketball
- Sugiyama, Takeo Japan 1933. Basket-
- Suh, Yung Joo Korea 1935. Athletics long jump
- Sully, John Allen South Africa 1920. Yachting—12 sq. m.
- Sunaga, Sadahiro Japan 1934. Rowing -eights
- Sundberg, Nils Johan Sweden 1920. Shooting—small bore, prone and three positions—free rifle
- Sundin, Carl A. Gunnar Sweden. Canoeing—10,000 m. K-2 Suoniemi, Kalevi Ensio Finland 1931. Gymnastics
- Sutinen, Matti Finland 1930. Athletics—pole vault
- Sutton, Peter Joseph Australia. Basketball.
- Suvannasith, Prasan Thailand. Football
- Suvaree, Wanchai Thailand. Football Suzuki, Hiroshi Japan 1933. Swimming —100 m. free style—4 x 200 m.
- relav Shigeharu Suzuki. Japan Athletics—800 m.—4 x 400 m. relay Suzuki, Shinichiro Japan 1934. Boxing
- —featherweight 57 kg. vae, Carl Otto Yachting—dragon Svae, 1918 Norway
- Svec, Josef Czechoslovakia. Rowing
- eights-Sveda, Jan Czechoslovakia. Rowing eights—
- Swain, Henry Michael Great Britain and Northern Ireland 1933. Weight. lifting-bantamweight 56 kg.
- Sweeney, Ronald Joseph Australia 1933. Wrestling — Greco-Roman, bantam-weight 57 kg.
- Sweyd, Irene Belgium 1940. Swimming -100 m. free style, women
- Swift, Alfred James South Africa 1931. Cycling-1,000 m. time trial-4,000 m. pursuit-road race
- Swinnerton, William Edgar New Zealand
- 1899. Yachting—dragon Sykes, Graham Great Britain and Northern Ireland 1937. Swimming -100 m. backstroke
- Sylvain, Jules Canada 1925. Weight. lifting—featherweight 60 kg.

**Sylvan, Kaj** *Denmark* 1923. Canoeing —1,000 m. C-2

Symonds, Graham Henry Great Britain and Northern Ireland 1937. Swimming—200 m. butterfly

Syrovatsky, 1938. Leon France Athletics—javelin

Szabo, Alexandra Run Swimming—water polo Rumania 1937.

Szabo, Miklos Hungary 1928. Athletics—5,000 m.

Szczerbinska, Lidia Poland 1934. Gymnastics, women Székely, Eva Hungary 1927. Swimming

-200 m. breaststroke, women

Székely, Rypsyma Hungary 1936. Swimming—400 m. free style, women Szentgali, Lajos Hungary 1932. Ath-

Szentgali, Lajos Hungary 1932. Athletics—800 m.
Szigeti, Zoltan Hungary 1932. Canoeing—1,000 m. K-2
Szilvási, Miklos Hungary 1925.
Wrestling — Greco-Roman, welterweight 73 kg.
Szivós, Istvan Hungary 1920. Swimming 200 m. breaststrake

ming—200 m. breaststroke

Szóke, Katalin Hungary 1935. Swimming—100 m. free style—4 x 100 m. relay, women
Szóke, Sandor Matya's Australia 1926.

Fencing—sabre, individual and team

**Tábori, László** *Hungary* 1931. Athletics -1,500 m.—5,000 m. kliapietra, Sergio

Tagliapietra, Italy Rowing-eights

Taipale, Ilmari Rikhard Finland 1928. Athletics—5,000 m.—10,000 m.

Taitto, Jorma Tuomas Finland 1917.
Shooting—small bore, prone and three positions—free rifle
Tajima, Masaji Japan 1929. Athletics

—4 x 100 m. relay—long jump **Takács, Attila** *Hungary* 1929. Gym-

nastics Takács, Karoly 1910. Hungary Shooting—silhouette

Takahashi, 1932 Yoshie Japan Athletics—long jump, women

Takamori, Yasuo Japan 1934. Football

Takeda, Yasuhiko Japan 1937. Rowing -eights

Takemoto, Masao Japan 1919. Gymnastics

Gholam.Reza Iran Wrestling-free style, light-heavy

-weight 87 kg.

Tamraz, Henrik Iran 1935. Weight. lifting—lightweight 67½ kg.

Tan, Eng Bock Singapore. Swimming

-water polo

an, Eng Yoon Singapore 1928. Athletics—hop, step and jump— 100 m.

Tan, Howe Liang Singapore Weightlifting—lightweight 67½ kg.

Tan, Kim Bee Malaya 1929. Weight. lifting—middle-heavyweight 90 kg. Tan, Liong Houw Indonesia. Football Tan, Ser Cher Singapore

Weightlifting—featherweight 60 kg. **Tanaka, Keiko** *Japan* 1933. Gymnastics, women

Tanaquin, Mateo Philippines 1927. Wrestling—free style, lightweight 67

Tanì, Atsushi Japan 1933. Swimming -100 m. free style—4 x 200 m. relay

Tapia, Ramón Chile 1932. Boxing. middleweight 75 kg.

Tarassov, Alexandre U.S.S.R. 1927. Modern Pentathlon

Tarpova, Saltirka Parvanova Bulgaria 1933. Gymnastics, women

Tarsey, Peter David Great Britain and Northern Ireland 1937. Swimming —springboard diving—high diving **Tasker, Rolland Leslie** Australia 1926.

Yachting—12 sq. m. **Tass, Olga** *Hungary* 1929. Gymnastics,

women

Tatouchine, U.S.S.R.1933 Boris Football

Tauchner, Josef Austria 1929. Weight.

lifting—lightweight 67/2 kg. **Taylor, Jack** Great Britain and Northern Ireland 1932. Wrestling—free style, lightweight 67 kg. **Tchatchba, Mikhall** U.S.S.R. 1930.

Swimming—high diving
Tcherepovitch, Anatolii U.S.S.R. 1936.
Cycling—road race

Tcherepovskii, Evguenii U.S.S.R. 1934. Fencing—sabre, individual and team Tcherkassov, Evguenii U.S.S.R. 1930. Shooting—silhouette

Tcherniavskii, Ivan U.S.S.R. Athletics—5,000 m.—10,000 m. Tchernikov, Valentine U.S.S.R. 1930. 1937.

Fencing—epee, individual and team **Tchernobai, Vitalii** *U.S.S.R.* 1929. Athletics--pole vault

Tchernouchevitch, Arnold U.S.S.R. 1933. Fencing—epee, individual and team cherstvyi, Iaroslav U.S.S.R. 1933. Tcherstvyi, four-oars with cox Rowing-

Tchijikov, U.S.S.R.1929 Rodislav Cycling—4,000 m. pursuit choukarine, Victor U.S.S.R. Tchoukarine, 1921.

Gymnastics Tchoumakov, Alexandre U.S.S.R. 1927.

Yachting—12 sq. m. **Tchoumitcheva, Valentina** *U.S.S.R.* 1931. Swimming — springboard women

Telles da Conceicao, José Brazil 1931. Athletics—200 m.—4 x 100 m. relay —high jump

Telles Ribeiro, Fernando A. Brazil 1938. Swimming — springboard diving

Temes, Judit Hungary 1930. Swimming—100 m. backstroke—4 x 100

m. relay, women

Tenabe, Richard T. U.S.A. 1934.
Swimming—4 X 200 m. relay
ten Elsen, Eva-Maria Germany 1937.

Swimming — 200 m. breaststroke, women

**Teodorescu, Victor** Modern Pentathlon Victor Rumania 1925.

Teodorov, Stavru Rumania 1931. Canoeing-1,000 m. K-2 Ter-Ovanesian, Igor U.S.S.R. 1938.

Athletics—long jump **Tesconi, Livio** Italy 1935. Rowing—

eights Testa, Lois 1935. U.S.A.Ann Shot put, women

Thackwray, Dean Allan U.S.A. 1933.

Athletics—marathon **Thangaraj, Peter Ra** 1935. Football Ramaswamy India

Thayanslip, Nontaslip Thailand 1936.

Boxing—featherweight 57 kg.

Theile, David Egmont Australia 1938. Swimming—100 m. backstroke Theinmyint, Burma 1937. Boxing—haptomywight 54 kg.

bantamweight 54 kg. 1932. Theisen, Roger Luxembourg Fencing epee, team sabre. individual

**Theron, Jacob Louis** South Africa 1930. Wrestling—free style, light. heavyweight 87 kg.

Thio, Gim Hock Singapore. Swimming -water polo

**Thio, Him Tjiang** *Indonesia*. Football **Thofelt, Björn** *Sweden* 1935. Modern Pentathlon

Thomas, Albert George Australia 1935.

Athletics—5,000 m.

Thomas, Colette France 1929. Swimming—400 m. free style, women

Thomas, David Frederick Great Britain

and Northern Ireland 1927. Hockey Thomas, Dale Oren U.S.A. 1923.

Wrestling — Greco-Roman, light. heavyweight 87 kg.

Thomas, Graham Edward Australia 1931. Athletics—3,000 m. steeplechase

Thomas, **Raymond** France

Athletics—shot put

Thomas, William George S. Canada
1925. Yachting—12 sq. m.

Thompson, Donald James Great Britain

and Northern Ireland 1933. Athletics -50 km. road walk

Thompson, Eric Gordon Great Britain and Northern Ireland 1927. Cycling —2,000 m. tandem Thomsen, Theodor

Germany Yachting—dragon Thorbjoernsson, Hilmar Iceland 1934.

Athletics—100 m. William Thoresson, Sweden Gymnastics

Thörn, Lars Sweden. Yachting-5.5 m.

Thorvaldsen, Thor Norway Yachting—dragon

Thrower, Norma Claire Australia 1936.

Athletics—80 m. hurdles, women **Tichenko, Nikolai** *U.S.S.R.* 192

Football **Tiedt, Fred** *Ireland* 1935. Boxing. welterweight 67 kg.

Tilli, Endre Hungary 1922. Fencing –foil, team

Tintea, Dumitru Rumania Modern Pentathlon **Tiriau, Roger** France. Yachting—12

**Tischendorf, Alfred** Germany 1934. Wrestling—free style, welterweight

73 kg. **tov, luri** *U.S.S.R.* 1935. Gym-Titov.

nastics Tiukalov, Iuri U.S.S.R. 1930. Rowing

-double sculls **Tjornebo, Gunnar** *Sweden* 1927. Athletics—3,000 m. steeplechase

Tobacco, Charles Terence Canada 1936.

Athletics—m.—4 x 400 m. relay **Tobian, Gary Milburn** *U.S.A.* 1935. Swimming—high diving

Tobing, Ria Indonesia 1938. Swimming

Todorov, Minto Stantchev Bulgaria 1931. Gymnastics Toft, Gerald David Malaya. Hockey Togersen, Thyge Pedersen Denmark 1926. Athletics—5,000 m.—10,000

Tokarev, Boris U.S.S.R.1927. Athletics—100 m.—200 m.—4 x 100

m. relay
Masanori Tokita, 1925. Javan

Tolentino. Mariano Philippines. Basketball

Tolhurst, Donald Cecil Australia 1929. Shooting—small bore, prone and three positions

Tolhurst, Leonard Roy Australia 1926.

Shooting—free pistol olstikhine, Petr U Tolstikhine, U.S.S.R.1927. Yachting—dragon

**Tom, William** *U.S.A.* 1933. Gymnastics

Tomaselli, Carmelo Adolfo Argentine 1938. Boxing—bantamweight 54 kg. **Tomita, Kazuo** *Japan* 1939. Swimming —100 m. backstroke

Tomsk, Ronald P. U.S.A.Basketball

Tong, Allan Ray New Zealand 1931.
Rowing—four-oars with cox

Tong, Suet-Fong Republic of China.

Basketball

Tongaram, Somsakdi Thailand 1934.
Athletics—400 m.

Topp, Lawrence Robert Great Britain and Northern Ireland 1933. Football Torban, Vladimir U.S.S.R. 1932. Basketball

Torma, Julius Czechoslovakia 1923. Boxing—middleweight 75 kg. Torres, Enrique Cuba 1938. Rowing

Boxing

Torres, Enrique Caronic —four-oars with cox
Torres, José L. U.S.A. 1936.
—light-middleweight 71 kg.

Torres, Elo Denmark
without 1935. four-oars Rowing without coxfour-oars with cox

Totev, Konstantin Khristov Bulgaria 1927. Basketball Basketball

Toth, Gyula Hungary 1927. Wrestling
— free style, lightweight — Greco.
Roman, lightweight 67 kg.

Tovar, Enrique Venezuela 1935.
Boxing—welterweight 67 kg.

Tovar González, Mario Mexico 1933.
Wrestling free style lightweight 67.

Wrestling—free style, lightweight 67

Tozer, Simon George D. Great Britain and Northern Ireland 1933. Rowing eights

Tran-Gia-Thu Viet.Nam. Cycling. road race

Treganowan, Leonard F. Australia 1931. Weightlifting—middle.heavy weight 90

Treybal, Igor Czechoslovakia 1930. Shooting—clay pigeon

Trickey, Jack Australia 1935. Cycling

-road race

Trincavelli, Franco Italy 1935. Rowing -four-oars with cox

Trippa, Umberto Italy 1931. Wrestling —Greco-Roman, featherweight 62 kg.

Trotter, Charles Maitland Y. Kenya
1923. Shooting—small bore, prone

and three positions

Trousil, Josef Czechoslovakia 1935. Athletics—200 m.—4 x 400 m. relay Truex, Max Edwin U.S.A. 1935. Athletics—10,000 m.

**Tsai, Cheng.Fu** Republic of China 1929. Athletics—400 m. hurdles Tsakanikas, Georges Greece

Athletics—shot put **Tsalkalamanidze, Mirian** *U.S.S.R.* 1927. Wrestling—free style, flyweight 52 kg. iboulenko, Victor *U.S.S.R.* 1930. Tsiboulenko,

Athletics—j avelin **Revaz** Tsirekidze, 1934. U.S.S.R.Fencing—epee, individual and team **Tsukawaki, Shinsaku** Japan 1931. Gymnastics

Tsutani, Kanoko Japan 1938. Swimming — springboard diving — high diving, women

Tuller, Horst Germany 1931. Cycling

—road race
Tully, W. Australia. Swimming—high

diving Tumpek, Hungary 1929 Gyorgy

Swimming—200 m. butterfly **Tun Kwye** *Burma* 1932. Weightlifting —featherweight 60 kg. **Tun Maung** Burma 1931. Weightlifting

—lightweight 67½ kg.

Turner, Bruce Alexander New Zealand

1930. Hockey Turner, Douglas L.

U.S.A.

Rowing—four-oars with cox Turner, Frank Conway Great Britain and Northern Ireland 1922. Gymnastics

Turner, Ronald Frederick Great Britain and Northern Ireland 1929. Swimming-water polo

Turton, Edmund Trinidad Athletics—100 m.

Twissell, Charles Herbert Great Britain

and Northern Ireland 1932. Football

Tychkevitch, Tamara U.S.S.R. 1931.

Athletics—shot put, women

Tychler, David U.S.S.R. 1927. Fencing

-sabre, team\_

Tyler, Dorothy Jenny B. Great Britain and Northern Ireland 1920. Athletics

—high jump, women **Tynan, John Christopher** New Zealand
1925. Hockey **Tytler, Donald Milne** Canada 1924.

Tytler, Donald Min Yachting—dragon

#### U

Uchino, Masao Japan 1934. Football Ucko, Félix A. U.S.A. 1919. Hockey Ucko, Kurt U.S.A. 1921. Hockey Uddebom, Erik Sweden 1934. Athletics

Udham Singh India 1928. Hockey
Ueda, Yoshihide Japan 1926. Shooting
—free pistol—silhouette
Ullorish Gürnber Garmany 1928.

Ullerich, Günther Germany

Hockey
Ullman, Torsten Elis Sweden 1908.
Shooting—free pistol
Urányi, János Hungary 1924. Canoeing

—10,000 m. K-2 Uribe Henao, Pablo Colombia 1931.

Fencing—epee, team—foil, individual and team

Urra, Martin Philippines. Basketball Urra, Raul Chile 1930. Basketball

Usenik, Milena Yugoslavia

Athletics—shot put, women Ushio, Kyohei Japan 1934. Athletics —100 m.—200 m.—4 X 100 m. relay **Utö, Geza** *Hungary* 1929. Rowing. four-oars without cox

Vaca Valdez, Rafael Mexico 1934. Cycling-road race

Vacharabhan, Paibulya Thailand 1933. Athletics—100 m.—200 m.—4 x 100 m. relav

Vagyoczky, **Imre** Hungary 1932.

Canoeing—1,000 m. K-2 Vairolatto, Andre France 1934. Boxing

—lightweight 60 kg.

Valdez, Rubén Peru 1923. Shooting -free rifle

Valdman, Maigonis U.S.S.R. 1933. Basketball

Valkama, Jorma Rainer Finland 1928.

Athletics—long jump

Valle, Federico Puerto Rico. Shooting

—clay pigeon Van De Moere, Germain P. Belgium 1922. Canoeing—1,000 m. K-2 Van Den Bosch, François Belgium 1934.

Cycling—road race
Van Den Driessche, Aurele Belgium

1932. Athletics—marathon Vanderauwera, Marcel Belgium 1923.

Fencing—epee, team—foil, team—sabre, individual

**Vanderstappen, Jacques B.** *Belgium* 1930. Hockey

Van Dijk, Hilbert Australia 1918. Fencing—epee, team
Van Greunen, Okkert J. South Africa.

1933. Modern Pentathlon Van Huizen, Peter Malaya. Hockey

**Van Leer, Jean Marcel** Belgium 1919. Hockey

Van Meter, George E. U.S.A. 1932. Cycling—road race

Van-Phuoc-Le Viet-Nam 1929. Cycling -1,000 m. scratch

Van Thillo, Jacques Belgium 1942. Rowing—pair-oars with cox

**Van Tongerloo, Guillaume** *Belgium* 1933.

Cycling—4,000 m. pursuit

n Vuuren, Petrus Hendrik South
Africa 1931. Boxing — light.
heavyweight 81 kg. Vanzin, Angelo Italy 1932. Rowing

-four-oars with cox van Zyl, Hermanus J. P. South Africa 1929. Wrestling—free style, middle-

weight 79 kg.

Varasdi, Geza Hungary 1928. Athletics

Varasdi, Geza Hungary 1928. Athletics
—100 m.—4 x 100 m. relay
Varetto, Carlo Italy 1905. Shooting
—small bore, three positions
Vargachkine, Rostislav U.S.S.R. 1933.
Cycling—2,000 m. tandem
Vargset, Oddvar Norway 1925. Wrest-

ling—Greco-Roman, welterweight 73 kg.

Helge Allan A. Finland Vasenius, 1927. Swimming springboard diving--high diving

Vatasoiu, Emilia Rumania 1933. Gymnastics, women

Vaz, Anthony Kenya. Hockey

Vdovitchenko, Valentine U.S.S.R. 1928.

Fencing—epee, team
Vega, Armando U.S.A. 1935. Gym-

Velazquez, Alberto Uruguay. Cycling -4,000 m. pursuit—road race lupillai, Sinnadurai Singap

Vellupillai, Hockey

Ven, Antoon Belgium 1935. Rowing pair-oars with cox

Ven, Liévin Belgium 1934. Rowing pair-oars with cox

Vena, Cornel Rumania 1932. Modern Pentathlon

Ventus, Josef Czechoslovakia. Rowing -eights Verbine, Ernest U.S.S.R. 1934. Rowing

Verbrugghe, Henri Jean Belgium 1925. Canoeing—1,000 m. K-2

Vercauteren, Omer Belgium Wrestling—free style, bantamweight —Greco-Roman, bantamweight 57

Verchinine, Victor U.S.S.R. 1928. Cycling—road race

Verhalle, André Belgium 1924. Fencing
—foil, individual and team
Vermeulin, Michel France 1934.
Cycling—4,000 m. pursuit—road race

Cycling—4,000 m. pursuit—road race **Vernon, John Ballantyne** *Australia* 1929. Athletics—high jump

Veronnet, Régine France 1929. Fencing

–foil. women

Verougstraete, Norbert Belgium 1934.

Cycling—road race Veselinovic, Todor Yugoslavia 1930. Football

Vesselinov, Ivan Thodorov Bulgaria 1926. Weightlifting—middle-heavy-weight 90 kg.

Vesterby, Edvin Sweden 1927. Wrestling — Greco-Roman, bantamweight 57 kg.

**Veyron, Roger** *France* 1933. Basketball

Vias, Wilfred Malaya. Hockey Vickers, Stanley Frank Great Britain and Northern Ireland 1932. Athletics 20 km. road walk

Vidal, Robert France 1933. Cycling

—2,000 m. tandem Vidinic, Blagoje Y Yugoslavia 1934. Football

**Vigh, Erzsebet** *Hungary* 1935. Athletics –javelin, women

Vignon, Jean Jacques France 1934.
Rowing—eights

Vijiaratnam, **Arumugam** Singapore. Hockey Vilcoq, Jacques France 1942. Rowing

Villamor, Antonio Philippines. Basket-

Villegas, Jaime 1937. Colombia

Cycling—road race Vinci, Charles T., Jnr. *U.S.A.* 1933.

Weightlifting—bantamweight 56 kg. **Vita, Antonia** *Peru* 1921. Shooting -free pistol

Vlasenko, Vasili U.S.S.R. 1 Athletics—3,000 m. steeplechase Vlasic, Perica Yugoslavia 1

1932.

Rowing—single sculls
Voborilová, Jirina Czechoslovakia 1936. Athletics—discus—high jump, women **Voelcker, Herbert B., Jnr.** *U.S.A.* 1930. Shooting—free rifle Voell, Paul Germany 1935. Swimming

—100 m. free style Vogler, E. H. Jürgen Germany 1925.

Yachting—Finn
Vokner, Jirí Czechoslovakia
Canoeing—10,000 m. C-l 1931.

Von Bredow, Ingo Germany 1939. Yachting—12 sq. m. Von Bülow, Christian R. Denmark

1917. Yachting—dragon

Von Fersen, Klaus Germany 1931. Rowing—single sculls

Von Giese, Jocelyn Philippines 1935. Swimming — 100 m. backstroke, Swimming -

Von Groddeck, Karl-Heinrich Germany 1936. Rowing—pair-oars with cox Voradilok, Vanchak Thailand 1934. Athletics—100 m.—4 x 100 m. relay Vorobiev, Arkadii U.S.S.R. 1924.

Weightlifting — middle-heavyweight 90 kg.

Vouaux, Odile France 1934. Swimming -100 m. free style—4 x 100 m. relay, women

Borivoje Yugoslavia 1929. Wrestling—Greco-Roman, flyweight

Vykhristiouk, Ivan U.S.S.R.Wrestling—free style, heavyweight

**Vyroupaev, Konstantin** U.S.S.R. 1930. Wrestling — Greco-Roman, bantam-weight 57 kg.

#### W

Wada, Eiko Japan 1939. Swimming -400 m. free style-4 X 100 m.

waern, Dan John R. Sweden 1933. Athletics—1,500 m. Wåhlander, Torgny E. G. O. Sweden 1935. Athletics—long jump Waide, Arnold Sweden 1926. Athletics

-marathon **Wailes, Richard D.** *U.S.A.* 1936.

Rowing—eights
Wainwright, Pauline Great Britain and

Northern Ireland 1933. Athletics— 80 m. hurdles, women

Walasek, Tadeusz Poland 1936. Boxing —welterweight 67 kg.

Waldner, Walter Austria 1929.
Canoeing—1,000 m. C-2—10,000 m.

Walet, Eugene H., Jnr. *U.S.A.* 1901.

Yachting—dragon
Walet, Eugene H. III. U.S.A. 1935. Yachting—dragon
Walkden, Christopher C. Great Britain

and Northern Ireland 1938. Swimming—200 m. breaststroke

Walkowiak, Daniela Poland 1 Canoeing—500 m. K-1, women Walsh, John P. U.S.A. 1930. Basket-

Walsh, Roy Great Britain and Northern Ireland 1936. Swimming — high diving—springboard diving

Walters, Jerome Douglas U.S.A. 1930.
Athletics—1,500 m.

Wan, Shiu-Ming Hong Kong 1938. Swimming—100 m. free style—400 m. free style

**Yandaller, Ernst** Austria 1934. Wrestling—free style, welterweight— Wandaller, Ernst Greco-Roman, welterweight 73 kg. Wang, Yih-Jiun Republic of China. Basketball

Wängberg, Birgitta M. Sweden 1939. Swimming—400 m. free style—4 X 100 m. relay, women

Wanyoke, Kamau George Kenya 1924. Athletics—400 m.—4 x 400 m. relay Ward, James Bernard Bermuda 1918.

Yachting—dragon Wardrop, John Cardwell Great Britain and Northern Ireland 1932. Swimming—400 m. free style—4 x 200

m. relay Warren, Alwyn Isaac Australia 1931. Football

Watanabe, Yasukuni Japan Rowing--eights

Watson, Alan Richard Great Britain and Northern Ireland 1928. Rowing eights-

Wazny, Zenon Poland 1929. Athletics -pole vault

Weber, Horst Germany 1939. Swimming—200 m. butterfly

Webster, Alexander Grant South Africa 1933. Boxing—light-middleweight 71 kg.

**Wecke, Herman W.** *U.S.A.* 1927. Football

Wee, Tian Siak Singapore. Basketball Wegmann, Karl-Heinz Germany 1934.

Athletics—shot put

Weigel, Beverly Dawn E. New
Zealand 1940. Athletics—long jump, women

Weinacker, Adolf U.S.A.Athletics—50 km. road walk **Welchli, John R.** *U.S.A.* 1929. Rowing

-four-oars without cox

Wells, Jack Norman South Africa Gymnastics

Wells, Peter Great Britain and Northern Welsh, Charmian Isobel Great Britain and Northern Ireland 1937. Swimming — springboard diving — high

diving, women

Welsh, Ian William Great Britain and
Northern Ireland 1933. Rowing—

Wemhoner, Dieter Germany

Boxing—middleweight 75 kg.

Werner, Marianne Germany
Athletics—discus—shot put, women
Wershoven, Amelia U.S.A. 1930. Athletics—javelin, women

West, Lawrence Kingsley Canada 1935.

Rowing—eights Verner G. G. Sweden Wettersten, Verner G. G. Sweaen 1932. Canoeing—1,000 m. C-l— 1932. Canal 10,000 m. C-1 Offerstrom. Hans Rolf Sweden.

Wetterstrom, Canoeing—10,000 m. K-2
Wheadon, Richard Anthony

Britain and Northern Ireland 1933. Rowing—eights
Wheater, Joseph Great Britain and

Northern Ireland 1918. Shooting clay pigeon

Wheeler, Michael Keith V. Britain and Northern Ireland 1935. Athletics—400 m.—4 x 400 m. relay Wheeler, Theodore S. U.S.A. 1931.

Athletics—1,500 m.

White, Maurice Pakistan 1933. Boxing —featherweight 57 kg.

White, Willie B. U.S.A. 1939. Athletics

—long jump, women Whitehead, Keith Australia. Swimming

-water polo

Whiteside, Raymond Eric Austraua 1932. Hockey Whittall, Elizabeth Canada 1936. Swimming—100 m. butterfly—400 m. free style, women

Whitten, Glen Allen

Swimming—springboard diving Whitty, Alice Ann Canada Athletics—high jump, women Wied, Erich Germany 1923. 1934.

Gym-

Wied, Theodor Germany 1923. Gymnastics

Wiedermann, Herbert Austria Canoeing—1,000 m. K-2 Wieland, Karoly Hungary 1927.

1934. Canoeing—1,000 m. C-2 Wiesberger, Eugen Austria 1933.

Wrestling—Greco-Roman, heavyweight 87 kg. light.

Wigartz, Kurt Sweden 1933. Gymnastics

Wiggins, Albert M., Jr. U.S.A. 1935. Swimming—100 m. backstroke Wight, David H. U.S.A. 1934. Rowing

Wiik, Rolf Reinhold Finland 1929.

Fencing—epee, individual

Wikstroem, Leif Sweden. Yachting.

dragon **Wild, Leonard Edwin** Canada 1935. Basketball

Wilhelmsen, 1934. **John** Denmark four-oars with cox Rowing-

Wilkes, Rodney Trinidad 1925. Weight. lifting—featherweight 60 kg.

Wilkinson, Brian Harold Australia 1938. wimming—200 m. butterfly

Will, Heinrich Germany 1926. Athletics—javelin

Williams, Herbert P. U.S.A. 1908.

Yachting—star Williams, Kenneth Great Britain and Northern Ireland 1937. Swimming
—100 m. free style—4 x 200 m.

Williams, Lucinda 1937. U.S.A.Athletics—100 m., women

Williamson, Geoffrey Australia 1923. Rowing—four-oars without cox Willis, Erica May Australia

Athletics—long jump, women
Wilmshurst, Kenneth S. D. Great
Britain and Northern Ireland 1931. Athletics—long jump—hop, step and

Wilson, John Richard U.S.A. 1933. Wrestling-Greco-Roman, flyweight 52 kg.

**Wilson, Kenneth** *U.S.A.* 1938. Canoeing—10,000 m. K-2

Wilson, Robert Andrew Canada 1935. Rowing—eights ilson, Vernon

U.S.A.Athlétics—high jump

Wimmer, Franz Austria 1932. Cycling —4,000 m. pursuit—road race

Winkler, Alberto Italy 1932. Rowing

-four-oars with cox

Winram, Gary Australia 1936. Swimming—400 m. free style—1,500 m.

Winston, Douglas Frank Australia 1932. Athletics-–200 m

Winter, Elaine Mary South Africa 1932. Athletics—80 m. hurdles— 100 m., women

Winther, Australia Arthur Swimming—springboard diving Wirjodimedjo, Maridjo Indonesia 1935.

Athletics—high jump Witarsa Indonesia. Football Wittlesburger, Ray U.S.A 1925. U.S.A.Hockey

Wojciechowski, Andrzej Poland 1933. Boxing—light-heavyweight 81 kg. **Wojtaszek, Anna** *Poland* 1936. Anna Polar -javelin, women

Athletics-Wolf, Wallace Perry U.S.A. 1930.

Swimming—water polo
Wolfensohn, James David Australia 1933. Fencing—eppe, team Wolters, Alexander Nicolaas Singapore.

Swimming—water polo Wolters, Weibe Johan

Singapore.

Swimming—water polo
Wong, Kay Poh Singapore 1929.
Weightlifting—middleweight 75 kg.
Wong, Kim Poh Singapore. Basketbal Wongchaoom, Snay Thailand 1934. Athletics—100 m.—4 x 100 m. relay Wood, Kenneth Great Britain and Northern Ireland 1930. Athletics-

Wood, Mervyn Thomas Australia 1917.

Rowing—double sculls Woodlock, Margaret Joy Australia 1938. Athletics—shot put, women Woolsey, William Tripp U.S.A. 1934. Swimming—100 m. free style—400 m. free style—4 X 200 m. relay Worsell, Gerald Albert Great Britain and Northern Ireland 1930. Swimming with the reland 1930.

ming—water polo
Worth, George V. U.S.A. 1915.
Fencing—sabre, individual and team Wright, Maureen Faye Australia 1939.

Athletics—javelin, women

Wright, Michael George Singapore. Hockey

Wright, Verle Franklin, Jnr. U.S.A. Shooting—small bore, prone 1928. and three positions

Wrigley, Ian Hamilton Australia 1923. Shooting—free rifle

Shooting—free rifle
Wu, Chum-Tsai Republic of China
1929. Athletics—hop, step and jump
Wu, Tao.Yuan Republic of China
1934. Shooting—free rifle—small
bore, prone and three positions
Wu, Yet-An Republic of China.

Basketball

Wynne, James M. U.S.A. Rowing—four-oars with cox 1937. U.S.A.

#### Y

Yaegashi, Shigeo Japan 1933. Foot-

Yaghoubi, Mohamad-Mehdi Iran 1930. Wrestling—free style, bantamweight

Yagi, Seizaburo Japan 1937. Swimming—1,500 m. free style

Yahya, Najam Afghanistan. Hockey Yaichit Burma 1937. Boxing—featherweight 57 kg.

Yaishwe Burma 1939. Boxing—flyweight 51 kg.
Yamaguchi, Takahiro Japan 1936.

Weightlifting—featherweight 60 kg.

Yamanaka, Tsuyoshi Japan 1939.

Swimming—400 m. free style—1,500 m. free style—4 x 200 m. relay

Yaney, Kroum Ivanov Bulgaria 1929.

Football

Yang, Chuan-Kuang Republic of China 1933. Athletics — high jump — Athletics — high jump decathlon

Yanguas, Alfredo Colombia. Fencing epee, individual and team—sabre, individual

Yankoff, Alexandre France 1931.

Athletics—400 m. hurdles ap, James *Republic of* ap, James Basketball China.

Yaqub, Muhammad Pakistan 1926. Athletics—400 m. hurdles

Yatim, Ramlan Indonesia. Football Yee, Tit Kwan Singapore. Basketba Yeo, Eric Oon Tat Singapor Basketball Singapore. Swimming—water polo

Yeo, Gek Huat Singapore. Basketball Yilmaz, Yasar Turkey 1930. Wrestling -Greco-Roman, bantamweight 57

Ylönen, Vilho Ilmari Finland 1918. Shooting—small bore, prone and three positions—free rifle

Yonekura, Kenji Japan 1934. Boxing
—flyweight 51 kg.

Yordanov, Yordan Yossifov Bulgaria
1932. Football

Yorzyk, William A. U.S.A.1933.

Swimming—200 m. butterfly Yoshimura, Masahiro Japan Swimming—200 m. breaststroke

Yoshino, Toyoko Japan 1920. Athletics —discus, women Young, Cy C. U.S.A. 1928. Athletics

-iavelin

Yu In Ho Korea 1924. Weightlifting
—bantamweight 56 kg. Yung, Pi-Hock Republic of China.
Basketball

### $\mathbf{Z}$

Wojciech Poland 1930. Zablocki, -sabre, individual and team Fencing— **Záborszky, Sándor** *Hungary* 1935. Swimming—1,500 m. free style—4 x 200 m. relay

Zachara, Jan Czechoslovakia 1928. Boxing—featherweight 57 kg. **Zádor, Ervin** *Hungary* 1935. Swim-

ming—water polo **Zahan, Aurel** Rumania 1938. Swim-

ming—water polo **Zahur, Din** *Pakistan* 1933. Wrestling —free style, bantamweight 57 kg. **Zaitchev, Gueorgui D.** *Bulgaria* 1933

Wrestling—free style, lightweight 67

Zakharov, Leonid *U.S.S.R.* Rowing—four-oars without cox Zakir, Husain Pakistan. Hockey

Victor Argentine 1935 Zalazar, Boxing—middleweight 75 kg. Zammit,

**ammit, Joseph John** *Australia*. Wrestling—Greco-Roman, heavyweight over 87 kg.

Zandi, Abbas Iran 1931. Wrestling -free style, middleweight 79 kg.

**Zanine, Valentine** U.S.S.R.1937. Rowing—four-oars with cox

**Zapata, Guillermo** *Colombia* 1928. Athletics—110 m. hurdles—4 x 400 m. relay

Zára, Zdenek Czechoslovakia. Rowing eights—

Zariny, Hossein Iran 1932. Weight. lifting—featherweight 60 kg.

**Zasseda, Igor** *U.S.S.R.* 1932. ming—200 m. breaststroke Swim-

Zátopek, Emil Czechoslovakia 1922. Athletics—marathon

Zátopková, Dana Czechoslovakia 1922. Athletics—javelin, women

Zavitz, James Robertson Canada 1922.

Shooting—free pistol—silhouette **Zehaye Bahta** *Ethiopia*. Cycling—road

1927. Zeitler, Johann Germany Football

**Zengin, Ibrahim** *Turkey* 1931. Wrestling—free style, welterweight 73 kg. Zennaro, Elena Italy 1942. Swimming

—200 m. breaststroke, women

Zenz, Therese Germany 1932. Canoeing—500 m. K-1, women

Zerhusen, Albert F. U.S.A. 1931.
Football

Ziegler, Günther Engelhart Germany 1933. Cycling—1,000 m. scratch—

2,000 m. tandem **Zielinski, Marian** *Poland* 1929

Weightlifting—featherweight 60 kg.

Zierold, Hans Germany 1938. Swimming—400 m. free style—4 X 200 m. relay

Zimny, Kazimierz Poland 1935.

Athletics—5,000 m.

Zoete, André France 1931. Wrestling
—free style flyweight Greece

— free style, flyweight—Greco. Roman, flyweight 52 kg. oubkov, Victor U.S.S.R. 1937. Basketball

Zoubkov,

Zub, Ryszard Poland. Fencing-sabre, team

Zucchi, Giovanni Italy 1931. Rowing -four-oars without cox

Marijan Yugoslavia 1934. Zuzej, Swimming—water polo

Zybina, Galina U.S.S.R. 1931. Athletics—shot put, women

#### DONATIONS OF GIFTS AND SERVICES

Generous donations of gifts and services were made to the Organizing Committee. Government Departments, both Commonwealth of Australia and State of Victoria, semi-Governmental bodies and the Melbourne City Council, freely made their services and equipment available.

The Australian Defence Services, Boy Scouts, Girl Guides, St. John Ambulance, as well as the Australian Broadcasting Commission, Australian Federation of Commercial Broadcasters, doctors, dentists, chiropodists and members of other professions, volunteered their services which were availed of readily. There were hundreds of other individuals whose services were freely given in all sections of the organization for the Games. It would not be possible in this volume to make individual acknowledgments to all those who so generously gave help or made gifts.

### The following is a list of the larger donors:

Frank Agostino and Co. Pty. Ltd. Allen and Hanbury's (A/asia) Ltd.

Ansett Travel Service Pty. Ltd.

Wm. Arnott Pty. Ltd.

Australian Mercantile Land and Finance Co. Ltd.

Australia and New Zealand Bank Ltd. Australian National Airways Pty. Ltd.

Avery, W. and T. (Aust.) Pty. Ltd.

Bancroft and Cov. Bank of Adelaide.

Bank of New South Wales.

Bank of New Zealand.

British Drug Houses (Aust.) Pty. Ltd.

Brockhoff's Biscuits Pty. Ltd.

T. Brown Ltd. (Brownbuilt Steel Equipment Company).

Burroughs Wellcome and Co. (Aust.) Ltd.

R. F. Burton.

Business Equipment Pty. Ltd.

Caltex Oil (Aust.) Ptv. Ltd.

Carlton and United Breweries Ltd.

Champions Ltd. (Adelaide).

A. A. Chiode and Son.

Chrysler Aust. Ltd.

Chubb's Australian Co. Ltd.

Clifford Love and Co. Ltd.

Coates and Co. Ltd.

Coca-Cola Bottlers (Melb.) Pty. Ltd.

Commercial Bank of Australia Ltd.

Commercial Banking Co. of Sydney Ltd.

Commonwealth Industrial Gases

(C.I.G. (Victoria) Pty. Ltd.)

Commonwealth Oil Refineries Ltd.

Commonwealth Trading Bank of Australia.

Comptoir National D'escompte de Paris.

Dalgety and Co. Ltd.

Drug Houses of Australia Ltd.

Ellams Duplicator Co. (Melb.) Pty. Ltd.

Emptor Pty. Ltd.

E.M.I. (Australia) Pty. Ltd.

English Scottish and Australian Bank Ltd.

Fawns and McAllan Pty. Ltd.

Federal Viticultural Council of Aus. Inc.

Fire Fighting Equipment Pty. Ltd.

Fisher Swan Pty. Ltd.

Ford Motor Co. of Australia.

Freighters Ltd.

Gas and Fuel Corporation of Victoria.

General Motors-Holdens Ltd.

Glaxo Laboratories (Aust.) Pty. Ltd.

Global Olympic Photo Association.

T. B. Guest and Co. Pty. Ltd.

A. G. Healing Ltd.

Hoover Sales and Service.

Horlicks Pty. Ltd.

Imperial Chemical Industries of Australia

and New Zealand Ltd.

India, Government of (Trade Commissioner).

Industrial Service Engineers Pty. Ltd.

International Harvester Co. of Aust. Pty. Ltd.

Johnson and Johnson Pty. Ltd.

Keep Bros. and Wood Pty. Ltd.

Kelvinator Australia Ltd.

Kiwi Polish Co. Ptv. Ltd.

Kodak (A/sia) Pty. Ltd.

K.L.M. Royal Dutch Airlines.

Kraft Foods Ltd.

Liberty Motors (Aust.) Pty. Ltd.

Lindberg Foster and Co. Pty. Ltd.

Lindeman Ltd.

Matthew Lang and Co.

#### XVI OLYMPIAD

May and Baker (Aust.) Pty. Ltd.

Melbourne Harbour Trust.

Melbourne Sports Depot.

National Bank of Australasia Ltd. Nestle's Food Specialties (Aust.) Ltd.

Nicholas Pty. Ltd.

Nordhandel (Copenhagen).

Norris, office of Harry A.

Nuffield (Aust.) Pty. Ltd.

Olivetti Typewriter Co.

Olympic Consolidated Industries Ltd.

Olympic Tyre and Rubber Co. Ltd.

Omega—Louis Brandt and Frere S. A. (Switzerland).

Penfolds Wines Pty. Ltd.

Phoenix Biscuit Co. Pty. Ltd.

Philips Electrical Industries Pty. Ltd.

Preston Motors Pty. Ltd.

Printing and Allied Trades Employers

Association of Victoria.

Pye Pty. Ltd.

Quantas Empire Airways Ltd.

Reckitt and Colman (Aust.) Ltd.

Regent Motors Pty. Ltd.

Repco Ltd.

Rootes (Aust.) Ltd.

Rover Aust. Pty. Ltd.

Royal Automobile Club of Victoria.

Royal Melbourne Technical College. Rural Bank of New South Wales.

Rural and Industries Bank of Western Australia.

Sands and McDougall Pty. Ltd.

Sanitarium Health Foods.

Schaffer and Co.

W. A. Sheaffer Pen Co. (Aust.) Pty. Ltd.

Shell Co. of Australia Ltd.

Smith and Nephew (Aust.) Pty. Ltd.

Spencer Motors Pty. Ltd.

Standard Motor Co. (Aust.) Pty. Ltd.

State Savings Bank of Victoria.

Swallow and Ariell Ltd.

The Tea Bureau.

Robert Timms Pty. Ltd.

Tongala Milk Products.

Toppa Ice Cream Pty. Ltd.

Trans-Australia Airlines.

Union Steam Ship Co. of N.Z. Ltd.

University of Melbourne.

Vacuum Oil Co. Pty. Ltd.


Vincent Chemical Co. Pty. Ltd.

A. Wander Ltd.

Watson Victor Ltd.

Wilson Hot Water Pty. Ltd.

Younghusband Ltd.



Copyright, © 2003, Amateur Athletic Foundation of Los Angeles

# Notes on the digitized version of the Official Report of the Organizing Committee for the Games of the XVI Olympiad Melbourne 1956

The digital version of the Official Report of the Games of the XVI Olympiad was created with the intention of producing the closest possible replica of the original printed document. These technical notes describe the differences between the digital and printed documents and the technical details of the digital document.

### The original document

The original paper version of the 1956 Official Report has dimensions of 8.3 x 11.1" (21cm x 28.2cm).

The volume's spine is dark green. The text "XVI OLYMPIAD MELBOURNE 1956" appears in gold on the spine.

The book has 763 pages.

The fonts used in the digital version book for text, photograph captions and chapter headings are Times and such system fonts as best approximate the original fonts.

Special features of the digital version:

- The spine is not included in the digital version.
- Blank pages have been retained in the digital version to maintain correct pagination.
- The digital version includes a bookmark list that functions as a hyper linked table of contents. Selecting a topic heading will take you to the corresponding section in the document.

### Profile of the digital version:

File name: OR1956.pdf File size: 33,545KB

Format: Portable Document Format (PDF) 1.4 (Adobe Acrobat 5.0)

Source document: The Official Report of the Organizing Committee for the Games of the

XVI Olympiad Melbourne1956

Printed by W. M. Houston, Government Printer, Melbourne, Australia

Creation Platform: Windows XP Creation Date: December 2003

Conversion Software: Adobe Acrobat, FineReader, VistaScan, FahrenEX

Image Resolution: 96 dpi for color and grayscale images

Digital Fonts: Times-Roman

Conversion Service: Exgenis Technologies, Goa, India

www.digitization.info