Third Election Round Survey

Press Release (for release 1 pm January 2 2012)
Prediction of Results in the Third Election Round
Egypt's People's Assembly Elections
31 December 2011
Al-Ahram Centre for Political and Strategic Studies (ACPSS)
Danish-Egyptian Dialogue Institute (DEDI)



Content





3

Key Findings

Results: Prediction of the Second Election Round

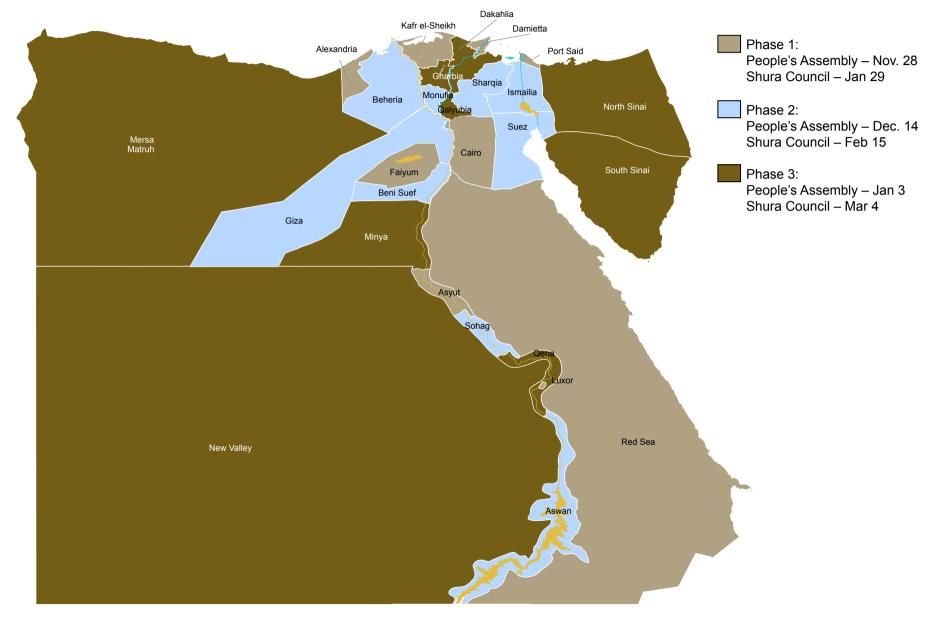
About the Survey

- The results of the survey can be published from January 2, 2012 at 1 PM Egyptian time (or 12 am GMT)
- The survey contains 1000 responses from randomly selected Egyptian nationals, aged 18 years and above in governorates, where voting will take place on January 3: Menia, Qalubiya, Gharbia, Dakhlia, North Sinai, South Sinai, El Wadi El Gadid, Matruh, Qena
- The survey was conducted by Al-Ahram Centre for Political and Strategic Studies (ACPSS) from December 17 to December 27 via face-to-face interviews.
- Results can only be published using the quote "survey by Al-Ahram Centre for Political and Strategic Studies".
- This survey is supported by a group of international organizations led by the Danish-Egyptian Dialogue Institute (DEDI).

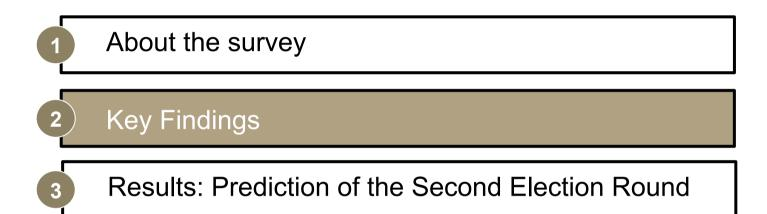
Parliamentary Elections: Third Election Round Survey Three surveys that follows the three planned Election Rounds in Egypt

	Governorates in Election Round	Election Round Start Date
First Election Round	 Cairo, Alexandria, Luxor, Port Said, Al Fayoum, Kafr El Sheikh, Asyuit, Damietta, Red Sea (not included in survey) 	 28th November
Second Election Round	 Giza, Beni Suef, Menoufia, Ismailia, Suez, Behera, Sohag, Aswan, Sharkia. 	 14th December
Third Election Round	 Menia, Qalubiya, Gharbia, Dakhlia, North Sinai, South Sinai, El Wadi El Gadid, Matruh, Qena 	• 3 rd January

People's Assembly and Shura Council Election in Egypt The Geographical Distribution of the Three Election Rounds in Egypt



Content



Summary of Key Findings

December 17-27 2011, Governorates of Third Election Round in Egypt

- The Nour Party continues the strong showing from election round 1 and 2. The Nour Party is expected to get support from around 19% of the decided voters, which is a big increase from previous polls done in the same governorates.
- The support for the Freedom and Justice Party has steadily increased its support with more than 50% of the vote significantly up from previous polls.
- AI Wafd is expected to be strongest liberal party ahead of the Egyptian Bloc in election round 3 continuing its increase in support from election round 1 and 2.
- 2 out 10 voters are still undecided the lowest proportion of undecided voters in any of the polls.

Content

About the survey
 Key Findings
 Results: Prediction of the Second Election Round

Election to the People's Assembly Decided Voters

Decided and undecided voters (% of voters that will particpate)	August	September	October	December 28
Decided voters	43%	62%	49%	78%
Undecided	57%	38%	51%	22%

Election to the People's Assembly

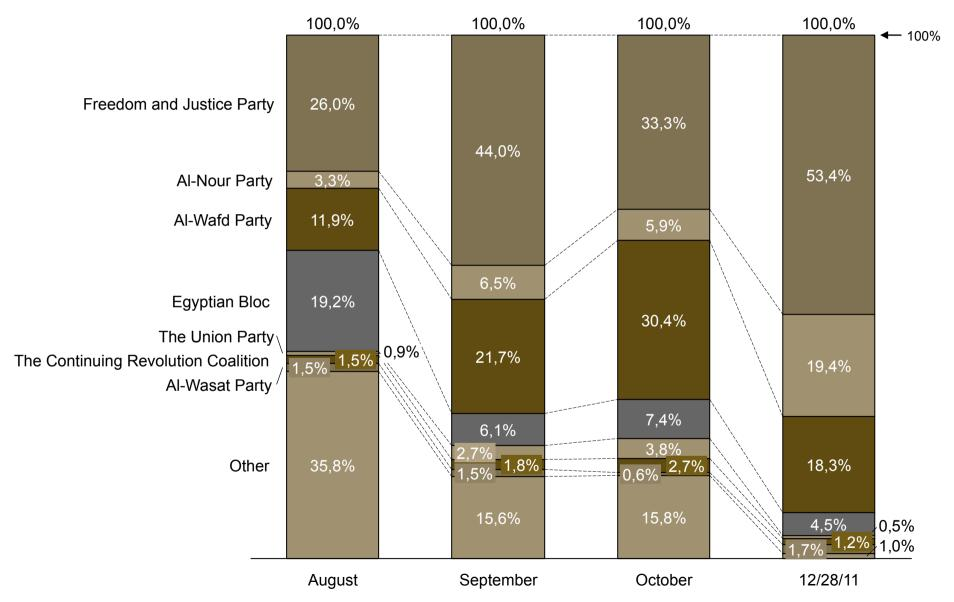
Issues on the Voters' Agenda in August to December (% of Population)

Issues (% of all Egyptian above 18 years of age)	August	September	October	December 28
Security / Stability	27%	40%	36%	41%
Inflation	27%	23%	19%	18%
Unemployment	18%	21%	26%	22%
Corruption	4%	3%	5%	3%
Poverty and income reduction	4%	3%	4%	6%
Continue Removing Former Regime Figures	4%	1%	0%	1%
Establishing Democracy	1%	1%	1%	2%
Social justice	1%	0%	0%	2%
Other	15%	8%	9%	5%

Election to the People's Assembly: Party Support (% of Decided Voters in Election Round 3 Governorates)

August September October **December 28** Party Freedom and Justice Party 44% 26% 33% 53% **Al-Nour Party** 3% 7% 6% 19% Al-Wafd Party 12% 22% 30% 18% **Egyptian Bloc** 6% 7% 4% 19% The Union Party 1% 3% 4% 1% The Continuing Revolution Coalition 1% 2% 3% 1% Al-Wasat Party 2% 1% 1% 2% Other 1% 36% 16% 16%

Election to the People's Assembly: Party Support (% of Decided Voters in Election Round 3 Governorates)



Election to the People's Assembly: Party Support

Comparison of Election Round 1 (official results) and Round 2 (prediction)

Party/Election Round	Election Round 1 (unofficial Results)*	Election Round 2 (unofficial Results)*	Election Round 3 (Prediction)
Freedom and Justice Party	39,2%	37,1%	53,4%
Al-Nour Party	25,5%	30,2%	19,4%
Al-Wafd Party	9,8%	12,1%	18,3%
Egyptian Bloc	12,7%	7,8%	4,5%
The Union Party	0,0%	0,9%	0,5%
The Continuing Revolution Coalition	3,9%	0,9%	1,2%
Al-Wasat Party	3,9%	2,6%	1,7%
Other	5,00%	8,40%	1,00%

*Based on seats won on the party lists by the parties