United States Patent [19]

Pioch

[54] CHOP SAW

- [75] Inventor: **Peter-Paul Pioch**, Idstein, Fed. Rep. of Germany
- [73] Assignee: Black & Decker Inc., Newark, Del.
- [**] Term: 14 Years
- [21] Appl. No.: 534,727
- [22] Filed: Sep. 22, 1983

[30] Foreign Application Priority Data

May 6, 1983	[DE]	Fed. Rep. of Germany		URA
		530/83		
Jun. 25, 1983	[DE]	Fed. Rep. of Germany	••••	URA

- [58] Field of Search D8/61, 64, 66; 30/388, 30/390, 391, 377, 124 C; 83/124 C

[56] References Cited

U.S. PATENT DOCUMENTS

D. 259,235	5/1981	Dibun et al	D8/66
		Glass et al	
3,057,240	10/1962	Wilt	83/490
3,262,472	7/1966	McCarty et al.	30/390
3,540,338	11/1970	McEwan	83/490
3,626,783	12/1971	Jägers	83/490

[11] Patent Number: Des. 282,346

[45] Date of Patent: ****** Jan. 28, 1986

4,450,627 5/1984 Morimoto 30/391

OTHER PUBLICATIONS

DeWalt Stationary Power Tools Cat., 1982–1983, front and rear cover and p. 6, Power Miter Saw. Black and Decker Ind/Construction Division Cat., 4/1982, p. 37, Chop Saw.

Primary Examiner—Wallace R. Burke Assistant Examiner—Suzanne N. Gitlin Attorney, Agent, or Firm—Ronald B. Sherer; Edward D. Murphy; Charles E. Yocum

[57] **CLAIM**

The ornamental design for a chop saw, as shown and described.

DESCRIPTION

FIG. 1 is a front and right side perspective view of a chop saw showing my new design, the saw being shown in the raised position;

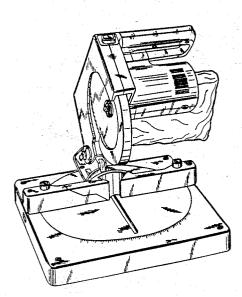
FIG. 2 is a front and left side perspective view thereof; FIG. 3 is a front and left side perspective view, the saw being shown in the lowered position;

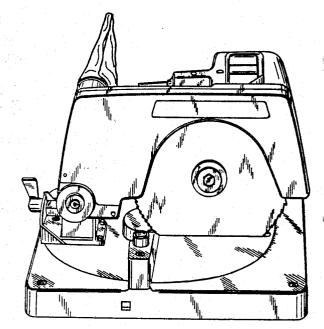
FIG. 4 is a right side perspective view of FIG. 3;

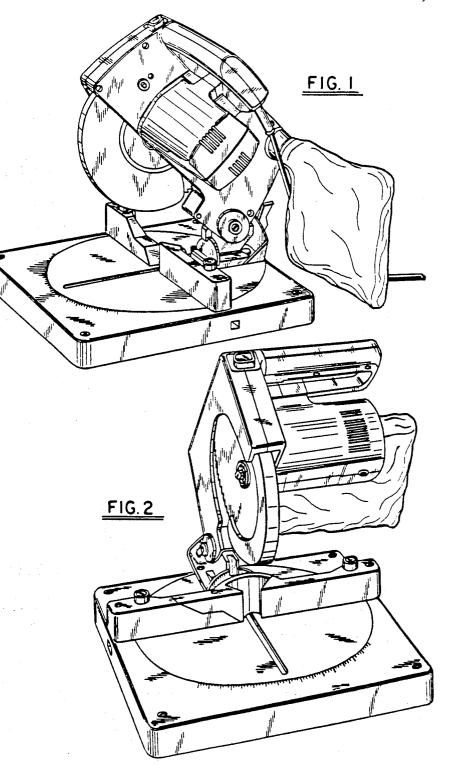
FIG. 5 is a left side perspective view of FIG. 3;

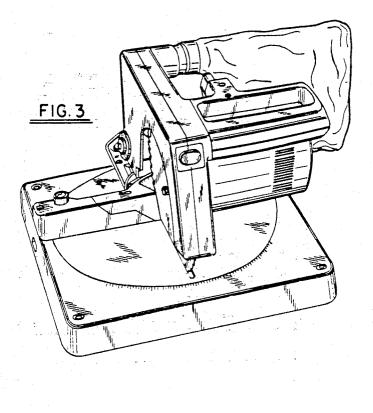
FIG. 6 is a rear perspective view of FIG. 3.

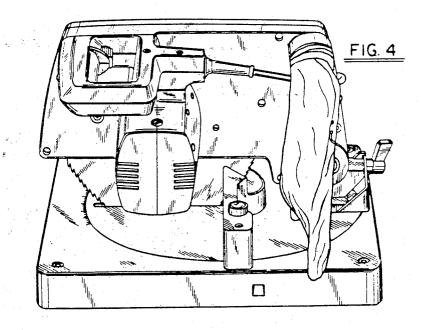
The undisclosed bottom surface of the base portion of the chop saw is substantially plain and unornamented.

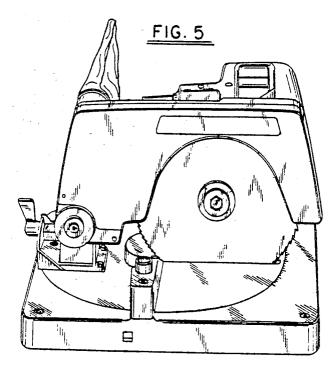


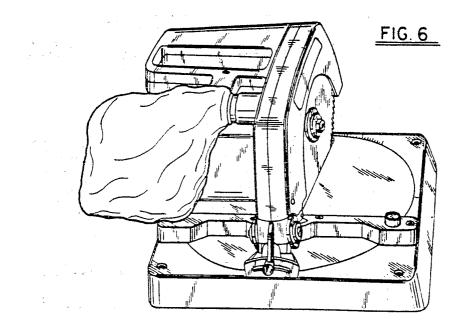












\$. 1

7

Ŷ