

US00D769616S

(12) United States Design Patent (10) Patent No.: Keene (45) Date of Pate

eatent No.: US D769,616 S

(45) Date of Patent: ****** Oct. 25, 2016

(54) BASKETBALL PURSE

- (71) Applicant: Sara J. Keene, Woodlands, TX (US)
- (72) Inventor: Sara J. Keene, Woodlands, TX (US)
- (**) Term: 15 Years
- (21) Appl. No.: 29/533,770
- (22) Filed: Jul. 22, 2015

(56) **References Cited**

U.S. PATENT DOCUMENTS

| D229,793 | S | * | 1/1974 | Tibbs D3/238 |
|----------|--------------|---|---------|------------------|
| D235,693 | S | * | 7/1975 | Tibbs D3/238 |
| D318,567 | \mathbf{S} | * | 7/1991 | Smith D21/713 |
| D335,956 | \mathbf{S} | * | 6/1993 | Lucas D3/238 |
| D339,915 | \mathbf{S} | * | 10/1993 | Lucas D21/713 |
| D346,273 | S | * | 4/1994 | Lucas D3/234 |
| D362,960 | S | * | 10/1995 | Stein D3/226 |
| D394,348 | \mathbf{S} | * | 5/1998 | Aliff D3/234 |
| D566,386 | S | * | 4/2008 | Linsenman D3/238 |
| D571,101 | S | * | 6/2008 | Linsenman D3/238 |

| D629,605 | \mathbf{S} | * | 12/2010 | Traiger | D3/234 |
|----------|--------------|---|---------|---------|--------|
| D646,053 | S | * | 10/2011 | Traiger | D3/234 |
| | | | | Shyr | |
| D677,885 | S | * | 3/2013 | Shyr | D3/234 |
| D691,799 | S | * | 10/2013 | Rall | D3/234 |
| D747.873 | S | * | 1/2016 | Peng | D3/234 |

* cited by examiner

Primary Examiner — Holly Baynham

(74) Attorney, Agent, or Firm — Law Office of Jeff Williams; J. Oliver Williams

(57) **CLAIM**

The ornamental design for a basketball purse, as shown.

DESCRIPTION

FIG. **1** is a perspective view of a basketball purse according to the present application.

FIG. 2 is a right view of the basketball purse of FIG. 1.

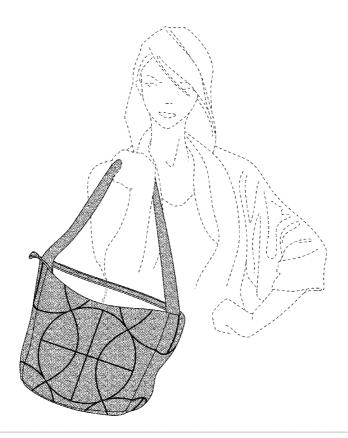
FIG. 3 is a left view of the basketball purse of FIG. 1.

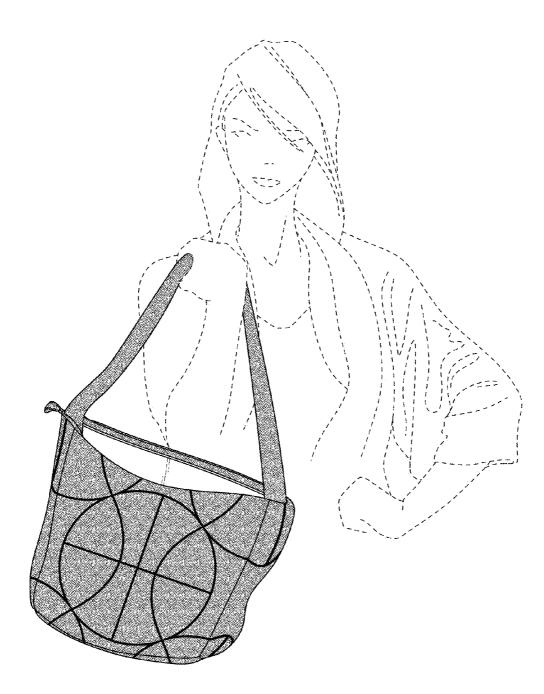
FIG. 4 is a front view of the basketball purse of FIG. 1.

FIG. 5 is a back view of the basketball purse of FIG. 1.

FIG. 6 is a top view of the basketball purse of FIG. 1; and, FIG. 7 is a bottom view of the basketball purse of FIG. 1. The broken lines are included for the purpose of illustrating environmental structure and form no part of the claimed design.

1 Claim, 5 Drawing Sheets







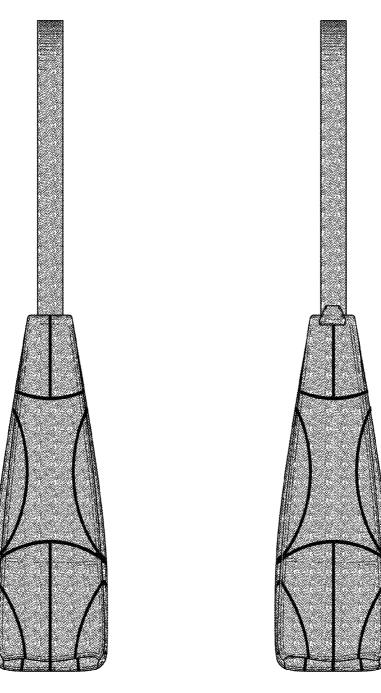


FIG. 2

FIG. 3

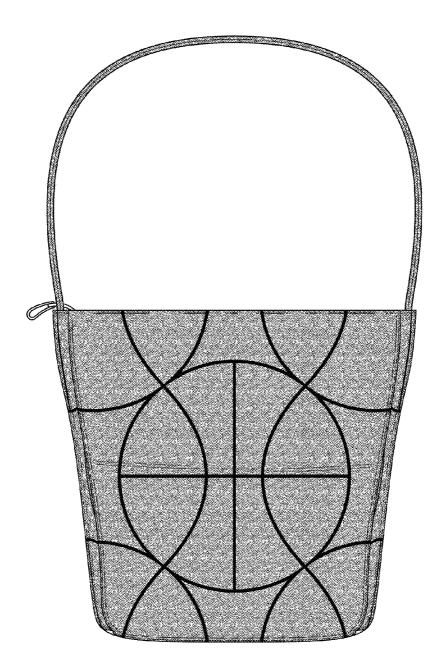


FIG. 4

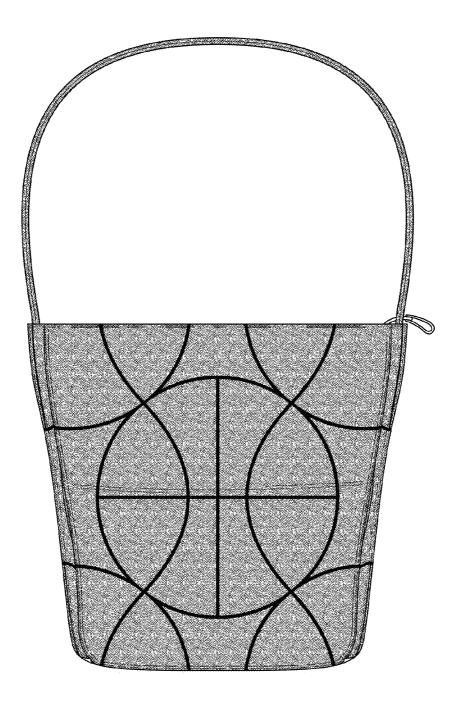
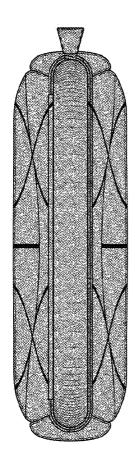


FIG. 5





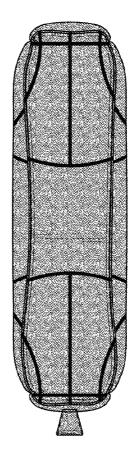


FIG. 7