

(12) United States Design Patent (10) Patent No.:

Golden et al.

US D542.195 S

(45) Date of Patent: May 8, 2007

(54) VEHICLE LOWER REAR BUMPER

(75) Inventors: Edward Golden, Pinckney, MI (US); Darrell Behmer, Novi, MI (US); Melvin Betancourt, Shelby Township, MI (US); Solomon Song, Farmington Hills, MI (US); Shawn Wehrly, Royal

Oak, MI (US)

Assignee: Ford Global Technologies, LLC,

Dearborn, MI (US)

Term: 14 Years

(21) Appl. No.: 29/241,538

(22) Filed: Oct. 27, 2005

(51) LOC (8) Cl. 12-16

(52) U.S. Cl. D12/169 (58) Field of Classification Search D12/90–92,

D12/86, 169, 196; 296/180.1, 180.2; 293/102, 293/113, 115, 117, 120

See application file for complete search history.

(56)References Cited

U.S. PATENT DOCUMENTS

D497,579 S	* 10/2004	Metros et al	D12/169
D503,135 S	* 3/2005	Metros et al	D12/169
D508.880 S	* 8/2005	Minami	D12/169

OTHER PUBLICATIONS

Car and Driver.com, Auto Show: 2004 North American International Auto Show, Jan. 2004, http://www.caranddriver.com/article.asp?intAsvPageCurrent=9§ion_id= 31&article_id=7671.

Automotive News, Lincoln: Division searches for styling product mix, p. 39, Jan. 5, 2004.

LA Car.com, Turning Up the Heat: Lincoln Aviator, Jan. 10, http://lacar.com/modules.php?name=News&file= print&sid=185.

AIC Autosite Online, Cool Concept: Lincoln Aviator Concept, Apr. 19, 2004 http://www.aicautosite.com/Previews/ concept-lincoln-aviator.asp.

Automobile Magazine, 50 Sneak Peaks—Lincoln Aviator, p. 65, May 2004.

Automotive News Online, Future Products—FORD: Going global: Ford borrows platforms from Europe, Japan, Aug. 2, http://www.autonews.com/article.cms?articleid= 49216.

Popular Mechanics Online, Spy Reports-Detroit, Asia And Europe, Feb. 2005 http://www.popularmechanics.com/automotive/spy_reports/1372741.html.

Trailer Life, Downsizing Lincoln, vol. 65, Issue 2, ISSN: 00410780, p. 18, Feb. 1, 2005.

The Detroit News, 2007 Lincoln Aviator, p. 3, Feb. 9, 2005. AutoWeek.com, 2007 Lincoln Aviator, Feb. 16, 2005 http:// forums.autoweek.com/thread.jspa?forumID=31&threadID= 12757&messageID=250387.

(Continued)

Primary Examiner—Melody N. Brown (74) Attorney, Agent, or Firm—Fredrick Owens

CLAIM

The ornamental design for a vehicle lower rear bumper, as shown and described.

DESCRIPTION

FIG. 1 is a front perspective view of a vehicle lower rear bumper attached to a vehicle, no part of the vehicle is claimed;

FIG. 2 is a perspective view of the vehicle lower rear bumper; the broken lines are for illustrative purposes only and form no part of the claimed design;


FIG. 3 is a top plan view of the vehicle lower rear bumper; FIG. 4 is a left side elevation view of the vehicle lower rear bumper;

FIG. 5 is a right side view is a mirror of the left side view of the vehicle lower rear bumper;

FIG. 6 is bottom plan view of the vehicle lower rear bumper;

FIG. 7 is the rear view of the vehicle lower rear bumper. The broken lines are for illustrative purposes only and form no part of the claimed design.

1 Claim, 7 Drawing Sheets



OTHER PUBLICATIONS

 $\label{lem:composition} The Car Connection.com, \ Future\ Cars:\ Ford/PAG/Mazda, \ May\ 16,\ 2005\ http://www.thecarconnection.com/Shoppers/Future_Cars/Ford.S283.A8367.html.$

Automobile Magazine, 2006 SUV Sneak Preview, Publication Date: Unknown http://www.automobilemag.com/2006_sneak_preview/0503_sp_suv/index.html.

* cited by examiner


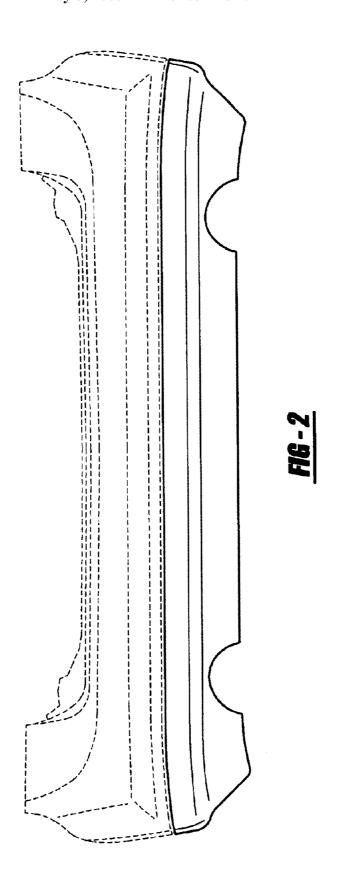
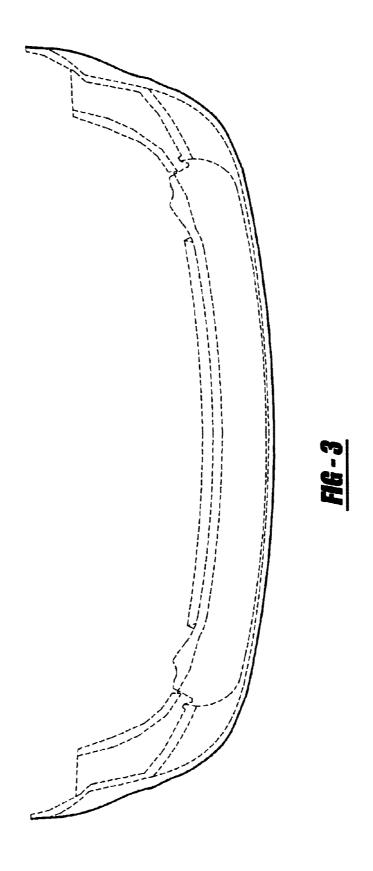


FIG - 1





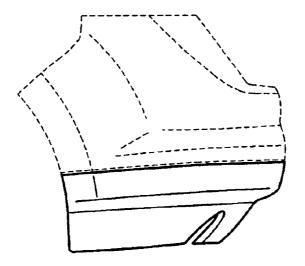


FIG - 4

US D542,195 S




FIG - 5

