

# (12) United States Design Patent (10) Patent No.:

Flowers et al.

US D773,613 S

(45) **Date of Patent:** 

Dec. 6, 2016

(54)	BASIN	MIXER
------	-------	-------

(71) Applicant: Grohe AG, Hemer (DE)

(72) Inventors: Paul Flowers, London (GB); Jochen

Allard, Menden (DE)

(73) Assignee: Grohe AG, Hemer (DE)

Term: 15 Years

Appl. No.: 29/538,917

(22) Filed: Sep. 9, 2015

#### (30)Foreign Application Priority Data

Mar. 10, 2015 (EM) ...... 002649509-0003

(51) LOC (10) Cl. ...... 23-01

U.S. Cl. USPC ...... **D23/238** 

(58) Field of Classification Search

USPC ...... D23/238-240, 249-250, 252, 255, 257; D8/300, 305, 307-308 CPC ...... E03C 1/04; E03C 1/0401; E03C 1/0402; E03C 1/0404; F16K 31/602; F16K 31/605; F16K 31/607

See application file for complete search history.

#### (56)References Cited

## U.S. PATENT DOCUMENTS

D551,323	S	*	9/2007	Krumpe	D23/238
				Romero	
D636,464	$\mathbf{S}$	*	4/2011	Yu	D23/238
D761.940	S	*	7/2016	Flowers	D23/252

\* cited by examiner

Primary Examiner — Robert Delehanty

(74) Attorney, Agent, or Firm - Muncy, Geissler, Olds & Lowe, P.C.

**CLAIM** 

The ornamental design for a basin mixer, as shown and described.

## DESCRIPTION

FIG. 1 is a front perspective view of a basin mixer according to the present invention.

FIG. 2 is a left side view of the basin mixer of FIG. 1.

FIG. 3 is a right side view of the basin mixer of FIG. 1.

FIG. 4 is a top view of the basin mixer of FIG. 1.


FIG. 5 is a bottom view of the basin mixer of FIG. 1.

FIG. 6 is a front view of the basin mixer of FIG. 1; and,

FIG. 7 is a rear view of the basin mixer of FIG. 1.

The dashed lines illustrate environment that does not form a part of the present invention, and no claim is made to the material illustrated with dashed lines.

## 1 Claim, 7 Drawing Sheets






FIG.1




FIG.2




FIG.3

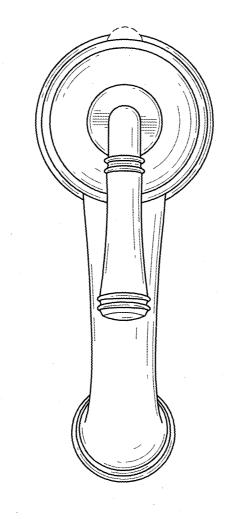


FIG.4

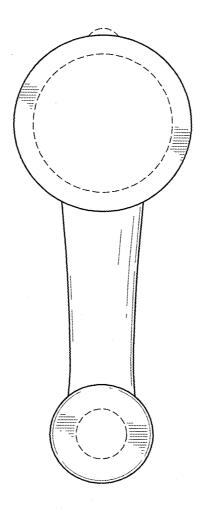


FIG.5

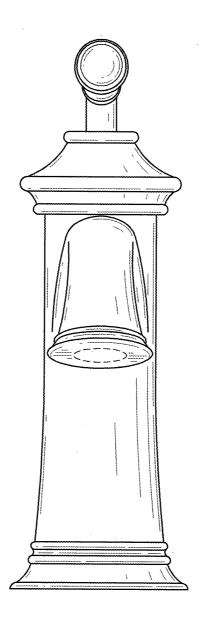


FIG.6

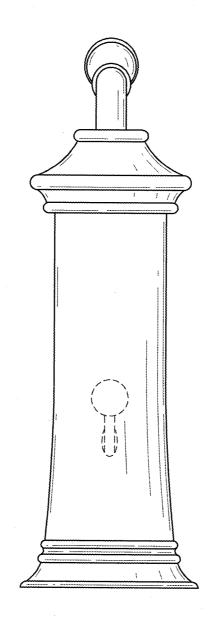


FIG.7