



US00D581742S

(12) **United States Design Patent**  
**Krus et al.**

(10) **Patent No.:** **US D581,742 S**

(45) **Date of Patent:** **\*\* Dec. 2, 2008**

(54) **SHAKER**

D446,692 S \* 8/2001 Bodum ..... D7/679  
6,443,377 B1 \* 9/2002 Cheng ..... 241/169.1  
D484,371 S \* 12/2003 Tang et al. .... D7/679

(75) Inventors: **Matthew Krus**, Seattle, WA (US);  
**Jonah S. Griffith**, Seattle, WA (US)

\* cited by examiner

(73) Assignee: **Chef'n Corporation**, Seattle, WA (US)

*Primary Examiner*—Terry A Wallace

(\*\*) Term: **14 Years**

(74) *Attorney, Agent, or Firm*—Seed IP Law Group PLLC

(21) Appl. No.: **29/296,080**

(57) **CLAIM**

(22) Filed: **Oct. 12, 2007**

The ornamental design for shaker, as shown and described.

(51) **LOC (8) Cl.** ..... **07-06**

**DESCRIPTION**

(52) **U.S. Cl.** ..... **D7/591**; D7/679

FIG. 1 is an isometric view of shaker showing our new design.

(58) **Field of Classification Search** ..... D7/679,

FIG. 2 is a right side elevation view thereof.

D7/590–598, 372–374, 383, 384; D9/549,  
D9/559, 532; 222/480–482, 142.1–142.9;  
241/168, 169, 169.1, 273.1–273.4, 258, 259,  
241/259.1

FIG. 3 is a top plan view thereof.

FIG. 4 is a bottom plan view thereof.

See application file for complete search history.

FIG. 5 is a front elevation view thereof.

FIG. 6 is a left side elevation view thereof; and,

FIG. 7 is a rear elevation view thereof.

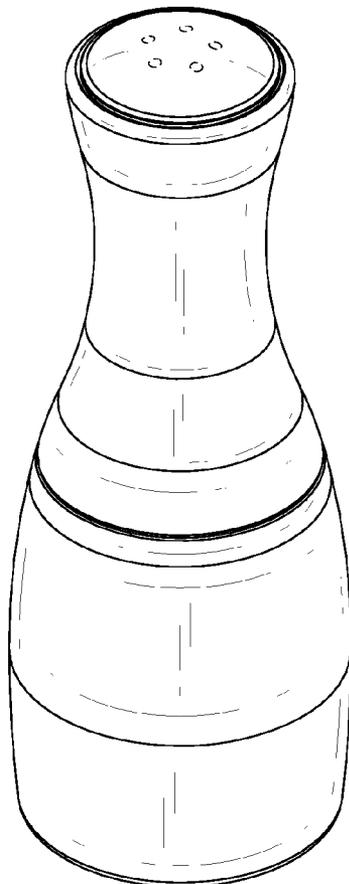
(56) **References Cited**

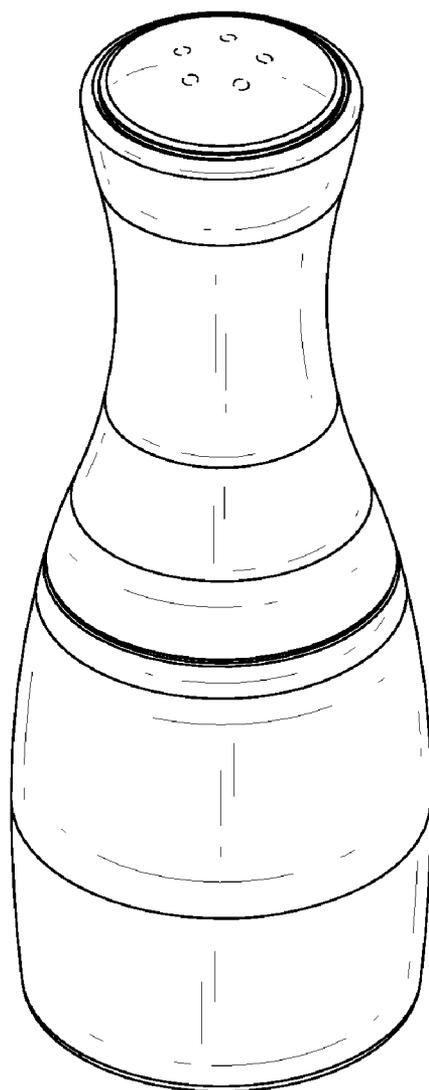
The broken lines in the figures are for illustrative purposes only and form no part of the claimed design.

**U.S. PATENT DOCUMENTS**

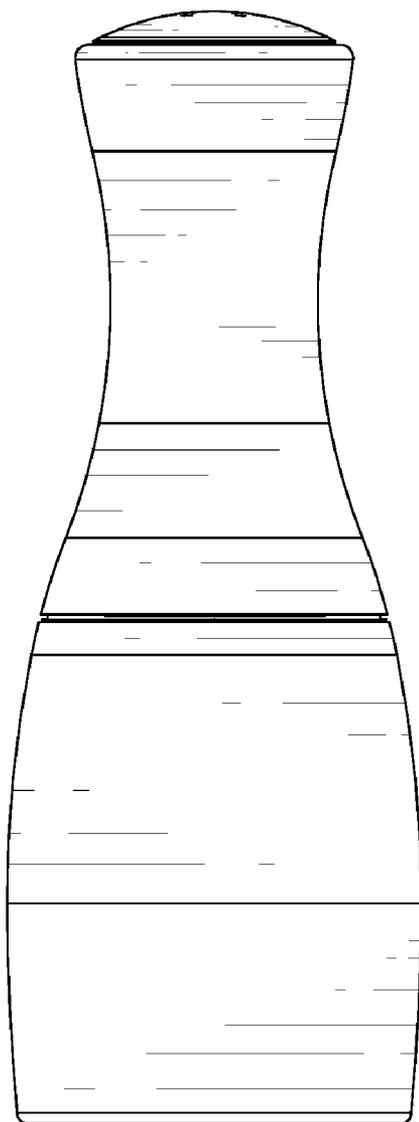
D229,918 S \* 1/1974 Schlessel ..... D7/597  
D269,580 S \* 7/1983 Bounds ..... D7/679  
D340,168 S \* 10/1993 Goldsmith ..... D7/679

**1 Claim, 6 Drawing Sheets**

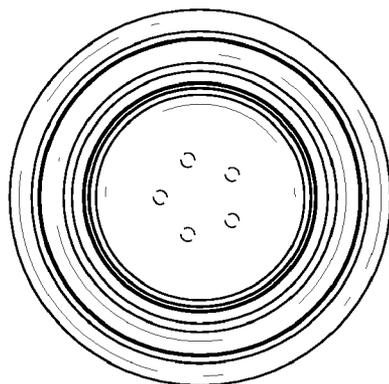




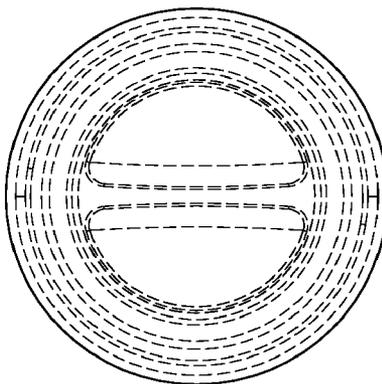
*FIG. 1*



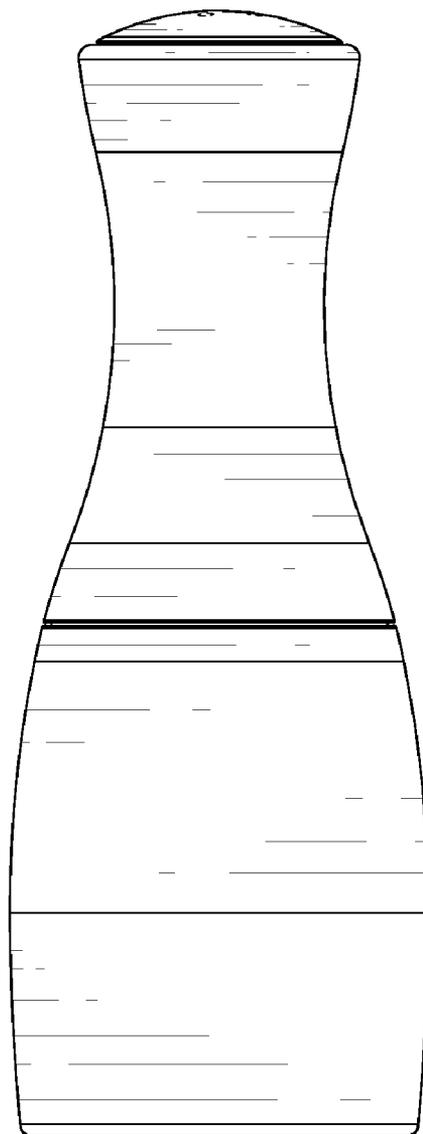
*FIG. 2*



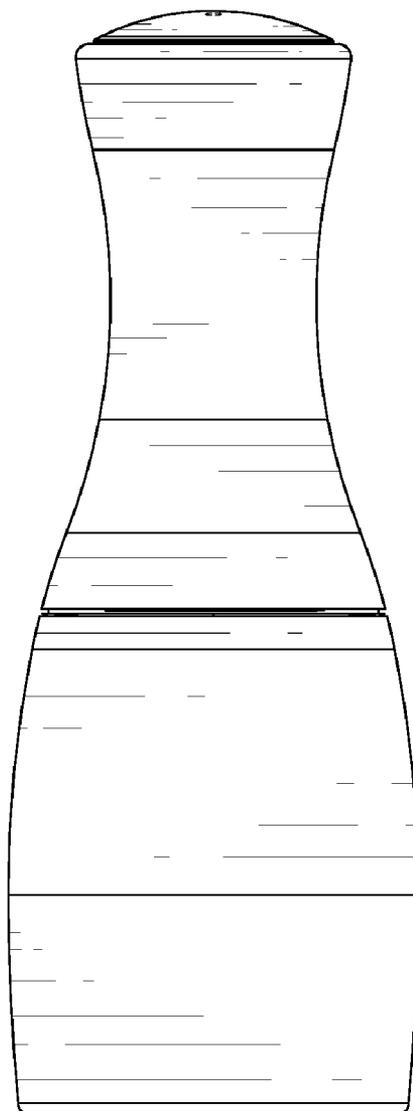
*FIG. 3*



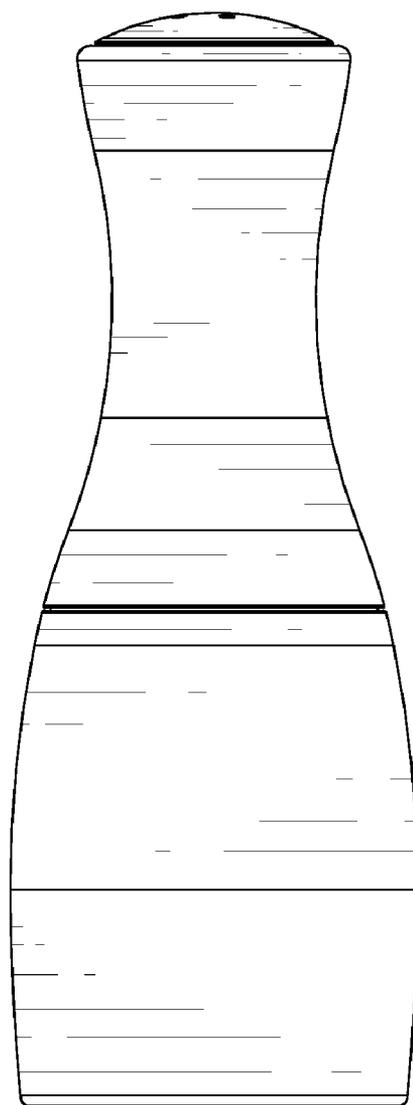
*FIG. 4*



*FIG. 5*



*FIG. 6*



*FIG. 7*