

(12) United States Design Patent (10) Patent No.:

Schoenherr et al.

US D758,532 S

(45) **Date of Patent:** Jun. 7, 2016

(54) **OVERHEAD SHOWER**

(71) Applicant: Hansgrohe SE, S	Schiltach (DE)
---------------------------------	----------------

(72) Inventors: **Tom Schoenherr**, Stuttgart (DE); Matthias Oesterle, Winterbach (DE)

Assignee: Hansgrohe SE, Schiltach (DE)

Term: 15 Years

(21) Appl. No.: 29/529,298

(22) Filed: Jun. 5, 2015

(30)	Foreign Application Priority Data		
De	ec. 10, 2014	(EM) 002594671-0	003
(51)	LOC (10)	Cl 23	3-01
(52)	U.S. Cl.		
	USPC	D23/	213
(58)	Field of Cl	ssification Search	

(56)

References Cited U.S. PATENT DOCUMENTS

See application file for complete search history.

USPC D23/213, 223, 226, 229, 230; 239/282,

CPC B05B 1/00; B05B 1/18; E03C 1/06

D694,358	S	11/2013	Schoenherr et al.
8,667,623	B2 *	3/2014	Paget B05B 15/067
			239/289
8,851,398	B2 *	10/2014	Li B05B 1/1609
			239/222.11

FOREIGN PATENT DOCUMENTS

EM	001844911-0010	4/2011
EM	001844911-0022	4/2011
EM	002594671-0001	12/2014
EM	002594671-0002	12/2014
EM	002594671-0003	12/2014
EM	002594671-0004	12/2014
EM	002594671-0005	12/2014
EM	002594671-0006	12/2014
WO	DM/085 450	1/2015

^{*} cited by examiner

Primary Examiner — Robin V Webster

(74) Attorney, Agent, or Firm — Lora J. Graentzdoerffer

CLAIM

The ornamental design for an overhead shower, as shown and described.

DESCRIPTION

FIG. 1 is a perspective view of an overhead shower showing our design;

FIG. 2 is a front elevation view;

FIG. 3 is a rear elevation view:

FIG. 4 is a left side elevation view;

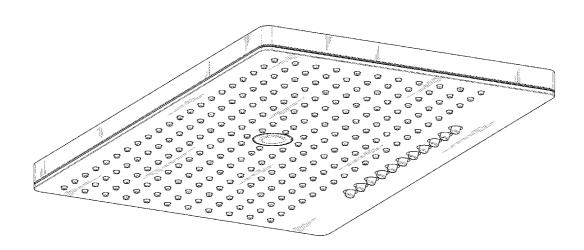
FIG. 5 is a right side elevation view;

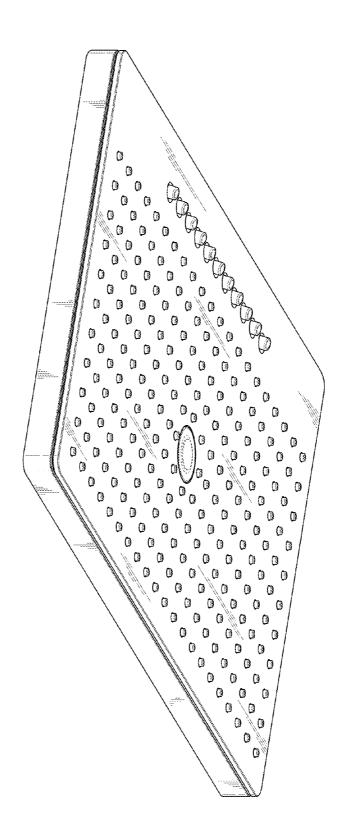
FIG. 6 is a top plan view; and,

FIG. 7 is a bottom plan view.

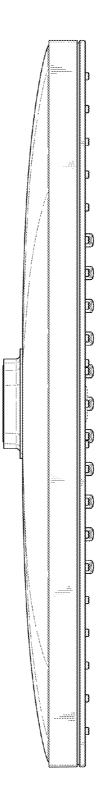
The broken-line disclosure in the views represents portions of the overhead shower in which the claimed design is embodied, but which form no part of the claimed design.

1 Claim, 7 Drawing Sheets





Jun. 7, 2016



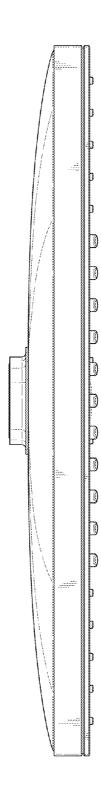
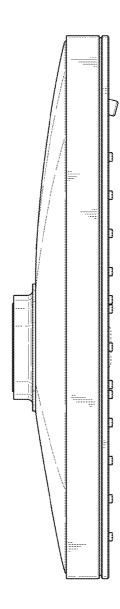


FIG. 3

US D758,532 S



Jun. 7, 2016

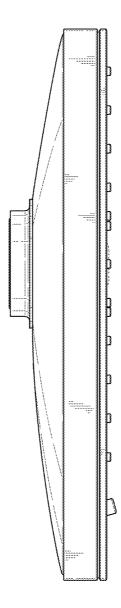


FIG. 5

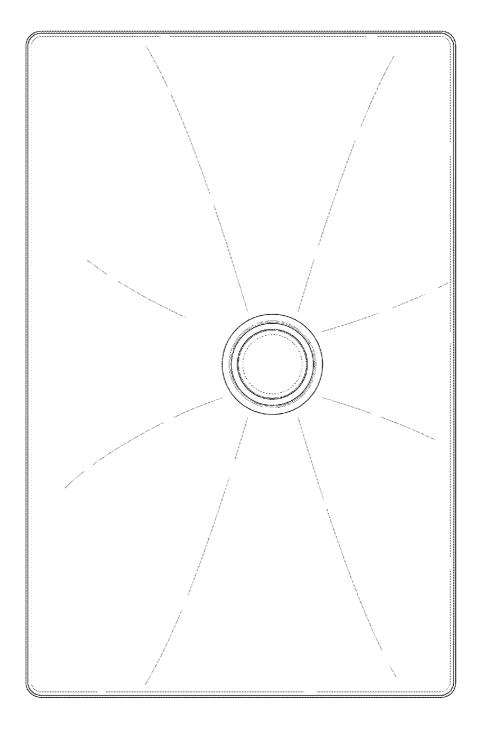


FIG. 6

Jun. 7, 2016

