

(12) United States Design Patent (10) Patent No.:

Fetherston et al.

US D688,162 S

(45) **Date of Patent:**

** Aug. 20, 2013

(54) VEHICLE, TOY, AND/OR REPLICAS **THEREOF**

(75) Inventors: Mark Fetherston, Stuttgart (DE);

Robert Lesnik, Stuttgart (DE); Gorden

Wagener, Stuttgart (DE)

Assignee: Daimler AG, Stuttgart (DE)

Term: 14 Years

Appl. No.: 29/423,325

(22) Filed: May 31, 2012

(30)Foreign Application Priority Data

Fe	b. 29, 2012 (EM) 002000281-0001	
(51)	LOC (9) Cl 12-08	
(52)	U.S. Cl.	
	USPC D12/92	
(58)	Field of Classification Search	
	USPC D12/86, 90–92; D21/424, 433, 434;	
	296/181.1, 181.5	
	See application file for complete search history.	

(56)**References Cited**

U.S. PATENT DOCUMENTS

D596,078 S * 7/2009 D596,079 S * 7/2009 D635,059 S * 3/2011 D635,893 S * 4/2011	Rhoades et al. D12/92 Pfeiffer et al. D12/92 Pfeiffer et al. D12/92 Futschik et al. D12/92 Baur et al. D12/92 Fetherston et al. D12/91
--	--

^{*} cited by examiner

Primary Examiner — Melody Brown

(74) Attorney, Agent, or Firm — Crowell & Moring LLP

CLAIM

The ornamental design for a vehicle, toy, and/or replicas thereof, as shown and described.

DESCRIPTION

This application contains subject matter related to the following co-pending U.S. design patent applications:

Application Ser. No. 29/423,326, filed herewith and entitled "Front Portion of a Vehicle, Toy, and/or Replicas Thereof"; Application Ser. No. 29/423,327, filed herewith and entitled "Rear Portion of a Vehicle, Toy, and/or Replicas Thereof"; Application Ser. No. 29/423,328, filed herewith and entitled "Radiator Grill for a Vehicle";

Application Ser. No. 29/423,329, filed herewith and entitled "Vehicle, Toy, and/or Replicas Thereof";

Application Ser. No. 29/423,330, filed herewith and entitled "Front Portion of a Vehicle, Toy, and/or Replicas Thereof";

Application Ser. No. 29/423,331, filed herewith and entitled "Rear Portion of a Vehicle, Toy, and/or Replicas Thereof".

FIG. 1 is a left, front perspective view of a vehicle, toy, and/or replicas thereof according to our design, the right, front perspective view being mirror symmetrical;

FIG. 2 is a left, rear perspective view thereof, the right, rear perspective view being mirror symmetrical;

FIG. 3 is a left side view thereof;

FIG. 4 is a right side view thereof;


FIG. 5 is a front view thereof;

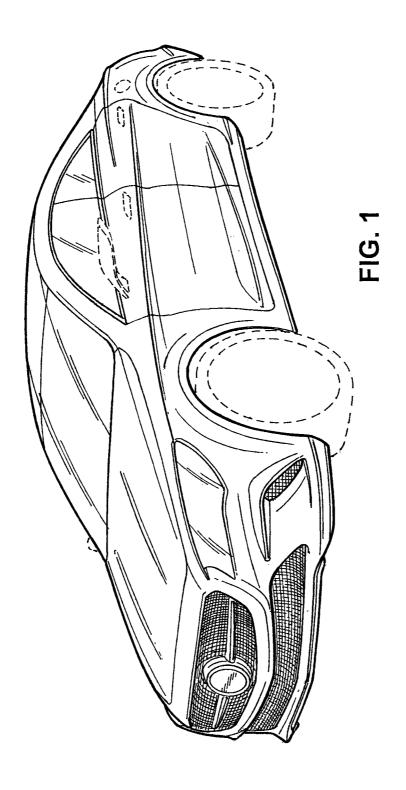
FIG. 6 is a rear view thereof; and,

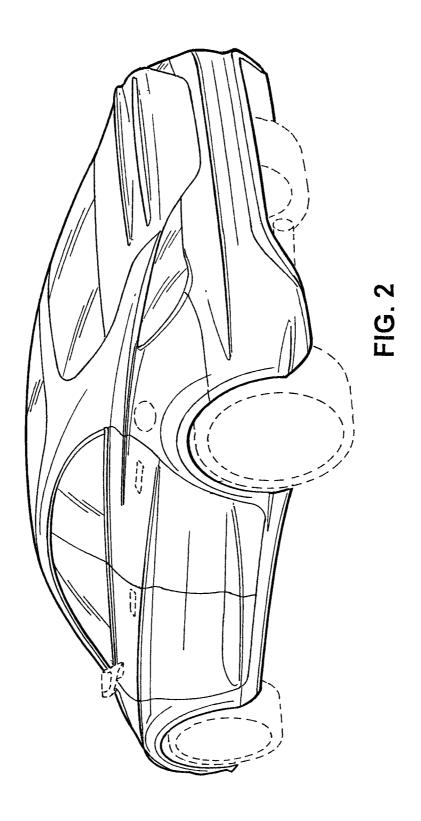
FIG. 7 is a top view thereof.

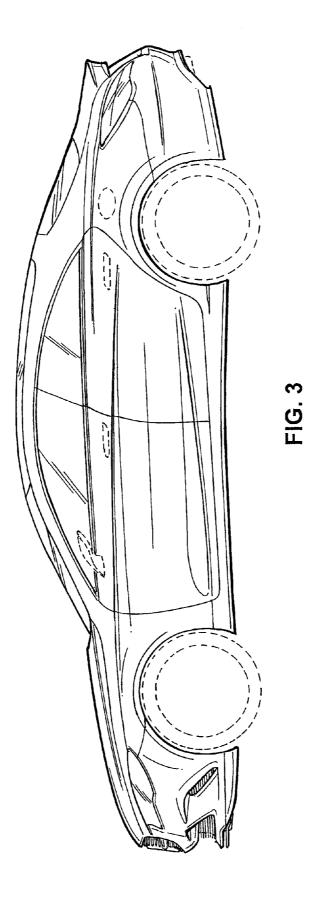
The broken lines are for illustrative purposes only and form no part of the claimed design.

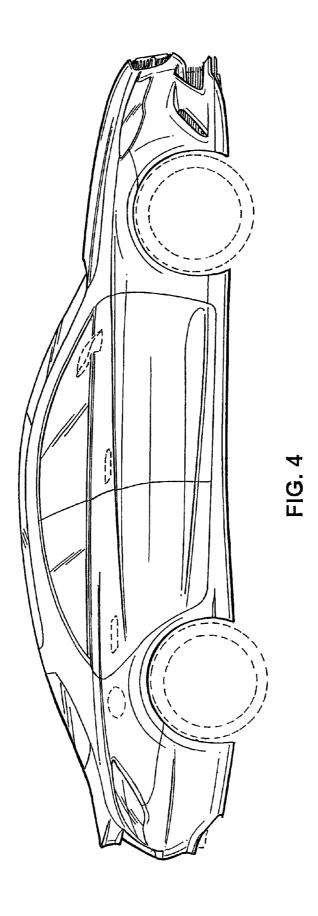
1 Claim, 6 Drawing Sheets

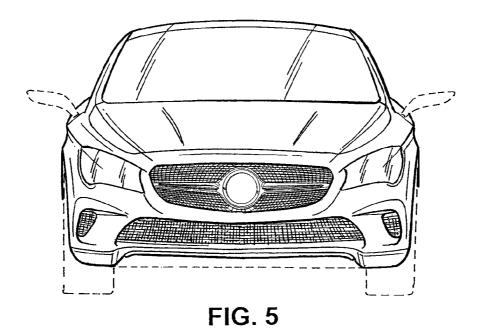















FIG. 6

