# OTTO BOSCATS FOOTBALL

Most Points Scored				
	t Poin	ts Score	a	
Game				
1.	89	vs. Witten	5	1916
2.	80	vs. Rio Gra		1937
	80	vs. Baldwi		1919
4.	78	vs. Frankli		1933
5.	68	vs. Transyl		1933
6.	67		n Michigan	1953
7.	66	vs. Cincinr		1928
8.	65	vs. Buckha		1906
9. 10.	62	vs. Camp S vs. Cincinr		1918
10.	60	vs. Cincini	Idli	1968
Seaso	n			
1.	521	2018	13	games (40.1 ppg)
2.	508	2017	13	games (39.1 ppg)
3.	427	2011	14	games (30.5 ppg)
4.	412	2012	13	games (31.7 ppg)
5.	376	1968	10	games (37.6 ppg)
6.	368	2016	14	games (26.3 ppg)
7.	366	2007	12	games (30.5 ppg)
8.	358	2015	13	games (27.5 ppg)
9.	357	2010	13	games (27.5ppg)
10.	356	2013	13	games (27.4 ppg)
Most	t Poin	ts Per G	ame	
Seaso	n			
	PPG	Year	Pts.	Games
1.	40.1	2018	521	13
2.	39.1	2017	508	13
3.	37.6	1968	376	10
4.	33.9	1929	305	9
5.	31.7	2012	412	13
6.	31.2	2000	343	11
7.	30.7	1933	277	9
8.	30.5	2011	427	14
9.	30.5	2007	366	12
10.				
	28.4	1928	256	9
Dein				9
		1928 red - Co		g
Game	ts Sco	red - Co	mbined	
<b>Game</b> 1.	<b>ts Sco</b> 110 (L,	red - Co	<b>mbined</b> vs. Texas State	2016
<b>Game</b> 1. 2.	110 (L, 108 (W	<b>red - Co</b> 54-56) (, 58-50)	<b>mbined</b> vs. Texas State vs. UMass	2016 2017
<b>Game</b> 1. 2.	110 (L, 108 (W 108 (W	<b>red - Co</b> 54-56) (, 58-50) (, 60-48)	ws. Texas State vs. UMass vs. Cinncinati	2016 2017 1968
<b>Game</b> 1. 2.	110 (L, 108 (W 108 (W 108 (W 100 (W	<b>red - Co</b> 54-56) (, 58-50) (, 60-48) (, 58-42)	ws. Texas State vs. UMass vs. Cinncinati vs. UMass	2016 2017 1968 2018
Game 1. 2. 4.	110 (L, 108 (W 108 (W 108 (W 100 (W 100 (L,	<b>54-56)</b> (58-50) (58-60) (58-48) (58-42) (45-55)	ws. Texas State vs. UMass vs. Cinncinati vs. UMass vs. East Carolina	2016 2017 1968 2018 1996
Game 1. 2. 4. 6.	110 (L, 108 (W 108 (W 100 (W 100 (L, 93 (L, 2	<b>red - Co</b> 54-56) (58-50) (60-48) (58-42) 45-55) (1-72)	ws. Texas State vs. UMass vs. Cinncinati vs. UMass vs. East Carolina vs. Bowling Gree	2016 2017 1968 2018 a 1996 en 2002
Game 1. 2. 4. 6. 7.	110 (L, 108 (W 108 (W 100 (W 100 (L, 93 (L, 2 92 (W,	<b>red - Co</b> 54-56) (, 58-50) (, 60-48) (, 58-42) 45-55) (1-72) 89-3)	ws. Texas State vs. UMass vs. Cinncinati vs. UMass vs. East Carolina vs. Bowling Gree vs. Wittenberg	2016 2017 1968 2018 a 1996 an 2002 1916
Game 1. 2. 4. 6.	110 (L, 108 (W 108 (W 100 (W 100 (L, 93 (L, 2	<b>red - Co</b> 54-56) , 58-50) , 60-48) , 58-42) 45-55) (1-72) 89-3) (2-49)	ws. Texas State vs. UMass vs. Cinncinati vs. UMass vs. East Carolina vs. Bowling Gree	2016 2017 1968 2018 a 1996 en 2002

10.

\*Tangerine Bowl

Few	est	<b>Points</b>	Allowed	

90 (W, 48-42)

Seaso	Season (9-or-more games)				
1.	7	1929	9 games (0.8 ppg)		
2.	26	1897	9 games (2.9 ppg)		
3.	28	1933	9 games (3.1 ppg)		
4.	29	1932	9 games (3.2 ppg)		
5.	32	1940	9 games (3.6 ppg)		
	32	1930	9 games (3.6 ppg)		
7.	33	1915	9 games (3.7 ppg)		
8.	34	1960	10 games (3.4 ppg)		
9.	43	1901	9 games (4.8 ppg)		
10.	52	1937	9 games (5.8 ppg)		

vs. EMU

**Margin of Victory** Game

Game	
1.	86 (89-3) vs. Wittenberg
2.	80 (80-0) vs. Rio Grande
	80 (80-0) vs. Baldwin-Wallace
4.	78 (78-0) vs. Franklin
5.	68 (68-0) vs. Transylvania
6.	65 (65-0) vs. Buckhannon
7.	62 (62-0) vs. Camp Sherman
8.	61 (61-0) vs. Morris Harvey
9.	60 (66-6) vs. Cincinnati
	60 (60-0) vs. Lancaster

#### **Most Points in a Loss** Gai

iame			
1.	54(54-56)	vs. Texas State	2016
2.	45 (45-55)	vs. East Carolina	1996
3.	42 (42-49)	vs. Richmond*	1968
4.	41 (41-48)	vs. Toledo	2001
5.	40 (40-43)	vs. Toledo	2007
б.	37 (37-38)	at Buffalo	2011
	37 (37-48)	vs. Akron	2007
8.	34 (3437)	at Akron	2017
9.	33 (33-37)	vs. Kent State	2003
10.	32 (32-39)	vs. Western Michigan	2003
	32 (32-42)	vs. UCF	2002

#### \*Tangerine Bowl

Total Offense Yards Gained - Game			
1.	664	vs. UMass	
2.	662	vs. Eastern Michigan	
3.	646	vs. Buffalo	
4.	630	vs. Texas State	
5.	612	vs. Eastern Michigan	
6.	597	vs. Bowling Green	
	597	vs. Tennessee Tech	
8.	584	vs. New Mexico State	
9.	577	vs. Western Michigan	
10.	575	vs. VMI	

#### Yards Gained - Season

www.ohiobobcats.com

1.	6,241	2011
2.	6,068	2018
3.	5,782	2012
4.	5,630	2017
5.	5,493	2016
6.	5,378	2015
7.	4,932	2013
8.	4,599	2000
9.	4,443	2014
10.	4,374	2007

Average Yards per Game - Season			
466.8	2018		
445.8	2011		
444.8	2012		
433.1	2017		
418.1	2000		
415.7	1968		
413.7	2015		
392.3	2016		
379.4	2013		
370.2	2014		
	<b>466.8</b> 445.8 444.8 433.1 418.1 415.7 413.7 392.3 379.4		



	Rush	ina			
		Gained - G	amo		
	1.	612	vs. Eastern Michigan		1997
	2.	447	vs. Western Michigan		1953
	3.	444	vs. Central Michigan		2000
	4.	437	vs. Buffalo	:	2018
	5.	429	vs. Tennessee Tech		2000
	6.	418	vs. Eastern Michigan		2002
	7.	414	vs. Ball State		2005
	8.	413	vs. Idaho		1976
	9.	411	vs. Ball State		2018
	10.	410	vs. East Carolina		1996
	Yards	Gained - S	eason		
1	1.	3,553			
	2.	3,443			
	<b>3.</b> 4.	<b>3,358</b> 3,321			
	4. 5.	3,289			
	5. 6.	3,171			
	7.	3,054			
	8.	2,883			
	9.	2,878	2002		
	10.	2,643	2012		
	Avera	ne Yards n	er Game - Season		
	1.	323.0	2000		
	2.	301.9	1997		
	3.	277.6	1998		
	4.	274.1	1996		
	5.	262.1	1999		
	6.	258.3	2018		
	7.	256.6	1960		
	8. 9.	253.5 246.3	1968		
	9. 10.	240.5 244.5	1953 2017		
	Avera	ge raros p 6.03	er Carry - Season 2018		
	2.	5.70	2018		
	3.	5.50	2000		
	4.	5.12	1997		
	5.	4.89	1953		
	6.	4.80	1996		
	7.	4.74	1960		
	8.	4.66	2001		
	9.	4.64	1954		
	10.	4.62	2011		
	Duck	4.62	1999		
		ing Att	empts		
	Game	85	vs. Eastern Michigan		1997
	2.	79	vs. Bowling Green		1978
	2.	79	vs. Youngstown State		1958
	4.	76	vs. Western Michigan		1975
		76	vs. Western Michigan		1973
		76	vs. Marshall		1968
	7.	75	vs. NC State		1998
	0	75 72	vs. Kent State vs. Buffalo		1998
	9.	73 73	vs. Minnesota		2002 2000
ļ		73	vs. Miami		1999
ļ	Seaso				
ļ	1.	685	1996		
	2.	680	1998		
	3.	662	1974		
ļ	4.	649	2002		
1		649	1997		

6. 

7. 8. 

9.

10. 

#BleedGreen

# OMO BOSENTS FOOTBALL

### **TEAM RECORDS**

#### **Rushing Touchdowns** Ga

7	vs. Kent State
7	vs. Central Michigan
7	vs. Western Michigan
7	vs. Hampton
6	vs. Akron
6	vs. Ball State
6	vs. Eastern Michigan
6	vs. Marshall
6	vs. Northern Illinois
6	vs. Morehead State
	7 7 7 6 6 6 6 6 6

#### Season

Jeast		
1.	44	2017
2.	40	2018
	40	1968
4.	32	2000
	32	1997
6.	30	2002
7.	29	1996
8.	28	1960
9.	27	1998
10.	26	2003
	26	1999

### Passing

### Yards Gained - Game

<b>fards</b>	′ards Gained - Game			
1.	409	vs. Kent State		
2.	394	vs. Kent State		
3.	393	vs. Texas State		
	393	vs. Western Michigan		
5.	386	vs. Bowling Green		
6.	380	vs. Bowling Green		
7.	365	vs. Central Michigan		
8.	355	vs. Ball State		
9.	344	at Akron		
10.	343	vs. Eastern Michigan		
/l	c . :	6		

#### Yards Gained - Season

1.	3,482	2011
2.	3,142	2016
3.	3,139	2012
4.	3,026	2015
5.	2,795	2008
6.	2,774	2009
7.	2,710	2018
<b>7.</b> 8.	<b>2,710</b> 2,564	<b>2018</b> 2007
	,	
8.	2,564	2007

#### Average Yards per Game - Season

1.	248.7	2011
2.	241.5	2012
3.	232.9	2008
4.	232.8	2015
5.	224.4	2016
6.	223.2	1986
7.	216.9	1983
8.	213.7	2007
9.	208.5	2018
10.	206.2	2014



The Ohio offense averaged a school-record 40.1 points per game in 2018 behind QB Nathan Rourke.

#### **Passing Attempts** Game

1.	66		vs. Bowling Green
2.	64		vs. Bowling Green
3.	58		vs. Western Michigan
	58		vs. Ball State
5.	54		vs. Central Michigan
6.	52		vs. Tennessee
7.	51		vs. Pittsburgh
	51		vs. Virginia Tech
9.	50		vs. Bowling Green
10.	48		vs. Kent State
Seas	on		
1.		458	2016
2.		429	2011
3.		428	1986
4.		405	2015
5.		404	1985
6.		386	2008
7.		402	2012
		402	2009
9.		375	2014
10.		373	1983

#### **Passing Completions** Game

35		vs. Central Michigan
34		vs. Bowling Green
32		vs. Bowling Green
31		at Penn State
31		vs. Ball State
30		vs. Tennessee
30		vs. Kent State
30		vs. Bowling Green
29		vs. Wyoming
29		vs. Bowling Green
n		
	276	2011
	276 250	2011 2016
	250	2016
	250 250	2016 2012
	250 250 241	2016 2012 2015 1986 2008
	250 250 241 232 228 228	2016 2012 2015 1986 2008 2009
	250 250 241 232 228 228 210	2016 2012 2015 1986 2008 2009 1983
	250 250 241 232 228 228	2016 2012 2015 1986 2008 2009
	34 32 31 31 30 30 30 29	34 32 31 31 30 30 30 29

### **Touchdown Passes**

Game				
1.	5	N	vs. Akron	2008
2.	4	V	vs. Bowling Green	2018
	4	V	vs. Texas State	2016
	4	V	vs. Norfolk State	2012
	4	V	vs. Richmond*	1968
	4	V	vs. Akron	1951
	4	V	vs. Eastern Michigan	2007
	4	V	vs. Idaho	2014
Seasor	1			
1.		30	2011	
2.		25	2018	
3.		23	2012	
		23	2009	
5.		22	2016	
6.		21	2008	
		20	2010	
		20	2017	
9.		18	2015	
10.		17	2007	

### **Interceptions Thrown**

Game				
1.	7	vs. To	oledo	1985
2.	6	vs. P	enn State	1970
3.	5	vs. P	ittsburgh	2002
	5	vs. V	anderbilt	1989
	5	vs. N	lorthern Illinois	1985
	5	vs. N	liami	1950
6				
Seasor				
1.		30	1985	
2.		24	1950	
3.		22	1986	
		22	1970	
5.		20	2010	
		20	1989	
		20	1952	
		20	1951	
9.		17	1981	
10.		16	Several Times (Last: 1994)	



### **TEAM RECORDS**

# 

#### **Field Goals Made**

Game		
1.	5	at Bowling Green
2.	4	at Northern Illinois
	4	vs. Ball State
	4	vs. Kent State
	4	vs. Wyoming
Seaso	n	
1.	29	2016
2.	25	2011
3.	23	2012
4.	21	2009
5.	20	2007
6.	18	2013
7.	17	2014
8.	16	2015
9.	15	2017
10.	14	1987

#### Punting

Most I	Punts - Gan	ne
1.	14	vs. Marshall
2.	13	vs. Bowling Green
	13	vs. Virginia Tech
4.	12	vs. Marshall
	12	vs. Bowling Green
	12	vs. Miami
	12	vs. Cincinnati
8.	11	vs. Miami
Most	Punts - Sea	son
1.	86	2005
2.	82	1993
	82	1995
4.	78	2006
5.	77	1978
6.	75	1987
7.	74	1995
8.	73	1994
9.	72	1986
10.	71	1982
Higho	71	2016
-	-	- Game (min. 4 punts)
1.	56.5 (226/4	,
2.	55.0 (330/6	, 5
3.	53.5 (321/6	
4.	52.2 (209/4	
5.	51.2 (461/9	, ,
6.	51.0 (255/5	
	51.0 (255/5	, 5
8.	50.6 (253/5	5) vs. Marshall

### **Punt Returns**

Punt	Return	ıs
Most F	Returns - (	
1.	9	vs. Western Reserve
2.	8	vs. Miami
Most R	Returns- S	eason
1.	43	2009
2.	41	2011
3.	40	1976
4.	38	2000
5.	37	2006
6.	36	1968
	36	1975
	36	1978
9.	34	2013
Most Y	ards - Gai	me
1.	202	vs. Western Reserve
2.	116	at Eastern Michigan
3.	115	vs. Eastern Michigan
4.	109	vs. Akron
 5.	105	vs. Butler
6.	102	vs. Kent State
_	102	vs. West Texas State
8.	101	vs. Bowling Green
9.	100	vs. Ball State
10.	99	vs. Northern Illinois
MostV	′ards - Sea	con
1.	497	1950
2.	485	2006
3.	454	2000
4.	433	2009
5.	356	2004
6.	327	2013
7.	320	1951
8.	317	2011
9.	312	1999
	312	1989
Kick	Return	c
	ards - Gai	
1.	261	vs. Miami
2.	260	vs. Miami
3.	221	vs. Tennessee
4.	219	vs. East Carolina
5.	208	vs. Wyoming
6.	206	vs. Bowling Green
7.	198	vs. Kent State
	198	vs. Richmond*
9.	190	vs. Western Michigan
10.	189	vs. Akron
M+ W		
MOST Y	<b>ards - Sea</b> 1,584	2007
2.	1,345	2007
2. 3.	1,245	2008
3. 4.	1,235	2011
ч. 5.	1,130	1989
6.	1,115	2002
7.	1,104	2013
8.	1,045	1986
9.	1,013	2009



Chris Garrett recorded 378 of Ohio's 485 punt return yards in 2006. The team came just 12 yards shy of tying the school record set in 1950.

	First Game	Downs	5	
	1.	38	vs. Tennessee Tech	2000
	2.	34	vs. UMass	2018
	3.	34	at Bowling Green	2015
	4.	33	vs. Eastern Michigan	1997
		33	vs. Eastern Michigan	1980
	6.	32	vs. Buffalo	2018
		32	vs. Bowling Green	2018
	8.	31	vs. Akron	2001
		31	vs. Cincinnati	1968
	10.	30	vs. Idaho	2014
		30	vs. Marshall	2011
		30	vs. Akron	2011
	Seaso	n		
	1.	327	2011	
	2.	318	2018	
	3.	302	2012	
	4.	292	2016	
	5.	289	2017	
	6.	285	2015	
	7.	255	2013	
	8.	246	2000	
	9.	233	2014	
	10.	231	1996	
_		231	1968	
	Fewes	t - Game	<b>v</b> · · · · <b>/</b>	
	1.	1	vs. Marshall	1997
	2.	5	vs. Virginia Tech	2007
		5	vs. Miami	1995
		5	vs. Bowling Green	1966
		5	vs. Purdue	1964
		5	vs. Illinois	1950
		5	vs. Bowling Green	1947



1,038

1,038

9.

9.

10.

50.2 (201/4)

48.2 (241/5)

vs. Miami

vs. Toledo

# OTTO BOSCATS FOOTBALL

### **TEAM RECORDS**

### **Offensive Plays**

	isive P	lays
Game	110	
1.	110	vs. Bowling Green
2.	104	vs. Marshall
3. 4.	100 98	vs. Virginia Tech at Kansas
4. 5.	96 97	vs. Texas State
J.	97	at Bowling Green
	97 97	vs. Bowling Green
8.	96	vs. Western Michigan
0.	96	vs. Western Michigan
9.	89	vs. Miami
10.	88	at Buffalo
10.	88	vs. Penn State
Seasor		
1.	1026	2011
2.	1004	2016
3.	998	2012
4.	951	2015
5.	887	2013
6.	875	2017
7.	867	2018
8.	857	2009
9.	856	2006
10.	854	1974
Yards	; Pena	lized
Game	(min. 100	))
1.	161	vs. Buffalo
2.	155	vs. Kent State
3.	153	vs. Bowling Green
4.	150	vs. Marshall
5.	147	vs. Marshall
6.	145	vs. Northern Illinois
7.	141	at Kansas
8. 9.	138 130	vs. North Texas vs. Western Reserve
9. 10.	126	vs. Miami
		vs. miaini
Seasor		2015
1. 2.	938 846	2015
2.	832	2007 2011
3. 4.	804	2006
	794	1989
5. 6.	757	2009
7.	752	2016
8.	736	1997
9.	727	1988
10.	714	1996
Inter		
	ceptio	DIS DY
Game	6	we Kent Chata
1.	6 6	vs. Kent State vs. Richmond*
	6	vs. West Virginia
4.	5	vs. Bowling Green
т.	5	vs. Western Michigan
	5 5	vs. Boston University
8.	4	Several Times
		Last: vs Miami
		at Buffalo
*Tangeri	ne Bowl	
Seasor	1	
1.	26	1952
2.	21	1960
3.	20	2009
	20	1953
5.	18	1968
6.	17	2010
	17	1970
	17	1979
40	17	1999
10.	16	2018
	16 16	1962 1951
	16	1951
	10	1702



The 2011 team won the Famous Idaho Potato Bowl with a 24-23 victory over Utah State. It was the first Ohio team to win a bowl game. The Bobcats finished the year with a 10-4 record.

Streaks

Quar	terba	ck Sacks		
Game				
1.	9	vs. Bowling Green		1996
2.	8	at Akron		2013
	8	vs. Miami		1999
4.	7	at Miami		2016
4.	7	vs. Ball State		
				1999
_	7	vs. Buffalo		1999
7.	6	vs. Texas State		2016
	6	vs. Buffalo		2016
	6	vs. UCF		2004
	6	vs. UCF		2003
	6	vs. Akron		1998
Seaso	n			
1.		2016		
	44			
2.	38	1996		
3.	36	2013		
4.	34	1997		
5.	32	2003		
6.	31	1999		
7.	28	2017		
8.	27	1995		
9.	26	2007		
2.	26	2007		
	20	2004		
Tack	les for	Loss		
Game				
	10	ur Aliron		1000
1.	19	vs. Akron		1998
1. 2.	17	vs. Buffalo		1999
1.	17 14	vs. Buffalo vs. Akron		1999 2002
1. 2.	17 14 14	vs. Buffalo vs. Akron vs. Miami		1999
1. 2.	17 14	vs. Buffalo vs. Akron		1999 2002
1. 2.	17 14 14	vs. Buffalo vs. Akron vs. Miami		1999 2002 1999
1. 2. 3.	17 14 14 14	vs. Buffalo vs. Akron vs. Miami vs. Kent State		1999 2002 1999 2006
1. 2. 3.	17 14 14 14 13	vs. Buffalo vs. Akron vs. Miami vs. Kent State vs. Texas State vs. Southern Mississippi*		1999 2002 1999 2006 2016 2006
1. 2. 3.	17 14 14 14 13 13 13	vs. Buffalo vs. Akron vs. Miami vs. Kent State vs. Texas State vs. Southern Mississippi* vs. Iowa State		1999 2002 1999 2006 2016 2006 2006
1. 2. 3. 6.	17 14 14 13 13 13 13 13	vs. Buffalo vs. Akron vs. Miami vs. Kent State vs. Texas State vs. Southern Mississippi* vs. Iowa State vs. Temple		1999 2002 1999 2006 2016 2006 2000 2008
1. 2. 3.	17 14 14 13 13 13 13 13 <b>12</b>	vs. Buffalo vs. Akron vs. Miami vs. Kent State vs. Texas State vs. Southern Mississippi* vs. Iowa State vs. Temple at Kent State		1999 2002 1999 2006 2016 2006 2000 2008 <b>2018</b>
1. 2. 3. 6.	17 14 14 13 13 13 13 13 13 12 12	vs. Buffalo vs. Akron vs. Miami vs. Kent State vs. Texas State vs. Southern Mississippi* vs. Iowa State vs. Temple <b>at Kent State</b> vs. UCF	2	1999 2002 1999 2006 2016 2006 2000 2008 2008 2018 2004
1. 2. 3. 6.	17 14 14 13 13 13 13 13 13 12 12 12	vs. Buffalo vs. Akron vs. Miami vs. Kent State vs. Texas State vs. Southern Mississippi* vs. Iowa State vs. Temple <b>at Kent State</b> vs. UCF vs. Buffalo	2	1999 2002 1999 2006 2016 2006 2008 2008 2008 2018 2004 2003
1. 2. 3. 6.	17 14 14 13 13 13 13 13 13 12 12	vs. Buffalo vs. Akron vs. Miami vs. Kent State vs. Texas State vs. Southern Mississippi* vs. Iowa State vs. Temple <b>at Kent State</b> vs. UCF	2	1999 2002 1999 2006 2016 2006 2000 2008 2008 2018 2004
1. 2. 3. 6. <b>10.</b>	17 14 14 13 13 13 13 13 13 12 12 12 12	vs. Buffalo vs. Akron vs. Miami vs. Kent State vs. Texas State vs. Southern Mississippi* vs. Iowa State vs. Temple <b>at Kent State</b> vs. UCF vs. Buffalo	2	1999 2002 1999 2006 2016 2006 2008 2008 2008 2018 2004 2003
1. 2. 3. 6. <b>10.</b> Season	17 14 14 13 13 13 13 13 13 12 12 12 12 12	vs. Buffalo vs. Akron vs. Miami vs. Kent State vs. Texas State vs. Southern Mississippi* vs. Iowa State vs. Temple <b>at Kent State</b> vs. UCF vs. Buffalo vs. Ball State	2	1999 2002 1999 2006 2016 2006 2008 2008 2008 2018 2004 2003
1. 2. 3. 6. <b>10.</b> Season 1.	17 14 14 13 13 13 13 13 13 12 12 12 12 12 12 12 12	vs. Buffalo vs. Akron vs. Miami vs. Kent State vs. Texas State vs. Southern Mississippi* vs. Iowa State vs. Temple <b>at Kent State</b> vs. UCF vs. Buffalo vs. Bulfalo vs. Ball State	2	1999 2002 1999 2006 2016 2006 2008 2008 2008 2018 2004 2003
1. 2. 3. 6. <b>10.</b> <b>Season</b> 1. 2.	17 14 14 13 13 13 13 13 13 12 12 12 12 12 12 12 12 10 4 103	vs. Buffalo vs. Akron vs. Miami vs. Kent State vs. Texas State vs. Southern Mississippi* vs. Iowa State vs. Temple <b>at Kent State</b> vs. UCF vs. Buffalo vs. Buffalo vs. Ball State 2016 2006	2	1999 2002 1999 2006 2016 2006 2008 2008 2008 2018 2004 2003
1. 2. 3. 6. <b>10.</b> <b>Season</b> 1. 2. 3.	17 14 14 13 13 13 13 13 12 12 12 12 12 12 12 12 12 12 12 12 12	vs. Buffalo vs. Akron vs. Miami vs. Kent State vs. Texas State vs. Southern Mississippi* vs. Iowa State vs. Temple <b>at Kent State</b> vs. UCF vs. Buffalo vs. Buffalo vs. Ball State 2016 2006 1996	2	1999 2002 1999 2006 2016 2006 2008 2008 2008 2018 2004 2003
1. 2. 3. 6. <b>10.</b> <b>Season</b> 1. 2. 3. 4.	17 14 14 13 13 13 13 12 12 12 12 12 12 12 12 12 12 12 12 12	vs. Buffalo vs. Akron vs. Miami vs. Kent State vs. Texas State vs. Southern Mississippi* vs. Iowa State vs. Temple <b>at Kent State</b> vs. UCF vs. Buffalo vs. Buffalo vs. Ball State 2016 2006 1996 1999	2	1999 2002 1999 2006 2016 2006 2008 2008 2008 2018 2004 2003
1. 2. 3. 6. <b>10.</b> <b>Season</b> 1. 2. 3.	17 14 14 13 13 13 13 12 12 12 12 12 12 12 12 12 12 12 12 12	vs. Buffalo vs. Akron vs. Miami vs. Kent State vs. Texas State vs. Southern Mississippi* vs. Iowa State vs. Temple <b>at Kent State</b> vs. UCF vs. Buffalo vs. Buffalo vs. Ball State 2016 2006 1996 1999 2003	2	1999 2002 1999 2006 2016 2006 2008 2008 2008 2018 2004 2003
1. 2. 3. 6. <b>10.</b> <b>Season</b> 1. 2. 3. 4.	17 14 14 13 13 13 13 12 12 12 12 12 12 12 12 12 12 12 12 12	vs. Buffalo vs. Akron vs. Miami vs. Kent State vs. Texas State vs. Southern Mississippi* vs. Iowa State vs. Temple <b>at Kent State</b> vs. UCF vs. Buffalo vs. Buffalo vs. Ball State 2016 2006 1996 1999	2	1999 2002 1999 2006 2016 2006 2008 2008 2008 2018 2004 2003
1. 2. 3. 6. <b>10.</b> <b>Season</b> 1. 2. 3. 4.	17 14 14 13 13 13 13 12 12 12 12 12 12 12 12 12 12 12 12 12	vs. Buffalo vs. Akron vs. Miami vs. Kent State vs. Texas State vs. Southern Mississippi* vs. Iowa State vs. Temple <b>at Kent State</b> vs. UCF vs. Buffalo vs. Buffalo vs. Ball State 2016 2006 1996 1999 2003	2	1999 2002 1999 2006 2016 2006 2008 2008 2008 2018 2004 2003
1. 2. 3. 6. <b>10.</b> <b>Season</b> 1. 2. 3. 4.	17 14 14 13 13 13 13 13 13 12 12 12 12 12 12 12 12 12 12 12 12 12	vs. Buffalo vs. Akron vs. Miami vs. Kent State vs. Texas State vs. Southern Mississippi* vs. Iowa State vs. Temple <b>at Kent State</b> vs. UCF vs. Buffalo vs. Ball State 2016 2006 1996 1999 2003 1997	2	1999 2002 1999 2006 2016 2006 2008 2008 2008 2018 2004 2003
1. 2. 3. 6. <b>10.</b> <b>Seasol</b> 1. 2. 3. 4. 5.	17 14 14 13 13 13 12 12 12 12 12 12 12 12 12 12 12 12 12	vs. Buffalo vs. Akron vs. Miami vs. Kent State vs. Texas State vs. Southern Mississippi* vs. Iowa State vs. Temple <b>at Kent State</b> vs. UCF vs. Buffalo vs. Ball State 2016 2006 1996 1999 2003 1997 2011	2	1999 2002 1999 2006 2016 2006 2008 2008 2008 2018 2004 2003
1. 2. 3. 6. <b>10.</b> <b>Seasol</b> 1. 2. 3. 4. 5. 9.	17 14 14 14 13 13 13 12 12 12 12 12 12 12 12 12 12	vs. Buffalo vs. Akron vs. Miami vs. Kent State vs. Texas State vs. Southern Mississippi* vs. Iowa State vs. Temple <b>at Kent State</b> vs. UCF vs. Buffalo vs. Bulf State 2016 2006 1996 1999 2003 1997 2011 2017 2012	2	1999 2002 1999 2006 2016 2006 2008 2008 2008 2018 2004 2003
1. 2. 3. 6. <b>10.</b> <b>Seasol</b> 1. 2. 3. 4. 5.	17 14 14 14 13 13 13 12 12 12 12 12 12 10 104 103 102 88 83 83 81 81 77 <b>76</b>	vs. Buffalo vs. Akron vs. Miami vs. Kent State vs. Texas State vs. Southern Mississippi** vs. Iowa State vs. Temple <b>at Kent State</b> vs. UCF vs. Buffalo vs. Buffalo vs. Ball State 2016 2006 1996 1999 2003 1997 2011 2017 2011 2007 2002 <b>2018</b>	2	1999 2002 1999 2006 2016 2006 2008 2008 2008 2018 2004 2003
1. 2. 3. 6. <b>10.</b> <b>Seasol</b> 1. 2. 3. 4. 5. 9.	17 14 14 14 13 13 13 13 12 12 12 12 12 12 12 12 12 12 12 12 12	vs. Buffalo vs. Akron vs. Miami vs. Kent State vs. Texas State vs. Southern Mississippi* vs. Iowa State vs. Temple <b>at Kent State</b> vs. UCF vs. Buffalo vs. Bulf State 2016 2006 1996 1999 2003 1997 2011 2017 2007 2002		1999 2002 1999 2006 2016 2006 2008 2008 2008 2018 2004 2003
1. 2. 3. 6. <b>10.</b> <b>Seasol</b> 1. 2. 3. 4. 5. 9.	17 14 14 14 13 13 13 12 12 12 12 12 12 10 104 103 102 88 83 83 81 81 77 <b>76</b>	vs. Buffalo vs. Akron vs. Miami vs. Kent State vs. Texas State vs. Southern Mississippi* vs. Iowa State vs. Temple <b>at Kent State</b> vs. UCF vs. Buffalo vs. Buffalo vs. Ball State 2016 2006 1996 1999 2003 1997 2011 2007 2012 2018	2	1999 2002 1999 2006 2016 2006 2008 2008 2008 2018 2004 2003

Sticars	
Longest Unbeaten Streak	
19 (18-0-1)	1928-30
11 (9-0-2)	1939-40
11 (5 0 2)	1737-10
Longest Winning Streak	
12	1928-30
11	1960-61
Longest Winless Streak	
15 (0-15-0)	1992-93
13 (0-9-4)	1909-11
Longest Losing Streak	
15	1992-93
12 (Four Times; Last: 1994-95)	
Longest MAC Unbeaten Streak	
10 (9-0-1)	1052 54
	1952-54
9 (9-0-0)	1967-69
Longest MAC Winning Streak	
9	1967-69
7	
1	1960-61
Longest MAC Winless Streak	
18 (0-18-0)	1985-87
16 (0-14-2)	1989-91
Longest MAC Losing Streak	
18	1985-87
11	1992-93
Consecutive Shutouts	
7	1929-30
<b>Consecutive Games Without Scoring</b>	
11	1909-11
	1707 11
Company Wingston C	
Consecutive Winning Seasons	
19 (122-39-11)	1924-42
Consecutive Winning MAC Seasons	
Consecutive Winning MAC Seasons 7 (24-13-2)	1949-55

### **RUSHING RECORDS**

A.J. Ouellette rushed for over 1,000 yards in a season twice in his career and ranks in the program's top-four in rushing yards and TDs.

#### **Most Yards** Gamo

Gam	e			
1.	282	Kare	em Wilson vs. Bowling Green	1996
2.	275	Dic	c Conley vs. Marshall	1966
3.	269	Bea	u Blankenship vs. UMass	2012
4.	264	Kalv	vin McRae vs. Ball State	2005
5.	257	Arn	old Welcher vs. Marshall	1975
6.	252	Tim	Worner vs. Toledo	1972
7.	247	Arno	old Welcher vs. W. Michigan	1975
8.	224		vin McRae vs. Buffalo	2005
9.	222		eland Hookfin vs. N. Illinois	1998
	222	Chri	s Garrett vs. Miami	2008
Seas	on			
1.	1,6	04	Beau Blankenship	2012
2.	1,4	34	Kalvin McRae	2007
3.	1,3	15	Steveland Hookfin	1998
4.	1,3	06	A.J. Ouellette	2018
5.	1,2	52	Kalvin McRae	2006
6.	1,1	75	Arnold Welcher	1975
7.	1,1	53	Kalvin McRae	2005
8.	1,1		Steveland Hookfin	1996
9.	1,0		Chad Brinker	2002
10.	1,0	85	Tim Curtis	1991
Care	er			
1.	4,3	98	Kalvin McRae	2004-07
2.	3,9	72	Steveland Hookfin	1995-98
3.	3,8	29	A.J. Ouellette	2014-18
4.	3,5	97	Kareem Wilson	1995-98
5.	2,9	95	Tim Curtis	1990-93
6.	2,9	76	Beau Blankenship	2011-13
7.	2,8	26	Chad Brinker	1999-02
8.	2,6		Kevin Babcock	1976-79
9.	2,5		Arnold Welcher	1974-77
10.	2,3	64	Bob Brooks	1958-60

9.

10.

1.

2.

3.

4.

5.

6.

7.

8.

9.

10.

www.ohiobobcats.com

5.93

5.83

Career (min. 200 carries)

6.73

6.52

5.60

5.33

5.18

5.15

5.00

4.90

4.87

4.82

### **Most Carries**

	t Carr	les	
Gam			
1.		au Blankenship vs. UMass	2012
	43 Bil	l Gary vs. Kent State	1970
2.	42 Ka	lvin McRae vs. Bowling Green	2007
	42 Gl	enn Hunter vs. Miami	1984
4.	42 Arr	old Welcher vs. Western Michigan	1975
5.	41 L.C	. Lyons vs. Kent State	1974
	41 Bil	l Gary vs. Bowling Green	1970
	41 Bo	b Houmard vs. Xavier	1966
8.	38 Tir	n Worner vs. Toledo	1972
9.	37 Qu	inn Stumpf vs. Cincinnati	1950
10.	36 Ar	nold Welcher vs. Wm & Mary	1975
Seas	on		
1.	312	Beau Blankenship	2012
2.	294	Kalvin McRae	2007
3.	*275	Kareem Wilson	1996
4.	273	Steveland Hookfin	1998
5.	271	Tim Curtis	1991
6.	265	Bill Gary	1970
7.	258	,	2006
8.	244		1995
9.	238		1987
10.	236		1975
Care	er		
1.		Kalvin McRae	2004-07
2.			1995-98
3.			1995-98
4.			1990-93
5.			2014-18
6.			1976-79
7.			2011-13
8.			1999-02
9.			1974-77
10.			1999-02
		or quarterbacks	
		. 1	
Hia	hest A	verage Per Carry	
-		0 carries)	
1.	-	Kareem Wilson vs. Bowling Green	1996
2.		Dontrell Jackson vs. Central Michigan	2000
3.		Chad Brinker vs. Iowa State	2001
4.		Vathan Rourke vs. UMass	2018
5.		Ray Huston vs. Central Michigan	2001
6.		Vathan Rourke vs. Buffalo	2018
0.		Vathan Rourke at Akron	2017
		Riz Buckman vs. Eastern Michigan	1997
9.		amel Patterson vs. Akron	2000
).		Arnold Welcher vs. Marshall	1975
6000			
<b>Jeds</b>	•	75 carries) Erland Ahlberg	1954
1.	7.34 6.97	5	1954
2. 3.			
3. 4.	6.86		1997 2017
	6.70		2017 2010
5.	6.65		
6.	6.46		1999
7.	6.42		2018
8.	6.13	A.J. Ouellette	2018

#### 197 197 197

2012

1974-77

76 (TD)

2012	1.	123.4	Beau Blankenship	2012
1970	2.	119.5	Kavlin McRae	2007
2007		119.5	Steveland Hookfin	1998
1984	4.	118.2	Bill Gary	1970
	5.	106.8	Arnold Welcher	1975
1975				
1974	6.	104.8	Kalvin McRae	2005
1970	7.	100.5	A.J. Ouellette	2018
1966	8.	98.6	Tim Curtis	1991
1972	9.	94.0	Arnold Welcher	1976
1950	10.	93.8	Steve Hookfin	1996
1975	6			
1775			:0 games)	
	1.	91.6	Kalvin McRae	2004-07
2012	2.	90.3	Steveland Hookfin	1995-98
2007	3.	81.8	Kareem Wilson	1995-98
1996	4.	80.4	Andrew Greer	1988-89
1998	5.	76.6	A.J. Ouellette	2014-18
1990				
	6.	76.3	Beau Blankenship	2011-13
1970	7.	74.4	Chad Brinker	1999-02
2006	8.	69.7	Tim Curtis	1990-93
1995	9.	68.0	Nathan Rourke	2017-present
1987	10.	59.4	Kevin Babcock	1976-79
1975				
177.5	Mos	t Touc	hdowns	
	Game			
2004-07	1.	-	han Rourke vs. Akron	2018
1995-98	1.			
1995-98			u Blankenship vs. ULM	2012
1990-93			d Brinker vs. Eastern Michigan	2002
2014-18			eem Wilson vs. Bowling Green	1996
1976-79		4 Tim	i Curtis vs. Kent State	1991
2011-13		4 And	ly Vetter vs. Northern Illinois	1976
		4 Dic	k Conley vs. Marshall	1966
1999-02			Albert vs. Western Michigan	1963
1974-77			Albert VS. Western Michigan	1705
1999-02	Sease	on		
	1.	21	Nathan Rourke	2017
	2.	19	Kalvin McRae	2007
	3.	15	Nathan Rourke	2018
		15	Beau Blankenship	2012
		15	Kalvin McRae	2006
1996	6.	14	Kareem Wilson	1996
2000				
	7.	13	Kareem Wilson	1998
2001		13	Andy Vetter	1976
2018	9.	12	A.J. Ouellette	2018
2001		12	Bob Houmard	1968
2018		12	Kareem Wilson	1997
2017				
1997				
2000	Caree	er		
1975	1.	49	Kareem Wilson	1995-98
1775	2.	45	Kalvin McRae	2004-07
	3.	36	Nathan Rourke	2017-present
1954	4.	32	A.J. Ouellette	2014-18
1953	5.	29	Steveland Hookfin	1995-98
1997	5. 6.	29	Chad Brinker	1999-02
2017				
2010	7.	25	Andy Vetter	1974-77
	8.	24	Beau Blankenship	2011-13
1999	9.	21	Bob Brooks	1958-60
2018	10.	20	Cleve Bryant	1967-69
2018				
1966				
1955	Lon	maat D	un from Carimmana	
			un from Scrimmage	
1052 55	1.	93 (TD)	Glenn Hunter vs. E. Michigan	1983
1953-55	2.	92 (TD)	Chris Stefan vs. Xavier	1947
2017-present	3.	88 (TD)	Ed Roberts vs. Western Reserve	1950
1998-01		88 (TD)	Erland Ahlberg vs. Toledo	1950
2014-18	5.	86 (TD)	Bob Brooks vs. Xavier	1959
1995-98	6.	81 (TD)	Donte' Harden vs. Temple	2011
1999-02	7.		Jamel Patterson vs. N. Iowa	
2007-11	/.	80 (TD)		1999
2007-11		80 (TD)	Justin Fitzgerald vs. Ball St,	2005
	9.	79 (TD)	Chris Garrett vs. Miami	2008
2004-07 1974-77	10.	76 (TD)	Dick Conley vs. Boston College	1966
19/4-//	1	TC (TD)		1055

Bob Marchi vs. Buffalo



David Conley

Erland Ahlberg

Erland Ahlberg

Nathan Rourke

Jamel Patterson

Steveland Hookfin

A.J. Ouellette

Chad Brinker

Donte Harden

Kalvin McRae

Arnold Welcher

Beau Blankenship

1950

### OMO BOELTS FOOTBALL

2012

**Most Yards Per Game** Season (min. 7 games) 1. 123.4 Beau Blankenship

### <u> OTTO BOISCATS FOOTIANL</u>

#### **Rushing Leaders by Class** Freshmen\* 1. 893 Kareem Wilson 1995 A.J. Ouellette 2014 785 2 2. 731 **David Houseton** 1973 Steveland Hookfin 668 1995 3. 4. 600 Chad Brinker 1999 **Sophomores** 1,175 Arnold Welcher 1975 1. 2. 1,153 Kalvin McRae 2005 Steveland Hookfin 3. 1,125 1996 Kareem Wilson 4. 1,072 1996 5. 1,064 **Bill Gary** 1970 Juniors 1,604 2012 Beau Blankenship 1. 2. 1,252 Kalvin McRae 2006 3. 1,085 Tim Curtis 1991 4. 1,034 Arnold Welcher 1976 5. 1,006 A.J. Ouellette 2017 Seniors 1.434 Kalvin McRae 2007 1. 2. 1,315 Steveland Hookfin 1998 A.J. Ouellette 3. 1,306 2018 4. 1,099 Chad Brinker 2002 Donte' Harden 986 2011 5 \*Freshman were not eligible for varsity competition until 1972. **Most 100-Yard Games** Season 1. 9 Beau Blankenship 2012 2. 8 Kalvin McRae 2006 8 Steveland Hookfin 1998 Kalvin McRae 4. 7 2007 7 Arnold Welcher 1976 6 Steveland Hookfin 1996 6 Arnold Welcher 1975 6 6 L.C. Lyons 1974 6 Bill Gary 1970 10. 5 A.J. Ouellette 2018 5 Nathan Rourke 2017 Kalvin McRae 5 2005 5 Chad Brinker 2002 5 Kareem Wilson 1995 5 Tim Curtis 1991 5 Rich Bevly 1974 5 Dave Houseton 1973 Dave LeVeck 1968 5 Erland Ahlberg 5 1954 Career 1. 21 Kalvin McRae 2004-07 19 Steveland Hookfin 1995-98 2. 3. 15 Kareem Wilson 1995-98 14 A.J. Ouellette 2014-18 4. 14 Arnold Welcher 1974-77 6. 12 Beau Blankenship 2011-13 10 Chad Brinker 1999-02 7. 10 Tim Curtis 1990-93 9. 8 Robert Brooks 1958-60 Bill Gary 1970-71, 73 8 8 Dave Houseton 1973-76 8 L.C. Lyons 1972-74


Year	Player	Yards	Att.	Avg.	TDs
1950	Quinn Stumpf	609	142	4.3	5
1951	Ed Roberts	564	128	4.4	6
1952	Dick Phillips	345	78	4.4	4
1953	Tom Ascani	537	77	7.0	7
1954	Erland Ahlberg	837	114	7.3	8
1955	Erland Ahlberg	519	89	5.8	4
1956	Records Incomplete				
1957	Records Incomplete				
1958	Records Incomplete				
1959	Records Incomplete				
1960	Robert Brooks	830	165	5.0	8
1961	Otis Wagner	441	86	5.0	3
1962	Jim Albert	375	88	4.3	4
1962	Jim Albert	707	122	4.3 5.8	4 8
1964	Wash Lyons	835	192	4.3	6
1965	Sam Bogan	308	75	4.1	1
1966	Bob Houmard	641	189	3.4	5
1967	Dick Conley	841	226	3.7	9
1968	Dave LeVeck	850	175	4.9	11
1969	Dave LeVeck	464	106	4.4	4
1970	Bill Gary	1.064	265	4.0	11
1971	Dave Juenger	646	211	3.1	11
1972	L.C. Lyons	554	161	3.4	5
1973	Houseton, Dave	731	209	3.5	6
1974	L.C. Lyons	928	231	4.0	7
1975	Arnold Welcher	1,175	236	5.0	7
1976	Arnold Welcher	1,034	213	4.9	4
1977	Kevin Babcock	585	147	4.0	3
1978	Kevin Babcock	861	232	3.7	1
1979	Tony Carifa	700	156	4.5	8
1979	,	853	198	4.3	6
	Tony Carifa				
1981	Todd Yoho	500	113	4.4	4
1982	Orvell Johns	451	130	3.5	4
1983	Glenn Hunter	338	92	3.7	2
1984	Glenn Hunter	800	228	3.5	5
1985	Jesse Owens	709	209	3.4	3
1986	Jesse Owens	557	161	3.5	5
1987	John Caldwell	950	238	4.0	2
1988	Andrew Greer	863	193	4.5	8
1989	Andrew Greer	905	192	4.7	7
1990	Ricky Howell	832	192	4.3	5
1991	Tim Curtis	1,085	271	4.0	10
1992	Tim Curtis	825	213	3.9	4
1993	Tim Curtis	829	217	3.8	3
1994	Lakarlos Townsend	676	199	3.4	1
1995	Kareem Wilson	893	244	3.7	10
1996	Steveland Hookfin	1,125	195	5.8	9
1997	Steveland Hookfin	864	159	5.4	9
1998	Steveland Hookfin	1,315	273	4.8	11
1998	Chad Brinker				5
		600	121	5.0	
2000	Dontrell Jackson	864	155	5.6	2
2001	Jamel Patterson	638	117	5.5	5
2002	Chad Brinker	1,099	228	4.8	10
2003	Fred Ray	382	77	5.0	8
2004	Kalvin McRae	559	142	3.9	4
2005	Kalvin McRae	1,153	209	5.5	7
2006	Kalvin McRae	1,252	258	4.9	15
2007	Kalvin McRae	1,434	294	4.9	19
2008	Chris Garrett	554	117	4.5	5
2009	Chris Garrett	621	147	4.2	2
2010	Vince Davidson	580	138	4.0	6
2011	Donte' Harden	986	187	5.3	2
2012	Beau Blankenship	1,604	312	5.1	15
2012	Beau Blankenship	934	204	4.5	5
2013	A.J. Ouellette	785	160	4.9	7
2014	A.J. Ouellette	687	151	4.5	6
2015	Dorian Brown	825	151	4.5	0 4
	A.J. Ouellette				4
2017		1,006	192	5.2	
2018	A.J. Ouellette	1,360	213	6.1	12

**RUSHING RECORDS** 




### 1,000 YARD RUSHERS

### OMO BOERNE FOOTENL



Year	Yds.	Att.	TDs	Yds./Att.	Yds/G	Year	Yds.	Att.	TDs	Yds./Att.	Yds/G	Year	Yds.	Att.	TDs	Yds./Att.	Yds/G
2012	1,604	312	15	5.1	123.4	2002	1,099	228	10	4.8	91.6	1991	1,085	271	10	4.0	98.6



Year	Yds.	Att.	TDs	Yds./Att.	Yds/G	Year	Yds.	Att.	TDs	Yds./Att.	Yds/G	Year	Yds.	Att.	TDs	Yds./Att.	Yds/G
1970	1,064	265	11	4.0	118.2	1996	1,125	195	9	5.8	93.8	2005	1,153	209	7	5.5	104.8
						1998	1,315	273	9	4.8	119.5	2006	1,252	258	15	4.9	89.4
												2007	1,434	294	19	4.9	119.5



www.ohiobobcats.com

# OMO BOERTS FOOTBALL



### Quarterback Tyler Tettleton is Ohio's career leader in passing yards, attempts, completions and touchdowns.

### Most Yards Game

Game				
1.	409	Donny Harriso	n vs. Kent St.	1983
2.	394	Andy Vetter ve	s. Kent St.	1977
3.	393	Greg Windhar	n vs. Texas St.	2016
4.	380	Donny Harrison	vs. Bowling Green	1983
5.	375	Tyler Tettleton	at EMU	2013
б.	365	Boo Jackson v	s. CMU	2008
7.	355	Dennis Sweari	ngen vs. Ball St.	1985
8.	343	Sammy Shon v	s. E. Michigan	1980
9.	341	Tyler Tettleton	at Rutgers	2011
10.	331	Tyler Tettleton	vs ULM	2012
Seasor	n			
1.	3,30	2 Tyler Tett	eton	2011
2.	2,85	,		2013
3.	2,84	,		2012
4.	2,43	,		2018
5.	2,36		t	2009
6.	2,36	5 Sammy S	hon	1981
7.	2,35	5 Boo Jacks	on	2008
8.	2,30	Donny Ha	rrison	1983
9.	2,28	I Bruce Por	ter	1986
10.	2,20	8 Nathan R	ourke	2017
Career	r			
1.	9,12	,		2009-13
2.	5,41			1978-81
3.	5,19			1987-90
4.	4,63	7 Nathan	Rourke	2017-present
5.	4,44	6 Boo Jacks	on	2008-10
6.	3,85	6 Donny Ha	rrison	1979-83
7.	3,58	6 Austen Ev	verson	2003-06
8.	3,47	5 Dennis Sv	vearingen	1982-85
9.	3,41	4 Cleve Bry	ant	1967-69
10.	3,35	9 Theo Scot	t	2007-09

### **Most Attempts**

2	Game	2		
3	1.	64 Doi	nny Harrison vs. Bowling Green	1983
7	2.	58 De	nnis Swearingen vs. Ball St.	1985
6	3.	57 Bru	ice Porter vs. W. Michigan	1986
3	4.	56 JD	Sprague vs. Bowling Green	2014
3	5.	54 Bru	ıce Porter vs. C. Michigan	1986
8	6.	52 Th	eo Scott vs. Tennessee	2009
5 0	7.	51 De	rrius Vick at Buffalo	2015
1	8.		nnis Swearingen vs. Bowling Green	1985
2	9.		eg Windham vs. Texas St.	2016
Z		46 Gre	eg Windham vs. Tennessee	2016
	Seaso	on		
1	1.	415	Tyler Tettleton	2011
3	2.	383	Bruce Porter	1986
2		383	Dennis Swearingen	1985
8	4.	371	Tyler Tettleton	2013
9	5.	367	Tyler Tettleton	2012
1	6.	357	Donny Harrison	1983
8	7.	344	Theo Scott	2009
3	8.	320	Sammy Shon	1981
6	9.	306	Boo Jackson	2008
7	10.	297	Greg Windham	2016
	Caree	er		
}	1.	1,176	Tyler Tettleton	2009-13
	2.	889		1987-90
)	3.	805	Sammy Shon	1978-81
t	4.	608	Austen Everson	2003-06
)	5.	603	Dennis Swearingen	1982-85
5	б.	591	Donny Harrison	1979-83
5	7.	581	Boo Jackson	2008-10
5	8.	566	Nathan Rourke	2017-present
)	9.	507	Cleve Bryant	1967-69
,	10.	497	Theo Scott	2007-09

#BleedGreen

### **PASSING RECORDS**

### **Most Completions**

I			inprecions	
I	Game			
I	1.	35 B	ruce Porter vs. C. Michigan	1986
	2.	32 D	errius Vick at Buffalo	2015
		32 D	onny Harrison vs. Bowling Green	1983
	4.		yler Tettleton at Penn State	2012
l	ч.	31 D	1985	
	~			
	6.	30 T	2009	
		30 B	ruce Porter vs. Kent St.	1986
l		30 D	ennis Swearingen vs. Bowling Green	1985
I	9.	29 D	onny Harrison vs. Kent St.	1983
I	10.		yler Tettleton vs. Kent St.	2011
I			ndy Vetter vs. Kent St.	1977
		20 1	andy vetter v3. Kent 5t.	17/1
l	Seaso	n		
I	1.	267	Tyler Tettleton	2011
	2.	230	,	2013
1				
	3.	228	,	2012
	4.	216		1986
	5.	203	Donny Harrison	1983
	6.	199		2009
	7.	195	Dennis Swearingen	1985
1	8.	185		2008
	9.	175		1981
	10.	164		2018
	10.	104	Natilali Nourke	2010
	Caree	r		
	1.	734	Tyler Tettleton	2009-13
	2.	452	,	1978-81
	3.	408	'	1987-90
	3. 4.	351		
				2008-10
	5.	334	,	1979-83
	6.	330	5	1982-85
	7.	325	Nathan Rourke	2017-present
	8.	305	Austen Everson	2003-06
	9.	291	Theo Scott	
	9. 10.	291 231		2007-09 1985-87
	10.	231	Bruce Porter	2007-09
	10.	231		2007-09
	10.	231 <b>t Tou</b>	Bruce Porter	2007-09
	10. Most	231 <b>t Tou</b>	Bruce Porter	2007-09
	10. Most Game	231 <b>t Tou</b> 5 E	Bruce Porter	2007-09 1985-87
	10. Most Game 1.	231 <b>t Tou</b> 5 E 4 I	Bruce Porter Ichdowns Boo Jackson vs. Akron Nathan Rourke vs. Bowling Green	2007-09 1985-87 2008
	10. Most Game 1.	231 <b>t Tou</b> 5 E 4 I 4 (	Bruce Porter Ichdowns Boo Jackson vs. Akron Nathan Rourke vs. Bowling Green Greg Windham vs. Texas St.	2007-09 1985-87 2008 2018 2016
	10. Most Game 1.	231 <b>t Tou</b> 5 E 4 P 4 Q 4 1	Bruce Porter Achdowns Boo Jackson vs. Akron Nathan Rourke vs. Bowling Green Greg Windham vs. Texas St. fyler Tettleton at EMU	2007-09 1985-87 2008 2018 2016 2013
	10. Most Game 1.	231 <b>t Tou</b> 5 E 4 P 4 Q 4 1 4 Q	Bruce Porter Achdowns Boo Jackson vs. Akron Nathan Rourke vs. Bowling Green Greg Windham vs. Texas St. Fyler Tettleton at EMU Derrius Vick vs. Norfolk State	2007-09 1985-87 2008 2018 2016 2013 2012
	10. Most Game 1.	231 <b>t Tou</b> 5 E 4 P 4 Q 4 T 4 Q 4 Q	Bruce Porter Achdowns Boo Jackson vs. Akron Nathan Rourke vs. Bowling Green Greg Windham vs. Texas St. fyler Tettleton at EMU	2007-09 1985-87 2008 2018 2016 2013
	10. Most Game 1. 2. Seaso	231 5 E 4 P 4 Q 4 T 4 C 4 T 4 C	Bruce Porter Achdowns Boo Jackson vs. Akron Nathan Rourke vs. Bowling Green Greg Windham vs. Texas St. Syler Tettleton at EMU Derrius Vick vs. Norfolk State Cleve Bryant vs. Richmond*	2007-09 1985-87 2008 2018 2016 2013 2012 1968
	10. Most Game 1. 2. Seaso 1.	231 5 E 4 P 4 Q 4 T 4 Q 4 T 4 Q 4 Q 28	Bruce Porter Inchedowns Boo Jackson vs. Akron Nathan Rourke vs. Bowling Green Greg Windham vs. Texas St. Gyler Tettleton at EMU Derrius Vick vs. Norfolk State Leve Bryant vs. Richmond* Tyler Tettleton	2007-09 1985-87 2008 2018 2016 2013 2012 1968 2011
	10. Most Game 1. 2. Seaso 1. 2.	231 5 E 4 M 4 C 4 T 4 C 4 T 4 C 0 0 28 21	Bruce Porter Action Content of the second s	2007-09 1985-87 2008 2018 2016 2013 2012 1968 2011 2013
	10. Most Game 1. 2. Seaso 1. 2. 3.	231 <b>t Tou</b> 5 E 4 P 4 Q 4 1 4 Q 28 21 23	Bruce Porter Action Content of the second s	2007-09 1985-87 2008 2018 2016 2013 2012 1968 2011 2013 2013 2018
	10. Most Game 1. 2. Seaso 1. 2. 3. 4.	231 <b>5</b> E 4 P 4 C 4 T 4 C 4 T 4 C 28 21 23 20	Bruce Porter Action Content of the second s	2007-09 1985-87 2008 2018 2016 2013 2012 1968 2011 2013 2012 2013 2018 2009
	10. Most Game 1. 2. Seaso 1. 2. 3. 4. 5.	231 5 E 4 P 4 C 4 T 4 C 4 T 4 C 4 T 4 C 7 28 21 23 20 19	Bruce Porter Action Content of the second s	2007-09 1985-87 2008 2018 2016 2013 2012 1968 2011 2013 2012 2018 2009 2008
	10. Most Game 1. 2. Seaso 1. 2. 3. 4.	231 5 F 4 Tou 4 C 4 T 4 C 4 T 4 C 7 28 21 23 20 19 18	Bruce Porter Checkson vs. Akron Vathan Rourke vs. Bowling Green Greg Windham vs. Texas St. Gyler Tettleton at EMU Derrius Vick vs. Norfolk State Cleve Bryant vs. Richmond* Tyler Tettleton Tyler Tettleton Nathan Rourke Theo Scott Boo Jackson Tyler Tettleton	2007-09 1985-87 2008 2018 2016 2013 2012 1968 2011 2013 2018 2019 2008 2009 2008 2012
	10. Most Game 1. 2. Seaso 1. 2. 3. 4. 5.	231 5 E 4 P 4 C 4 T 4 C 4 T 4 C 4 T 4 C 7 28 21 23 20 19	Bruce Porter Action Content of the second s	2007-09 1985-87 2008 2018 2016 2013 2012 1968 2011 2013 2012 2018 2009 2008
	10. Most Game 1. 2. Seaso 1. 2. 3. 4. 5.	231 5 F 4 Tou 4 C 4 T 4 C 4 T 4 C 7 28 21 23 20 19 18	Bruce Porter Checkson vs. Akron Vathan Rourke vs. Bowling Green Greg Windham vs. Texas St. Gyler Tettleton at EMU Derrius Vick vs. Norfolk State Cleve Bryant vs. Richmond* Tyler Tettleton Tyler Tettleton Nathan Rourke Theo Scott Boo Jackson Tyler Tettleton	2007-09 1985-87 2008 2018 2016 2013 2012 1968 2011 2013 2018 2019 2008 2009 2008 2012
	10. Most Game 1. 2. Seaso 1. 2. 3. 4. 5. 6.	231 <b>5</b> E 4 P 4 C 4 C 4 C 4 C 28 21 23 20 19 18 18	Bruce Porter Action Content of the second s	2007-09 1985-87 2008 2018 2016 2013 2012 1968 2011 2013 2018 2019 2008 2009 2008 2012 2010
	10. Most Game 1. 2. Seaso 1. 2. 3. 4. 5. 6. 8.	231 <b>5</b> E 4 H 4 C 4 T 28 20 19 18 18 17 14	Bruce Porter Checkson vs. Akron Nathan Rourke vs. Bowling Green Greg Windham vs. Texas St. Syler Tettleton at EMU Derrius Vick vs. Norfolk State Cleve Bryant vs. Richmond* Tyler Tettleton Tyler Tettleton Tyler Tettleton Nathan Rourke Theo Scott Boo Jackson Tyler Tettleton Boo Jackson Nathan Rourke Sammy Shon	2007-09 1985-87 2008 2018 2016 2013 2012 1968 2011 2013 2018 2009 2008 2012 2010 2017 1981
	10. Most Game 1. 2. Seaso 1. 2. 3. 4. 5. 6. 8.	231 <b>t Tou</b> 5 F 4 P 4 C 4 T 4 C 4 T 4 C 4 T 4 C 19 18 18 17 14 14	Bruce Porter Checkson vs. Akron Nathan Rourke vs. Bowling Green Greg Windham vs. Texas St. Styler Tettleton at EMU Derrius Vick vs. Norfolk State Cleve Bryant vs. Richmond* Tyler Tettleton Tyler Tettleton Tyler Tettleton Nathan Rourke Theo Scott Boo Jackson Tyler Tettleton Boo Jackson Nathan Rourke Sammy Shon Cleve Bryant	2007-09 1985-87 2008 2018 2016 2013 2012 1968 2011 2013 2018 2009 2008 2012 2010 2017 1981 1968
	10. Most Game 1. 2. Seaso 1. 2. 3. 4. 5. 6. 8. 9.	231 <b>t Tou</b> 5 E 4 P 4 C 4 C 4 C 4 C 4 C 4 C 4 C 4 C	Bruce Porter Checkson vs. Akron Nathan Rourke vs. Bowling Green Greg Windham vs. Texas St. Syler Tettleton at EMU Derrius Vick vs. Norfolk State Cleve Bryant vs. Richmond* Tyler Tettleton Tyler Tettleton Tyler Tettleton Nathan Rourke Theo Scott Boo Jackson Tyler Tettleton Boo Jackson Nathan Rourke Sammy Shon	2007-09 1985-87 2008 2018 2016 2013 2012 1968 2011 2013 2018 2009 2008 2012 2010 2017 1981
	10. Most Game 1. 2. Seaso 1. 2. 3. 4. 5. 6. 8. 9. Caree	231 <b>t Tou</b> 5 E 4 P 4 C 4 C 4 C 4 C 4 C 4 C 4 C 4 C	Bruce Porter <b>Chchowns</b> Boo Jackson vs. Akron Vathan Rourke vs. Bowling Green Greg Windham vs. Texas St. Greg Windham vs. Texas St. Greg Bryant vs. Richmond* Tyler Tettleton Tyler Tettleton Tyler Tettleton Nathan Rourke Theo Scott Boo Jackson Tyler Tettleton Boo Jackson Nathan Rourke Sammy Shon Cleve Bryant Greg Windham	2007-09 1985-87 2008 2018 2016 2013 2012 1968 2011 2013 2018 2009 2008 2012 2010 2017 1981 1968
	10. Most Game 1. 2. Seaso 1. 2. 3. 4. 5. 6. 8. 9.	231 <b>t Tou</b> 5 E 4 P 4 C 4 C 4 C 4 C 4 C 4 C 4 C 4 C	Bruce Porter Checkson vs. Akron Nathan Rourke vs. Bowling Green Greg Windham vs. Texas St. Styler Tettleton at EMU Derrius Vick vs. Norfolk State Cleve Bryant vs. Richmond* Tyler Tettleton Tyler Tettleton Tyler Tettleton Nathan Rourke Theo Scott Boo Jackson Tyler Tettleton Boo Jackson Nathan Rourke Sammy Shon Cleve Bryant	2007-09 1985-87 2008 2018 2016 2013 2012 1968 2011 2013 2018 2009 2008 2012 2010 2017 1981 1968
	10. Most Game 1. 2. Seaso 1. 2. 3. 4. 5. 6. 8. 9. Caree	231 5 E 4 P 4 C 4 C 4 C 4 C 4 C 4 C 4 C 4 C 4 C 4 C	Bruce Porter <b>Chchowns</b> Boo Jackson vs. Akron Vathan Rourke vs. Bowling Green Greg Windham vs. Texas St. Greg Windham vs. Texas St. Greg Bryant vs. Richmond* Tyler Tettleton Tyler Tettleton Tyler Tettleton Nathan Rourke Theo Scott Boo Jackson Tyler Tettleton Boo Jackson Nathan Rourke Sammy Shon Cleve Bryant Greg Windham	2007-09 1985-87 2008 2018 2016 2013 2012 1968 2011 2013 2018 2009 2008 2012 2010 2017 1981 1968 2016
	10. Most Game 1. 2. Seaso 1. 2. 3. 4. 5. 6. 8. 9. Careet 1.	231 5 E 4 M 4 C 4 M 4 C 4 M 28 21 23 20 19 18 18 17 14 14 14 14 14 7 67	Bruce Porter Action Content of the second s	2007-09 1985-87 2008 2018 2016 2013 2012 1968 2011 2013 2018 2009 2008 2012 2010 2017 1981 1968 2016
	10. Most Game 1. 2. Seaso 1. 2. 3. 4. 5. 6. 8. 9. Careel 1. 2. 3. 4. 5. 6. 8. 9. Careel	231 5 E 4 M 4 Q 4 Q 4 Q 28 21 23 20 19 18 18 17 14 14 14 14 14 14 7 67 40 38	Bruce Porter Action Content of the second s	2007-09 1985-87 2008 2018 2016 2013 2012 1968 2011 2013 2018 2009 2008 2012 2010 2017 1981 1968 2016 2017 1981 1968 2016
	10. Most Game 1. 2. Seaso 1. 2. 3. 4. 5. 6. 8. 9. Careel 1. 2. 3. 4. 5. 6. 8. 9. Careel	231 5 E 4 M 4 Q 4 Q 4 Q 28 21 23 20 19 18 18 17 14 14 14 14 14 14 14 14 14 14	Bruce Porter Action Content of the second s	2007-09 1985-87 2008 2018 2016 2013 2012 1968 2011 2013 2018 2009 2008 2012 2010 2017 1981 1968 2016 2017 1981 1968 2016 2017 2017 1981 1968 2016
	10. Most Game 1. 2. Seaso 1. 2. 3. 4. 5. 6. 8. 9. Careee 1. 2. 3. 4. 5. 6. 8. 9. Careeta 1. 2. 3. 4. 5. 6. 8. 9. Careeta 1. 2. 3. 4. 5. 6. 8. 9. Careeta 5. 6. 7. 7. 7. 7. 7. 7. 7. 7. 7. 7	231 5 E 4 M 4 Q 4 Q 4 Q 28 21 23 20 19 18 18 17 14 14 14 14 14 14 14 14 14 14	Bruce Porter  Soo Jackson vs. Akron Vathan Rourke vs. Bowling Green Greg Windham vs. Texas St. (yler Tettleton at EMU Derrius Vick vs. Norfolk State Cleve Bryant vs. Richmond*  Tyler Tettleton Nathan Rourke Theo Scott Boo Jackson Cleve Bryant Greg Windham  Tyler Tettleton Nathan Rourke Boo Jackson Cleve Bryant Theo Scott	2007-09 1985-87 2008 2018 2016 2013 2012 1968 2011 2013 2011 2013 2018 2009 2008 2012 2010 2010 2017 1981 1968 2016 2017 1981 1968 2016 2017-07 981 1968 2016
	10. Most Game 1. 2. Seaso 1. 2. 3. 4. 5. 6. 8. 9. Careet 1. 2. 3. 4. 5. 6. 8. 9. 9. Careet 1. 2. 3. 4. 5. 6. 8. 9.	231 5 F 4 T 4 C 4 T 4 C 4 T 4 C 7 28 21 23 20 19 18 8 8 7 7 14 14 14 14 14 7 67 40 38 29 26 24	Bruce Porter  Soo Jackson vs. Akron Vathan Rourke vs. Bowling Green Greg Windham vs. Texas St. (yler Tettleton at EMU Derrius Vick vs. Norfolk State Cleve Bryant vs. Richmond*  Tyler Tettleton Nathan Rourke Theo Scott Boo Jackson Nathan Rourke Sammy Shon Cleve Bryant Greg Windham  Tyler Tettleton Nathan Rourke Boo Jackson Cleve Bryant Theo Scott Sammy Shon Cleve B	2007-09 1985-87 2008 2018 2016 2013 2012 1968 2011 2013 2013 2018 2009 2008 2012 2010 2017 2017 2017 1981 1968 2016 2017 1981 1968 2016 2017 1981 1968 2016
	10. Most Game 1. 2. Seaso 1. 2. 3. 4. 5. 6. 8. 9. Careet 1. 2. 3. 4. 5. 6. 7.	231 5 F 4 T 4 C 4 T 4 C 4 T 4 C 4 T 4 C 7 28 21 23 20 19 18 8 8 7 19 18 8 8 7 14 14 14 14 14 14 14 14 14 14 14 14 14	Bruce Porter Bruce Privation State Bruce Bryant vs. Richmond* Tyler Tettleton Nathan Rourke Theo Scott Bruce Bryant Bruck Bruc	2007-09 1985-87 2008 2018 2016 2013 2012 1968 2011 2013 2011 2013 2018 2009 2008 2012 2010 2017 1981 1968 2016 2017- <b>present</b> 2008-10 1967-69 2007-09 1978-81 1951-54
	10. Most Game 1. 2. Seaso 1. 2. 3. 4. 5. 6. 8. 9. Careel 1. 2. 3. 4. 5. 6. 8. 9. 9. Careel 1. 2. 8. 9.	231 5 F 4 T 4 C 4 T 4 C 4 T 4 C 4 T 4 C 5 F 6 T 7 T 4 T 10 10 10 10 10 10 10 10 10 10	Bruce Porter Bruce Pryset State Bruce Bryant vs. Richmond* Tyler Tettleton Nathan Rourke Theo Scott Bruce Bryant Bruck B	2007-09 1985-87 2008 2018 2016 2013 2012 1968 2011 2013 2012 2010 2017 2018 2009 2008 2012 2010 2017 1981 1968 2016 2017- <b>present</b> 2008-10 1967-69 2007-09 1978-81 1951-54 1951-54 1972-74
	10. Most Game 1. 2. Seaso 1. 2. 3. 4. 5. 6. 8. 9. Caree 1. 2. 3. 4. 5. 6. 8. 9. 9. Caree 1. 2. 8. 9. 9.	231 5 F 4 T 4 C 4 T 4 C 4 T 4 C 28 21 23 20 19 18 18 17 14 14 14 14 14 14 14 14 14 14	Bruce Porter Bruce	2007-09 1985-87 2008 2018 2016 2013 2012 1968 2011 2013 2012 2010 2017 2018 2009 2008 2012 2010 2017 1981 1968 2016 2017- <b>present</b> 2008-13 <b>2017-present</b> 2008-10 1967-69 2007-09 1978-81 1951-54 1972-74 1974-77
	10. Most Game 1. 2. Seaso 1. 2. 3. 4. 5. 6. 8. 9. Careel 1. 2. 3. 4. 5. 6. 8. 9. 9. Careel 1. 2. 8. 9.	231 5 F 4 T 4 C 4 T 4 C 4 T 4 C 4 T 4 C 5 F 6 T 7 T 4 T 10 10 10 10 10 10 10 10 10 10	Bruce Porter Bruce Pryset State Bruce Bryant vs. Richmond* Tyler Tettleton Nathan Rourke Theo Scott Bruce Bryant Bruck B	2007-09 1985-87 2008 2018 2016 2013 2012 1968 2011 2013 2012 2010 2017 2018 2009 2008 2012 2010 2017 1981 1968 2016 2017- <b>present</b> 2008-10 1967-69 2007-09 1978-81 1951-54 1951-54 1972-74
	10. Most Game 1. 2. Seaso 1. 2. 3. 4. 5. 6. 8. 9. Caree 1. 2. 3. 4. 5. 6. 8. 9. 9. Caree 1. 2. 8. 9. 9.	231 5 F 4 T 4 C 4 T 4 C 4 T 4 C 28 21 23 20 19 18 18 17 14 14 14 14 14 14 14 14 14 14	Bruce Porter Bruce	2007-09 1985-87 2008 2018 2016 2013 2012 1968 2011 2013 2012 2010 2017 2018 2009 2008 2012 2010 2017 1981 1968 2016 2017- <b>present</b> 2008-13 <b>2017-present</b> 2008-10 1967-69 2007-09 1978-81 1951-54 1972-74 1974-77

www.ohiobobcats.com

### **PASSING RECORDS**

### Completion Dercentage

		Percentage	
	e (min. 10 a		
1.	.900 (18-2	.,	2010
2.	.867 (10-1	at Kent State 3) Tyler Tettleton	2018
۷.	.007 (10-1	vs. Austin Peay	2013
3.	.857 (12-1	,	2015
		at Western Michigan	2018
4.	.833 (10-1		
_		vs. Kent State	2003
5.	.818 (9-11	) Dontrell Jackson vs. Akron	2001
	.818 (9-11		2001
	.010 () 11	vs. Kent State	2000
6.	.810 (17-2	1) Theo Scott	
		vs. Temple	2009
7.	.786 (22-2		
8.	760/10 1	vs. Buffalo 3) Dontrell Jackson	2009
0.	.769 (10-1	vs. Tennessee Tech	2000
9.	.767 (22-3		2000
		at Eastern Michigan	2013
60000	m (	-	
Jeaso	<b>264</b> 3 (267.	<b>attempts)</b> -415) Tyler Tettleton	2011
2.	.637 (158		2011
3.	.632 (117		1984
4.	.621 (228		2012
5.	.620 (230	, ,	2013
6.	.608 (149		2010
7.	.605 (133 .605 (185		1979
9.	.599 (164		2008 2018
10.	.592 (135		1990
<b>C</b>			
Laree	er (min. 20. 624 (734-1.	<b>) attempts)</b> .176) Tyler Tettleton	2000 2012
1. 2.	.604 (292-	, ,	2009-2013 2011-2015
3.	.586 (291-	,	2007-2009
4.	.574 (325		2017-present
5.	565 (334-	. ,	1979-83
6.	.561 (452		1978-81
7.	.556 (351		2009-2012
8. 9.	.554 (195 .553 (168		1974-77 2006-07
10.	.549 (231	,	1985-87
		Per Game	
	on (min. 5		2012
1. 2.	237.0 235.9	Tyler Tettleton Tyler Tettleton	2012 2011
2. 3.	233.9	Bruce Porter	1986
4.	219.3	Tyler Tettleton	2013
5.	215.1	Sammy Shon	1981
б.	209.9	Donny Harrison	1983
7.	196.2	Boo Jackson	2008
8.	<b>187.2</b>	Nathan Rourke	2018
9. 10.	186.9 180.7	Dennis Swearingen Derrius Vick	1985 2015
	er (min. 20		2015
1.	186.2	games) Tyler Tettleton	2009-2013
2.	178.3	Nathan Rourke	2017-present
3.	164.7	Boo Jackson	2008-10
4.	129.9	Theo Scott	2007-09
5.	172.0		1007 00
	123.8	Anthony Thornton	1987-90
6. 7	123.0	Sammy Shon	1978-81
7.	123.0 116.0	Sammy Shon Derrius Vick	1978-81 2011-2015
	123.0	Sammy Shon	1978-81

### **Most Interceptions Thrown**

Game	)		
1.	6	Steve Skiver vs. Penn State	1970
2.	5	Jeff Baker vs. Vanderbilt	1989
3.	4	16 Times	
		Last: Derrius Vick vs Buffalo	2015
Seaso	n		
1.	26	Dennis Swearingen	1985
2.	22	Steve Skiver	1970
3.	17	Boo Jackson	2010
	17	Sammy Shon	1981
5.	16	Donny Harrison	1983
6.	15	Anthony Thornton	1988
	15	Cleve Bryant	1967
8.	14	Bruce Porter	1986
	14	Sammy Shon	1980
10.	13	Anthony Thornton	1989
	13	Andy Vetter	1977
Caree			
1.	46	Sammy Shon	1978-81
2.	40	Anthony Thornton	1987-90
3.	38	Dennis Swearingen	1982-85
4.	29	Steve Skiver	1968-70
	29	Boo Jackson	2008-10
6.	28	Tyler Tettleton	2009-13
7.	27	Cleve Bryant	1967-69
8.	26	Donny Harrison	1979-83
9.	25	Austen Everson	2003-06
	25	Bill Frederick	1951-54
Mos	t Ya	rds Per Attempt	
		. 5 attempts)	
1.	22.3	Kareem Wilson vs. W. Michigan	1996
2.	16.0	Nathan Rourke vs. Bowling Green	2018
3.	15.4	Theo Scott vs. Temple	2009
4.	15.0	Tyler Tettleton vs. ULM	2012

۷.	10.0	Nathan Hourke VS. Downing Green
3.	15.4	Theo Scott vs. Temple
4.	15.0	Tyler Tettleton vs. ULM
5.	14.7	Fred Ray vs. E. Michigan
6.	14.5	Dontrell Jackson vs. W. Michigan
7.	14.2	Nathan Rourke at Kent State
	14.2	Tyler Tettleton vs. APSU
9.	14.0	Ryan Hawk vs. Kent St.
	14.0	Dontrell Jackson vs. Miami
Seaso	n (mi	n. 75 attempts)
1.	8.9	Nathan Rourke
	8.9	Bob Babbitt
3.	7.9	Tyler Tettleton

#### 3. 4. 7.7 Tyler Tettleton 7.7 Tyler Tettleton 012 Boo Jackson 7.7 011 7.7 Boo Jackson 986 7.7 Ryan Hawk 013 7.7 Andy Vetter 981 10. 7.6 Bob Babbitt 983 Career (min. 200 attempts) 800 1. 8.2 Nathan Rourke )18 2. 985

2006-07

www.ohiobobcats.com

2.	7.8	Tyler Tettleton
3.	7.7	Boo Jackson
4.	7.2	Brad Bower
	7.2	Andy Vetter
6.	6.9	Bill Frederick
7.	6.8	Theo Scott
8.	6.7	Sammy Shon
	6.7	Cleve Bryant
10.	6.6	Dontrell Jackson

# OMO BOELATS FOOTSALL

### **Most Yards Per Completion**

	•	3 completions)	
1.		Kareem Wilson vs. E. Michigan	1998
2.		Austen Everson vs. Kentucky	2004
3.	30.2	Kareem Wilson vs. Kansas St.	1997
4.	29.5	Austen Everson vs. UCF	2003
5.		Dontrell Jackson vs. W. Michigan	2000
6.		Kareem Wilson vs. W. Michigan	1996
7.	25.5	Bob Babbitt vs. Iowa St.	1962
8.	25.0	Kareem Wilson vs. Kent St.	1995
9.	24.1	Nathan Rourke vs. Bowling Green	2018
	24.1	Cleve Bryant vs. Kansas	1967
Seaso	on (mii	n. 50 completions)	
1.	17.7	Bob Babbitt	1962
2.	17.0	Cleve Bryant	1967
3.	16.3	Dontrell Jackson	2000
4.	16.2	Rich Bevly	1973
5.	15.6	Cleve Bryant	1968
6.	15.4	Rich Bevly	1972
7.	15.9	Austen Everson	2006
8.	14.8	Nathan Rourke	2018
	14.8		1988
10.	14.3	Dontrell Jackson	1999
Caree	er (min	. 100 completions)	
1.	16.7		1995-98
2.	15.5	Bill Frederick	1951-54
3.	15.2		1972-74
4.	15.1	,	1967-69
5.	14.3		2017-present
	14.0		1968-70
7.	13.9		1999-02
8.	13.0	,	1963-65
	13.0		1974-77
	13.0	Brad Bower	2006-07

### **Highest Passing Efficiency**

2002

2000

2018

2013 2003

1999

2018

1962

2011

2013

2012

2010

2008

2003

1977

1961

2017-present

2009-13

2006-07 1974-77

1951-54

1978-81

1967-69

1999-02

2007-2009

2008-2010

Seaso	n (min. 2	75 attempts)	
1.	156.3	Nathan Rourke	2018
2.	148.6	Tyler Tettleton	2011
3.	141.2	Tyler Tettleton	2012
4.	139.4	Bob Babbitt	1962
5.	138.8	Tyler Tettleton	2013
6.	137.8	Boo Jackson	2008
7.	136.6	JD Sprague	2015
8.	133.5	Derrius Vick	2015
9.	136.2	Boo Jackson	2010
10.	132.9	Nathan Rourke	2017

Caree	r (min. 2	00 attempts)	
1.	144.3	Nathan Rourke	2017-present
2.	141.6	Tyler Tettleton	2009-13
3.	136.2	Boo Jackson	2008- 10
4.	134.0	Derrius Vick	2011-2015
5.	126.1	Theo Scott	2007-09
6.	119.9	Andy Vetter	1974-77
7.	117.7	Brad Bower	2006-07
8.	114.5	Fred Ray	2000-03
9.	113.7	Ryan Hawk	2003-04
10.	112.6	Donny Harrison	1979-83



99.6 Brad Bower

10.

# OMO BOSENTS FOOTBALL

Pass	ing Le	aders by Class	
Fresh	men*		
1.	949	Anthony Thornton	1987
2.	745	Dontrell Jackson	1999
3.	657	Kareem Wilson	1995
4.	491	Austen Everson	2003
5.	208	Dennis Swearingen	1982
Sopho	omores		
1.	3,302	Tyler Tettleton	2011
2.	2,203	Nathan Rourke	2017
2.	1,336	Sammy Shon	1979
3.	1,162	Anthony Thornton	1988
4.	1,157	Cleve Bryant	1967
Junio	rs		
1.	2,844	Tyler Tettleton	2012
2.	2,434	Nathan Rourke	2018
3.	2,355	Boo Jackson	2008
4.	1,855	Tom Dubs	1991
5.	1,527	Sammy Shon	1980
Senio	rs		
1.	2,851	Tyler Tettleton	2013
1.	2,366	Sammy Shon	1981
2.	2,309	Donny Harrison	1983
3.	2,281	Bruce Porter	1986
4.	2,258	Theo Scott	2009
*Freshr	nan were	not eligible for varsity competition until	1972.
Long	gest P	assing Play	

	gesera	soning i nay	
1.	98 (TD)	Tom Dubs to Richard Hill	
		vs. Kent State	1991
2.	89 (TD)	Austen Everson to Scott Mayle	
		vs. Kentucky	2004
3.	83 (TD)	Austen Everson to Anthony Hackett	
		vs. Miami	2003
4.	80 (TD)	Derrius Vick to Donte Foster	
		vs. East Carolina	2013
	80 (TD)	Tyler Tettleton to Chase	
		Cochran at EMU	2013
	80 (TD)	Ryan Hawk to Scott Mayle	
		vs. Iowa State	2003
	80 (TD)	Ryan Hawk to Scott Mayle	
		vs. Buffalo	2003
7.	79 (TD)	Tyler Tettleton to Donte' 2012	
		Foster vs. EMU	
8.	78 (TD)	Tyler Tettleton to LaVon Brazill	
		vs. Akron	2011
9.	77 (TD)	Boo Jackson to Chris Garrett	
		vs. Central Michigan	2008
10.	76 (TD)	Nathan Rourke to Papi White	
		vs. Bowling Green	2018
	76	Cleve Bryant to Todd Snyder	
	-	vs. Miami	1967

Annual	Leaders							
Year	Player	Yards	Comp.	Att.	Pct.	TD	INT	Effic.
1950	Tom Anderson	633	42	111	47.8	6	12	82.0
1951	Larry Lawrence	407	33	95	34.7	2	8	60.8
1952	Bill Frederick	845	49	115	42.6	8	11	108.2
1953	Bill Frederick	627	45	89	50.6	8	11	114.7
1954	Bill Frederick	404	27	68	39.7	5	2	108.0
1955	Don McBride	499	42	76	55.3	1	4	104.2
1956	Records Incomplete							
1957	Records Incomplete							
1958	Records Incomplete							
1959	Records Incomplete	554	28		50.0	4	1	155.0
1960 1961	Dave Wagner Bob Babbitt	573	20 41	55 75	50.9 54.7	4 3	1 1	155.9 129.4
1962	Bob Babbitt	1,010	57	113	50.4	9	7	129.4
1963	Wes Danyo	635	42	108	38.9	2	8	79.6
1964	Larry Bainter	443	30	79	38.0	2	3	85.8
1965	Sam Fornsaglio	305	26	51	51.0	3	3	108.9
1966	Ron Delucca	655	44	111	39.6	6	6	96.2
1967	Cleve Bryant	1,157	68	180	37.8	8	15	89.8
1968	Cleve Bryant	1,524	98	200	49.0	14	5	131.1
1969	Steve Skiver	749	47	109	43.1	2	7	94.1
1970	Steve Skiver	1,417	107	229	46.7	8	22	91.0
1971	Dave Juenger	922	80	163	49.1	8	6	105.4
1972	Rich Bevly	865	56	132	42.4	9	10	104.8
1973	Rich Bevly	1,007	62	147	42.2	6	7	103.7
1974	Rich Bevly	1,001	71	173	41.0	5	6	92.2
1975 1976	Rick Lilienthal	1,045 877	87 71	198 135	43.9 52.6	4 7	9 10	85.8 109.5
1976	Andy Vetter Andy Vetter	1,548	116	202	52.0 57.4	10	10	109.5
1977	Mike Scimea	483	40	93	43.0	2	9	74.4
1978	Sammy Shon	1,336	133	220	60.5	4	11	107.5
1980	Sammy Shon	1,550	135	235	55.7	5	14	107.5
1981	Sammy Shon	2,366	175	320	54.7	14	17	120.6
1982	Donny Harrison	1,308	114	198	57.6	7	8	116.7
1983	Donny Harrison	2,309	203	357	56.9	10	16	111.5
1984	Dennis Swearingen	1,211	117	185	63.2	4	9	115.6
1985	Dennis Swearingen	2,056	195	383	50.9	13	26	93.6
1986	Bruce Porter	2,281	216	383	56.4	13	14	110.3
1987	Anthony Thornton	949	75	180	41.7	1	3	84.5
1988	Anthony Thornton	1,162	78	187	41.7	4	15	84.9
1989	Anthony Thornton	1,502	120	234	51.3	6	13	102.6
1990	Anthony Thornton Tom Dubs	1,586	135	228	59.2	6	9 10	118.4
1991 1992	Tom Dubs	1,855 712	144 57	264 139	54.5 41.0	6 5	10	113.5 90.1
1992	D.R. Robinson	844	81	139	41.0 54.7	3	4	101.2
1994	Sam Vink	944	90	195	46.2	4	11	82.3
1995	Kareem Wilson	657	48	130	36.9	3	6	77.8
1996	Kareem Wilson	567	38	90	44.2	7	2	116.4
1997	Kareem Wilson	369	14	54	25.9	3	2	94.3
1998	Kareem Wilson	512	26	71	36.6	4	6	98.9
1999	Dontrell Jackson	745	52	113	46.0	6	3	113.6
2000	Dontrell Jackson	881	54	119	45.4	8	8	116.3
2001	Dontrell Jackson	559	44	83	53.0	2	3	110.3
2002	Fred Ray	712	56	100	56.0	5	2	128.3
2003	Ryan Hawk	765	49	100	49.0	4	3	120.5
2004	Ryan Hawk	1,585	137	262	52.3	10	6	111.1
2005 2006	Austen Everson Austen Everson	1,151 1,356	105 253	220 137	47.7 54.2	4 7	11 8	87.7 102.0
2000	Brad Bower	1,766	127	345	54.2 54.7	11	10	102.0
2007	Boo Jackson	2,355	127	306	60.5	19	10	137.8
2008	Theo Scott	2,369	185	300	57.8	20	11	128.5
2005	Boo Jackson	1,897	149	245	60.8	18	17	136.2
2010	Tyler Tettleton	3,302	267	415	64.3	28	10	148.6
2012	Tyler Tettleton	2,844	228	367	62.1	18	4	141.2
2013	Tyler Tettleton	2,851	230	371	62.0	21	12	138.8
2014	JD Sprague	1,236	98	202	48.5	3	5	99.9
2015	Derrius Vick	1,807	158	248	63.7	10	6	133.4
2016	Greg Windham	1,895	161	297	54.2	14	8	118.0
2017	Nathan Rourke	2,203	161	292	55.1	17	7	132.9
2018	Nathan Rourke	2,434	164	274	59.9	23	8	156.3



#BleedGreen

### **PASSING RECORDS**

### **RECEIVING RECORDS**

# R BØWL

Donte' Foster concluded his career by catching 69 passes for 1,018 yards and seven touchdowns. He is just the second player in school history to surpass 1,000 yards receiving in one year.

### **Most Receptions**

Game	2			
1.	14	Tay	lor Price vs. Wyoming	2008
2.	12	Chr	is Jackson vs. Miami	2004
	12	Cyle	Feldman vs. C. Michigan	1986
	12	Bob	by Cameron vs. Kent St.	1986
	12	Tod	d Snyder vs. Minnesota	1969
б.	11	Dor	nte' Foster at EMU	2013
	11	Dor	nte' Foster vs. Kent State	2012
	11	Tom	n Compernolle vs. N. Illinois	1986
	11	Eddi	e Washington vs. Bowling Green	1983
	11	Dav	e Juenger vs. W. Michigan	1970
	11	Tod	d Snyder vs. Richmond	1968
	11	Tod	d Snyder vs. Dayton	1968
Seaso	n			
1.		74	LaVon Brazill	2011
2.		69	Donte' Foster	2013
3.		68	Eddie Washington	1983
4.		65	Sebastian Smith	2015
5.		62	Papi White	2018
		62	Todd Snyder	1969
7.		61	Tom Compernolle	1986
8.		59	Donte' Foster	2012
9.		56	Taylor Price	2009
10.		55	Sebastian Smith	2016
Caree	r			
1.		189	LaVon Brazill	2007-11
2.		167	Donte' Foster	2010-13
3.		163	Sebastian Smith	2012-16
4.		161	Papi White	2014-18
5.		145	Taylor Price	2006-09
б.		144	Tom Compernolle	1983-86
7.		140	Todd Snyder	1967-69
8.		127	Eddie Washington	1980-83
9.		107	Scott Mayle	2002-06
10.		105	Mark Geisler	1976-79

### **Most Yards Gained**

Most	Yaro	ls Gained	
Game			
1.	214	Todd Snyder vs. Richmond	1968
2.	203	Todd Snyder vs. Dayton	1968
3.	176	Tom Compernolle vs. N. Illinois	1986
4.	175	Chris Jenkins vs. W. Michigan	1993
5.	169	Jim Albert vs. Iowa State	1962
6.	165	LaVon Brazill vs. Temple	2011
	165	Dave Juenger vs. W. Michigan	1970
8.	164	Donte' Foster vs. E. Michigan	2012
	164	Todd Snyder vs. Kansas	1967
10.	162	Chase Cochran vs. ULM	2012
Seasor	n		
1.	1,146	LaVon Brazill	2011
2.	1,018	Donte' Foster	2013
3.	987	Papi White	2018
4.	900	Sebastian Smith	2016
5.	866	Eddie Washington	1983
6.	863	Richard Hill	1991
7.	835	Todd Snyder	1969
8.	784	Taylor Price	2009
9.	777	Todd Snyder	1968
	777	Sebastian Smith	2015
Career		D 111/1 1	
1.	2,620	Papi White	2014-18
2.	2,511	LaVon Brazill	2007-11
3.	2,241	Todd Snyder	1967-69
4.	2,180		2010-13
5.	2,137		2011-16
6.	2,019	,	2006-09
7.	1,847	Scott Mayle	2002-06
8.	1,761	Eddie Washington	1980-83
9.	1,620	Tom Compernolle	1983-86
10.	1,509	Chase Cochran	2011-14
Most	Rec	eptions Per Game	
Seasor	ı (min.	5 games)	
1.	6.20	Todd Snyder	1969
2.	6.18		1983
3.	6.10	Tom Compernolle	1986
4.	5.33	Bob Allen	1970
5.	5.31	Donte' Foster	2013
6.	5.28	LaVon Brazill	2011
7.	5.11	Dave Juenger	1970
8.	4.90	Donte' Foster	2012
9.	4.80	Papi White	2018
10.	4.60	Todd Snyder	1968
Career	(min	20 games)	
1.	4.67	-	1967-69
2.	3.8	,	2007-11
3.	3.74		2007-11
3. 4.	3.5		1969-71
4. 5.	3.3		1969-71
5. 6.	3.28	•	2011-16
о. 7.	3.20		2011-16 2010-13
7. 8.	3.22		2010-13
o. 9.	2.89		1980-83
10.	2.87	7 Taylor Price	2006-09

# 

### **Most Touchdowns**

Game			
1.		e' Foster vs. Miami	2013
		Price vs. Akron	2013
		Juenger vs. Toledo	1972
		Snyder vs. Minnesota	1969
		Snyder vs. Richmond	1968
	J louu	Shyder vs. mennond	1500
Seaso	on		
1.	11 La\	on Brazill	2011
2.	9 Pap	oi White	2018
	9 Ter	rence McCrae	2010
	9 Ter	rence McCrae	2009
	9 And	drew Mooney#	2007
6.	8 Doi	nte' Foster	2012
		d Snyder	1969
8.		Houmard	1968
		Sawchik	1953
		nte' Foster	2013
	7 Seb	astian Smith	2015
Caree	r		
1.	21 Do	nte' Foster	2010-13
2.	19 Pap	oi White	2014-18
	19 Ter	rence McCrae	2007-10
4.	18 La\	/on Brazill	2007-11
5.		ld Snyder	1967-69
6.	,	lor Price	2006-09
7.		astian Smith	2011-16
8.		drew Mooney#	2007-08
		n Compernolle	1983-86
10.		tt Mayle	2002-06
	11 Lou	ı Sawchik	1951-53
# Tia	ht End		
,		Den Catal	
		Per Catch	
	on (min. 10	-	10(2
1. 2.	21.71	Jim Albert	1962 1977
2. 3.	21.58	John Summers	
3. 4.	21.18 21.10	Raynald Ray Chase Cochran	1999 2014
4. 5.	20.60	Scott Mayle	2014
5. 6.	20.00	Raynald Ray	2003
7.	20.33	Wally Duemer	1951
8.	19.89	Cleveland Moutry	1972
9.	19.66	Todd Snyder	1967
10.	19.32	Mike Green	1907
-			
Caree	<b>r (min. 25</b> 21.95	catches) Raynald Ray	1007.00
2.	19.45	Cleveland Moutry	1997-00 1972
2. 3.	19.45	Cleveland Moury Chase Cochran	2011-14
3. 4.	18.67	Ken Smith	1960-62
4. 5.	17.59	Byron Cross	1900-02
5. 6.	17.46	Jay Maupin	1965-67
7.	17.26	Scott Mayle	2002-06
8.	17.11	Richard Hill	1990-91
9.	16.66	Lou Sawchik	1952-53
10.	16.59	Jim Albert	1961-63



# OMO BOERTS FOOTBALL

### **RECEIVING RECORDS**

'eshn	1en*		
1.	25	Scott Mayle	2003
2.	22	Riley Dunlop	2008
3.	21	A.J. Ouellette	2014
4.	19	Robert Henton	1981
-	nores		
1.	46	Dave Juenger	1970
2.	42	Mark Geisler	1977
3. 4.	39 36	Chris Jackson Tom Compernolle	2004 1984
4. 5.	33	Scott Mayle	2004
5.	55	Scott marie	2001
niors	5		
1.	65	Sebastian Smith	2015
2.	59	Donte' Foster	2012
3.	53	LaVon Brazill	2009
4.	51	Taylor Price	2008
5.	50	Bobby Cameron	1986
enior			
1.	<b>&gt;</b> 74	LaVon Brazill	2011
1. 2.	68	Eddie Washington	1983
2. 3.	63	Donte' Foster	2013
4.	62	Papi White	2013
	62	Todd Snyder	1969
ecei	ving	Leaders by Class - Yard	S
eshn	nen*		
1.	515	Scott Mayle	2003
2.	325	Robert Henton	1981
3.	323	Papi White	2015
4.	278	Riley Dunlop	2008
5.	186	Pat Welsh	1984
nhor	noros		
י <b>טוועי</b> 1.	nores 629	Todd Snyder	1967
2.	583	Scott Mayle	2004
3.	540	Dave Juenger	1970
4.	489	Mark Geisler	1977
5.	459	Tom Compernolle	1984
niors	5		
1.	777	Todd Snyder	1968
2	777	Sebastain Smith	2015
2.	702	LaVon Brazill	2009
3. 4.	699 694	Robert Allen	1970 2008
4.	094	Taylor Price	2008
nior	5		
1.	1,146	LaVon Brazill	2011
2.	1,018	Donte' Foster	2013
3.	987	Papi White	2018
3.	872	Sebastian Smith	2016
4.	866	Eddie Washington	1983

ual	Leaders (sorted by receptions) Player	Rec.	Yards	Avg.	TDs
	Nick Fogoros	16	177	11.1	1
	Gene Nuxhall	21	236	11.2	0
	Lou Sawchik	27	472	17.5	4
	Lou Sawchik	32	511	16.0	7
	Dave Lundberg	8	90	11.2	1
	James Krager	16	235	14.7	0
	Records Incomplete				
	Records Incomplete				
	Records Incomplete				
	Records Incomplete				
	Bob Harrison	11	153	13.9	1
	John Trevis	16	258	16.1	3
	Ron Curtis	17	286	16.8	5
	Jim Albert	13	186	14.3	2
	Jim Dorna	15	162	10.8	1
	Glenn Hill	14 26	201 447	14.4 17.2	0 3
	Jay Maupin Todd Snyder	20 32	629	17.2	3 4
	Todd Snyder	46	777	16.9	3
	Todd Snyder	62	835	13.5	8
	Bob Allen	48	699	14.6	4
	Bob Allen	37	485	13.1	5
	Dave Juenger	32	508	15.9	6
	Mike Green	22	425	19.3	3
	Rick Lilienthal	22	315	14.3	1
	Mike Green	50	642	12.8	3
	John Barrington	20	211	10.6	2
	Nigel Turpin	46	624	13.6	2
	Mark Geisler	25	244	9.8	1
	Tony Carifa	45	380	8.4	1
	Tony Carifa	46	427	9.3	1
	Shawn Silcott	39	573	14.7	2
	Eddie Washington	37	524	14.2	2
	Eddie Washington	68	866	12.7	5
	Tom Compernolle	36 46	459 524	12.8 11.4	2
	Tom Compernolle Tom Compernolle	40 61	626	10.3	4
	Cyle Feldman	21	302	14.4	4
	Byron Cross	20	342	17.1	2
	Jim Swanson	37	503	13.6	1
	Gerald Harris	33	497	15.1	2
	Richard Hill	49	863	17.6	3
	Chris Jenkins	38	550	14.5	5
	Courtney Burton	31	366	11.8	3
	Dewight Pickens	27	236	8.7	2
	Shawn Smith	8	192	24.0	1
	Damion Maxwell	17	184	10.8	2
	Damion Maxwell	7	180	25.7	1
	Damion Maxwell	14	194	13.9	1
	Raynald Ray	22	466	21.2	4
	Raynald Ray	15	308	20.5	3
	Joe Mohler Stafford Owens	21	269	12.8	2
	Anthony Hackett	17 26	259	15.2 17.4	2 2
	Chris Jackson	20 39	452 390	17.4	2
	Scott Mayle	21	338	16.1	3
	Kalvin McRae	29	280	9.7	1
	Andrew Mooney	34	498	14.6	9
	Taylor Price	51	694	13.6	5
	Taylor Price	56	784	14.0	5
	Terrence McCrae	35	505	14.4	9
	LaVon Brazill	74	1,146	15.5	10
	Donte' Foster	59	659	11.2	8
	Donte' Foster	69	1,018	14.8	7
	Sebastian Smith	31	385	12.4	2
	Sebastian Smith	65	777	12.0	7
	Sebastian Smith	55	900	16.4	4
	Papi White	36	631	17.5	3
	Papi White	62	987	15.9	9
		~~	207		,



### **TOTAL OFFENSE**

### Most Yards Gained

		Gained	
Game	-		
1.		eg Windham vs. Texas St.	2016
2.		o Jackson vs. CMU	2008
3.		nmy Shon vs. E. Michigan	1980
4.		eo Scott vs. Temple	2009
5.		nny Harrison vs. Kent St.	1983
6. 7.	,	er Tettleton at EMU 111y Harrison vs. Bowling Green	2013 1983
7. 8.		Sprague vs. Bowling Green	2014
9.		er Tettleton vs. Penn State	2014
).		er Tettleton vs. Rutgers	2012
Seaso		er rettieton vo. nutgero	2011
1.	3,960	Tyler Tettleton	2011
2.	3,294	Nathan Rourke	2018
3.	3,115	Nathan Rourke	2017
4.	3,088	Tyler Tettleton	2012
5.	2,875	Tyler Tettleton	2013
6.	2,688	Boo Jackson	2008
7.	2,643	Sammy Shon	1981
8.	2,403	Theo Scott	2009
9.	2,388	Donny Harrison	1983
10.	2,301	Greg WIndham	2016
Caree	er		
1.	10,027	Tyler Tettleton	2009-13
2.	6,753	Anthony Thornton	1987-90
3.	6,404	Nathan Rourke	2017-present
4.	6,262	Sammy Shon	1978-81
5.	5,702	Kareem Wilson	1995-98
6.	5,145	Boo Jackson	2008-10
7.	4,946	Cleve Bryant	1967-69
8.	4,653	Dontrell Jackson	1999-02
9. 10.	4,398	Kalvin McRae Austen Everson	2004-07
10.	4,372	Austern Everson	2003-06
		-	
Mos	st Plays		
Mos Game	st Plays •	5	
	e	• 11 ny Harrison vs. Bowling Green	1983
<b>Game</b> 1. 2.	2 79 Dor 72 JD		1983 2014
Game 1. 2. 3.	e 79 Dor 72 JD 71 Der	ny Harrison vs. Bowling Green Sprague vs. Bowling Green nnis Swearingen vs. Ball St.	2014 1985
<b>Game</b> 1. 2. 3. 4.	e 79 Dor 72 JD 71 Der 63 An	nny Harrison vs. Bowling Green Sprague vs. Bowling Green nnis Swearingen vs. Ball St. dy Vetter vs. Kent St.	2014 1985 1977
Game 1. 2. 3. 4. 5.	2 79 Dor 72 JD 71 Der 63 An 61 Bru	ny Harrison vs. Bowling Green Sprague vs. Bowling Green nnis Swearingen vs. Ball St. dy Vetter vs. Kent St. ce Porter vs. W. Michigan	2014 1985 1977 1986
Game 1. 2. 3. 4. 5. 6.	e 79 Dor 72 JD 71 Der 63 An 61 Bru 60 Bru	nny Harrison vs. Bowling Green Sprague vs. Bowling Green nnis Swearingen vs. Ball St. dy Vetter vs. Kent St. ce Porter vs. W. Michigan ce Porter vs. C. Michigan	2014 1985 1977 1986 1986
Game 1. 2. 3. 4. 5.	e 79 Dor 72 JD 71 Der 63 An 61 Bru 60 Bru 59 The	nny Harrison vs. Bowling Green Sprague vs. Bowling Green nnis Swearingen vs. Ball St. dy Vetter vs. Kent St. ce Porter vs. W. Michigan ce Porter vs. C. Michigan eo Scott vs. Tennessee	2014 1985 1977 1986 1986 2009
Game 1. 2. 3. 4. 5. 6. 7.	e 79 Dor 72 JD 71 Der 63 An 61 Bru 60 Bru 59 The 59 Der	nny Harrison vs. Bowling Green Sprague vs. Bowling Green nnis Swearingen vs. Ball St. dy Vetter vs. Kent St. ce Porter vs. W. Michigan ce Porter vs. C. Michigan 20 Scott vs. Tennessee nnis Swearingen vs. Bowling Green	2014 1985 1977 1986 1986 2009 1985
Game 1. 2. 3. 4. 5. 6.	79         Dor           72         JD           71         Der           63         An           61         Bru           60         Bru           59         The           59         Der           55         Bor	nny Harrison vs. Bowling Green Sprague vs. Bowling Green nnis Swearingen vs. Ball St. dy Vetter vs. Kent St. ce Porter vs. W. Michigan ce Porter vs. C. Michigan eo Scott vs. Tennessee nnis Swearingen vs. Bowling Green o Jackson vs. Northwestern	2014 1985 1977 1986 1986 2009 1985 2008
Game 1. 2. 3. 4. 5. 6. 7. 9.	2 79 Dor 72 JD 71 Der 63 An 61 Bru 60 Bru 59 Der 55 Dor 55 Dor	nny Harrison vs. Bowling Green Sprague vs. Bowling Green nnis Swearingen vs. Ball St. dy Vetter vs. Kent St. ce Porter vs. W. Michigan ce Porter vs. C. Michigan 20 Scott vs. Tennessee nnis Swearingen vs. Bowling Green	2014 1985 1977 1986 1986 2009 1985
Game 1. 2. 3. 4. 5. 6. 7. 9. Seaso	2 79 Dor 72 JD 71 Der 63 An 61 Bru 60 Bru 59 Der 59 Der 55 Dor 55 Dor 55 Dor	ny Harrison vs. Bowling Green Sprague vs. Bowling Green nnis Swearingen vs. Ball St. dy Vetter vs. Kent St. ce Porter vs. W. Michigan ce Porter vs. C. Michigan 20 Scott vs. Tennessee nis Swearingen vs. Bowling Green o Jackson vs. Northwestern nny Harrison vs. Kent St.	2014 1985 1977 1986 1986 2009 1985 2008 1983
Game 1. 2. 3. 4. 5. 6. 7. 9. Seaso 1.	2 79 Dor 72 JD 71 Der 63 An 61 Bru 60 Bru 59 The 59 Der 55 Dor 55 Dor 55 Dor 57 Dor 581 1	ny Harrison vs. Bowling Green Sprague vs. Bowling Green nnis Swearingen vs. Ball St. dy Vetter vs. Kent St. ce Porter vs. W. Michigan ce Porter vs. C. Michigan eo Scott vs. Tennessee nnis Swearingen vs. Bowling Green J Jackson vs. Northwestern nny Harrison vs. Kent St.	2014 1985 1977 1986 2009 1985 2008 1983 2011
Game 1. 2. 3. 4. 5. 6. 7. 9. Seaso 1. 2.	2 79 Dor 72 JD 71 Der 63 An 61 Bru 60 Bru 59 Der 55 Bor 55 Dor 55 Dor 55 Dor 55 Dor 55 Dor 55 Dor 55 Dor 55 Dor 581 1	ny Harrison vs. Bowling Green Sprague vs. Bowling Green nnis Swearingen vs. Ball St. dy Vetter vs. Kent St. ce Porter vs. W. Michigan ce Porter vs. C. Michigan eo Scott vs. Tennessee nnis Swearingen vs. Bowling Green o Jackson vs. Northwestern nny Harrison vs. Kent St. Donny Harrison	2014 1985 1977 1986 2009 1985 2008 1983 2011 1983
Game 1. 2. 3. 4. 5. 6. 7. 9. Seaso 1.	2 79 Dor 72 JD 71 Der 63 An 61 Bru 60 Bru 59 Der 55 Dor 55 Dor 55 Dor 55 Dor 581 1 528 1 487 1	nny Harrison vs. Bowling Green Sprague vs. Bowling Green nnis Swearingen vs. Ball St. dy Vetter vs. Kent St. ce Porter vs. W. Michigan ce Porter vs. C. Michigan eo Scott vs. Tennessee nnis Swearingen vs. Bowling Green o Jackson vs. Northwestern nny Harrison vs. Kent St. Fyler Tettleton Donny Harrison Fyler Tettleton	2014 1985 1977 1986 2009 1985 2008 1983 2011 1983 2012
Game 1. 2. 3. 4. 5. 6. 7. 9. Seaso 1. 2. 3.	2 79 Dor 72 JD 71 Der 63 An 61 Bru 60 Bru 59 The 59 Der 55 Dor 55 Do 55 Do 55 Do 581 1 528 1 487 1	nny Harrison vs. Bowling Green Sprague vs. Bowling Green nnis Swearingen vs. Ball St. dy Vetter vs. Kent St. ce Porter vs. W. Michigan ce Porter vs. C. Michigan eo Scott vs. Tennessee nnis Swearingen vs. Bowling Green o Jackson vs. Northwestern nny Harrison vs. Kent St. Syler Tettleton Donny Harrison Fyler Tettleton Dennis Swearingen	2014 1985 1977 1986 2009 1985 2008 1983 2011 1983 2012 1985
Game 1. 2. 3. 4. 5. 6. 7. 9. Seaso 1. 2. 3. 5. 5.	2 79 Dor 72 JD 71 Der 63 An 61 Bru 60 Bru 59 The 59 Der 55 Dor 55 Dor 55 Dor 55 Dor 581 1 528 1 487 1 487 1 487 1	nny Harrison vs. Bowling Green Sprague vs. Bowling Green nnis Swearingen vs. Ball St. dy Vetter vs. Kent St. ce Porter vs. W. Michigan ce Porter vs. C. Michigan eo Scott vs. Tennessee nnis Swearingen vs. Bowling Green o Jackson vs. Northwestern nny Harrison vs. Kent St. Eyler Tettleton Donny Harrison Fyler Tettleton Dennis Swearingen Sammy Shon	2014 1985 1977 1986 2009 1985 2008 1983 2011 1983 2012 1985 1981
Game 1. 2. 3. 4. 5. 6. 7. 9. Seaso 1. 2. 3. 5. 6. 5. 6.	2 79 Dor 72 JD 71 Der 63 An 61 Bru 60 Bru 59 The 59 Der 55 Dor 55 Dor 55 Dor 55 Dor 581 1 528 1 487 1 487 1 487 1 487 1	nny Harrison vs. Bowling Green Sprague vs. Bowling Green nnis Swearingen vs. Ball St. dy Vetter vs. Kent St. ce Porter vs. W. Michigan ce Porter vs. C. Michigan eo Scott vs. Tennessee nnis Swearingen vs. Bowling Green o Jackson vs. Northwestern nny Harrison vs. Kent St. Fyler Tettleton Donny Harrison Fyler Tettleton Dennis Swearingen Sammy Shon Nathan Rourke	2014 1985 1977 1986 2009 1985 2008 1983 2011 1983 2012 1985 1981 2017
Game 1. 2. 3. 4. 5. 6. 7. 9. Seaso 1. 2. 3. 5. 6. 7. 9.	2 79 Dor 72 JD 71 Der 63 An 61 Bru 60 Bru 59 Der 55 Do 55 Do 55 Do 55 Do 581 1 588 1 487 1 487 1 487 1 487 1 487 1 487 2	nny Harrison vs. Bowling Green Sprague vs. Bowling Green nnis Swearingen vs. Ball St. dy Vetter vs. Kent St. cce Porter vs. W. Michigan cce Porter vs. C. Michigan eo Scott vs. Tennessee nis Swearingen vs. Bowling Green o Jackson vs. Northwestern nny Harrison vs. Kent St. Fyler Tettleton Donny Harrison Fyler Tettleton Sennis Swearingen Sammy Shon Nathan Rourke Bruce Porter	2014 1985 1977 1986 2009 1985 2008 1983 2011 1983 2012 1985 1981 2017 1986
Gama 1. 2. 3. 4. 5. 6. 7. 9. Seaso 1. 2. 3. 5. 6. 7. 8.	2 79 Dor 72 JD 71 Der 63 An 61 Bru 60 Bru 59 The 55 Boo 55 Dor 55 Dor 581 1 528 1 487 1 487 1 487 1 487 1 487 1 482 1 482 1 482 1	nny Harrison vs. Bowling Green Sprague vs. Bowling Green nnis Swearingen vs. Ball St. dy Vetter vs. Kent St. ce Porter vs. W. Michigan ce Porter vs. C. Michigan eo Scott vs. Tennessee nis Swearingen vs. Bowling Green o Jackson vs. Northwestern nny Harrison vs. Kent St. Fyler Tettleton Donny Harrison Fyler Tettleton Sennis Swearingen Sammy Shon Nathan Rourke Bruce Porter Fyler Tettleton	2014 1985 1977 1986 2009 1985 2008 1983 2011 1983 2012 1985 1981 2017 1986 2013
Game 1. 2. 3. 4. 5. 6. 7. 9. Seaso 1. 2. 3. 5. 6. 7. 9.	2 79 Dor 72 JD 71 Der 63 An 61 Bru 60 Bru 59 Der 55 Boo 55 Dor 581 1 528 1 487 1 488 1	nny Harrison vs. Bowling Green Sprague vs. Bowling Green nnis Swearingen vs. Ball St. dy Vetter vs. Kent St. cce Porter vs. W. Michigan cce Porter vs. C. Michigan eo Scott vs. Tennessee nis Swearingen vs. Bowling Green o Jackson vs. Northwestern nny Harrison vs. Kent St. Fyler Tettleton Donny Harrison Fyler Tettleton Dennis Swearingen Sammy Shon Nathan Rourke Bruce Porter	2014 1985 1977 1986 2009 1985 2008 1983 2011 1983 2012 1985 1981 2017 1986
Game 1. 2. 3. 4. 5. 6. 7. 9. Seaso 1. 2. 3. 5. 6. 7. 8. 9. 10.	2         79         Dor           72         JD         71         Der           63         An         61         Bru           60         Bru         59         Der           55         Dor         55         Dor           581         1         528         I           487         1         487         1           429         I         4473         2           428         I         414         1           408         I         406         I	nny Harrison vs. Bowling Green Sprague vs. Bowling Green nnis Swearingen vs. Ball St. dy Vetter vs. Kent St. ce Porter vs. W. Michigan ce Porter vs. C. Michigan eo Scott vs. Tennessee nis Swearingen vs. Bowling Green o Jackson vs. Northwestern nny Harrison vs. Kent St. Fyler Tettleton Donny Harrison Fyler Tettleton Donny Shon Sammy Shon Nathan Rourke Bruce Porter Fyler Tettleton	2014 1985 1977 1986 2009 1985 2008 1983 2011 1983 2012 1985 1981 2017 1986 2013 2018
Game 1. 2. 3. 4. 5. 6. 7. 9. Seaso 1. 2. 3. 5. 6. 7. 9. Seaso 1. 2. 3. 1. 2. 3. 4. 5. 6. 7. 9. Seaso 1. 2. 3. 5. 6. 7. 9. Seaso 1. 2. 3. 5. 6. 7. 9. Seaso 6. 7. 9. Seaso 7. 9. Seaso 7. 9. Seaso 7. 9. Seaso 7. 9. Seaso 7. 9. Seaso 7. 9. Seaso 7. 9. Seaso 7. 9. Seaso 7. 9. Seaso 7. 9. Seaso 7. 8. 9. 10. 7. 8. 9. 10. 7. 8. 9. 10. 7. 8. 9. 10. 7. 8. 9. 10. 7. 8. 9. 10. 7. 8. 9. 10. 7. 8. 9. 10. 7. 8. 9. 10. 7. 7. 8. 9. 10. 7. 8. 9. 10. 7. 7. 7. 8. 9. 10. 7. 7. 7. 8. 9. 10. 7. 7. 7. 7. 7. 7. 7. 7. 7. 7	2 79 Dor 72 JD 71 Der 63 An 61 Bru 60 Bru 59 The 55 Dor 55 Dor 55 Dor 55 Dor 581 1 528 1 487 1 488 1 487 1 488 1 487 1 488 1 487 1 488 1 488 1 488 1 487 1 488 1 498 1 4	nny Harrison vs. Bowling Green Sprague vs. Bowling Green nnis Swearingen vs. Ball St. dy Vetter vs. Kent St. cce Porter vs. W. Michigan cce Porter vs. C. Michigan eo Scott vs. Tennessee nis Swearingen vs. Bowling Green o Jackson vs. Northwestern nny Harrison vs. Kent St. Fyler Tettleton Donny Harrison fyler Tettleton Dennis Swearingen Sammy Shon Nathan Rourke Bruce Porter Fyler Tettleton Vathan Rourke Bruce Porter Fyler Tettleton Nathan Rourke Bruce Porter Fyler Tettleton Nathan Rourke Bruce Porter Fyler Tettleton Nathan Rourke Boo Jackson	2014 1985 1977 1986 2009 1985 2008 1983 2011 1983 2012 1985 1981 2017 1986 2013 2018 2018
Gama 1. 2. 3. 4. 5. 6. 7. 9. Seaso 1. 2. 3. 5. 6. 7. 8. 9. 10. Caree 1.	2 79 Dor 72 JD 71 Der 63 An 61 Bru 60 Bru 59 The 59 Der 55 Do 55 Do 57 581 1 528 1 487 1 487 1 487 1 487 1 487 1 487 1 487 1 488 1 487 1 488 1 488 1 488 1 414 1 408 1 406 1	nny Harrison vs. Bowling Green Sprague vs. Bowling Green nnis Swearingen vs. Ball St. dy Vetter vs. Kent St. cc Porter vs. W. Michigan ce Porter vs. C. Michigan eo Scott vs. Tennessee nis Swearingen vs. Bowling Green o Jackson vs. Northwestern nny Harrison vs. Kent St. Fyler Tettleton Donny Harrison Kyler Tettleton Donny Harrison Swearingen Sammy Shon Nathan Rourke Bruce Porter Fyler Tettleton Nathan Rourke Bruce Porter Fyler Tettleton Nathan Rourke Boo Jackson	2014 1985 1977 1986 2009 1985 2008 1983 2011 1983 2012 1985 1981 2017 1986 2013 2018 2008
Gama 1. 2. 3. 4. 5. 6. 7. 9. Seaso 1. 2. 3. 5. 6. 7. 8. 9. 10. Carea 1. 2. 3. 1. 2. 3. 4. 5. 6. 7. 9. 5. 6. 7. 9. 5. 6. 7. 9. 5. 6. 7. 9. 5. 6. 7. 9. 5. 6. 7. 9. 5. 6. 7. 9. 5. 6. 7. 9. 5. 6. 7. 9. 5. 6. 7. 9. 5. 6. 7. 9. 5. 6. 7. 9. 5. 6. 7. 9. 5. 6. 7. 9. 5. 6. 7. 9. 5. 6. 7. 9. 5. 6. 7. 8. 9. 10. 7. 8. 9. 10. 7. 7. 8. 9. 10. 7. 7. 8. 9. 10. 7. 8. 9. 10. 7. 8. 9. 10. 7. 8. 9. 10. 7. 8. 9. 10. 7. 7. 8. 9. 10. 7. 7. 8. 9. 10. 7. 7. 7. 7. 8. 9. 10. 7. 7. 7. 7. 7. 7. 7. 7. 7. 7	2         79         Dor           72         JD         71         Der           63         An         61         Bru           60         Bru         59         The           59         The         55         Dor           55         Dor         55         Dor           581         1         528         I           487         I         4473         9           428         I         473         9           428         I         414         1           408         I         406         I           1,522         1,343         I         1	nny Harrison vs. Bowling Green Sprague vs. Bowling Green nnis Swearingen vs. Ball St. dy Vetter vs. Kent St. cce Porter vs. W. Michigan cce Porter vs. C. Michigan eo Scott vs. Tennessee nis Swearingen vs. Bowling Green o Jackson vs. Northwestern nny Harrison vs. Kent St. Fyler Tettleton Donny Harrison Fyler Tettleton Dennis Swearingen Sammy Shon Nathan Rourke Bruce Porter Fyler Tettleton Nathan Rourke Boo Jackson Tyler Tettleton	2014 1985 1977 1986 2009 1985 2008 1983 2011 1983 2012 1985 1981 2017 1986 2013 2018 2008
Gama 1. 2. 3. 4. 5. 6. 7. 9. Seaso 1. 2. 3. 5. 6. 7. 8. 9. 10. Caree 1.	2         79         Dor           72         JD         71         Der           63         An         61         Bru           60         Bru         59         The           59         Der         55         Dor           50         Dor         55         Dor           50         Dor         55         Dor           50         Dor         55         Dor           57         Dor         55         Dor           581         1         487         1           487         1         487         1           487         1         487         1           408         1         414         1           408         1         406         1           406         1         1,522         1,343           1,249         1         249         1	nny Harrison vs. Bowling Green Sprague vs. Bowling Green nnis Swearingen vs. Ball St. dy Vetter vs. Kent St. cce Porter vs. W. Michigan cce Porter vs. C. Michigan eo Scott vs. Tennessee nis Swearingen vs. Bowling Green o Jackson vs. Northwestern nny Harrison vs. Kent St. Fyler Tettleton Donny Harrison Fyler Tettleton Donny Harrison Swearingen Sammy Shon Nathan Rourke Bruce Porter Fyler Tettleton Nathan Rourke Boo Jackson Tyler Tettleton Anthony Thornton Sammy Shon	2014 1985 1977 1986 2009 1985 2008 1983 2011 1983 2012 1985 1981 2017 1986 2013 2018 2018 2018 2008
Gama 1. 2. 3. 4. 5. 6. 7. 9. Seaso 1. 2. 3. 5. 6. 7. 9. Seaso 1. 2. 3. 1. 2. 3. 4. 5. 6. 7. 9. Seaso 1. 2. 3. 4. 5. 6. 7. 9. Seaso 1. 2. 3. 4. 5. 6. 7. 9. Seaso 1. 2. 3. 8. 9. 1. 2. 3. 3. 5. 6. 7. 9. Seaso 1. 2. 3. 8. 9. 1. 2. 3. 1. 2. 3. 1. 2. 3. 1. 2. 3. 1. 2. 3. 1. 2. 3. 1. 2. 3. 1. 2. 3. 1. 2. 3. 1. 2. 3. 1. 2. 3. 1. 2. 3. 1. 2. 3. 3. 1. 2. 3. 3. 1. 2. 3. 3. 1. 2. 3. 3. 1. 2. 3. 3. 3. 5. 6. 7. 8. 9. 10. 2. 3. 3. 1. 2. 3. 3. 1. 2. 3. 3. 3. 1. 2. 3. 3. 3. 1. 2. 3. 3. 3. 3. 3. 3. 3. 5. 5. 5. 5. 5. 5. 5. 5. 5. 5	2         79         Dor           72         JD         71         Der           63         An         61         Bru           60         Bru         59         The           59         The         55         Dor           55         Dor         55         Dor           581         1         528         I           487         I         4473         9           428         I         473         9           428         I         414         1           408         I         406         I           1,522         1,343         I         1	nny Harrison vs. Bowling Green Sprague vs. Bowling Green nnis Swearingen vs. Ball St. dy Vetter vs. Kent St. cce Porter vs. W. Michigan cce Porter vs. C. Michigan eo Scott vs. Tennessee nis Swearingen vs. Bowling Green o Jackson vs. Northwestern nny Harrison vs. Kent St. Fyler Tettleton Donny Harrison Fyler Tettleton Dennis Swearingen Sammy Shon Nathan Rourke Bruce Porter Fyler Tettleton Nathan Rourke Boo Jackson Tyler Tettleton	2014 1985 1977 1986 2009 1985 2008 1983 2011 1983 2012 1985 1981 2017 1986 2013 2018 2018 2008
Gama 1. 2. 3. 4. 5. 6. 7. 9. Seaso 1. 2. 3. 5. 6. 7. 8. 9. 10. Caree 1. 2. 3. 4. 5. 6. 7. 9. 5. 6. 7. 9. 5. 6. 7. 9. 5. 6. 7. 9. 5. 6. 7. 9. 5. 6. 7. 9. 5. 6. 7. 9. 5. 6. 7. 9. 5. 6. 7. 9. 5. 6. 7. 9. 5. 6. 7. 9. 5. 6. 7. 9. 5. 6. 7. 9. 5. 6. 7. 8. 9. 10. 7. 8. 9. 10. 7. 8. 9. 10. 7. 8. 9. 10. 7. 8. 9. 10. 7. 8. 9. 10. 7. 8. 9. 10. 7. 8. 9. 10. 7. 8. 9. 10. 7. 8. 9. 10. 7. 8. 9. 10. 7. 8. 9. 10. 7. 8. 9. 10. 7. 8. 9. 10. 7. 8. 9. 10. 7. 7. 8. 9. 10. 7. 7. 8. 9. 10. 7. 7. 8. 9. 10. 7. 7. 7. 8. 9. 10. 7. 7. 7. 7. 7. 7. 7. 7. 7. 7	2 79 Dor 72 JD 71 Der 63 An 61 Bru 60 Bru 59 Der 55 Bou 55 Dor 55 Dor 581 1 487 1 488 1 406 1 299 1 428 1 414 1 408 1 406 1 299 1 429 1 428 1 414 1 408 1 414 1 408 1 406 1 407 100 100 1000 1000 1000000000	nny Harrison vs. Bowling Green Sprague vs. Bowling Green nnis Swearingen vs. Ball St. dy Vetter vs. Kent St. ce Porter vs. W. Michigan ce Porter vs. C. Michigan eo Scott vs. Tennessee nis Swearingen vs. Bowling Green o Jackson vs. Northwestern nny Harrison vs. Kent St. Eyler Tettleton Donny Harrison Fyler Tettleton Donny Shon Vathan Rourke Bruce Porter Eyler Tettleton Vathan Rourke Boo Jackson Tyler Tettleton Anthony Thornton Sammy Shon Kareem Wilson	2014 1985 1977 1986 2009 1985 2008 1983 2011 1983 2012 1985 1981 2017 1986 2013 2018 2018 2008 2009-13 1987-90 1978-81 1995-98
Gama 1. 2. 3. 4. 5. 6. 7. 9. Seaso 1. 2. 3. 5. 6. 7. 8. 9. 10. Caree 1. 2. 3. 4. 5. 6. 7. 9. Seaso 1. 2. 3. 4. 5. 6. 7. 9. Seaso 1. 2. 3. 4. 5. 6. 7. 9. Seaso 1. 2. 3. 8. 9. 10. 5. 6. 7. 9. Seaso 1. 2. 3. 8. 9. 10. 5. 6. 7. 9. 5. 6. 7. 8. 9. 10. 5. 6. 7. 7. 7. 7. 7. 7. 7. 7. 7. 7	2         79         Dor           72         JD         71         Der           63         An         61         Bru           60         Bru         59         The           59         Der         55         Dor           581         1         528         I           487         1         487         I           487         1         429         I           414         1         408         I           406         I         1,222         1,343           1,230         968         968         1,230	nny Harrison vs. Bowling Green Sprague vs. Bowling Green nnis Swearingen vs. Ball St. dy Vetter vs. Kent St. ce Porter vs. W. Michigan ce Porter vs. C. Michigan eo Scott vs. Tennessee nis Swearingen vs. Bowling Green o Jackson vs. Northwestern nny Harrison vs. Kent St. Fyler Tettleton Donny Harrison Fyler Tettleton Donnis Swearingen Sammy Shon Vathan Rourke Bruce Porter Fyler Tettleton Vathan Rourke Boo Jackson Tyler Tettleton Anthony Thornton Sammy Shon Kareem Wilson Cleve Bryant	2014 1985 1977 1986 2009 1985 2008 1983 2011 1983 2012 1985 1981 2017 1986 2013 2018 2018 2008 2009-13 1987-90 1978-81 1995-98 1967-69
Gama 1. 2. 3. 4. 5. 6. 7. 9. Seaso 1. 2. 3. 5. 6. 7. 9. Seaso 1. 2. 3. 4. 5. 6. 7. 9. Seaso 1. 2. 3. 4. 5. 6. 7. 9. Seaso 1. 2. 3. 4. 5. 6. 7. 9. Seaso 1. 2. 3. 4. 5. 6. 7. 9. Seaso 1. 2. 3. 8. 9. 10. 5. 6. 7. 9. Seaso 1. 2. 3. 8. 9. 10. 5. 6. 7. 8. 9. 10. 5. 6. 7. 8. 9. 10. 5. 6. 7. 8. 9. 10. 5. 6. 7. 8. 9. 10. 5. 6. 7. 8. 9. 10. 5. 6. 7. 8. 9. 10. 5. 6. 7. 8. 9. 10. 5. 6. 7. 8. 9. 10. 5. 6. 7. 8. 9. 10. 5. 6. 7. 8. 9. 10. 5. 6. 7. 8. 9. 10. 5. 6. 7. 8. 9. 10. 5. 6. 7. 8. 9. 10. 5. 6. 7. 8. 9. 10. 5. 6. 7. 8. 9. 10. 5. 6. 7. 8. 9. 10. 5. 6. 7. 8. 9. 10. 5. 6. 7. 6. 7. 7. 6. 7. 7. 7. 7. 7. 7. 7. 7. 7. 7	79         Dor           72         JD           71         Der           63         An           61         Bru           60         Bru           59         The           59         Der           55         Dor           581         1           487         1           487         1           487         1           487         1           428         1           414         1           406         1           1,222         1,343           1,230         968           942         2	nny Harrison vs. Bowling Green Sprague vs. Bowling Green nnis Swearingen vs. Ball St. dy Vetter vs. Kent St. ce Porter vs. W. Michigan ce Porter vs. C. Michigan so Scott vs. Tennessee inis Swearingen vs. Bowling Green o Jackson vs. Northwestern nny Harrison vs. Kent St. Fyler Tettleton Donny Harrison Fyler Tettleton Sammy Shon Nathan Rourke Bruce Porter Fyler Tettleton Vathan Rourke Boo Jackson Tyler Tettleton Anthony Thornton Sammy Shon Kareem Wilson Cleve Bryant Donny Harrison	2014 1985 1977 1986 2009 1985 2008 1983 2011 1983 2012 1985 1981 2017 1986 2013 2018 2018 2008 2009-13 1987-90 1978-81 1995-98 1967-69 1979-83
Game 1. 2. 3. 4. 5. 6. 7. 9. Seaso 1. 2. 3. 5. 6. 7. 9. Seaso 1. 2. 3. 1. 2. 3. 4. 5. 6. 7. 9. Seaso 1. 2. 3. 4. 5. 6. 7. 9. Seaso 1. 2. 3. 4. 5. 6. 7. 9. Seaso 1. 2. 3. 4. 5. 6. 7. 9. Seaso 1. 2. 3. 9. 1. 2. 3. 1. 2. 3. 1. 2. 3. 5. 6. 7. 9. 1. 2. 3. 3. 5. 6. 7. 7. 8. 9. 1. 2. 3. 4. 5. 6. 7. 7. 7. 7. 7. 7. 7. 7. 7. 7	2         79         Dor           72         JD         71         Der           63         An         61         Bru           60         Bru         59         The           59         Der         55         Dor           50         Der         55         Dor           50         D         55         Dor           50         D         1         487         1           487         1         487         1           428         I         428         I           414         1         406         I           406         I         1,522         1,343           1,230         968         942         937	nny Harrison vs. Bowling Green Sprague vs. Bowling Green nnis Swearingen vs. Ball St. dy Vetter vs. Kent St. ce Porter vs. W. Michigan ce Porter vs. C. Michigan so Scott vs. Tennessee inis Swearingen vs. Bowling Green o Jackson vs. Northwestern nny Harrison vs. Kent St. Fyler Tettleton Donny Harrison Fyler Tettleton Sammy Shon Nathan Rourke Bruce Porter Fyler Tettleton Anthony Thornton Sammy Shon Kareem Wilson Cleve Bryant Donny Harrison Rich Bevly	2014 1985 1977 1986 2009 1985 2008 1983 2011 1983 2012 1985 2017 1986 2013 2017 1986 2013 2018 2008 2009-13 1987-90 1978-81 1995-98 1967-69 1979-83 1972-74

### 



In his first season as a starter in 2011, quarterback Tyler Tettleton set Ohio's all-time total offense record as he totaled 3,960 yards.

2018

1954

2017

2013

2011

2008

1962

2014

2000

2012

2012-16

2007-09

1960-62

2006-07

2013-16

1998-01

1999-02

2011

2012

2018

2017-present 2009-13 2008-10

#### **Most Yards Per Play** son (min. 100 plays) Se

Season (min. 100 plays)					
1.	8.07	Nathan Rourke			
2.	7.34	Erland Ahlberg			
3.	7.26	Nathan Rourke			
4.	6.94	Tyler Tettleton			
5.	6.81	Tyler Tettleton			
6.	6.62	Boo Jackson			
7.	6.56	Bob Babbitt			
8.	6.38	Derrius Vick			
9.	6.37	Dontrell Jackson			
10.	6.34	Tyler Tettleton			
Caree	r				
1.	7.65	Nathan Rourke			
2.	6.59	Tyler Tettleton			
3.	6.16	Boo Jackson			
4.	6.08	Derrius Vick			
5.	5.98	Theo Scott			
б.	5.81	Bob Babbitt			
7.	5.79	Brad Bower			
8.	5.74	JD Sprague			
9.	5.60	Jamel Patterson			
10.	5.35	Chad Brinker			
Maat	t Vaud	DerComo			
		s Per Game			
	n (min. 5				
1.	282.9	Tyler Tettleton			
2.	257.3	Tyler Tettleton			
3.	253.4	Nathan Rourke			
4.	240.3	Sammy Shon			
5.	239.6	Nathan Rourke			
6.	225.8	Cleve Bryant			
7.	224.0	Boo Jackson			
8.	221.2	Tyler Tettleton			

4.	240.3	Sammy Shon	1981
5.	239.6	Nathan Rourke	2017
б.	225.8	Cleve Bryant	1968
7.	224.0	Boo Jackson	2008
8.	221.2	Tyler Tettleton	2013
9.	217.1	Donny Harrison	1983
10.	209.3	Bruce Porter	1986
Caree	r (min. 2	0 games)	
1.	246.3	Nathan Rourke	2017-present
	240.5	Huthan Hourice	Loti present
1.	204.6	Tyler Tettleton	2009-13
			•
1.	204.6	Tyler Tettleton	2009-13
1. 2.	204.6 190.6	Tyler Tettleton Boo Jackson	2009-13 2008-10
1. 2. 3.	204.6 190.6 164.9	Tyler Tettleton Boo Jackson Cleve Bryant	2009-13 2008-10 1967-69
1. 2. 3. 4.	204.6 190.6 164.9 160.8	Tyler Tettleton Boo Jackson Cleve Bryant Anthony Thornton	2009-13 2008-10 1967-69 1987-90
1. 2. 3. 4. 5.	204.6 190.6 164.9 160.8 142.3	Tyler Tettleton Boo Jackson Cleve Bryant Anthony Thornton Sammy Shon	2009-13 2008-10 1967-69 1987-90 1987-81
1. 2. 3. 4. 5. 6.	204.6 190.6 164.9 160.8 142.3 140.8	Tyler Tettleton Boo Jackson Cleve Bryant Anthony Thornton Sammy Shon Theo Scott	2009-13 2008-10 1967-69 1987-90 1987-81 2007-09

# **Total Offense Leaders by Class**

Fresh	men*		
1.	1,550	Kareem Wilson	1995
2.	1,473	Anthony Thornton	1987
3.	1,440	Quinton Maxwell	2016
4.	1,273	Dontrell Jackson	1999
5.	785	A.J. Ouellette	2014
Sopho	omores		
1.	3,960	Tyler Tettleton	2011
2.	3,110	Nathan Rourke	2017
3.	1,745	Dontrell Jackson	2000
4.	1,737	Anthony Thornton	1988
5.	1,639	Kareem Wilson	1996
Junio	rs		
1.	3,294	Nathan Rourke	2018
2.	3,088	Tyler Tettleton	2012
3.	2,688	Boo Jackson	2008
4.	2,258	Cleve Bryant	1968
5.	1,804	Sammy Shon	1980
	1,804	Anthony Thornton	1989
Senio	rs		
1.	2,875	Tyler Tettleton	2013
2.	2,643	Sammy Shon	1981
3.	2,403	Theo Scott	2009
4.	2,388	Donny Harrison	1983
5.	2,301	Greg WIndham	2016
*Freshr	nan were	not eligible for varsity competition until	1972.



905

Kalvin McRae

10.

2004-07

### OMO BOELATS FOOTBALL

2011

2008

1980

1996

2012

1977

1966

2005

1975

1972

2011

1988

2012

1989

2004-07

2006-09 2014-18

1995-98

1999-02 2007-11

1995-98 2002-06 1988-89 2007-11

> 1988 1989

2011

2007 1970 2012

1967

2008

1975

1968

1988-89 2004-07 1999-02 2007-11

1961-63

1995-98 2006-09 1967-69 1967-68 1967-69 Bob Allen

#BleedGreen

### **ALL-PURPOSE RECORDS**

### **Most Yards Gained**

1. 322 Donte' Harden vs. Temple 2. 321 Chris Garrett vs. Miami 3. 298 Tony Carifa vs. E. Michigan Kareem Wilson vs. Bowling Green 282 4. 5. 280 Beau Blankenship vs. UMass 6. 279 Nigel Turpin vs. Kent St. Dick Conley vs. Marshall 7. 275 271 Kalvin McRae vs. Ball St. 8. 9. 257 Arnold Welcher vs. Marshall 252 Tim Worner vs. Toledo 10. Season 1. 1,873 Donte' Harden 2. 1,787 Andrew Greer 1,786 Beau Blankenship 3. 1,770 Andrew Greer 4. 5. 1 709 Kalvin McRae

٦.	1,709	Naiviii MCNae
6.	1,518	A.J. Ouellette
7.	1,532	Kalvin McRae
8.	1,447	Chris Garrett
9.	1,420	Arnold Welcher
10.	1,400	LaVon Brazill
Caree	r	
4	F 2 40	K I : N D

Career		
1.	5,248	Kalvin McRae
2.	4,489	Chris Garrett
3.	4,358	A.J. Ouellette
4.	4,123	Steveland Hookfin
5.	4,030	Chad Brinker
6.	3,831	Donte' Harden
7.	3,597	Kareem Wilson
8.	3,559	Scott Mayle
9.	3,557	Andrew Greer
10.	3,462	LaVon Brazill

### **Most Yards Per Game**

Season	Season (min. 5 games)					
1.	162.5	Andrew Greer				
2.	160.9	Andrew Greer				
3.	156.1	Donte' Harden				
4.	142.4	Kalvin McRae				
5.	141.2	Bill Gary				
6.	137.4	Beau Blankenship				
7.	132.2	Dick Conley				
8.	131.5	Chris Garrett				
9.	129.1	Arnold Welcher				
10.	120.7	Dave LeVeck				
Career	(min. 20	games)				
Career	<b>(min. 20</b> 161.7	<b>games)</b> Andrew Greer				
	-	Andrew Greer				
1.	161.7 109.3	Andrew Greer Kalvin McRae				
1. 2.	161.7 109.3 106.1	Andrew Greer Kalvin McRae Chad Brinker				
1. 2. 3.	161.7 109.3 106.1	Andrew Greer Kalvin McRae Chad Brinker				
1. 2. 3. 4.	161.7 109.3 106.1 100.8	Andrew Greer Kalvin McRae Chad Brinker Donte' Harden				
1. 2. 3. 4. 5.	161.7 109.3 106.1 100.8 94.8	Andrew Greer Kalvin McRae Chad Brinker Donte' Harden Jim Albert				
1. 2. 3. 4. 5. 6.	161.7 109.3 106.1 100.8 94.8 93.7	Andrew Greer Kalvin McRae Chad Brinker Donte' Harden Jim Albert Steveland Hookfin				
1. 2. 3. 4. 5. 6. 7.	161.7 109.3 106.1 100.8 94.8 93.7 91.6	Andrew Greer Kalvin McRae Chad Brinker Donte' Harden Jim Albert Steveland Hookfin Chris Garrett				



Former Ohio running back Donte' Harden racked up 322 yards of total offense (184 yards rushing, 75 yards receiving and 63 return yards) in front of a national television audience on ESPN as the Bobcats posted a thrilling 35-31 victory over Temple inside Peden Stadium.

#### Miscellaneous

Miscellane	bus
Game	
100 Yards Rushi	ng/100 Yards Receiving
	158 rush/140 rec.
,	ichigan 1980
Season	
400 Yards Rushi	ing/400 Yards Receiving
Raynald Ray	477 rush/466 rec.
Tony Carifa	853 rush/427 rec.
400 Yards Rushing	g/400 Yards Kickoff Returns
Donte' Harden	986 rush/620 KOR
Chris Garrett	591 rush/676 KOR
Chris Garrett	554 rush/618 KOR
Chad Brinker	600 rush/486 KOR
Andrew Greer	905 rush/638 KOR
Andrew Greer	863 rush/810 KOR
Dick Conley	841 rush/428 KOR
400 Yards Receivi	ng/400 Yards Kickoff Returns
	624 rec./521 KOR

ree	r 905 rush/638 KOR	1989	
ree	r 863 rush/810 KOR	1988	
у	841 rush/428 KOR	1967	
			S
eiv	ing/400 Yards Kickoff Returns		
in	624 rec./521 KOR	1977	
	485 rec./421 KOR	1971	

#### **All-Purpose Leaders by Class**

	Fresh	men*		
	1.	1,109	Chad Brinker	1999
	2.	918	A.J. Ouellette	2014
	3.	893	Kareem Wilson	1995
	4.	811	Scott Mayle	2003
	5.	809	Chris Garrett	2006
	Sopho	omores		
1999	1.	1,420	Arnold Welcher	1975
1980	2.	1,271	Bill Gary	1970
	3.	1,250	Kalvin McRae	2005
	4.	1,231	Chad Brinker	2000
2011	5.	1,138	Steveland Hookfin	1996
2009	Junio	rs		
2008	1.	1,787	Andrew Greer	1988
1999	2.	1,786	Beau Blankenship	2012
1989	3.	1,447	Chris Garrett	2008
1988	4.	1,532	Kalvin McRae	2006
1967	5.	1,322	Dick Conley	1967
	Senio	rs		
	1.	1,873	Donte' Harden	2011
1977	2.	1,770	Andrew Greer	1989
1971	3.	1,709	Kalvin McRae	2007
	4.	1,518	A.J. Ouellette	2018
	5.	1,400	LaVon Brazill	2011



### ONO BOBEATS FOOTBALL

#### ..... . ...

Mos	t Po	ints Scored	
Game	•		
1.	33	Eller Armbrust vs. Rio Grande	1937
2.	24	Nathan Rourke vs. Akron	2018
	24	Beau Blankenship vs. ULM	2012
	24	Chad Brinker vs. E. Michigan	2002
	24	Kareem Wilson vs. Bowling Green	1996
	24	Tim Curtis vs. Kent St.	1991
	24	Andy Vetter vs. N. Illinois	1976
	24	Dick Conley vs. Marshall	1966
	24	Jim Albert vs. W. Michigan	1963
	24	Kalvin McRae vs. LouisLafay.	2007
Seaso	n		
1.	132	Nathan Rourke	2017
2.	123	Matt Weller	2011
3.	122	Louie Zervos	2016
4.	120	Kalvin McRae	2007
5.	118	Matt Weller	2012
6.	114	Bob Houmard	1968
7.	107	Louie Zervos	2018
8.	106	Louie Zervos	2017
9.	98	Kalvin McRae	2006
	98	Michael Braunstein	2007
Caree	r		
1.	409	Matt Weller	2009-12
2.	335	Louie Zervos	2016-present
3.	302	Kareem Wilson	1995-98
4.	296	Kalvin McRae	2004-07
5.	229	Kevin Kerr	1999-02
6.	222	Nathan Rourke	2017-present
7.	184		1999-02
8.	176		1995-98
	176	Steve Green	1976-79
10.	162	Bob Houmard	1966-68

#### **Most Touchdowns Scored**

Game	
1	

11105			
Game	5		
1.	4	Nathan Rourke vs. Akron	2018
	4	Beau Blankenship vs. ULM	2012
	4	Kalvin McRae vs. LouisLaf.	2007
	4	Chad Brinker vs. E. Michigan	2002
	4	Kareem Wilson vs. Bowling Green	1996
	4	Tim Curtis vs. Kent St.	1991
	4	Andy Vetter vs. N. Illinois	1976
	4	Dick Conley vs. Marshall	1966
	4	Jim Albert vs. W. Michigan	1963
Seaso	on		
1.	22	Nathan Rourke	2017
2.	20	Kalvin McRae	2007
3.	19	Bob Houmard	1968
4.	16	Beau Blankenship	2012
	16	Kalvin McRae	2006
6.	15	Nathan Rourke	2018
7.	14	A.J. Ouellette	2018
	14	Kareem Wilson	1996
9.	13	Kareem Wilson	1998
	13	Andy Vetter	1976
Caree	r		
1.	49	Kalvin McRae	2004-07
	49	Kareem Wilson	1995-98
3.	38	A.J. Ouellette	2014-18
4.	37	Nathan Rourke	2017-present
5.	30	Chad Brinker	1999-02
6.	29	Steveland Hookfin	1995-98
7.	27	Bob Houmard	1966-68
8.	25	Papi White	2014-18
	25	Beau Blankenship	2011-13
	25	Andy Vetter	1974-77



Ohio quarterback Nathan Rourke set a single-season record with 132 points in 2017.

#### **Most Touchdowns Responsible For** Gam

www.ohiobobcats.com

Game	5		
1.	7	Andy Vetter vs. Northern Illinois	1976
		(4 rushing, 3 passing)	
2.	5	Theo Scott vs. Temple	2009
		(3 passing, 2 rushing)	
	5	Boo Jackson vs. Akron	2008
		(5 passing)	
Seaso			
1.	39	Nathan Rourke	2017
2.	38	Nathan Rourke	2017
2.	38	Tyler Tettleton	2010
4.	26	Boo Jackson	2010
5.	23	Theo Scott	2009
6.	22	Tyler Tettleton	2012
	22	Cleve Bryant	1968
8.	21	Tyler Tettleton	2013
	21	Boo Jackson	2008
	21	Kareem Wilson	1996
	21	Andy Vetter	1977
Caree			
1.	82	,	2009-13
2.	77		2017-present
3.	66		1995-98
4.	49		2004-07
,	49		1967-69
6.	47		2008-2010
7.	44	)	1974-77
8. 9.	41 33	)	1978-81
9. 10.	33 31		1999-02 1987-90
10.	31	Anthony Thornton Dave Juenger	1987-90
	J	Dave Juellyei	17/0-72

#### **Most Field Goals** Game

Game	5		
1.	5	Louie Zervos vs. Kansas	2016
	5	Matt Weller vs. Bowling Green	2011
2.	4	Louie Zervos vs. Texas St.	2016
	4	Louie Zervos vs. Tennessee	2016
	4	Barrett Way vs. Kent State	2008
	4	Michael Braunstein vs. Wyoming	2007
Seaso	on		
1.	29	Louie Zervos	2016
2.	25	Matt Weller	2011
3.	23	Matt Weller	2012
4.	21	Matt Weller	2009
5.	20	Michael Braunstein	2007
6.	17	Josiah Yazdani	2014
7.	15	Louie Zervos	2017
8.	14	Josiah Yazdani	2013
	14	Mike Fultz	1987
10.	13	Louie Zervos	2018
	13	Barrett Way	2008
	13	Matt Lasher	2006
Caree	er		
1.	79	Matt Weller	2009-12
2.	57	Louie Zervos	2016-present
3.	38	Kevin Kerr	1999-02
4.	31	Josiah Yazdani	2013-15
5.	28	Steve Green	1976-79
	28	Gary Homer	1972-75
7.	25	Jeff Marchant	1990-93
	25	Chris Judge	1984-86
	25	Ron Harter	1980-83
10.	21	Brian Huston	1995-98



# OMO BOSCATS FOOTBALL

#### Most Field Goals Attempted Game

Valle			
1.	6	Matt Weller vs. Norfolk State	2012
2.	5	Louie Zervos at Kansas	2016
	5	Louie Zervos vs. Texas St.	2016
	5	Matt Weller vs. Ball State	2009
	5	Michael Braunstein vs. Temple	2007
	5	Gary Homer vs. Kent St.	1975
	5	Matt Weller vs. Bowling Green	2011
6.	4	Matt Weller vs. Tennessee	2009
	4	Barrett Way vs. VMI	2008
	4	Barrett Way vs. Kent State	2008
	4	Michael Braunstein vs. Wyo.	2007
	4	Mike Fultz vs. Miami	1987
C	_4	Josiah Yazdani vs. Idaho	2014
Seaso 1.	n 35	Louie Zervos	2016
1. 2.	33 34	Matt Weller	2016
2. 3.	31	Matt Weller	2011
4.	29	Matt Weller	2002
5.	26	Josiah Yazdani	2014
6.	24	Michael Braunstein	2007
7.	23	Gary Homer	1975
8.	19	Barrett Way	2008
9.	18	Louie Zervos	2017
	18	Matt Lahser	2006
	18	Kevin Kerr	2000
	18	Mike Fultz	1987
Caree	r		
1.	108	Matt Weller	2009-12
2.	70	Louie Zervos	2016-present
2.	60	Gary Homer	1972-75
3.	59	Kevin Kerr	1999-02
4.	57	Josiah Yazdani	2013-15
6.	48	Steve Green	1976-79
7.	44	Ron Harter	1980-83
8.	42	Jeff Marchant	1990-93
9.	35	Brian Huston	1995-98
	35	Chris Judge	1984-86
High	est	t Field Goal Percentage	
-		in. 10 attempts)	
1.		93.3 (14-15) Josiah Yazdani	2013

beabo.	i (iiiiiii i v utteriii	P(3)	
1.	93.3 (14-15)	Josiah Yazdani	2013
2.	84.6 (11-13)	Jim Delverne	1989
3.	83.3 (20-24)	Michael Braunstein	2007
	83.3 (15-18)	Louie Zervos	2017
5.	82.9 (29-35)	Louie Zervos	2016
6.	81.8 (9-11)	Ron Harter	1981
7.	78.6 (11-14)	Matt Weller	2010
8.	77.8 (14-18)	Mike Fultz	1987
9.	75.0 (12-16)	Steve Green	1979
	75.0 (9-12)	Chris Judge	1984
Career	(min. 15 attemp	ots)	
1.	83.3 (20-24)	Michael Braunstein	2007
2.	81.4 (57-70)	Louie Zervos	2016-present
3.	75.61 (31-41)	Josiah Yazdani	2013-15
4.	74.1 (80-108)	Matt Weller	2009-12
5.	72.2 (13-18)	Matt Lasher	2005-06
6.	71.4 (25-35)	Chris Judge	1984-86
	71.4 (20-28)	Jim Delverne	1988-89
	71.4 (20-28)	Mike Fultz	1984-87
9.	68.4(13-19)	Barrett Way	2008
10.	66.7 (12-18)	Scott Roberts	1993-95

#### Longest Field Goal <sub>Season</sub>

Seaso			
Jeasu 1.	57	Gary Homer vs. Penn St.	1973
2.	56	Brian Huston vs. Bowling Green	1973
2. 3.	50 55	Kevin Kerr vs. Toledo	2001
5.	55	Kevin Kerr vs. Miami	1999
~	55 54		
5.	54 53	Mike Fultz vs. E. Michigan	1987
6.		Kevin Kerr vs. Marshall	1999
0	53	Ron Harter vs. C. Michigan	1982
8.	52	Matt Weller vs. Ball State	2009
10	52	Jim McKee vs. Miami	1962
10.	51	Louie Zervos vs. Buffalo	2016
	51	Matt Weller at Kent State	2010
	51	Kevin Kerr vs. Akron	2001
Most Seaso		r Kicks Made	
1.	68	Louie Zervos	2018
2.	61	Louie Zervos	2017
3.	49	Matt Weller	2012
4.	48	Matt Weller	2011
5.	46	Bill Pataki	1968
6.	40	Matt Weller	2010
7.	39	Kevin Kerr	2000
8.	38	Michael Braunstein	2007
9.	35	Louie Zervos	2016
10.	32	Matt Weller	2009
	32	Barrett Way	2008
~		,	
Caree			
1.	164	Louie Zervos	2016-present
2.	120		2009-12
3. 4.	115	Kevin Kerr Bill Pataki	1999-02
	99		1966-68
5.	92	Steve Green	1976-79
6.	76	Gary Homer	1972-75
7.	65	Brian Huston	1995-98
8.	57	Josiah Yazdani	2013-15
9.	55 44	Ron Harter	1980-83
10.	44	Bill Bevan	1950-52
Most	t PA	۲ Kicks Attempted	
Seaso	n		
1.	68	Louie Zervos	2018
2.	63	Louie Zervos	2017
3.	53	Bill Pataki	1968
4.	49	Matt Weller	2012
	49	Matt Weller	2011
6.	44	Matt Weller	2010
7.	42	Kevin Kerr	2000
8.	38	Michael Braunstein	2007
	20	Louie Zervos	2016
	38	LOUIE ZEI VOS	2010
10.	38 36	Kevin Kerr	2010
10.			

Jeason			
1.	68	Louie Zervos	2018
2.	63	Louie Zervos	2017
3.	53	Bill Pataki	1968
4.	49	Matt Weller	2012
	49	Matt Weller	2011
6.	44	Matt Weller	2010
7.	42	Kevin Kerr	2000
8.	38	Michael Braunstein	2007
	38	Louie Zervos	2016
10.	36	Kevin Kerr	2002
	36	Matt Weller	2009
Caree	r		
1.	178	Matt Weller	2009-12
2.	169	Louie Zervos	2016-present
3.	129	Kevin Kerr	1999-02
4.	94	Steve Green	1976-79
4. 5.	94 84	Steve Green Gary Homer	
			1976-79
5.	84	Gary Homer	1976-79 1972-75
5. 6.	84 79	Gary Homer Bill Pataki	1976-79 1972-75 1966-68
5. 6. 7.	84 79 69	Gary Homer Bill Pataki Brian Huston	1976-79 1972-75 1966-68 1995-98
5. 6. 7. 8.	84 79 69 66	Gary Homer Bill Pataki Brian Huston Ron Harter	1976-79 1972-75 1966-68 1995-98 1980-83

### **SCORING RECORDS**



Place kicker Matt Weller set six single season school records as a junior in 2011. He also holds three career records.

#### Highest PAT Percentage Season (min. 10 attempts)

asor	1 (min. 10 attem	pts)	
1.	100.0 (30-30)	Josiah Yazdani	2013
	100.0 (27-27)	Josiah Yazdani	2014
	100.0 (10-10)	Matt Green	2013
	100.0 (49-49)	Matt Weller	2012
	100.0 (38-38)	Michael Braunstein	2007
	100.0 (32-32)	Steve Green	1976
	100.0 (18-18)	Jim Delverne	1988
	100.0 (17-17)	Gary Homer	1973
	100.0 (11-11)	Mike Fultz	1987
	100.0 (11-11)	Steve Green	1978

#### Career (min. 25 attempts)

curcer (ii		uttempts)		
1.	100.0	(57-57)	Josiah Yazdani	2013-15
	100.0	(38-38)	Michael Braunstein	2007
3.	97.9	(92-94)	Steve Green	1976-79
4.	97.0	(164-169)	Louie Zervos	2017-present
5.	95.0	(38-40)	Jim Kensinger	1969-70
6.	94.9	(169-178)	Matt Weller	2009-12
7.	94.2	(65-69)	Brian Huston	1995-98
8.	94.1	(32-34)	Jim Delverne	1988-89
9.	91.4	(32-35)	Barrett Way	2008
10.	90.9	(30-33)	Chris Judge	1984-86



### **PUNTING RECORDS**

2005

1982-85 1998-01 2002-05 1976-79 1973-75

-present

2007-09 1988-91

1989-92

1994-95

Most Punting Yards

3,245 1.

3,022 3.

2,908

2.895 6.

2,595

5,984 7.

4,862

80

75

74

73

73

72

72

Season

2. 3,055

4. 2,925

5.

7. 2,840

8. 2,770

9. 2,689

10.

1. 9,225

2. 9,082

3. 8,155

4. 7,114

5. 7,069

6. 7,026

8. 5,392

9. 4,873

10.

1.

2. 75

4. 74

6.

8. 72

### OMO BOELATS FOOTBALL

#### **Most Punts**

Seaso	n		
1.	84	Matthew Miller	
2.	82	Brad Wojick	
3.	77	Matt Lasher	
4.	74	Steve Green	
5.	72	Mike Fultz	
	72	Art McCormick	
7.	71	Michael Farkas	
8.	70	Paul Hamilton	
	70	David Hoyng	
10.	67	Matthew Miller	
Caree	r		
1.	238	Art McCormick	
2.	207	Dave Zastudil	
3.	203	Matthew Miller	
4.	183	Steve Green	
5.	176	Mike Green	
6.	172	Michael Farkas	2016
7.	160	Matt Schulte	
8.	148	Andy Grombacher	
9.	130	David Hoyng	
10.	127	Paul Hamilton	



Art McCormick (top) is the Bobcats' all-time leader in career punts with 238 from 1982-85. Matthew Miller (bottom) was an honorable mention All-MAC choice in 2005 after setting school records with 84 punts and 2,245 yards.



All-America punter Dave Zastudil owns the top three punting average games and seasons in Ohio history. He is the only player in Mid-American Conference history to lead the league in punting four times.

nt	ting Yards		Highest Punting Average Game (min. 4 punts)			
15	Matthew Miller	2005	<b>Uame</b> 1.	56.5		1000
15 55	Matt Lasher	2005				1999
22	Brad Wojick	1993	2. 3.	55.0 53.5	Dave Zastudil vs. C. Michigan Dave Zastudil vs. Akron	2001 1998
25	Art McCormick	1995	3. 4.			
.)8	Steve Green	1965	4. 5.	53.3 52.2	Paul Hershey vs. Temple Dave Zastudil vs. N. Illinois	2011 1999
)6 )5	Michael Farkas	2016	5. 6.	52.2 51.2	Mike Green vs. Bowling Green	1999
, s 10	Matthew Miller	2010	0. 7.	51.2	Paul Hershey vs. NMSU	2011
70	Mike Fultz	1986	7.	51.0	Paul Hershey vs. Bowling Green	2011
39	Paul Hamilton	1995	9.	50.6	Dave Zastudil vs. Marshall	2010
)5 )5	Dave Zastudil	1999	9. 10.	50.0	Paul Hershey vs. Utah State	2001
			Seaso	n (min	. 20 punts)	
25	Dave Zastudil	1998-01	1.	45.60	•	2001
82	Art McCormick	1982-85	2.	45.32	2 Dave Zastudil	1998
55	Matthew Miller	2002-05	3.	44.34	4 Dave Zastudil	2000
14	Michael Farkas	2016-present	4.	43.4	1 Michael Farkas	2018
69	Steve Green	1976-79	5.	43.25	5 Dave Zastudil	1999
26	Mike Green	1973-75	6.	42.94	4 Dave Green	1971
84	Matt Schulte	2007-09	7.	42.39	9 Matthew Miller	2004
92	Andy Grombacher	1988-91	8.	41.78	8 Mike Green	1975
73	David Hoyng	1989-92	9.	41.75	5 Mitch Bonnstetter	2014
62	Paul Hamilton	1994-95	10.	41.45	5 Mike Green	1973
D	unts			•	100 punts)	
-			1.	*44.5		1998-01
	Paul Hershey vs. NMSU	2011	2.	41.3		2016-present
	Dave Zastudil vs. Akron	1998	3.	40.3		2008-11
	Aike Green vs. Bowling Green	1975	4.	40.1		2002-05
1	Aichael Farkas vs. Bowling Green	2016	5.	39.9		1973-75
[	Dave Zastudil at Buffalo	2001	6.	38.6		1976-79
[	Dave Zastudil at W. Michigan	1998	7.	38.2		1994-95
ł	larl Evans vs. Iowa St.	1962	8.	38.1		1995-97
F	Paul Hershey vs. Bowling Green	2010	9.	38.1		1982-85
	Mark Westfall vs. Cincinnati	1981	10.	37.4	8 David Hoyng	1989-92
	Aike Green vs. Minnesota	1975	*MAC F	Record; I	Ranks tied for eighth in NCAA hi	istory among players

MAC Record; Ranks tied for eighth in NCAA history among players with 150-249 career punts.



# OMO BORCATS FOOTBALL

1996

### **PUNT RETURN RECORDS**

**Highest Punt Return Average** 

1. 34.00 Bob Anderson vs. West Texas St.

33.67 Larry Hargrove vs. Bowling Green

1964

1989

Game (min. 3 returns)


#### **Most Punt Returns**

#### Game

- 1. 7 Damion Maxwell vs. Bowling Green
  - Sherman McBride vs. E. Michigan 7 7 Dick Phillips vs. Western Reserve
  - 7 Chris Stefan vs. Bowling Green
- 5. 6 LaVon Brazill vs Miami
  - 6 Chris Garrett vs. Buffalo
  - 6 Shawn Bonner vs. N. Illinois
  - 6 Todd Snyder vs. William & Mary

#### Season

Jeasu			
1.	33	Raynald Ray	2000
2.	29	Sherman McBride	1980
3.	28	Raynald Ray	1999
4.	27	Stafford Owens	2002
	27	Jim Givens	1978
	27	Rick Hawkins	1971
7.	26	LaVon Brazill	2009
	26	Chris Garrett	2006
	26	Shawn Bonner	1985
10.	25	Ryan Clark	2012
	25	LaVon Brazill	2011
	25	Damion Maxwell	1996
	25	Shawn Bonner	1984
Caree	r		
1.	70	Sherman McBride	1980-83
2.	64	Stafford Owens	2001-04
	64	Raynald Ray	1997-00
4.	63	LaVon Brazill	2007-11
	63	Shawn Bonner	1983-86
6.	60	Courtney Burton	1990-93
7.	57	Dion Byrum	2002-05
8.	56	Travis Carrie	2008-13
9.	54	Larry Hargrave	1987-89
10.	52	Jim Givens	1976-78



All-America cornerback Dion Byrum was also one of the most prolific punt returners in Ohio history. He ranks eighth all-time with 471 yards and his 8.26 yards-per-return average ranks 11th in the Bobcat record book.



Stafford Owens is the Bobcats' all-time leader with 713 punt return yards and three punt returns for touchdowns. Owens is one of four Ohio players to average at least 11 yards per return on a minimum of 25 attempts.

2.

#### **Most Punt Return Yards**

Game			
1.	153	Dick Phillips vs. Western Reserve	1950
2.	116	Travis Carrie at EMU	2013
3.	109	Stafford Owens vs. Akron	2004
4.	108	Larry Hargrove vs. Kent St.	1989
5.	102	Bob Anderson vs. West Texas St.	1964
6.	101	Larry Hargrove vs. Bowling Green	1989
7.	100	Larry Hargrove vs. Ball St.	1988
	100	Dick Phillips vs. Butler	1950
9.	99	LaVon Brazill vs. NIU	2009
10.	97	Chris Garrett vs. W. Michigan	2006
Seaso	n		
1.	396	Raynald Ray	2000
2.	378	Chris Garrett	2006
3.	373	Dick Phillips	1950
4.	350	LaVon Brazill	2009
5.	312	Larry Hargrove	1989
6.	282	Courtney Burton	1992
7.	271	Stafford Owens	2002
8.	267	Travis Carrie	2013
9.	266	Larry Hargrove	1988
10.	265	Raynald Ray	1999
	265	Shawn Bonner	1984
Caree	r		
1.	713	Stafford Owens	2001-04
2.	699	Raynald Ray	1997-00
3.	668	LaVon Brazill	2007-11
4.	659	Travis Carrie	2008-13
5.	646	Dick Phillips	1950-52
6.	629	Larry Hargrove	1987-89
7.	540	Shawn Bonner	1983-85
8.	521	Courtney Burton	1990-93
9.	471	Dion Byrum	2002-05
10.	450	Chris Garrett	2006-09

### Most Punt Return Touchdowns

Game			
1.	1	Several Times	
		Last: Travis Carrie vs. NMSU	2011
Season			
1.	3	LaVon Brazill	2009
2.	2	Stafford Owens	2004
	2	Larry Hargrove	1989
Career			
1.	4	LaVon Brazill	2007-11
2.	3	Stafford Owens	2000-04
	3	Larry Hargrove	1987-89
4.	2	Dick Phillips	1950-52



www.ohiobobcats.com

۷.	55.07	Larry hargiove vs. Downing dicen	1707
3.	33.33	Larry Hargrove vs. Ball St.	1988
4.	30.00	Chris Garrett vs. Rutgers	2006
5.	28.33	LaVon Brazill vs. Kent State	2009
6.	27.25	Stafford Owens vs. Akron	2004
7.		, , ,	1989
8.	24.75	LaVon Brazill vs. NIU	2009
9.		J	2002
10.	23.70	Mike Schott vs. Cincinnati	1969
Seas	on (min.	10 returns)	
1.	20.72	Dick Phillips	1950
2.	18.35	Larry Hargrove	1989
3.	16.45	LaVon Brazill	2008
4.	15.60	Ryan Clark	2012
5.	14.54	Chris Garrett	2006
6.	13.64	Bob Anderson	1964
7.	13.46	LaVon Brazill	2009
8.	12.70	Travis Carrie	2013
9.			1992
10.	12.17	Mike Schott	1969
Care	er (min. 2	5 returns)	
1.	14.35	LaVon Brazill	2007-11
2.	13.74	Dick Phillips	1950-52
3.	11.80	Travis Carrie	2008-13
4.	11.65	Larry Hargrove	1987-89
5.	11.14	Stafford Owens	2000-04
6.	10.92	Raynald Ray	1997-00
7.	10.82	John Dickason	1958-60
8.	10.77	Bob Anderson	1963-65
9.	10.60	LaVon Brazill	2007-11
10.	10.27	Chris Garrett	2006-09

#### **Longest Punt Return**

	,		
1.	91 (TD)	LaVon Brazill vs. NIU	2009
2.	88 (TD)	Chris Garrett vs. W. Michigan	2006
3.	87 (TD)	LaVon Brazill vs. Kent State	2009
	87 (TD)	Larry Grimes vs. Marshall	1986
5.	85 (TD)	Bob Anderson vs. West Texas St.	1964
6.	83 (TD)	Larry Hargrove vs. Kent St.	1989
7.	81 (TD)	Stafford Owens vs. Akron	2004
	81 (TD)	Shawn Bonner vs. W. Michigan	1984
9.	80 (TD)	Dick Phillips vs. Butler	1950
10.	79	Travis Carrie at EMU	2013

### **KICKOFF RETURN RECORDS**

2010

2007

2002

2002

1996

1993

2009

2002-05

### OMO BOELTS FOOTBALL

#### **Most Kick Returns**

#### Game

- 1. 8 Donte Harden vs. Troy 2.
  - Joshua Abrams vs. Akron 7
  - 7 Dion Byrum vs. Buffalo Dion Byrum vs. Bowling Green 7
  - Kahieem Maxwell vs. E. Carolina 7
  - Casey Gayle vs. N. Carolina 7
- 6 Seven Times 7.
  - Last: Chris Garrett vs. Tennessee

#### Season

9. 58 Dion Byrum

1.	43	Keith Crawford	1986
2.	35	Keith Crawford	1985
3.	34	Wayne Clements	1991
	34	Andrew Greer	1988
5.	28	Andrew Greer	1989
	28	Nigel Turpin	1977
7.	27	Courtney Burton	1993
	27	Sherman McBride	1981
9.	26	Joshua Abrams	2007
	26	Dion Byrum	
Career			
1.	91	Keith Crawford	1985-87
2.	82	Chris Garrett	2006-09
3.	70	Sherman McBride	1980-83
4.	68	Jason Caesar	1999, 2001-02
5.	64	Scott Mayle	2002-06
6.	62	Donte' Harden	2007-11
	62	Andrew Greer	1988-89
8.	60	Hank Ray	1993-96



DL Knock tied the school record by running the second-half kickoff back 100 yards for a touchdown in the 2018 season opener against Howard.



Chris Garrett's 221 kickoff return yards against Tennessee back in 2009 still stands as an Ohio University football record. In Ohio's matchup against the Volunteers, Garrett posted a 95-yard kickoff return for a touchdown which tied the score at seven in

#### **Most Kick Return Yards**

Game			
1.	221	Chris Garrett vs. Tennessee	2009
2.	196	Joshua Abrams vs. Miami	2007
3.	185	Courtney Burton vs. Miami	1992
4.	178	Sean Williams vs. E. Carolina	1996
5.	173	Joshua Abrams vs. Akron	2007
6.	170	Casey Gayle vs. N. Carolina	1993
7.	168	Kahieem Maxwell vs. W. Michigan	1998
8.	161	Donte Harden vs. Troy	2010
9.	157	Wayne Clements vs. Bowling Green	1991
10.	151	Dion Byrum vs. Buffalo	2002
Seaso	n		
1.	890	Keith Crawford	1986
2.	810	Andrew Greer	1988
3.	791	Wayne Clements	1991
4.	731	Keith Crawford	1985
5.	703	Chris Garrett	2009
6.	683	Joshua Abrams	2007
7.	638	Andrew Greer	1989
8.	620	Donte' Harden	2011
9.	618	Chris Garrett	2008
10.	614	Chris Garrett	2007
Caree	r		
1.	2,18		2006-09
2.	1,84	3 Keith Crawford	1985-87
3.	1,44	8 Andrew Greer	1988-89
4.	1,42	2 Scott Mayle	2002-06
5.	1,40	5 Donte' Harden	2007-11
6.	1,38	4 Jason Caesar	1999-02
7.	1,37	5 Sherman McBride	1980-83
8.	1,28	,	1993-96
9.	1,26	7 Daz' Patterson	2012-1 <b>5</b>
10.	1,19	5 Dion Byrum	2002-05
Most	t Kio	k Return Touchdowns	

#### it Kick Keturn Touchdowns Game & Season 1 Several Times 1. Last: DL Knock vs. Howard 2018 Kylan Nelson at Miami 2014 Daz' Patterson vs. Buffalo 2012 Chris Garrett vs. Tennessee 2009 Donte Harden at Wyoming 2008 L.J. Flintall vs. VMI 2008 Career 2006-09

1. 3 Chris Garrett

\*Tangerine Bowl



	56.0	Donte' Harden vs. Wyoming
5.	55.0	L.J.Flintall vs. VMI
6.	49.0	Joshua Abrams vs. Miami

**Highest Kick Return Average** 

60.0 Chris Garrett vs. Akron

57.6 Joshua Abrams vs. Akron

56.0 Kahieem Maxwell vs. W. Michigan

2008

2007

1998

2008

2008

2007

Game (min. 3 returns)

1.

2.

3.

	0.	42.0	Joshuu Abrumi v. Muum	2007
	7.	48.3	Joshua Abrams vs. Wyoming	2007
	8.	42.0	DL Knock vs. Howard	2018
		42.0	Daz' Patterson vs. Buffalo	2012
	10.	39.3	Vince Davidson vs. Bowling Green 2007	
	Seasor	ı (min. '	10 returns)	
	1.	30.07	Bob Allen	1971
	2.	28.30	L.J. Flintall	2008
	3.	27.24	Scott Mayle	2005
	4.	27.10	Dave LeVeck	1968
	5.	27.04	Chris Garrett	2009
	6.	26.86	Chris Garrett	2008
	7.	26.70	Chris Garrett	2007
	8.	26.40	Courtney Burton	1992
	9.	26.39	Sean Williams	1997
	10.	26.30	Joshua Abrams	2007
	Career	(min. 2	25 returns)	
)	1.	26.65	Chris Garrett	2006-09
7	2.	25.90	Joshua Abrams	2004-07
)	3.	25.09	Bob Allen	1969-71
5	4.	24.44	Sean Williams	1995-97
	5.	23.35	Andrew Greer	1988-89
2	6.	23.06	Courtney Burton	1990-93
3	7.	22.70	Donte' Harden	2007-11
5	8.	22.63	Daz' Patterson	2012-15
;	9.	22.22	Scott Mayle	2002-06
5	10.	21.40	Hank Ray	1993-96

#### Longest Kick Return

LUII	yesi	NIC	K NELUI II	
1.	100	(TD)	DL Knock vs. Howard	2018
	100	(TD)	Daz' Patterson vs. Buffalo	2012
	100	(TD)	Donte Harden at Wyoming	2008
4.	99	(TD)	Kahieem Maxwell vs. W. Michigan	1998
5.	97	(TD)	Chris Garrett vs. Akron	2008
	97	(TD)	L.J. Flintall vs. VMI	2008
7.	95	(TD)	Chris Garrett vs. Tennessee	2009
8.	94	(TD)	Chris Garrett vs. Wyoming	2007
	94		Jerry France vs. Bowling Green	1964
10.	93	(TD)	Joshua Abrams vs. Miami	2007

# OMO BORCATS FOOTBALL

1989

1993

1993

1994

1993

2017

1993

1994

1993

2016

1980

1993 2009

1988 1985

### **DEFENSIVE RECORDS**

### **Most Total Tackles**

Jame	

- 29 David Terry vs. Eastern Mich. 1.
- 2. 23 Benny King vs. Ball St.
- 3. 22 Benny King vs. Akron
- 4. 21 Jabaar Thompson vs. Utah St.
- 5. 20 Jabaar Thompson vs. Akron
- 19 Quentin Poling at Massachusetts 6. 19 Benny King vs. Bowling Green
  - 19 Chris London vs. Akron
- 18 Jabaar Thompson vs. E. Michigan 8
- 18 Jabaar Thompson vs. Kent St.
- 17 Several Last Toran Davis vs. Texas State 10.

#### Season (Since 1975)

1.	177	David Terry			
2.	171	Mike Mangen			
3.	169	Jack LeVeck			
4.	159	Jabaar Thompson			
	159	David Terry			
	159	Frank Komar			
7.	158	Benny King			
8.	155	Noah Keller			
9.	154	Bill Garrett			
	154	Brian Mays			
Career (since 1975)					
1	E12	Mike Mangen			

1.	513	Mike Mangen	1981-84
2.	462	Benny King	1992-95
3.	458	Brian Mays	1982-85
4.	450	Bill Garrett	1986-89
5.	447	Jabaar Thompson	1992-95
6.	438	Noah Keller	2007-11
7.	418	Tedd Lucas	1976-79
8.	404	Doug Mangen	1984-87
9.	388	Scott Zele	1990-92
10.	373	Quentin Poling	2014-17

#### **Most Solo Tackles** Season (since 1975)

Jeason	i (since	1775)	
1.	106	David Terry	1988
2.	91	Bill Garrett	1988
3.	78	Dennis Fitzgerald	1997
4.	77	Matt Muncy	2005
5.	76	Evan Croutch	2018
6.	73	Chris London	1999
	73	Doug Mangen	1985
8.	72	Dennis Fitzgerald	1996
9.	71	Benny King	1995
	71	Blair Brown	2016
Career	' (since '	1975)	
Career	<b>' (since</b> ' 219	<b>1975)</b> Quentin Poling	2014-17
	•	•	2014-17 1986-89
1.	219	Quentin Poling	
1. 2.	219 205	Quentin Poling Bill Garrett	1986-89
1. 2. 3.	219 205 203	Quentin Poling Bill Garrett Matt Muncy	1986-89 2003-06
1. 2. 3. 4.	219 205 203 198	Quentin Poling Bill Garrett Matt Muncy Brian Mays	1986-89 2003-06 1982-85
1. 2. 3. 4. 5.	219 205 203 198 192	Quentin Poling Bill Garrett Matt Muncy Brian Mays Mike Mangen	1986-89 2003-06 1982-85 1981-84
1. 2. 3. 4. 5. 6.	219 205 203 198 192 188	Quentin Poling Bill Garrett Matt Muncy Brian Mays Mike Mangen Doug Mangen	1986-89 2003-06 1982-85 1981-84 1984-87
1. 2. 3. 4. 5. 6. 7.	219 205 203 198 192 188 186	Quentin Poling Bill Garrett Matt Muncy Brian Mays Mike Mangen Doug Mangen Dennis Fitzgerald	1986-89 2003-06 1982-85 1981-84 1984-87 1995-97



Matt Muncy, a two-time first-team All-MAC choice at linebacker, finished his career in 2006 ranked second in school history with 203 solo tackles. Muncy also is fourth in the Bobcat record book with 39.5 tackles for loss, including 17.0 in his senior season.

1989

1992

1993

1980

1983

1980

1976

1993

1994

1991

1981-84 1992-95

1992-95

1976-79

1990-92

2007-11

1982-85

1986-89

1979-81

1975-76, 78

### **Most Assisted Tackles**

#### Season (since 1975) 131 David Terry 1. 2. 122 Scott Zele Benny King 3. 119 4. 117 John Gamble 116 Mike Mangen 5. Frank Komar 116 116 Steve Groves 8. 104 Jabaar Thompson 102 Jabaar Thompson 9. Scott Zele 102

#### Career (since 1975)

1.	321	Mike Mangen
2.	297	Benny King
3.	294	Jabaar Thompson
4.	277	Tedd Lucas
5.	265	Scott Zele
6.	260	Noah Keller
	260	Brian Mays
8.	247	Steve Groves
9.	245	Bill Garrett
10.	225	Frank Komar

Game		
1.	6.0	Mario Daniel vs. Ball St.
2.	5.0	Dennis Chukwuemeka vs. Pittsburgh
	5.0	Andre Parker vs. Iowa St.
4.	4.0	Ernie Hodge vs. Kent State

**Most Tackles for Loss** 

4.	4.0	Ernie Hodge vs. Kent State	2006
	4.0	Rob Stover vs. UCF	2004
	4.0	Rob Stover vs. SE Missouri	2003
	4.0	Rob Stover vs. Akron	2002
8.	3.5	Neal Huynh vs. UMass	2012
	3.5	Dak Notestine vs. BGSU	2009
	3.5	Kevin Carberry vs. Akron	2003
	3.5	Jason Carthen vs. E. Michigan	1992
	3.5	Landon Cohen vs. Kent St.	2006
	3.5	Jameson Hartke vs. C. Michigan	2006
Seaso	n (sinc	e 1975)	
1.	24.0	Jason Carthen	1992
2.	18.0	Frank Komar	1980
3.	17.0	Matt Muncy	2006
	17.0	Jason Carthen	1991
5.	16.0	Matt Weikert	2000
	16.0	Mario Daniel	1996
	16.0	Benny King	1995
	16.0	Doug Mangen	1987
	16.0	Tarell Basham	2016
10.	15.0	Henry Jontony	1980
Caree	r (since	e 1975)	
1.	44.0	Jason Carthen	1990-92
2.	43.5	Quentin Poling	2014-17
3.	41.5	Tarell Basham	2013-16
4.	40.0	Benny King	1992-95
	40.0	Doug Mangen	1984-87
6.	39.5	Landon Cohen	2004-07
	39.5	Matt Muncy	2003-06
8.	34.0	Rob Stover	2002-04
9.	33.0	Frank Komar	1979-81
10.	31.0	Steve Groves	1975-76, 78

1996

2002

2000



### **DEFENSIVE RECORDS**

Defensive end Tarell Basham set single-season and career sack records for the Bobcats during the 2016 season. Basham finished with 11.5 sacks on the season and 29.5 for his career.

#### **Most Sacks** Game

Game			
1.	3.0	Nic Barber vs. New Mexico St.	2011
	3.0	Stafford Gatling vs. Louisiana	2010
	3.0	Dak Notestine vs. BGSU	2009
	3.0	Mario Daniel vs. Ball St.	1996
	3.0	Bobby Holloway vs. Hawaii	1996
	3.0	Andre Jackson vs. Toledo	1996
7.	2.5	Ty Branz at Akron	2013
	2.5	Kevin Carberry vs. Akron	2003
8.	2.0	Several Times	
		Last: vs. Akron	2016
Seasor	ı (sin	ce 1975)	
1.	11.5	Tarell Basham	2016
2.	9.0	Jason Carthen	1992
3.	8.0	Mario Daniel	1996
	8.0	Jason Carthen	1991
	8.0	Tom Kutz	1987
6.	7.5	Tarell Basham	2013
	7.5	Jameson Hartke	2006
8.	7.0	Rahim Slaise	1998
	7.0	Andre Jackson	1997
	7.0	John Guznik	1985
10.	6.5	Dak Notestine	2009
Career	(sinc	e 1975)	
1.	29.5	5 Tarell Basham	2013-16
2.	19.0	) Andre Jackson	1995-97
3.	18.0	) Quentin Poling	2014-17
4.	17.5	Jameson Hartke	2005-2008
5.	17.0	) Jason Carthen	1990-92
6.	14.0	) Leigh Barbour	1996-99
7.	14.0	) Rahim Slaise	1996-98
8.	13.0	) John Kraus	1996-99
9.	12.0	) Ed Shy	1986-89
10.	11.5	5 Matt Muncy	2003-06

### **Most Interceptions**

Game		•
1.	3	Tevell Jones vs. Bowling Green
1.	-	2
	3	Roger Smith vs. Marshall
	3	Eric Edwards vs. Richmond
	3	Joe Callan vs. Cincinnati
	3	Joe Callan vs. E. Michigan
	3	Joe Callan vs. N. Illinois
	3	Bill Frederick vs. Morris Harvey
	3	Paul Winemiller vs. Kent St.
	3	Pat Connelly vs. Butler
	3	Quentin Poling vs. Idaho
Seaso	n	
1.	*9	Joe Callan
2.	7	Tevell Jones
	7	John Dickason
	7	Jim McKenna
5.	6	Gerald Moore

- 6 **Dion Byrum** Bop White 6
- 6 Tom Ascani

#### Career

www.ohiobobcats.com

Joe Callan 1975-1. 18 **Bop White** 2. 17 13 Bert Dampier 1970-2 3. 13 T.J. Wright Mike Schott 5. 12 6. 11 Tevell Jones, 1994-9 11 Bill Mitchell 1968-11 **Bill Frederick** 1952-5 11 Jim McKenna 1947-4 Dion Byrum 10. 10 10 Vincent Short

### **Most Interception Return Yards**

Game	2		
1.	123	Dion Byrum vs. Pittsburgh	2005
Seaso	on		
1.	173	John Dickason	1960
2.	153	Dion Byrum	2005
3.	141	Tevell Jones	1996
4.	119	T.J. Wright	2003
5.	116	Bert Dampier	1971
6.	120	Javon Hagan	2016
7.	110	Joseph Callan	1979
8.	109	Tim Pringle	1988
9.	103	Travis Carrie	2013
10.	100	Julian Posey	2009
Caree	er		
1.	247	Bert Dampier	1970-72
2.	190	Travis Carrie	2008-13
3.	179	Joe Callan	1975-79
4.	177	Tevell Jones	1996-97
5.	173	John Dickason	1960
6.	172	T.J. Wright	2003-06
7.	166	Jim Albert	1961-63
8.	162	Dion Byrum	2002-05
9.	140	Mike Schott	1967-69
	140	Michael Mitchell	2005-08

# OMO BOELATS FOOTBLILL

		erc	eptions Returned for To	uchdowns
	Game			2005
1997	1. 2		Dion Byrum vs. Pittsburgh Several Times	2005
1987	2. 1		Several filles	
1982	Season			
1979		2	Dion Byrum	2005
1979		2	Quinton Poling	2015
1976 1953	2.	1	Several Times	
1955	Career			
1948		2	Quentin Poling	2013-Present
2014		2	Dion Byrum	2002-05
			,	
	Most P	as	s Break-Ups	
	Season			
1979	1. 19		Bradd Ellis	2017
1997	18		T.J. Wright	2006
1960	3. 16	-	Mark Parson	2006
1949	4. 13	-	Devin Bass Travis Carrie	2013 2011
2009 2005	13		Dion Byrum	2003
2003	13		Chip Cox	2002
1952	8. 12	2	Jamal Hudson	2018
	12		lan Wells	2014
	12	2	Chip Cox	2003
1975-79	Career			
1999-02	1.	44	T.J. Wright	2003-06
1970-72	2.	34	Bop White	1999-02
2003-06	3.	32	Devin Bass	2012-15
1967-69	4. 5.	31	Mark Parson Ian Wells	2005-08 2011-15
1994-97	5. 6.	30 29	Dion Byrum	2011-15
1968-70	0.	29	Chip Cox	2002-05
1952-54 1947-49	8.	25	Travis Carrie	2008-13
2002-05	9.	24	Bradd Ellis	2014-17
1977-80	10.	20	Kylan Nelson	2014-18
	Mast D		cos Dofondod (INT	
	Season	dS	ses Defended (INT	+ PDU)
		22	T.J. Wright	2006
		21	Bradd Ellis	2000
2005	3.	17	Devin Bass	2013
		17	Travis Carrie	2011
10/0	1	17	Mark Parson	2006
1960	1	16	Bop White	1999
2005 1996		15 15	Dion Byrum Chip Cox	2003 2002
2003	1	15	Tevell Jones	1996
1971	1	14	T.J. Wright	2003
2016			5	
1979	Career			
1988	1.	57	T.J. Wright	2003-06
2013	2.	51	Bop White	1999-02
2009	3.	39	Dion Byrum	2002-05
	4.	36 36	Travis Carrie Mark Parson	2008-13 2005-2008
		36	Devin Bass	2003-2008
1970-72	7.	33	Chip Cox	2012-2013
2008-13	8.	32	lan Wells	2011-2015
1975-79	9.	27	Bradd Ellis	2014-17
1996-97	10.	25	Javon Hagan	2016-present
1960		25	Kylan Nelson	2014-18
2003-06				
1961-63 2002-05	Longes	it l	nterception Returi	า
2002-03 1967-69	Game		•	
2005-08	1. 95	5.	Jim Albert vs. W. Michigan	1963
	2 89	8	Roh Short vs. Western Reserve	1950



88

2. 3. 85

4. 84

5. 81 Bob Short vs. Western Reserve

Dion Byrum vs. Pittsburgh

Steve Robinson vs. Kent St.

Travis Carrie vs. BGSU

1950

2005

1967

2011

# OMO BOBEATS FOOTBALL

#### Ohio Individual (since 1947) **Rushing Yards** 282 Kareem Wilson vs. Bowling Green **Rushing Touchdowns** 4 Seven Times; Last: Nathan Rourke vs. Akron Longest Run 93 Glenn Hunter vs. E. Michigan Passing Yards 394 Andy Vetter vs. Kent St. Completions 32 Donny Harrison vs. Bowling Green Passing Touchdowns 5 Boo Jackson vs. Akron Long Pass 98 Tom Dubs to Richard Hill vs. Kent St. Receptions 12 Bobby Cameron vs. Kent St. **Receiving Yards** 203 Todd Snyder vs. Dayton **Receiving Touchdowns** 3 Donte' Foster vs. Miami 2013 Taylor Price vs. Akron 2008 1972 Dave Juenger vs. Toledo Total Offense 395 Sammy Shon vs. E. Michigan 1980 All-Purpose Yards 322 Donte' Harden vs. Temple 2011 Points 24 Seven Times; Last: Nathan Rourke vs. Akron 2018 Field Goals Made 4 Louie Zervos vs. Texas State 2016 Longest Field Goal 56 Brian Huston vs. Bowling Green 1997 Longest Punt 75 Dave Zastudil vs. Akron 1998 75 Mike Green vs. Bowling Green 1975 Punt Return Yards 153 Dick Phillips vs. Western Reserve 1950 Longest Punt Return 88 Chris Garrett vs. W. Michigan 2006 **Kickoff Return Yards** 196 Joshua Abrams vs. Miami 2007 Longest Kickoff Return 100 DL Knock vs. Howard 2018 Tackles

23 Benny King vs. Ball St.

4.0 Rob Stover vs. SE Missouri

Rob Stover vs. Akron

Andre Jackson vs. Toledo

3 Seven Times; Last: Quentin Poling vs. Idaho

Tackles for Loss

4.0 Sacks

3.0 And Interceptions



A school-record crowd of 25,893 packed Peden Stadium on Sept. 8, 2012 to watch the Bobcats in their home-opener against New Mexico State. The Bobcats defeated the Aggies 51-24. The week before, Ohio defeated Penn State 24-14 to open the 2012

Ohio Team (since 1947)	
Points	
58 vs. UMass	2018
Total Offense	
664 vs. UMass	2018
Rushing Yards	
444 vs. Central Michigan	2000
Rushing Touchdowns	
7 vs. Central Michigan	2000
Passing Yards	
394 vs. Kent State	1977
Completions	
32 vs. Bowling Green	1983
Touchdown Passes	
5 vs. Akron	2008
Interceptions Thrown	
4 vs. Akron	1951
Field Goals Made	
3 Several Times; Last: vs. UMass	2018
Most Punts	
12 Three Times; Last vs. Marshall	1986
Punt Return Yards	4050
202 vs. Western Reserve	1950
Kickoff Return Yards	2007
261 vs. Miami	2007
First Downs	2000
38 vs. Tennessee Tech	2000
Offensive Plays	2014
110 vs. Bowling Green Yards Penalized	2014
155 vs. Kent	2007
	2007
Interceptions By 6 vs. Kent State	2005
	1949
6 vs. West Virginia Sacks	1949
9 vs. Bowling Green	1996
7 VS. Bowling Green Tackles for Loss	1990
19 vs. Akron	1998
Longest Winning Streak	1990
11	2017-present
	2017-picselli

1993

2003

2002

1996

2014

### Top Peden Crowds (Cap. 24,000)

PEDEN STADIUM RECORDS

	- cacii	cionas (capi z	.,,
1.	25,893	New Mexico State	Sept. 8, 2012
2.	25,542	Akron	Oct. 13, 2012
3.	25,211	Idaho	Sept. 20, 2014
4.	24,617	Connecticut	Sept. 5, 2009
5.	24,545	Pittsburgh	Sept. 9, 2005
6.	24,511	North Texas	Sept. 7, 2013
7.	24,836	Marshall	Sept. 14, 2013
8.	24,244	Marshall	Sept. 17, 2011
9.	24,000	Iowa State	Sept. 22, 2001
10.	24,311	Bowling Green	0ct. 11, 2014
11.	23,826	Central Michigan	0ct. 12, 2013
12.	23,673	Norfolk State	Sept. 22, 2012
13.	23,570	Central Michigan	Oct. 7, 2017
14.	23,566	Eastern Michigan	Oct. 15, 2016
15.	23,427	Miami	Oct. 20, 2001
16.	23,336	Buffalo	Sept. 20, 1997
17.	23,155	Gardner-Webb	Sept. 10, 2011
18.	23,146	Ball State	0ct. 15, 2011
19.	23,101	Bowling Green	Oct. 18, 1997
20.	23,093	Texas State	Sept. 3, 2016
Тор	Road C	rowds	
1.	105,075	Ohio State	Sept. 18, 2010
2.	105,002	Ohio State	Sept. 6, 2008
3.	101,362	Tennessee	Sept. 17, 2016
4.	97,186	Penn State	Sept. 1 2012
5.	93,222	Ohio State	Sept. 18, 1999
6.	84,002	Florida	Sept. 14, 2002
7.	74,676	Wisconsin	Sept. 12, 1998
8.	66,233	Virginia Tech	Sept. 15, 2007
9.	65,115	Virginia Tech	Sept. 17, 2005
10.	63,860	LSU	Sept. 30, 1989
	2. 3. 4. 5. 6. 7. 8. 9. 10. 11. 12. 13. 14. 15. 16. 17. 18. 19. 20. <b>Top</b> 1. 2. 3. 4. 5. 6. 7. 8. 9. 9. 10. 11. 12. 13. 14. 15. 16. 7. 8. 9. 9. 10. 11. 12. 13. 14. 15. 16. 17. 18. 19. 20. 10. 1. 1. 1. 1. 1. 1. 1. 1. 1. 1	1.         25,893           2.         25,542           3.         25,211           4.         24,617           5.         24,545           6.         24,511           7.         24,836           8.         24,244           9.         24,000           10.         24,311           11.         23,826           12.         23,673           13.         23,570           14.         23,566           15.         23,427           16.         23,336           17.         23,101           20.         23,093           Top Road CO           1.         105,075           2.         105,007           3.         101,362           4.         97,186           5.         93,222           6.         84,002           7.         74,676           8.         66,233           9.         65,115	1.       25,893       New Mexico State         2.       25,542       Akron         3.       25,211       Idaho         4.       24,617       Connecticut         5.       24,545       Pittsburgh         6.       24,511       North Texas         7.       24,836       Marshall         8.       24,244       Marshall         9.       24,000       lowa State         10.       24,311       Bowling Green         11.       23,826       Central Michigan         12.       23,673       Norfolk State         13.       23,570       Central Michigan         14.       23,566       Eastern Michigan         15.       23,427       Miami         16.       23,336       Buffalo         17.       23,155       Gardner-Webb         18.       23,101       Bowling Green         20.       23,093       Texas State         Top Road Crowds         1.       105,002       Ohio State         2.       105,002       Ohio State         3.       101,362       Tennessee         4.       97,186       Penn State



### **ALL-TIME RESULTS**

L L 0-45

T 0- 0

W 17- 3

L 0-10

L O- 6

L 0-71

T 0- 0

L 0-12

0-123

L 7-41

W 30- 0

L 2-20

T 3-3

L 0-21

L 0-52

L 6-8

L 0-29

T 0- 0 26-106

1908 (3-5-0 .375) **Coach Arthur McFarland** Marshall

1909 (2-4-2 .375) Coach Robert Woods

Ohio Northern

Mount Union

Wittenberg

Otterbein

Parkersburg HS

W. Va. Wesleyan

Otterbein

Wilmington

Ohio Northern

Heidelberg

Denison

Marietta

Wilmington

Pittsburgh

Muskingum

Ohio Wesleyan

West Virginia

Marshall

Otterbein

Kenyon

Muskingum

Wittenberg

, Ohio Wesleyan

Wittenberg

Buchtel

Miami

Marietta

1913 (2-5-1 .313) Coach Mark Banks Wilmington

Otterbein

West Reston

Cincinnati

Muskingum

Otterbein

Denison

L 0-27

48-168

W.Va. Wesleyan

Marietta

1912 (1-7-1 . 167 **Coach Arthur Hinaman** Kenyon

Otterbein

Miami Ohio Northern

Muskingum W

1910 (0-6-1 .071) Coach Robert Woods Kentucky State

1911 (3-3-2 .500)

Coach Arthur Hinaman

Miami

Denison

				1	
1894 (0-1-0	.000)			Cincinnati	W 16-0
No Coach				Otterbein	T 0-0
M	larietta	L	0-8	Muskingum	W 17-5
1005 (2.2.0	(00)			Marietta	T 11-11
1895 (2-3-0 Coach Harve				1902 (0-5-1 .083)	108-43
	arker HS	W	18-0	Coach Harold Monosmith	
	hio Wesleyan	L 0-38	10 0	Parkersburg HS	T 0- 0 Ohio
	arietta	L 0-24		State L	0- 17
М	larietta	L	0-66	Parkersburg AC L	0-31
La	ancaster	W 60-0		W. Pennsylvania L	. 0-34 Bethany
		78-128		L 0-11	
				Marietta	L 0-50
1896 (4-2-1					0-143
Coach Frank	arietta	L 10-22		1903 (2-4-0 .333)	
	hillicothe	W 12-6		Coach Fred Sullivan	
Cincinnati	L 0-52	11 12 0		Gallipolis	W 28- 0
Pa	arker HS	T 0-0		Mercer Bus. College	W 5-0
Po	ortsmouth	W 18-0		Marietta	L 5-28
D	enison	W 18-12		Wittenberg	L 0-40
Cł	hillicothe YMCA	W 22-8		Otterbein	L 0-22
	70-100			Marietta	L 0-54
1007/7 2 4	779)				38-144
1897 (7-2-0 Coach Warw				1904 (2-4-1 .357)	
	incinnati	L	0- 12	Coach Henry Hart	
-	larietta	L	0-4	Mercer Bus. College	W 34-0
М	luskingum	W	32- 0	Marietta	L 0-31
D	enison	W	28- 0	Wittenberg	L 5-10
	hio Medical	W	12- 0	Otterbein	L 0-18
-	tterbein	W	24- 0	Buckhannon	L 0-18
	larietta /oct.Virginia	W	6-4	Athens HS Bethamy	W 12-0
	/est Virginia & D Institute	W	12-0 36-6	Bethany	T 6-6 57-83
U	ע א איזאנונענפ	VV	30- 0 150-26		57-63
			.50 20	1905 (2-5-2 .333)	
1898 (1-2-1	.375)			Coach Joseph Railsback	
Coach Peter				Marietta	T 0- 0
	ncinnati	T	12-12	Washington & Jefferson	L 0-57
	ayton "Y"	W	11-5	West Virginia	L 0-28
	hio Medical	L	0-12	Otterbein	L 5-6
W	/est Virginia	L	0-16 23-45	Ohio Northern Muskingum	L 0-44 T 0-0
			20-40	Muskingum Marshall	I 0-0 L 5-6
1899 (2-2-0	.500)			Marshall Marietta W 6- 0	L 3- 6 Muskingum
Coach Fred S				W 32- 0	maskingun
	luskingum	W	33- 0		48-141
	hio Medical	L	0-36		
	hio State	L	0-41	1906 (7-1-0 .875)	
N	elsonville	W	45- 0	Coach Arthur McFarland	
			78-77	Columbus East HS	W 20-0
1000/245	257)			West Virginia	W 9-6
1900 (2-4-1 Coach Karl C				Otterbein Buckhannon	W 10-0 W 65-0
	.ore arkersburg AC	L	0-5	Muskingum	W 65-0 W 16-5
	hio State	L	0-20	Cincinnati	W 16-5
	tterbein	Ŵ	12- 0	Denison	W 20-0
0	hio Wesleyan	W	17- 0	Marietta	L 2-12
	ashington & Jefferso		0-49		158-28
	/ittenberg	T	5-5		
0	hio Wesleyan	L	5-6	1907 (3-4-1 .438)	
			39-85	Coach Arthur McFarland	
1001 / 1 2	770)			Parkersburg "Y"	T 6-6
1901 (6-1-2 Coach Art Jo				West Virginia D & D Institute	L 5-35 W 47-0
	nes hio Wesleyan	W	6-5	Ohio Wesleyan	W 47-0 L 0-6
	arkersburg HS	W	35-0	Parkersburg "Y"	W 0-0
	hio State	L	0-17	Mount Union	L 0-30
Pa					
Pa O	enison	W	12-0	Ohio Northern	W 8-0
Pa Ol De		W W	12- 0 11- 5	Ohio Northern Marietta	W 8-0 L 0-60

	Miami L 6-44
	Wooster W 7- 6
W 59-0	Marietta L 7-13
L 0-10 L 0-5	55-159
L 0-12	1914 (4-4-0 .500)
W 14-11	Coach Mark Banks
W 25-5	Otterbein W 36- 0
L 5-6	Miami W 6-0
L 0-15	Denison L 0-20
103-64	Ohio Wesleyan W 16- 7
	Marietta L 19-23 Wooster W 36-6
	Mount Union L 6-28
L 0-11	Cincinnati L 0-15
L 3-18	119-99
0- 45	1915 (8-1-0 .889)
0-0	Coach Mark Banks
17- 3 6- 0	Marshall W 21- 7 Transylvania W 5- 0
)- 29	Ohio Northern W 16- 0
- 0	Cincinnati W 15- 0
	Muskingum W 36- 0
	Otterbein W 48-7
	Marietta W 16- 6
0- 10	Wittenberg W 12- 0 Miami L 6-13
L 0-12	175-33
L 0-12	
- 6	1916 (5-2-1 .688)
- 71	Coach Mark Banks
- 0 - 12	Ohio Wesleyan T O- O Svracuse L O- 72
12	Syracuse L 0-72 Otterbein W 13-7
	Kenyon W 6- 0
	Wittenberg W 9-3
	Cincinnati W 33-10
L 0-10	Wooster L 0- 9
L 0-3 T 5-5	Oberlin W 13- 7 154-108
T 11-11	100-+01
W 16-0	1917 (3-5-0 .375)
W 50-0	Coach Mark Banks
L 0-10	Wooster L 0- 20
W 6-5 88-44	Ohio Wesleyan L O- 14 Carnegie Tech L O- 21
00-44	Cincinnati W 22- 0
	Baldwin-Wallace W 43- 0
	Kenyon W 20- 0
T 7-7	Oberlin L 0-46 Marietta
. 6-8 L 12-27	L 0- 6 185-107
L 0-6	1918 (4-0-1 .900)
L 0-27	Coach Frank Gullum
L 6-18	Ohio St. Freshman W 13- 6
W 10-7	Cincinnati T 6-6
7- 41	Denison W 7- 0
	Camp Sherman W 62- 0 Marietta W 52- 7
	140-19
	1919 (3-5-0 .375)
30- 0	Coach Frank Gullum
20 - 3	Muskingum W 13- 6 Akron L 6- 10
21	Heidelberg L 6-70
52	Kenyon W 19- 7
	Ohio Wesleyan L 0- 6
	Baldwin-Wallace W 80- 0
	Wittenberg L 7-33 Denison L 16-32
	Denison L 16-32 147-101
	וטו לדו
	1920 (4-3-0 .571)

www.ohiobobcats.com

# OMO BOSENTS FOOTBALL

			1
Coach Russ Finsterwald			Ohio
Bethany	W	7-0	Mari
Cincinnati	L	0-6	Witte
Marshall	W	55-0	
Otterbein	W	54-14	1927 (4-2-2 .62
Denison	L	0-17	Coach Don Ped
Heidelberg	L	0-7	Rio
Akron	W	39-0	Mich
ANOI		155-44	Ohio
		172-44	Mari
1921 (4-4-1 .500)			Witte
Coach Russ Finsterwald			Deni
Morris Harvey	W	40- 0	Cinci
Syracuse	L	0-38	Ohio
Bethany	L	0-13	
West Virginia	L	0-7	
Denison	L	7-14	1928 (6-3-0 .66
Baldwin-Wallace	W	35-0	Coach Don Ped
Cincinnati	W	7-6	Rio G
Columbia	W	23-21	West
Marietta	T	0-0	Witte
		112-99	Cinci
1922 (5-3-0.625)			Ohio
Coach Russ Finsterwald			Mian
Baldwin-Wallace	W	28- 0	Mari
Marietta	w	3-0	Ohio
West Virginia	Ľ	0-28	Deni
Bethany	Ĺ	0-7	Dem
Xavier	L	7-13	1929 (9-0-0 1.0
Western Reserve	W	35-0	Coach Don Ped
	W	- 0 7- 0	
Denison			(Buckeye A. A.
Otterbein	W	20-0	India
/>		100-48	West
1923 (3-5-1.389)			Ohio
Coach F. B. Heldt			Mus
Marietta	L	3-7	Cinci
Denison	T	7-7	Mian
Kenyon	W	14- 0	Deni
Western Reserve	W	7-0	Mari
Xavier	L	7-15	Witte
Oberlin	L	0-6	
Ohio Wesleyan	L	0-40	1930 (8-0-1.94
Rio Grande	W	20- 0	Coach Don Ped
Cincinnati	L	7-13	(Buckeye A. A.
		65-88	Wilm
1924 (4-4-0 .500)			Butle
Coach Don Peden			West
Rio Grande	W	10- 0	West
Wittenberg	Ľ	0-3	Mian
Oberlin	L	7-13	Cinci
Kenyon	W	6-0	Deni
Ohio Northern	Ľ	7-12	Dayt
	W	21-17	
Marietta			Ohio
Denison	L	7-14	4034 (7.4.0.0
Ohio Wesleyan	W	6-0	1931 (7-1-0.87
		64-59	Coach Don Ped
1925 (6-2-0 .750)			(Buckeye A. A.
Coach Don Peden			India
Rio Grande	W	19-6	Butle
Denison	W	26- 0	Deni
Toledo	W	7-0	Simp
Ohio Wesleyan	L	0-26	Cinci
Ohio Northern	L	0-6	Ohio
Marietta	W	10- 0	DePa
Cincinnati	W	13-2	Miar
Wittenberg	W	20- 0	
		95-40	1932 (7-2-0 .77
1926 (5-2-1 .688)			Coach Don Ped
Coach Don Peden			Rio G
Rio Grande	W	40- 0	India
Akron	Ľ	0-3	Fran
Denison	W	6-0	Navy
Cincinnati	W	38-7	Miar
Ohio Wesleyan	T	0-0	Geor
onio wesieydii	I	0-0	Witte
			VVILU

	Ohio Northern	W	9- 0
	Marietta	W	12- 0
	Wittenberg	L	6-7
	2 (25)		111-17
	-2 .625) 1 Peden		
	Rio Grande	W	21- 0
	Michigan	L	0-27
	Ohio Northern	W	25- 0
	Marietta	W	20- 0
	Wittenberg	L	0-28
	Denison Cincinnati	W	12- 7 7- 7
	Ohio Wesleyan	Ť	0-0
			85-69
	0.667)		
ch Dor	<b>i Peden</b> Rio Grande	w	45-7
	West Liberty	W	45- 7 14- 6
	Wittenberg	L	12-13
	Cincinnati	W	66-6
	Ohio Northern	W	39- 0
	Miami	L	13-20
	Marietta	W	40-0
	Ohio Wesleyan Denison	L W	0-7 27-13
	Denison	**	256-72
9 (9-0	0 1.000)		
	Peden		
keye	A. A. Champion)		
	Indiana	W	18-0
	West Liberty Ohio Wesleyan	W W	26-0 21-7
	Muskingum	W	59-0
	Cincinnati	W	35-0
	Miami	W	14-0
	Denison	W	54-0
	Marietta	W	45-0
	Wittenberg	W	33-0 305-7
0 (8-0	1.944)		303-7
	Peden		
keye	A. A. Champion)		
	Wilmington	W	27- 0
	Butler	W	12-7
	West Liberty Western Reserve	T W	13-13 47- 0
	Miami	W	47- 0 27- 6
	Cincinnati	W	48-0
	Denison	W	36-0
	Dayton	W	10- 6
	Ohio Wesleyan	W	7-0
1 (7.1	0 .875)		227-32
	Peden		
	A. A. Champion)		
	Indiana	L	6-7
	Butler	W	40- 0
	Denison	W	33-0
	Denison Simpson	W	22- 0
	Denison Simpson Cincinnati		22- 0 13- 7
	Denison Simpson	W W	22- 0
	Denison Simpson Cincinnati Ohio Wesleyan	W W W	22- 0 13- 7 18- 0 27- 0 13- 0
	Denison Simpson Cincinnati Ohio Wesleyan DePauw Miami	W W W W	22- 0 13- 7 18- 0 27- 0
	Denison Simpson Cincinnati Ohio Wesleyan DePauw Miami <b>0.778)</b>	W W W W	22- 0 13- 7 18- 0 27- 0 13- 0
	Denison Simpson Cincinnati Ohio Wesleyan DePauw Miami 0.778) Peden	W W W W	22- 0 13- 7 18- 0 27- 0 13- 0 172-14
	Denison Simpson Cincinnati Ohio Wesleyan DePauw Miami <b>0.778)</b>	W W W W	22- 0 13- 7 18- 0 27- 0 13- 0
	Denison Simpson Cincinnati Ohio Wesleyan DePauw Miami <b>0.778)</b> Reden Rio Grande	W W W W	22- 0 13- 7 18- 0 27- 0 13- 0 172-14
	Denison Simpson Cincinnati Ohio Wesleyan DePauw Miami <b>0.778)</b> <b>Peden</b> Rio Grande Indiana	W W W W	22- 0 13- 7 18- 0 27- 0 13- 0 172-14 19- 0 6- 7
	Denison Simpson Cincinnati Ohio Wesleyan DePauw Miami <b>0.778)</b> Peden Rio Grande Indiana Franklin Navy Miami	W W W W W L W U L	22- 0 13- 7 18- 0 27- 0 13- 0 172-14 19- 0 6- 7 39- 0 14- 0 0-16
	Denison Simpson Cincinnati Ohio Wesleyan DePauw Miami <b>0.778)</b> <b>Peden</b> Rio Grande Indiana Franklin Navy Miami Georgetown	W W W W W L W W L W	22-0 13-7 18-0 27-0 13-0 172-14 19-0 6-7 39-0 14-0 0-16 27-0
	Denison Simpson Cincinnati Ohio Wesleyan DePauw Miami <b>0.778)</b> Peden Rio Grande Indiana Franklin Navy Miami	W W W W W L W U L	22- 0 13- 7 18- 0 27- 0 13- 0 172-14 19- 0 6- 7 39- 0 14- 0 0-16

	Ohio Wesleyan Cincinnati
1933 (6-2	-1 722)
Coach Do	
	Morris Harvey
	Purdue
	Franklin
	Miami Transylvania
	Wittenberg
	Marshall
	Cincinnati Ohio Wesleyan
1934 (4-4 Coach Do	
COACH DO	Rio Grande
	Indiana
	Georgetown
	Miami
	Marshall
	West Virginia Cincinnati
	Dayton
	Ohio Wesleyan
1935 (8-0	-0 1.000)
Coach Do	on Peden
(Buckeye	A. A. Champion)
	Illinois
	John Carroll Marshall
	Dayton
	Miami
	Muskingum
	Cincinnati
	Ohio Wesleyan
1936 (5-2	-1 .688)
Coach Do	
(Buckeye	A. A. Champion)
	Purdue Marshall
	Kent
	Miami
	Cincinnati
	Muskingum
	Ohio Wesleyan
	John Carroll
1937 (5-3	,
Coach Do	n Peden Rio Grande
	Illinois
	Western Reserve
	Miami
	Dayton
	Marshall
	Cincinnati Rutgers
	Ohio Wesleyan
1938 (7-2	-0 .778)
Coach Do	n Peden
(Buckeye	A. A. Champion)
	Illinois Xavier
	Xavier Western Reserve
	Wayne
	Cincinnati
	Miami

### **ALL-TIME RESULTS**

	1		
W 25-0	Dayton	L 0-13	
W 23-0	Marshall	W 14-7	
172-29	Ohio Wesleyan	W 28-0	
		161-89	
	1939 (6-3-0 .667)		
W 61-0	Coach Don Peden	1 7 14	
L 6-13 W 78-0	Western Kentucky Butler	L 7-14 L 7-12	
W 78-0 W 6-0	Western Reserve	W 14-12	
W 68-0	Ohio Wesleyan	L 7-12	
W 39-0	Xavier	W 20-6	
T 0-0	Dayton	W 14-0	
L 0-2	Morris Harvey	W 14-13	
W 19-13	Miami	W 20-7	
277-28	Western Michigan	W 13-6	
		116-82	
W 52 0	1940 (5-2-2 .667)		
W 53-0 L 0-27	Coach Don Peden Youngstown St.	W 13-0	
W 36-6	Butler	T 7-7	
L 0-7	Western Michigan	W 20-7	
W 8-0	Furman	W 15-6	
L 2-7	Ohio Wesleyan	T 0-0	
T 0-0	Miami	W 27-0	
W 17-0	Western Reserve	L 0-6	
L 0-20	Dayton	W 7-0	
116-67	Xavier	L 0-6	
		89-32	
	1941 (5-2-1 .688) Coach Don Peden		
W 6-0	Western Kentucky	W 20-7	
W 49-0	Butler	W 20-7	
W 20-13	Miami	W 26-0	
W 26-0	Ohio Wesleyan	W 21-0	
W 20-0	Dayton	W 21-7	
W 20-17	Youngstown St.	L 0-14	
W 16-6	Western Reserve	L 0-7	
W 13-0	Akron	T 0-0	
170-36		108-42	
	1942 (5-3-0 .625)		
	Coach Don Peden		
L 0-47	Akron	W 39-0	
T 13-13	Butler	W 6-0	
W 6-0	Cincinnati	L 7-26	
L 0-3	Ohio Wesleyan	W 26-14	
W 10-7	Miami	W 39-13	
W 32-0	Western Reserve	L 7-20	
W 20-0	Xavier	W 20-14	
W 21-0 102-70	Dayton	L 0-20 144-107	
102-70		144-107	
	1943 (No Record)		
W 80-0	Ohio University did not field a foo	otball team due to	
L 6-20	World War II		
L 0-7			
W 19-0	1944 (No Record)		
L 0-6	Ohio University did not field a foo	otball team due to	
T 13-13 W 17-0	World War II		
W 17-0 W 13-0	1945 (3-4-0 .429)		
W 13-0 W 20-6	Coach Don Peden		
168-52	Bowling Green	L 0-6	
	Western Michigan	L 20-21	
	Cincinnati	W 20-19	
	Circiniau		
	Miami	L 0-34	
W 6-0	Miami Murray State	L 13-19	
W 14-12	Miami Murray State Baldwin-Wallace	L 13-19 W 33-7	
W 14-12 L 14-26	Miami Murray State	L 13-19 W 33-7 W 14-0	
W 14-12 L 14-26 W 52-7	Miami Murray State Baldwin-Wallace	L 13-19 W 33-7	
W 14-12 L 14-26	Miami Murray State Baldwin-Wallace	L 13-19 W 33-7 W 14-0	



### **ALL-TIME RESULTS**

#### Coach Don Pode

Coach Doi	n Peden			
	Murray State	W	27- 7	
	Western Michigan	W	25-7	
	Muskingum	W	38-0	1952 (6
	Ohio Wesleyan Baldwin-Wallace	W	49- 7 21-14	Coach
	Xavier	W	21-14	
	Cincinnati	L	0-19	
	Miami	L	14-23	
	Dayton	L	7-14	
			206-97	
1047/2 5	1 200 1 2 0 250 MA	0		
Coach Ha	-1 .389, 1-3-0 .250 MA rold Wise	()		
coucinnai	Ohio Northern	W	34- 0	
	Butler	W	14-7	
	at Western Reserve	L	7-20	
	at Bowling Green	L	0-2	1953 (6
	at Miami	L	0-21	MAC Ch Coach (
	Cincinnati	L	0-34	coacity
	Ohio Wesleyan Dayton	L	7-7 6-8	
	Xavier	W	12-7	
	Autor	80-116	12 /	
	-0 .333, 2-3-0 .400 MA	C)		
Coach Ha				
	Bowling Green	L	7-13	
	at Washington & Lee	L	0-13	
	at Cincinnati at Western Reserve	L	13-18 37-7	
	Miami	L	0-21	1954 (6
	Duquesne	W	14-13	Coach (
	at West Virginia	L	6-48	
	at Butler	W	14- 6	
	Western Michigan	L	7-40	
1040/4 4	1 500 2 2 0 500 MA	98-179		
	-1 .500, 2-2-0 .500 MA roll Widdoes	()		
coacii cai	West Virginia	W	17-7	
	at Western Michigan	W	16- 6	
	at Kent	W	34-6	
	at Western Reserve	Т	7-7	
	at Miami	L	0-26	1955 (5
	at Marshall	L	6-14	Coach (
	Cincinnati Butler	L	13-34 14- 0	
	Buffalo	L	7-20	
	buildio	114-120	7 20	
	-0 .600, 2-2-0 .500 MA	C)		
Coach Car	roll Widdoes			
	at Akron	W	28-6	
	at Illinois at Butler	L	2-28 21-14	
	Western Reserve	W	35-0	
	at Kent	Ľ	13-35	
	Miami	L	20-28	1956 (2
	at Cincinnati	L	0-23	Coach (
	at Buffalo	W	22-14	
	Western Michigan	W	10-7	
	Marshall	W 165-161	14- 6	
		101-001		
1951 (5-4	-1 .550, 2-2-0 .500 MA	C)		
	roll Widdoes			
	at Morris Harvey	W	26- 0	
	Akron	W	40- 7	
	at Western Michigan	W	13-0	
	Bowling Green	W	28-7	1957 (2
	at Miami Kent	L	0- 7 28-27	Coach
	at Toledo	VV L	20-27 6-13	
	Cincinnati	L	0-40	

	Eastern Kentucky	L	13-27	
	at Marshall	T	13-13	
		167-141		
7 (6 7	-1 .722, 5-2-0 .714 MA	0		
	roll Widdoes	(C)		
	at Morris Harvey	W	20- 6	
	Toledo	W	22-20	
	at Western Reserve	W	22-7	
	at Kent Miami	W	27- 18 0- 20	
	Western Michigan	W	28-13	
	at Cincinnati	L	7-14	
	at Bowling Green	W	33-14	
	Marshall	T	21-21	
		180-133		
3 (6-2	-1 .722, 5-0-1 .917 MA	IC)		
C Chan	npion			
ch Car	roll Widdoes			
	at Toledo at Harvard	W	26- 0 0-16	
	Western Reserve	W	39- 0	
	Kent	W	40-21	
	at Miami	T	7-7	
	at Western Michigan	W	67-12	
	Morris Harvey	W	38-7	
	Bowling Green at Marshall	VV L	22-14 6-9	
	at marshall	L	245-86	
•	-0 .667, 5-2-0 .714 MA	IC)		
ch Car	roll Widdoes Xavier	W	12- 0	
	Toledo	W	28-20	
	at Western Reserve	W	37- 0	
	at Kent	W	14- 7	
	Miami	L	13-46	
	at Harvard	L	13- 27 6- 19	
	at Western Michigan at Bowling Green	W	0- 19 26- 14	
	Marshall	w	26-25	
		175-158		
	-0 .556, 3-3-0 .500 MA	0		
•	-0 .556, 3-3-0 .500 MP roll Widdoes	ic)		
	at Youngstown St.	W	6- 0	
	Marshall	W	13- 6	
	at Toledo	W	40-13	
	Kent at Miami	L	14- 20 7- 34	
	at Indiana	L	14-21	
	Western Michigan	W	40-14	
	Bowling Green	L	0-13	
	Morris Harvey	W	32-13	
		166-134		
6 (2-7	-0 .222, 2-4-0 .333 MA	IC)		
	roll Widdoes			
	at Florida State	L	7-47	
	Toledo at Xavier	L	13-19 7-31	
	at Kent	L	13-32	
	Miami	L	7-16	
	Louisville	L	19-25	
	at Western Michigan	W	27-0	
	at Bowling Green Marshall	L	27-41 16-0	
	widtStidtl	VV	16- 0 36-211	
			55 211	
	-1 .278, 1-4-1 .250 MA	C)		
ch Car	roll Widdoes		50 0	
	at Indiana (Pa.) at Toledo	W	50- 0 6-14	
	Kent	L	9-14 9-14	

Nov. 24 at Iowa State

### <u>0;110 2024,175 F0072/14</u>

Sun Bowl

T

	at Harvard	L	7-14
	at Miami	L	0-26
	at Marshall	L	28-34
	Western Michigan	W	20- 7
	Bowling Green	T	7-7
	at Louisville	L	7-40
		134-156	
1958 (5-	4-0 .556, 2-4-0 .333 N	IAC)	
Coach Bi		-	
Youngsto		W	
	Toledo	W	
	at Kent	L	
	at Dayton	W	
	Miami	L	
	Marshall	W	
	at Western Michigan at Bowling Green	L	6-33
	Louisville	Ŵ	23- 6
	Louisvine	159-102	25 0
1959 (7- Coach Bi	2-0 .778, 4-2-0 .667 N ill Hess	AAC)	
at Toledo		36-7	
	Kent	W	46- 0
	Xavier	W	
	at Youngstown St.	W	44- 12
	at Miami	L	0-24
	Western Michigan	W	12- 9
	at Marshall	W	21-14
	Louisville	W	22-15
	Bowling Green	L	9-13
		215-101	
	•		
Sept. 17	at Dayton	W	
Sept. 24	Toledo	W	
0ct. 1	at Kent	W	25-8
Oct. 8	at Boston University	W	36- 6
0ct. 15 0ct. 22	at Xavier Miami	W	6-0 21-0
Oct. 22 Oct. 29	at Western Michigan	W	21- 0 24- 0
Nov. 5	Marshall	Ŵ	19- 0
Nov. 12	at Bowling Green	Ŵ	14- 7
Nov. 19	Southern Illinois	W	48- 6
			269-34
1961 (5-	3-1 .611, 3-2-1 .583 N	IAC)	
Coach Bi			10 (
Sept. 23 Sept. 30 k	at Toledo (ent	W	
Sept. 30 k Oct. 7	at Dayton	W	17-23 14-13
oct. 7 Oct. 14	Xavier	L	3- 6
0ct. 21	at Miami	Ŵ	28-18
0ct. 28	at Delaware	w	17-16
Nov. 4	at Marshall	W	14- 7
Nov. 11	Bowling Green	L	6-7
Nov. 18		T	20-20
		129-116	
1962 (8- Coach Bi	3-0 .727, 5-1-0 .833 N III Hess	IAC)	
Sept. 22	Toledo	w	31- 0
Sept. 22	Kent	Ŵ	
Oct. 6	at Dayton	Ŵ	
0ct. 13	Xavier	W	20- 6
0ct. 20	Miami	W	12- 6
0ct. 27	at Buffalo	W	41- 6
Nov. 3	Marshall	W	35- 0
Nov. 10	at Bowling Green	L	6-7
Nov. 17	at Western Michigan	W	32-16
Nov 24	at Iowa State		22-31

#### Dec. 31 West Texas State L 14-15 261-112 1963 (6-4-0 .600, 5-1-0 .833 MAC) MAC Champion Coach Bill Hess Sept. 21 Buffalo L 0-7 Sept. 28 at Dayton W 13-6 W 20-0 0ct. 5 Kent Oct. 12 at Toledo L 17-18 Oct 19 Delaware I 12-29 0ct. 26 at Miami W 13-10 Nov. 2 at Xavier L 0-20 Western Michigan W 27-13 Nov. 9 Nov. 16 Bowling Green W 16- 0 Nov. 23 at Marshall W 17-0 135-103 1964 (5-4-1 .550, 3-2-1 .583 MAC) Coach Bill Hess Sept. 19 at West Texas State W 16-14 Sept. 26 at Purdue L 0-17 Oct 3 at Kent T 3-3 Oct. 10 Toledo W 21-12 0ct. 17 L 19-23 Xavier Oct 24 Miami W 10-7 Oct. 31 Dayton W 24-0 Nov 7 at Western Michigan I 8-13 Nov. 14 at Bowling Green W 21-0 Nov. 21 Marshall L 0-10 122-99 1965 (0-10-0 .000, 0-6 .000 MAC) Coach Bill Hess Sept. 18 West Texas St. L 0-7 Sept. 25 at Maryland L 7-24 L 10-27 0ct. 2 Kent at Toledo I 7-21 0ct. 9 0ct. 16 Xavier L 19-21 Oct. 23 at Miami L 0-34 Oct. 30 at Dayton L 7-13 L Nov. 6 Western Michigan 6-17 Nov. 13 Bowling Green L 7-17 Nov. 20 at Marshall L 14-29 77-210 1966 (5-5-0 .500, 3-3 .500 MAC) Coach Bill Hess Sept. 17 at Purdue L 3-42 W 23-14 Sept. 24 at Boston College Oct. 1 at Kent W 12-10 Toledo W 21-6 0ct. 8 Oct. 15 Xavier W 24-10 Oct. 22 Miami L 13-33 Oct. 29 Dayton I 12-20 Nov. 5 at Western Michigan L 13-20 Nov. 12 at Bowling Green L 0-28 W 28-0 Nov. 19 Marshall 149-183 1967 (6-4-0 .600, 5-1-0 .833 MAC) MAC Co-Champion Coach Bill Hess 20-14 ept. 16 at Toled 14 0

Sept. 16	at loledo	W	20-14
Sept. 23	at Marshall	W	48-14
Sept. 30	Kent (forfeit)	W	1- 0
0ct. 7	at Kansas	W	30-15
0ct. 14	William & Mary	L	22-25
0ct. 21	at Miami	L	15-22
Oct. 28	at Dayton	L	9- 10



L 22-31

### 0#110 8032##5 700773/44

Nov. 4	Western Michigan	W	20- 10
Nov. 11	Bowling Green	W	31-7
Nov. 18	at Penn State	L	14-35
		210-152	
10/0/10	1 0 000 ( 0 0 1 0		
MAC Cha	-1-0 .909, 6-0-0 1.00 mnion	U MAC)	
Coach Bi	•		
Sept. 21	Marshall	W	48- 8
Sept. 28	at Kent	W	31-7
0ct. 5	Toledo	W	40-31
0ct. 12	at William & Mary	W	41- 0
0ct. 19 0ct. 26	Miami Dayton	W	24- 7 42-12
Nov. 2	at Western Michigan	W	42- 12 34- 27
Nov. 2	at Bowling Green	Ŵ	28-27
Nov. 16	at Cincinnati	W	60-48
Nov. 23	Northern Illinois	W	28- 12
	Tangerine Bowl		
Dec. 28	Richmond	L	42-49
		418-228	
1969 (5-4	I-1 .550, 2-3-0 .400 M	AAC)	
Coach Bi			
Sept. 20	Kent	W	35- 0
Sept. 27	at Minnesota	T	35-35
0ct. 4	at Toledo	L	9-34
0ct. 11	Xavier	W	31-6
0ct. 18 0ct. 25	Miami at Penn State	L	21-24 3-42
Nov. 1	Western Michigan	W	22- 17
Nov. 8	Bowling Green	Ľ	16-23
Nov. 15	Cincinnati	W	46- 6
Nov. 22	at Marshall	W	38-35
		256-222	
1070 (4)			
1970 (4-: Coach Bi	5-0 .444, 3-2-0 .600 N Il Horr	AAC)	
Sept. 19	at Kent	W	24-14
Sept. 26	at Minnesota	Ľ	7-49
0ct. 3	Toledo	L	7-42
0ct. 10	Dayton	W	17-14
0ct. 17	Miami	W	23-22
Oct. 24	at Cincinnati	L	21-29
Oct. 31 Nov. 7	at Western Michigan at Bowling Green	L	23-52 34-7
Nov. 7 Nov. 14	at Penn State	vv L	22-3
1101.14		178-261	22 5
	5-0 .500, 2-3-0 .400 M	AAC)	
Coach Bi			
Sept. 18 Sept. 25	Bowling Green	L	19-20
3ept. 25 Oct. 2	Kent at Toledo	vv L	37-21 28-31
0ct. 9	at Kentucky	W	35- 6
0ct.16	at Miami	W	3- 0
0ct. 23	at Virginia Tech	L	29-37
0ct. 30	Western Michigan	L	14-28
Nov. 6	at Tulane	W	30- 7
Nov. 13 Nov. 20	Cincinnati at Marshall	L	15-23 30-0
NOV. 20	dl WidfSildli	240-173	30- 0
		2 TO 1/J	
1972 (3-8	3-0 .273, 1-4-0 .200 M	AAC)	
Coach Bi			
Sept. 9	Central Michigan	w	26-21
Sept. 16	at Idaho	L	14-17
Sept. 23 Sept. 30	at Kent Toledo	L	14- 37 38- 22
oct. 7	at Cincinnati	W	28-12
0ct. 14	Miami	L 7-31	
0ct. 21	Virginia Tech	L	21-53
0ct. 28	at Western Michigan	L	17-34
Nov. 4	at Bowling Green	L	0-17
Nov. 11	at Tulane	L	6-44

Nov. 18	Marshall	L 185-321	14-31
1973 (5-5 Coach Bil	5-0 .500, 2-3-0 .400 I Hess	MAC)	
Sept. 22	Kent L	7-35	
Sept. 29	at Toledo	L 8-35	
0ct. 6	at Northwestern	W	14- 12
0ct. 13	at Miami	L	6-10
0ct. 20	at South Carolina	L	22-38
0ct. 27	Western Michigan	W	16- 0
Nov. 3	Bowling Green	W	24-23
Nov. 10	Cincinnati	W	14-8
Nov. 17	at Penn State	L	10-49
Nov. 17	at Marshall	W	35-21
1107. 24		156-231	33-21
		150-251	
1974 (6-5 Coach Bil	5-0 .546, 3-2-0 .600 I Hess	MAC)	
	at North Carolina	L	7- 42
Sept. 14 Sept. 21	at Kent	W	20- 0
		L	
Sept. 28	Toledo Northorn Illinoic	-	16-19
0ct. 5	Northern Illinois	W	31-14
0ct. 12	Miami	L	3-31
Oct. 19	Morehead St.	W	49- 10
0ct. 26	at Western Michigan	W	26-3
Nov. 2	at Bowling Green	W	33-22
Nov. 9	at Cincinnati	L	13-35
Nov. 16	at Penn State	L	16-35
Nov. 23	Marshall	Ŵ	35- 0
1101.25	marshan	249-211	55 0
		249-211	
	5-1 .500, 3-3-1 .500	MAC)	
Coach Bil			
Sept. 13	at Central Michigan	T	6-6
Sept. 20	Ball State	W	10- 0
Sept. 27	Kent	W	23-21
0ct. 4	at Minnesota	L	0-21
0ct. 11	at William & Mary	W	22- 8
0ct. 18	at Miami	L.	9-17
0ct. 10	at Toledo	L	10-14
		W	
Nov. 1	Western Michigan		24-10
Nov. 8	Bowling Green	L	17-19
Nov. 15	Cincinnati	L	5-6
Nov. 22	at Marshall	W	38-21
		164-143	
1976 (7-4	I-0 .636, 6-2-0 .750	MAC)	
Coach Bil	l Hess		
Sept. 4	at Eastern Michigan	W	23- 7
Sept. 18	at Kent	W	14-12
Sept. 25	Idaho	W	35- 0
0ct. 2	Toledo	W	34-8
0ct. 2	at Central Michigan	Ľ	15- 17
0ct. 16	Miami	W	28-14
	William & Mary		20 14
Oct. 23			10 21
0ct. 30	at Western Michigan	L	10-21
Nov. 6	at Bowling Green	W	31-26
Nov. 13	at Cincinnati	L 0-35	
Nov. 20	Northern Illinois	W	63-15
		253-175	
1077 (1 1	10-0 .091, 0-8-0 .00	0 MAC)	
Coach Bil		v mnt/	
			40.27
Sept. 10	at Marshall	W	49-27
Sept. 17	at Purdue	L	7-44
Sept. 24	Central Michigan	L	14-31
0ct. 1	Kent	L	23- 44
0ct. 8	at Eastern Michigan	L	14-31
0ct. 15	at Miami	L	24-38
0ct. 22	at Toledo	L	29-31
0ct. 29	Western Michigan	Ĺ	22-28
Nov. 5	Cincinnati	Ĺ	26-38
		L	20 50

## **ALL-TIME RESULTS**

Nov. 12	Bowling Green	L	27-39	Nov. 6	at Western Michigan	L	7-16
Nov. 19	at Northern Illinois	L	6-20	Nov. 13	Kent	W	24-20
		241-371				160-259	
				^Childrei	n's Hospital Benefit play	ed in Columb	us, Oh
1978 (3-	8-0 .273, 3-5-0 .375 N	AAC)					
Coach Bo	ob Kappes			1983 (4-	7-0 .364, 3-6-0, .333	MAC)	
Sept. 9	Eastern Michigan	W	23-22	Coach Bi	rian Burke		
Sept. 16	at Purdue	L	0-24	Sept. 3	at West Virginia	L	3-55
Sept. 23	at Kent	L	14-20	Sept. 10	at Richmond	W	17-10
Sept. 30	Central Michigan	L	3-17	Sept. 17	Ball State	L	14-31
0ct. 7	at South Carolina	L	7-24	Sept. 24	Eastern Michigan	W	31-14
0ct. 14	Toledo	L	14-28	0ct. 1	at Toledo	L	0-31
0ct. 21	at Western Michigan	W	10- 7	0ct. 8	Central Michigan	L	9-14
0ct. 28	Miami	L	16-31	0ct. 15	at Kent	W	21-20
Nov. 4	at Cincinnati	L	0-35	0ct. 22	Western Michigan	L	14- 16
Nov. 11	at Bowling Green	W	19-15	0ct. 29	at Miami	W	17-14
Nov. 18	Northern Illinois	L	14-23	Nov. 5	Bowling Green	L	20-24
		120-246		Nov. 12	at Northern Illinois	L	17-41
						163-270	
1979 (6-	5-0 .546, 4-4-0 .500	MAC)					
Coach Bi	rian Burke			1984 (4-	6-1 .409, 4-4-1 .500 N	IAC)	
Sept. 8	at Minnesota	L	10-24	Coach Bi	rian Burke		
Sept. 15 E	astern Michigan	W	20- 7	Sept. 1	at West Virginia	L	0-38
Sept. 22	Marshall	W	35- 0	Sept. 8	at NC State	L	6-41
Sept. 29	Kent	W	43-13	Sept. 15	at Ball State	W	31-17
0ct. 6	at Central Michigan	L	0-26	Sept. 22	at Eastern Michigan	W	16-13
0ct. 13	at Miami	W	9-7	Sept. 29	Toledo	Т	16-16
0ct. 20	at Toledo	L	13-21	0ct. 13	at Central Michigan	L	3-35
Oct. 27	Western Michigan	L	6-20	0ct. 20	Kent	L	7-19
Nov. 3	at Cincinnati	W	27-7	0ct. 27	at Western Michigan	Ĺ	14-33
Nov. 10	at Bowling Green	W	48-21	Nov. 1	Miami	W	24-19
Nov. 17	at Northern Illinois	Ľ	27-28	Nov. 8	at Bowling Green	Ľ	7-28
1101.17		238-174	27 20	Nov. 15	Northern Illinois	Ŵ	10-3
		250 171		1101.15	Northern minors	134-262	10 5
1980 (6-	5-0 .546, 5-4-0 .556 N					134 202	
	rian Burke	inc)		1985 (2-	9-0 .182, 2-7-0, .222	MAC)	
Sept. 13	at Minnesota	L	14-38		eve Bryant	unc)	
Sept. 15 Sept. 20	Eastern Michigan	W	34- 6	Sept. 14	at Marshall	L	7-31
Sept. 20 Sept. 27	Northern Illinois	Ľ	21-22	Sept. 21	at Duke	L	13-34
Oct. 5	at Kent	L	14-15	Sept. 21	Central Michigan	L	7-13
0ct. 12	Central Michigan	W	24-9	Oct. 5	at Miami	L	22-29
0ct. 12 0ct. 19	Miami	W	24- 9 17- 7	0ct. 12	Ball State	L	22-29
0ct. 19	Toledo	W	24-9	0ct. 12 0ct. 19		L	23-30
Nov. 2	at Western Michigan	VV L	24- 9 7-13	0ct. 19	Eastern Michigan at Toledo	L	10-24
Nov. 2 Nov. 9	Marshall	W	28-20	Nov. 2	at Kent	W	33-23
Nov. 9 Nov. 16	at Ball State						33-23 21-15
		L	18-37	Nov. 9	Western Michigan	W	
Nov. 23	at Bowling Green	W	21-20	Nov. 16	at Northern Illinois	L	7-35
		222-196		Nov. 23	Bowling Green	L	17-38
						181-305	
	6-0.455, 5-4-0, .556	MAC)					
	rian Burke				10-0.091, 0-8-0.000	MAC)	
Sept. 12	at Minnesota	L	17-19		eve Bryant		
Sept. 19	Bowling Green	W	23-21	Sept. 6	at Bowling Green	L	16-21
Sept. 26	Ball State	W	30-27	Sept. 13	Marshall	L	7-21
0ct. 3	at Toledo	L	14-21	Sept. 20	at Duke	L	7-22
0ct. 10	Cincinnati	L	9-19	Sept. 27	at Central Michigan	L	27-56
0ct. 17	Eastern Michigan	W	29- 7	0ct. 4	Miami	L	14-34
0ct. 24	at Miami	L	14-40	0ct. 11	at Ball State	L	9-30
0ct. 31	Central Michigan	L	21-38	0ct. 18	at Eastern Michigan	L	31- 33
Nov. 7	at Northern Illinois	L	14-38	0ct. 25	Toledo	L	21-24
Nov. 14	Western Michigan	W	37-20	Nov. 1	Kent	L	13-17
Nov. 21	at Kent	W	20- 7	Nov. 8	at Western Michigan	L	17-45
		228-257		Nov. 15	Northern Illinois	W	34-26
						196-329	
1982	(6-5-0 .546, 5-4-0,	.556 MAC)					
Coach Bi	rian Burke			1987 (1-	10-0 .091, 0-8-0, .000	MAC)	
Sept. 4	at Bowling Green	L	0-40	Coach Cl	eve Bryant		
Sept. 11	at Minnesota	L	3- 57	Sept. 5	at West Virginia	L	3-23
Sept. 18	Richmond^	W	23-14	Sept. 12	Marshall	W	23-15
	Toledo	W	17-14	Sept. 19	at Toledo	L	12-17
Sept. 25							
Sept. 25 Oct. 2	at Ball State	W	34-7	0ct. 3	at Kentucky	L	0-28
0ct. 2	at Ball State	W W	34- 7 14-13			L	0-28 7-28
				0ct. 3 0ct. 10 0ct. 17	at Kentucky Bowling Green at Miami		
0ct. 2 0ct. 9 0ct. 16	at Ball State at Eastern Michigan Miami	W	14- 13	0ct. 10	Bowling Green	L	7-28
0ct. 2 0ct. 9	at Ball State at Eastern Michigan Miami at Central Michigan	W W	14-13 20-0	0ct. 10 0ct. 17	Bowling Green at Miami	L L	7- 28 9- 10



### **ALL-TIME RESULTS**

Nov. 7	Central Michigan	L	17-31	0ct. 31	Ball State
Nov. 14	at Ball State	L	17-30	Nov. 7	Youngstov
Nov. 21	Western Michigan	L 127-271	13-31	Nov. 14	at Colorad
1022 //-	6-1 .409, 4-3-1 .563 N	14()		1003 (/)	7-0.364, 4-
	eve Bryant	IAC)			om Lichtenb
Sept. 10	at Marshall	L	14-31	Sept. 4	at #14 North
Sept. 17	at Purdue	L	10-33	Sept. 11	at Central N
Sept. 24	at UNLV	L	18-26	Sept. 18	Ball State
0ct. 1 0ct. 8	Toledo at Bowling Green	W	24- 14 0- 42	Sept. 25 Oct. 2	at Toledo at #21 Viro
Oct. 15	Miami	W	38-21	0ct. 2	Bowling G
0ct. 22	at Kent	W	21-14	0ct. 16	Kent
0ct. 29	Eastern Michigan	Т	17-17	0ct. 23	at Miami
Nov. 5	at Central Michigan	L	10-42	0ct. 30	Akron
Nov. 12	Ball State	W	27-25	Nov. 6	Western N
Nov. 15	at Western Michigan	L 195-288	16-23	Nov. 13	at Eastern M
1000/1					11 0 000
	9-1 .136, 1-6-1 .188 M eve Bryant	IAC)			-11-0 .000, ( om Lichtenl
Sept. 2	at Toledo	L	18-27	Sept. 10	at Pittsbur
Sept. 9	at Iowa State	L	3-28	Sept. 17	
Sept. 16	Eastern Michigan	L	25-30	Sept. 24	at Ball Sta
Sept. 23	at Vanderbilt	L	10- 54	0ct. 2	Toledo
Sept. 30	at LSU	L	6-57	0ct. 8	at Bowling
0ct. 7	Bowling Green	L	28-31	0ct. 15	Miami
Oct. 14	at Miami Kent	T W	22-22	0ct. 22	at Kent Central Mi
Oct. 21 Oct. 28	kent at Western Michigan	W L	37- 14 13- 28	Oct. 29 Nov. 5	at Western
Nov. 11	at Central Michigan	L	15-28 15-24	Nov. 5 Nov. 12	Eastern Mi
Nov. 18	Ball State	L	13-24	Nov. 12	at Akron
	buildfulle	191-349			defillion
1990 (1-	9-1 .136, 0-7-1 .063 N	IAC)		1995 (2	-8-1 .182, 1-
Coach To	om Lichtenberg			Coach Ji	im Grobe
Sept. 1	5	L	3-35	Aug. 31	at Iowa St
Sept. 15	at Eastern Michigan	L	18-21	Sept. 9	Illinois Sta
Sept. 22		W	42-32	Sept. 16	
Sept. 29 Oct. 6	Toledo at Bowling Green	L	20- 27 10- 10	Sept. 23	at Eastern M at North C
oct. 6 Oct. 13	Miami	L	10- 10 18- 40	Sept. 30 Oct. 14	Western N
0ct. 20	Kent	L	15-44	0ct. 21	at Akron
0ct. 27	Western Michigan	L	23-31	0ct. 28	Ball State
Nov. 3	at Youngstown St.	L	0-27	Nov. 4	at Bowling
Nov. 10	Central Michigan	L	7-52	Nov. 11	Miami
Nov. 17	Ball State	L 162-342	6-23	Nov. 18	at Toledo
	8-1 .227, 1-6-1 .187 M om Lichtenberg	IAC)			6-0 .500, 5- m Grobe
Aug. 31	Central Michigan	Т	17-17	Aug. 29	Akron
Sept. 14		W	35-14	Sept. 7	at Hawai'i
Sept. 21	at Mississippi	L	14-38	Sept. 14	at Army
	at Western Michigan	L	9-35	Sept. 21	at Northw
Sept. 28			13-17	0ct. 5	Eastern M
Sept. 28 Oct. 5	at Toledo	L			at Ball Sta
Sept. 28 Oct. 5 Oct. 12	at Toledo Bowling Green	L	14-45	0ct. 12	
Sept. 28 Oct. 5 Oct. 12 Oct. 19	at Toledo Bowling Green at Miami	L L	0-34	0ct. 19	at Kent
Sept. 28 Oct. 5 Oct. 12 Oct. 19 Oct. 26	at Toledo Bowling Green at Miami Kent	L L W	0- 34 45- 40	0ct. 19 0ct. 26	Bowling G
Sept. 28 Oct. 5 Oct. 12 Oct. 19 Oct. 26 Nov. 2	at Toledo Bowling Green at Miami Kent at Ball State	L L W L	0- 34 45- 40 6- 10	Oct. 19 Oct. 26 Nov. 2	Bowling G at Western
Sept. 28 Oct. 5 Oct. 12 Oct. 19 Oct. 26 Nov. 2 Nov. 9	at Toledo Bowling Green at Miami Kent at Ball State Eastern Michigan	L U U L	0- 34 45- 40 6- 10 10- 13	Oct. 19 Oct. 26 Nov. 2 Nov. 9	Bowling G at Western at Miami
Sept. 28 Oct. 5 Oct. 12 Oct. 19 Oct. 26 Nov. 2 Nov. 9	at Toledo Bowling Green at Miami Kent at Ball State	L L W L	0- 34 45- 40 6- 10	Oct. 19 Oct. 26 Nov. 2	Bowling G at Western
Sept. 28 Oct. 5 Oct. 12 Oct. 19 Oct. 26 Nov. 2 Nov. 2 Nov. 23	at Toledo Bowling Green at Miami Kent at Ball State Eastern Michigan at Tulsa	L W L L 176-308	0- 34 45- 40 6- 10 10- 13	Oct. 19 Oct. 26 Nov. 2 Nov. 9 Nov. 16	Bowling G at Western at Miami at East Car
Sept. 28 Oct. 5 Oct. 12 Oct. 19 Oct. 26 Nov. 2 Nov. 2 Nov. 23	at Toledo Bowling Green at Miami Kent at Ball State Eastern Michigan at Tulsa -10-0 .091, 1-7-0 .125 om Lichtenberg	L W L L 176-308 MAC)	0- 34 45- 40 6- 10 10- 13 13- 45	Oct. 19 Oct. 26 Nov. 2 Nov. 9 Nov. 16 Nov. 23	Bowling G at Western at Miami at East Car Toledo <b>3-0 .727, 6</b> -
Sept. 28 Oct. 5 Oct. 12 Oct. 19 Oct. 26 Nov. 2 Nov. 9 Nov. 23 <b>1992 (1</b> - <b>Coach Tc</b> Sept. 5	at Toledo Bowling Green at Miami Kent at Ball State Eastern Michigan at Tulsa -10-0 .091, 1-7-0 .125 om Lichtenberg at Iowa State	L U U 176-308 MAC) L	0- 34 45- 40 6- 10 10- 13 13- 45 9- 35	Oct. 19 Oct. 26 Nov. 2 Nov. 9 Nov. 16 Nov. 23 <b>1997 (8-</b> <b>Coach Ji</b>	Bowling G at Western at Miami at East Car Toledo 3-0.727, 6- m Grobe
Sept. 28 Oct. 5 Oct. 12 Oct. 19 Oct. 26 Nov. 2 Nov. 9 Nov. 23 <b>1992 (1</b> : <b>Coach Tc</b> Sept. 5 Sept. 12	at Toledo Bowling Green at Miami Kent at Ball State Eastern Michigan at Tulsa -10-0.091, 1-7-0.1255 m Lichtenberg at Iowa State at Kent	L U L 176-308 MAC) L W	0- 34 45- 40 6- 10 10- 13 13- 45 9- 35 27- 14	Oct. 19 Oct. 26 Nov. 2 Nov. 9 Nov. 16 Nov. 23 <b>1997 (8-</b> <b>Coach Ji</b> Aug. 28	Bowling G at Western at Miami at East Car Toledo 3-0.727, 6- m Grobe Kent
Sept. 28 Oct. 5 Oct. 12 Oct. 19 Oct. 26 Nov. 2 Nov. 9 Nov. 23 <b>1992 (1:</b> <b>Coach Tc</b> Sept. 5 Sept. 12 Sept. 19	at Toledo Bowling Green at Miami Kent at Ball State Eastern Michigan at Tulsa <b>*10-0.091, 1-7-0.1255</b> <b>m Lichtenberg</b> at Iowa State at Kent at Central Michigan	L U U 176-308 MAC) L	0-34 45-40 6-10 10-13 13-45 9-35 27-14 0-24	Oct. 19 Oct. 26 Nov. 2 Nov. 9 Nov. 16 Nov. 23 <b>1997 (8-</b> <b>Coach Ji</b> Aug. 28 Sept. 6	Bowling G at Western at Miami at East Car Toledo 3-0.727, 6- m Grobe Kent at Marylar
Sept. 28 Oct. 5 Oct. 12 Oct. 19 Oct. 26 Nov. 2 Nov. 9 Nov. 23 <b>1992 (1</b> : <b>Coach Tc</b> Sept. 5 Sept. 12 Sept. 19 Sept. 26	at Toledo Bowling Green at Miami Kent at Ball State Eastern Michigan at Tulsa -10-0.091, 1-7-0.1255 m Lichtenberg at Iowa State at Kent	L U U 176-308 MAC) L W L	0- 34 45- 40 6- 10 10- 13 13- 45 9- 35 27- 14	Oct. 19 Oct. 26 Nov. 2 Nov. 9 Nov. 16 Nov. 23 <b>1997 (8-</b> <b>Coach Ji</b> Aug. 28 Sept. 6 Sept. 13	Bowling G at Western at Miami at East Car Toledo <b>3-0 .727, 6-</b> <b>m Grobe</b> Kent at Marylar at #20 Kan:
Sept. 28 Oct. 5 Oct. 12 Oct. 19 Oct. 26 Nov. 2 Nov. 9 Nov. 23	at Toledo Bowling Green at Miami Kent at Ball State Eastern Michigan at Tulsa <b>-10-0.091, 1-7-0.1255</b> <b>m Lichtenberg</b> at Iowa State at Kent at Central Michigan Western Michigan	L U U 176-308 MAC) L U L	0-34 45-40 6-10 10-13 13-45 9-35 27-14 0-24 3-19	Oct. 19 Oct. 26 Nov. 2 Nov. 9 Nov. 16 Nov. 23 <b>1997 (8-</b> <b>Coach Ji</b> Aug. 28 Sept. 6	Bowling G at Western at Miami at East Car Toledo <b>3-0 .727, 6-</b> <b>m Grobe</b> Kent at Marylar at #20 Kan:
Sept. 28 Oct. 5 Oct. 12 Oct. 19 Oct. 26 Nov. 2 Nov. 2 Nov. 23 <b>1992 (1</b> - <b>Coach Tc</b> Sept. 5 Sept. 12 Sept. 19 Sept. 26 Oct. 3	at Toledo Bowling Green at Miami Kent at Ball State Eastern Michigan at Tulsa <b>10-0.091, 1-7-0.125</b> <b>m Lichtenberg</b> at lowa State at Kent at Central Michigan Western Michigan Akron	L U U 176-308 MAC) L U U U U U U U	0-34 45-40 6-10 10-13 13-45 9-35 27-14 0-24 3-19 0-13	Oct. 19 Oct. 26 Nov. 2 Nov. 9 Nov. 16 Nov. 23 <b>1997 (8-</b> <b>Coach Ji</b> Aug. 28 Sept. 6 Sept. 13 Sept. 20	Bowling G at Western at Miami at East Car Toledo 3-0.727, 6- m Grobe Kent at Marylar at #20 Kan: Buffalo

			I	
	L	21-24	Oct. 25	at Akron
wn St. do St.	L	20-28 24-35	Nov. 1 Nov. 8	at Northern Illinois Miami
10 Jl.	145-253	24 33	Nov. 15	at Marshall
-5-0 .444 M/	MC)			
berg	nc)		1998 (5-	6-0 .455, 5-3-0 .625
h Carolina	L	3-44	Coach Jiı	m Grobe
Michigan	L	0-38	Sept. 3	
	L	16-24	Sept. 12	at #17 Wisconsin
	L	10-28	Sept. 19	East Carolina
ginia c	L	7-41	Sept. 26	at Western Michigan
Green	L	0-20	0ct. 3	at Bowling Green
	W	15- 10 22- 20	0ct. 10 0ct. 17	Marshall Akron
	Ŵ	22-20	0ct. 17	at Miami
Michigan	Ľ	28-34	Nov. 7	Eastern Michigan
Michigan	w	12-10	Nov. 14	Northern Illinois
	134-282		Nov. 21	at Kent
0-9-0 .000 !	MAC)			
berg	,		1999 (5-	6-0 .455, 5-3-0 .625
ırgh	L	16-30	Coach Ji	
e	L	0-5	Sept. 4	at Minnesota
ate	L	14-21	Sept. 11	Northern Iowa
<i>c</i>	L	6-31	Sept. 18	at #12 Ohio St.
ıg Green	L	0-32	Sept. 25	Buffalo
	L	10-31 0-24	0ct. 2 0ct. 9	Kent at Akron
lichigan	L	0-24 10-22	0ct. 16	at Eastern Michigan
n Michigan	L	3- 15	0ct. 10	Bowling Green
1 ichigan	L	13-24	0ct. 30	at Ball St.
licingun	Ĺ	10-24	Nov. 13	Miami
	82-259		Nov. 26	at #12 Marshall
I-6-1.187 M	AC)			
				4-0 .636, 5-3-0 .625
tate	L	21-36	Coach Ji	
ate	W	14- 6	Sept. 2	
Michigan	T	28- 28 20- 31	Sept. 9	at Minnesota Tennessee Tech
Michigan Carolina	L	0- 62	Sept. 16 Sept. 23	Akron
Michigan	L	0- 02 17- 34	Sept. 23 Sept. 30	at Western Michigan
vircingun	W	29-23	0ct. 7	Buffalo
	L	3- 6	0ct. 14	at Kent State
ig Green	L	7-33	0ct. 21	Central Michigan
5	L	2-30	Nov. 4	at Miami
	L	20-31	Nov. 11	at Bowling Green
	161-320		Nov. 18	Marshall
-3-0 .625 M	AC)			
		44 14		10-0 .091, 1-7-0 .12
ì	W	44- 14 21- 10	Aug. 30	r <b>ian Knorr</b> at Akron
1	L	20-37	Sept. 8	at West Virginia
vestern	L	20-37 7-8	Sept. 22	lowa State
lichigan	w	7-0	Oct. 6	#23 Toledo
ate	L (OT)	27-30	0ct. 13	at Central Michigan
	W	24-15	0ct. 20	Miami
Green	W	38- 0	0ct. 27	Kent State
ı Michigan	W	38- 0	Nov. 2	at Buffalo
	L	8-24	Nov. 10	Bowling Green
irolina	L	45-55	Nov. 17	at Marshall
	L 302-237	23-24	Nov. 24	at NC State
	202-237			
-2-0 .750 M	AC)			8-0 .333, 4-4 .500 N rian Knorr
	W	31-7	Aug. 31	at Pittsburgh
ind	W	21-14	Sept. 7	Northeastern
nsas State	L	20-23	Sept. 14	at #12 Florida
	w	50-0	Sept. 21	at Connecticut
Michigan	W	31-7	Sept. 28	Buffalo
Michigan	W	47- 7	0ct. 5	at Bowling Green
Green	W	24- 0	0ct. 12	Eastern Michigan

# OND BOSENS FOOTENL

kron	W	21-17	0ct. 19	at Kent State	W	50- 0	
orthern Illinois	W	35-30	Nov. 2	at Miami	L	20-38	
mi	L	21-45	Nov. 9	Akron	W	27- 10	
larshall	L 0-27		Nov. 23	Marshall	L	21-24	
	301-177		Nov. 30	at UCF	L 299-374	32- 42	
55, 5-3-0 .625	MAC)				277 57 1		
be				10-0.167, 1-7.125 N	IAC)		
C State	L	31-34		rian Knorr			
17 Wisconsin	L 0-45	14 21	Aug. 28	SE Missouri St.	W	17-3	
: Carolina 'estern Michigan	L	14-21 37-35	Sept. 6 Sept. 13	at Iowa State Minnesota	L	20- 48 20- 42	
owling Green		71-77	Sept. 15 Sept. 27	Western Michigan	L	32-39	
shall	L	23-30	0ct. 4	at #16 Northern Illinois	L (OT)	23-30	
on	W	28- 14	0ct. 11	UCF	W	28- 0	
liami	L	21-35	0ct. 18	at Kentucky	L	14-35	
ern Michigan	W	49-21	0ct. 25	at Buffalo	L	17-26	
thern Illinois	W	28-12	Nov. 8	Kent State	L	33-37	
ent	W	31-21	Nov. 15	at Akron	L	28-35	
	269-303		Nov. 22 Nov. 28	#23 Miami at Marshall	L	31- 49 0- 28	
55, 5-3-0 .625	MAC)		1101.20		263-372	0- 20	
be							
linnesota	L 7-33	21.26		7-0 .364, 2-6 .250 MA	IC)		
thern Iowa 12 Ohio St.	L	21-36 16-40		rian Knorr VMI	w	42- 14	
iz onio st. falo	W	45- 6	Sept. 4 Sept. 11 a	at Pittsburgh	vv L	42- 14 3- 24	
t	W	31-3	Sept. 18 a		L	20-40	
kron	L	28-41	Sept. 25 E		W	34- 0	
astern Michigan	L	26-27	0ct. 2	at Kentucky	W	28- 16	
/ling Green	W	17-14	0ct. 9	Marshall	L	13- 16	
all St.	W	37-25	0ct. 16	at Toledo	L	13-31	
mi	W	40-28	0ct. 23	Bowling Green	L	16-41	
12 Marshall	L	3-34	0ct. 30	at Kent State	L	16-42	
	271-287		Nov. 6	at UCF	W (OT)	17-16	
36, 5-3-0 .625	MAC)		Nov. 13	Akron	L 221-271	19-31	
be							
owa State	L	15-25	2005 (4-	7-0 .364, 3-5 .375 MA	C)		
linnesota	W	23-17	Coach Fr	ank Solich			
nessee Tech	W	52-14	Sept. 3	at Northwestern	L	14- 38	
on	L	20-23	Sept. 9	Pittsburgh	W (OT)	16-10	
estern Michigan	L	10-23	Sept. 17	at #4 Virginia Tech	L	0-45	
falo ent State	W	42-20 44-7	Sept. 24 Oct. 8	Kent State at Bowling Green	W	35- 32 14- 38	
tral Michigan	W	52- 3	0ct. 15	at Central Michigan	L	10-37	
liami	Ľ	24-27	0ct. 22	Ball State	Ŵ	38-21	
owling Green	W	23-21	0ct. 29	at Buffalo	W	34-20	
shall	W	38-28	Nov. 4	Toledo	L	21-30	
	343-208		Nov. 15	at Akron	L	3- 27	
			Nov. 21	Miami	L	7-38	
091, 1-7-0 .12 norr	5 MAC)				192-336		
kron	L	29-31	2006 (9-	5-0 .643, 7-1 .875 MA	(C)		
/est Virginia	L	3-20		t Champion			
a State	L	28-31	Coach Fr	ank Solich			
Toledo	L	41-48	Sept. 2	UT Martin	W	29- 3	
entral Michigan	W	34- 3	Sept. 9	at Northern Illinois	W	35-23	
mi	L	24-36	Sept. 16	at Rutgers	L	7-24	
t State uffalo	L	14- 24 0- 44	Sept. 23	at Missouri Bowling Green	L	6- 31 9- 21	
/ling Green	L	0- 44 0- 17	Sept. 30 Oct. 7	Western Michigan	W	9-21 27-20	
larshall	L	18-42	0ct. 14	at Illinois	W	20-17	
State	L	7-27	0ct. 21	Buffalo	w	42-7	
	198-323		0ct. 28	at Kent State	W	17-7	
			Nov. 4	at Eastern Michigan	W	16-10	
33, 4-4 .500 M	AC)		Nov. 16	Akron	W	17-7	
norr			Nov. 24	at Miami	W	34-24	
ittsburgh	L	14-27		MAC Championship		10	
theastern 12 Elorida	L	0-31	Nov. 30	vs. Central Michigan	L	10- 31	
12 Florida onnecticut	L	6- 34 19- 37	Jan. 7	GMAC Bowl vs. Southern Miss.	L	7- 28	
falo	W	19-37 34-32	Jall. /	vs. souurenn miss.	L 276-253	7- 20	
owling Green	L	21-72			2/0 200		
ern Michigan	Ŵ	55-27					
-			1				



### OMO BOELATS FOOTBALL

	5.500, 4-4.500 MAC)		
	ank Solich		
Sept. 1	Gardner-Webb	W	36-14
Sept. 8 Sept. 15	at Louisiana-Lafa at Virginia Tech	W	31-23 7-28
Sept. 13 Sept. 22	Wyoming	L	33-34
Sept. 29	Kent State	Ĺ	25-33
0ct. 6	at Buffalo	L	10-31
Oct. 13	Eastern Michigan	W	48-42
Oct. 20	at Toledo	L	0-43
Oct. 27 Nov. 2	at Bowling Green	W	38-27 23- 7
Nov. 2 Nov. 7	Temple at Akron	VV L	25- 7 37-48
Nov. 24	Miami	Ŵ	38-29
		366-359	
	3 .333, 3-5, .600 MAC)		
Aug. 30	ank Solich at Wyoming	L	21-20
Sept. 6	at Ohio State	Ĺ	26-14
Sept. 13	Central Michigan	L	31-28
Sept. 20	at Northwestern	L	16-8
Sept. 27	VMI	W	51-31
0ct. 4 0ct. 11	at Western Michigan at Kent State	L	41-20 26-19
0ct. 21	at Temple	VV L	20-19 14-10
0ct. 28	Buffalo	L	32-19
Nov. 8	at Bowling Green	L	28-3
Nov. 22	Akron	W	49-42
Nov. 28	at Miami	W	42-26
		289-327	
2009 (9-	5 .643, 7-1 .875 MAC)		
	Champion		
	ank Solich		
Sept. 5		L	16-23
Sept. 12 Sept. 19	at North Texas (20T) Cal Poly	W	31-30 28-10
Sept. 19	at Tennessee	L	23-34
Oct. 3	at Bowling Green	Ŵ	44-37
0ct. 10	at Akron	W	19-7
0ct. 17	Miami	W	28-8
Oct. 24	Kent State	L	11-20
0ct. 31	at Ball State	W	20-17
	at Duffalo		
Nov. 10	at Buffalo Northern Ililnois	W	27-24 38-31
	Northern Ililnois		38-31
Nov. 10 Nov. 21 Nov. 27		W W W	
Nov. 10 Nov. 21 Nov. 27 <b>MAC Cha</b> Dec. 4	Northern Ililnois Temple <b>mpionship at Ford Fie</b> Central Michigan	W W W Id	38-31
Nov. 10 Nov. 21 Nov. 27 MAC Char Dec. 4 Little Cae	Northern Ililnois Temple <b>mpionship at Ford Fie</b> Central Michigan <b>sars Pizza Bowl at Ford</b>	W W V Id Field	38-31 35-17 10-20
Nov. 10 Nov. 21 Nov. 27 <b>MAC Cha</b> Dec. 4	Northern Ililnois Temple <b>mpionship at Ford Fie</b> Central Michigan	W W Id Field L	38-31 35-17
Nov. 10 Nov. 21 Nov. 27 MAC Char Dec. 4 Little Cae	Northern Ililnois Temple <b>mpionship at Ford Fie</b> Central Michigan <b>sars Pizza Bowl at Ford</b>	W W V Id Field	38-31 35-17 10-20
Nov. 10 Nov. 21 Nov. 27 MAC Char Dec. 4 Little Cae Dec. 26	Northern Ililnois Temple <b>mpionship at Ford Fie</b> Central Michigan <b>sars Pizza Bowl at Ford</b> Marshall 5 .615, 6-2 .750 MAC)	W W Id Field 347-299	38-31 35-17 10-20
Nov. 10 Nov. 21 Nov. 27 MAC Char Dec. 4 Little Cae Dec. 26 2010 (8-5 Coach Fra	Northern Iliinois Temple mpionship at Ford Fie Central Michigan sars Pizza Bowl at Ford Marshall 5 .615, 6-2 .750 MAC) ank Solich	W W Hd Field 347-299	38-31 35-17 10-20 17-21
Nov. 10 Nov. 21 Nov. 27 <b>MAC Char</b> Dec. 4 <b>Little Cae</b> Dec. 26 <b>2010 (8-5</b> <b>Coach Fr</b> Sept. 4	Northern Iliinois Temple Central Michigan Sars Pizza Bowl at Ford Marshall 5 .615, 6-2 .750 MAC) ank Solich Wofford	W W Hd Field 347-299	38-31 35-17 10-20 17-21 33-10
Nov. 10 Nov. 21 Nov. 27 <b>MAC Chai</b> Dec. 4 <b>Little Cae</b> Dec. 26 <b>2010 (8-5</b> <b>Coach Fra</b> Sept. 4 Sept. 11	Northern Iliinois Temple mpionship at Ford Fie Central Michigan sars Pizza Bowl at Ford Marshall 5 .615, 6-2 .750 MAC) ank Solich Wofford Toledo	W W Id Field 347-299 W L	38-31 35-17 10-20 17-21 33-10 13-20
Nov. 10 Nov. 21 Nov. 27 <b>MAC Char</b> Dec. 4 <b>Little Cae</b> Dec. 26 <b>2010 (8-5</b> <b>Coach Fr</b> Sept. 4	Northern Iliinois Temple Central Michigan Sars Pizza Bowl at Ford Marshall 5 .615, 6-2 .750 MAC) ank Solich Wofford	W W Hd Field 347-299	38-31 35-17 10-20 17-21 33-10
Nov. 10 Nov. 21 Nov. 27 <b>MAC Cha</b> Dec. 4 <b>Little Cae</b> Dec. 26 <b>2010 (8-5</b> <b>Coach Fr</b> Sept. 11 Sept. 18 Sept. 11 Sept. 25 Oct. 2	Northern Iliinois Temple mpionship at Ford Fie Central Michigan Sars Pizza Bowl at Ford Marshall 5 .615, 6-2 .750 MAC) ank Solich Wofford Toledo at #2 Ohio State at Marshall at Eastern Michigan	W W Id Field 347-299 W L L L W	38-31 35-17 10-20 17-21 33-10 13-20 7-43
Nov. 10 Nov. 21 Nov. 27 <b>MAC Cha</b> Dec. 4 <b>Little Cae</b> Dec. 26 <b>2010 (8-5</b> <b>Coach Fr</b> Sept. 4 Sept. 11 Sept. 18 Sept. 28 Sept. 25 Oct. 2 Oct. 9	Northern Iliinois Temple mpionship at Ford Fie Central Michigan sars Pizza Bowl at Ford Marshall 5 .615, 6-2 .750 MAC) ank Solich Wofford Toledo at #20 hio State at Eastern Michigan Bowling Green	W W Id L Field L 347-299 W L L U W W	38-31 35-17 10-20 17-21 33-10 13-20 7-43 23-24 30-17 49-25
Nov. 10 Nov. 21 Nov. 27 <b>MAC Cha</b> Dec. 4 <b>Little Cae</b> Dec. 26 <b>2010 (8-5</b> <b>Coach Fr</b> Sept. 4 Sept. 11 Sept. 18 Sept. 25 Oct. 9 Oct. 9 Oct. 9	Northern Iliinois Temple mpionship at Ford Fie Central Michigan sars Pizza Bowl at Ford Marshall 5 .615, 6-2 .750 MAC) ank Solich Wolford Toledo at #2 Ohio State at Marshall at Eastern Michigan Bowling Green Akron	W W Hd L Field L 347-299 W L L L W W W W W	38-31 35-17 10-20 17-21 33-10 13-20 7-43 23-24 30-17 49-25 38-10
Nov. 10 Nov. 21 Nov. 27 <b>MAC Cha</b> Dec. 4 <b>Little Cae</b> Dec. 26 <b>2010 (8-5</b> <b>Coach Fr</b> Sept. 4 Sept. 11 Sept. 18 Sept. 25 Oct. 2 Oct. 9 Oct. 16 Oct. 23	Northern Iliinois Temple mpionship at Ford Fie Central Michigan Sars Pizza Bowl at Ford Marshall 5.615, 6-2.750 MAC) ank Solich Wolford Toledo at #2 Ohio State at Marshall at Eastern Michigan Bowling Green Akron at Miami	W W Id L Field L 347-299 W L L L W W W W W W	38-31 35-17 10-20 17-21 33-10 13-20 7-43 23-24 30-17 49-25 38-10 34-13
Nov. 10 Nov. 21 Nov. 27 MAC Chai Dec. 4 Little Cae Dec. 26 2010 (8-5 Coach Fra Sept. 4 Sept. 11 Sept. 18 Sept. 25 Oct. 2 Oct. 9 Oct. 9 Oct. 9 Oct. 30	Northern Iliinois Temple Mental Michigan Sars Pizza Bowl at Ford Marshall 5 .615, 6-2 .750 MAC) ank Solich Wofford Toledo at #2 Ohio State at Marshall at Eastern Michigan Bowling Green Akron at Miami Louisiana	W W Field 347-299 W L L L W W W W W W W W W W	38-31 35-17 10-20 17-21 33-10 13-20 7-43 23-24 30-17 49-25 38-10 34-13 38-31
Nov. 10 Nov. 21 Nov. 27 <b>MAC Cha</b> Dec. 4 <b>Little Cae</b> Dec. 26 <b>2010 (8-5</b> <b>Coach Fr</b> Sept. 4 Sept. 11 Sept. 18 Sept. 25 Oct. 2 Oct. 9 Oct. 16 Oct. 23	Northern Iliinois Temple mpionship at Ford Fie Central Michigan Sars Pizza Bowl at Ford Marshall 5.615, 6-2.750 MAC) ank Solich Wolford Toledo at #2 Ohio State at Marshall at Eastern Michigan Bowling Green Akron at Miami	W W Id L Field L 347-299 W L L L W W W W W W	38-31 35-17 10-20 17-21 33-10 13-20 7-43 23-24 30-17 49-25 38-10 34-13
Nov. 10 Nov. 21 Nov. 27 MAC Char Dec. 4 Little Cae Dec. 26 2010 (8-5 Coach Fra Sept. 4 Sept. 18 Sept. 18 Sept. 25 Oct. 9 Oct. 16 Oct. 23 Oct. 30 Nov. 4 Nov. 4 Nov. 46 Nov. 26	Northern Iliinois Temple mpionship at Ford Fie Central Michigan Sars Pizza Bowl at Ford Marshall 5.615, 6-2.750 MAC) ank Solich Wolford Toledo at #2 Ohio State at Marshall at Eastern Michigan Bowling Green Akron at Miami Louisiana Buffalo at Temple at Kent State	W W Hd L Field L 347-299 W U L U W W W W W W W W W W W W W W W W	38-31 35-17 10-20 17-21 33-10 13-20 7-43 23-24 30-17 49-25 38-10 34-13 38-31 34-17
Nov. 10 Nov. 21 Nov. 27 MAC Chan Dec. 4 Little Cae Dec. 26 2010 (8-5 Coach Fra Sept. 4 Sept. 11 Sept. 18 Sept. 13 Sept. 18 Sept. 25 Oct. 2 Oct. 9 Oct. 16 Oct. 23 Oct. 30 Nov. 4 Nov. 26 Nov. 26	Northern Iliinois Temple mpionship at Ford Fie Central Michigan Sars Pizza Bowl at Ford Marshall 5 .615, 6-2 .750 MAC) ank Solich Wofford Toledo at #2 Ohio State at Marshall at Eastern Michigan Bowling Green Akron at Marni Louisiana Buffalo at Temple at Kent State ans Bowl at The Supern	W W V Field 1 347-299 W U L U W W W W W W W W W W W W W W W W	38-31 35-17 10-20 17-21 33-10 13-20 7-43 23-24 30-17 49-25 38-10 34-13 38-31 34-17 31-23
Nov. 10 Nov. 21 Nov. 27 MAC Char Dec. 4 Little Cae Dec. 26 2010 (8-5 Coach Fra Sept. 4 Sept. 18 Sept. 18 Sept. 25 Oct. 9 Oct. 16 Oct. 23 Oct. 30 Nov. 4 Nov. 4 Nov. 46 Nov. 26	Northern Iliinois Temple mpionship at Ford Fie Central Michigan Sars Pizza Bowl at Ford Marshall 5.615, 6-2.750 MAC) ank Solich Wolford Toledo at #2 Ohio State at Marshall at Eastern Michigan Bowling Green Akron at Miami Louisiana Buffalo at Temple at Kent State	W W Hd L Field L 347-299 W U L U W W W W W W W W W W W W W W W W	38-31 35-17 10-20 17-21 33-10 13-20 7-43 23-24 30-17 49-25 38-10 34-13 38-31 34-17
Nov. 10 Nov. 21 Nov. 27 <b>MAC Char</b> Dec. 4 <b>Little Cae</b> Dec. 26 <b>2010 (8-5</b> <b>Coach Fr</b> Sept. 4 Sept. 13 Sept. 18 Sept. 25 Oct. 9 Oct. 9 Oct. 9 Oct. 9 Oct. 16 Oct. 23 Oct. 30 Nov. 4 Nov. 16 Nov. 26 <b>New Orle</b> Dec. 18	Northern Iliinois Temple mpionship at Ford Fie Central Michigan Sars Pizza Bowl at Ford Marshall 5 .615, 6-2 .750 MAC) ank Solich Wofford Toledo at #2 Ohio State at Marshall at Eastern Michigan Bowling Green Akron at Marni Louisiana Buffalo at Temple at Kent State ans Bowl at The Supern	W W Field L 347-299 W U L U W W W W W W W W W W W W W U C 6-28 dome L	38-31 35-17 10-20 17-21 33-10 13-20 7-43 23-24 30-17 49-25 38-10 34-13 38-31 34-17 31-23
Nov. 10 Nov. 21 Nov. 27 MAC Chan Dec. 4 Little Cae Dec. 26 2010 (8-5 Coach Fra Sept. 4 Sept. 18 Sept. 25 Oct. 9 Oct. 9 Oct. 9 Oct. 16 Oct. 23 Oct. 9 Oct. 16 Oct. 23 Oct. 30 Nov. 4 Nov. 16 Nov. 26 Nov. 26 Nov. 28 Nov. 28 No	Northern Iliinois Temple mpionship at Ford Fie Central Michigan Sars Pizza Bowl at Ford Marshall 5 .615, 6-2 .750 MAC) ank Solich Wofford Toledo at #2 Ohio State at Morshall at Eastern Michigan Bowling Green Akron at Miami Louisiana Buffalo at Temple at Kent State ans Bowl at The Supern vs Troy 4 .714, 6-2 .750 MAC champion	W W Hd L Field L 347-299 W L L L W W W W W W W W W W L 6-28 dome L	38-31 35-17 10-20 17-21 33-10 13-20 7-43 23-24 30-17 49-25 38-10 34-13 38-31 34-17 31-23
Nov. 10 Nov. 21 Nov. 27 MAC Chai Dec. 4 Little Cae Dec. 26 2010 (8-1 Coach Fra Sept. 4 Sept. 11 Sept. 18 Sept. 25 Oct. 2 Oct. 9 Oct. 16 Oct. 23 Oct. 30 Nov. 4 Nov. 16 Nov. 26 Nov. 4 Nov. 16 Nov. 20 Nov. 4 Nov. 10 Nov. 10 N	Northern Iliinois Temple Mental Michigan Sars Pizza Bowl at Ford Marshall 5 .615, 6-2 .750 MAC ank Solich Wofford Toledo at #2 Ohio State at Marshall at Eastern Michigan Bowling Green Akron at Marahil at Eastern Michigan Bowling Green Akron at Miami Louisiana Buffalo at Temple at Kent State ans Bowl at The Superov vs Troy -4 .714, 6-2 .750 MAC Champion	W W Hd L Field L 347-299 W L L L W W W W W W W W W W L 6-28 dome L	38-31 35-17 10-20 17-21 33-10 13-20 7-43 23-24 30-17 49-25 38-10 34-13 38-31 34-17 31-23
Nov. 10 Nov. 21 Nov. 27 MAC Chau Dec. 4 Little Cae Dec. 26 2010 (8-2 Coach Fr Sept. 4 Sept. 11 Sept. 18 Sept. 25 Oct. 2 Oct. 9 Oct. 9 Oct. 16 Oct. 23 Oct. 30 Nov. 4 Nov. 16 Nov. 26 New Orle Dec. 18 2011 (10 MAC East Framous 1 Coach Fr	Northern Iliinois Temple mpionship at Ford Fie Central Michigan sars Pizza Bowl at Ford Marshall 5 .615, 6-2 .750 MAC) ank Solich Wofford Toledo at #2 Ohio State at Marshall at Eastern Michigan Bowling Green Akron at Miami Louisiana Buffalo at Temple at Kent State ans Bowl at The Supern vs Troy -4 .714, 6-2 .750 MAC : Champion daho Potato Bowl Ch	W W V Field 347-299 W U L U W W W W W W W U C 6-28 dome L C C C	38-31 35-17 10-20 17-21 33-10 13-20 7-43 23-24 30-17 49-25 38-10 34-13 38-31 34-17 31-23 21-48
Nov. 10 Nov. 21 Nov. 27 MAC Char Dec. 4 Little Cae Dec. 26 2010 (8-1 Coach Fr Sept. 4 Sept. 11 Sept. 18 Sept. 25 Oct. 9 Oct. 9 Oct. 9 Oct. 16 Oct. 23 Oct. 30 Nov. 46 Nov. 16 Nov. 26 New Orle Dec. 18 2011 (10 MAC East Famous I Coach Fr Sept. 3	Northern Iliinois Temple mpionship at Ford Fie Central Michigan Sars Pizza Bowl at Ford Marshall 5.615, 6-2.750 MAC ank Solich Wolford Toledo at #2.0hio State at #2.0hio State at #2.0hio State at #2.0hio State at Marshall at Eastern Michigan Bowling Green Akron at Miami Louisiana Buffalo at Temple at Kent State ans Bowl at The Supero vs Troy -4.714, 6-2.750 MAC Champion Idaho Potato Bowl Ch Mex Solich New Mexico State	W W Hd L Field L 347-299 W L L L W W W W W W W W W W L 6-28 dome L	38-31 35-17 10-20 17-21 33-10 13-20 7-43 23-24 30-17 49-25 38-10 34-13 38-31 34-13 38-31 34-17 31-23 21-48
Nov. 10 Nov. 21 Nov. 27 MAC Chau Dec. 4 Little Cae Dec. 26 2010 (8-2 Coach Fr Sept. 4 Sept. 11 Sept. 18 Sept. 25 Oct. 2 Oct. 9 Oct. 9 Oct. 16 Oct. 23 Oct. 30 Nov. 4 Nov. 16 Nov. 26 New Orle Dec. 18 2011 (10 MAC East Framous 1 Coach Fr	Northern Iliinois Temple mpionship at Ford Fie Central Michigan sars Pizza Bowl at Ford Marshall 5 .615, 6-2 .750 MAC) ank Solich Wofford Toledo at #2 Ohio State at Marshall at Eastern Michigan Bowling Green Akron at Miami Louisiana Buffalo at Temple at Kent State ans Bowl at The Supern vs Troy -4 .714, 6-2 .750 MAC : Champion daho Potato Bowl Ch	W W V Hd L Field L 347-299 W U U U U W W W W W W W W W W W W W W	38-31 35-17 10-20 17-21 33-10 13-20 7-43 23-24 30-17 49-25 38-10 34-13 38-31 34-17 31-23 21-48
Nov. 10 Nov. 21 Nov. 27 MAC Chau Dec. 4 Little Cae Dec. 26 2010 (8-: Coach Fr Sept. 4 Sept. 11 Sept. 18 Sept. 25 Oct. 2 Oct. 9 Oct. 9 Oct. 16 Oct. 23 Oct. 30 Nov. 4 Nov. 16 Nov. 26 New Orle Dec. 18 2011 (10 MAC East Framous 1 Coach Fr Sept. 3 Sept. 10 Sept. 10 Sept. 10 Sept. 10 Sept. 24	Northern Iliinois Temple mpionship at Ford File Central Michigan Sars Pizza Bowl at Ford Marshall 5 .615, 6-2 .750 MAC) ank Solich Wofford Toledo at #2 Ohio State at Marshall at Eastern Michigan Bowling Green Akron at Miami Louisiana Buffalo at Temple at Kent State ans Bowl at The Supern vs Troy -4 .714, 6-2 .750 MAC Champion daho Potato Bowl Ch ank Solich New Mexico State Gardner-Webb Marshall at Rutgers	W W V Field 347-299 W U L U W W W W W W W W W W W W W W W W	38-31 35-17 10-20 17-21 33-10 13-20 7-43 23-24 30-17 49-25 38-10 34-13 38-31 34-17 31-23 21-48 21-48
Nov. 10 Nov. 21 Nov. 27 MAC Char Dec. 4 Little Cae Dec. 26 Coach Fr Sept. 11 Sept. 12 Sept. 11 Sept. 18 Sept. 25 Oct. 9 Oct. 9 Oct. 9 Oct. 9 Oct. 16 Oct. 23 Oct. 9 Oct. 16 Oct. 23 Oct. 9 Oct. 16 Nov. 4 Sept. 11 Sept. 13 Famous I Coach Fr Sept. 3 Sept. 10 Sept. 17 Sept. 3 Sept. 10 Sept. 17 Sept. 23	Northern Iliinois Temple mpionship at Ford Fie Central Michigan Sars Pizza Bowl at Ford Marshall 5.615, 6-2.750 MAC ank Solich Wolford Toledo at #2 Ohio State at Kent State Marshall at Rutgers Kent State	W W V Field 1 347-299 W U 1 1 1 1 1 1 1 1 1 1 1 1 1 1 1 1 1 1	38-31 35-17 10-20 17-21 33-10 13-20 7-43 23-24 30-17 49-25 38-10 34-13 38-31 34-17 31-23 21-48 21-48 44-24 30-3 44-7 26-38 17-10
Nov. 10 Nov. 21 Nov. 27 MAC Chan Dec. 4 Little Cae Dec. 26 2010 (8-5 Coach Fra Sept. 4 Sept. 11 Sept. 18 Sept. 25 Oct. 2 Oct. 9 Oct. 16 Oct. 23 Oct. 30 Nov. 4 Nov. 16 Nov. 26 New Orle Dec. 18 2011 (10 MAC East Famous 1 Coach Fra Sept. 10 Sept. 17 Sept. 24 Oct. 18 Oct. 10 MAC East Famous 1 Coach Fra Sept. 10 Sept. 17 Sept. 24 Oct. 10 Sept. 24 Sept. 10 Sept. 20 Sept. 10 Sept. 10 Sept. 20 Sept. 30 Sept.	Northern Iliinois Temple mpionship at Ford Fie Central Michigan sars Pizza Bowl at Ford Marshall 5. 615, 6-2750 MAC) ank Solich Wolford Toledo at #2 Ohio State at Marshall at Eastern Michigan Bowling Green Akron at Miami Louisiana Buffalo at Temple at Kent State ans Bowl at The Supern vs Troy -4714, 6-2750 MAC Champion daho Potato Bowl Ch ank Solich New Mexico State Gardner-Webb Marshall at Rutgers Kent State at Buffalo	W W V Hd L Field L 347-299 W W U L L L U W W W W W W W W W U C 6-28 dome L C) ampions W W W U L L U U U U U U U U U U U U U U	38-31 35-17 10-20 17-21 33-10 13-20 7-43 23-24 30-17 49-25 38-10 34-13 38-31 34-17 31-23 21-48 21-48 44-24 30-3 44-7 26-38 47-7 26-38 17-10 37-38
Nov. 10 Nov. 21 Nov. 27 MAC Chan Dec. 4 Little Cae Dec. 26 Coach Fr Sept. 4 Sept. 18 Sept. 25 Oct. 9 Oct. 16 Oct. 16 Oct. 23 Oct. 9 Oct. 16 Oct. 23 Oct. 30 Nov. 4 Nov. 26 New Orle Dec. 18 Z011 (10 MAC East Famous I Coach Fr Sept. 10 Sept. 17 Sept. 24 Oct. 8 Oct. 8 Oct. 8 Oct. 8 Oct. 15	Northern Iliinois Temple mpionship at Ford Fie Central Michigan sars Pizza Bowl at Ford Marshall 5. 615, 6-2750 MAC) ank Solich Wofford Toledo at #2 Ohio State at Marshall at Eastern Michigan Bowling Green Akron at Miami Louisiana Buffalo at Temple at Kent State ans Bowl at The Supern vs Troy 4714, 6-2750 MAC Champion daho Potato Bowl Ch ank Solich New Mexico State Gardner-Webb Marshall at Buffalo Ball State	W W V Field 1 347-299 W U L U W W W W W W W W W W W W W W U C 6-28 dome L C) C C C C C C C C C C C C C C C C C	38-31 35-17 10-20 17-21 33-10 13-20 7-43 23-24 30-17 49-25 38-10 34-13 38-31 34-17 31-23 21-48 21-48 44-24 30-3 44-7 26-38 17-10 37-38 20-23
Nov. 10 Nov. 21 Nov. 27 MAC Chai Dec. 4 Little Cae Dec. 26 2010 (8-: Coach Fra Sept. 4 Sept. 11 Sept. 18 Sept. 25 Oct. 2 Oct. 9 Oct. 16 Oct. 23 Oct. 30 Nov. 4 Nov. 16 Nov. 26 New Orle Dec. 18 2011 (10 MAC East Framous 1 Coach Fra Sept. 10 Sept. 10 Sept. 10 Sept. 10 Sept. 10 Sept. 10 Sept. 24 Oct. 15 Oct. 22	Northern Iliinois Temple mpionship at Ford File Central Michigan Sars Pizza Bowl at Ford Marshall 5 .615, 6-2 .750 MAC) ank Solich Wofford Toledo at #2 Ohio State at Marshall at Eastern Michigan Bowling Green Akron at Marshall at Eastern Michigan Bowling Green Akron at Marshall at Eastern Michigan Buffalo at Temple at Kent State ans Bowl at The Superr vs Troy -4 .714, 6-2 .750 MAC Champion Idaho Potato Bowl Ch ank Solich New Mexico State Gardner-Webb Marshall at Rutgers Kent State at Buffalo Ball State at Akron	W W V Hd L Field L 347-299 W W U L L L U W W W W W W W W W U C 6-28 dome L C) ampions W W W U L L U U U U U U U U U U U U U U	38-31 35-17 10-20 17-21 33-10 13-20 7-43 23-24 30-17 49-25 38-10 34-13 38-31 34-17 31-23 21-48 21-48 44-24 40-3 44-7 26-38 17-10 37-38 17-10 37-38 17-10
Nov. 10 Nov. 21 Nov. 27 MAC Chan Dec. 4 Little Cae Dec. 26 Coach Fr Sept. 4 Sept. 18 Sept. 25 Oct. 9 Oct. 16 Oct. 16 Oct. 23 Oct. 9 Oct. 16 Oct. 23 Oct. 30 Nov. 4 Nov. 26 New Orle Dec. 18 Z011 (10 MAC East Famous I Coach Fr Sept. 10 Sept. 17 Sept. 24 Oct. 8 Oct. 8 Oct. 8 Oct. 8 Oct. 15	Northern Iliinois Temple mpionship at Ford Fie Central Michigan sars Pizza Bowl at Ford Marshall 5. 615, 6-2750 MAC) ank Solich Wofford Toledo at #2 Ohio State at Marshall at Eastern Michigan Bowling Green Akron at Miami Louisiana Buffalo at Temple at Kent State ans Bowl at The Supern vs Troy 4714, 6-2750 MAC Champion daho Potato Bowl Ch new Mexico State Gardner-Webb Marshall at Buffalo Ball State	W W W Hd L 347-299 W U L L U W W W W W W W W W W W W W W W	38-31 35-17 10-20 17-21 33-10 13-20 7-43 23-24 30-17 49-25 38-10 34-13 38-31 34-17 31-23 21-48 21-48 44-24 30-3 44-7 26-38 17-10 37-38 20-23
Nov. 10 Nov. 21 Nov. 27 MAC Chan Dec. 4 Little Cae Dec. 26 Coach Fra Sept. 4 Sept. 18 Sept. 25 Oct. 9 Oct. 16 Oct. 20 Oct. 30 Nov. 16 Nov. 26 New Orle Dec. 18 Coach Fra Sept. 33 Sept. 10 Sept. 10 Sept. 17 Sept. 24 Oct. 8 Oct. 15 Oct. 20 Nov. 16 Nov. 16 Not. 21 Nov. 10 Nov. 10	Northern Iliinois Temple mpionship at Ford Fie Central Michigan sars Pizza Bowl at Ford Marshall 5. 615, 6-2750 MAC) ank Solich Wofford Toledo at #2 Ohio State at Marshall at Eastern Michigan Bowling Green Akron at Marshall at Eastern Michigan Buffalo at Central Michigan Buffalo at Temple at Kent State ans Bowl at The Super vs Troy 4714, 6-2750 MAC Champion daho Potato Bowl Ch ank Solich New Mexico State Gardner-Webb Marshall at Buffalo Ball State at Atron Temple at Central Michigan at Central Michigan at Bowling Green	W W W Hd L Field L 347-299 W U L L U W W W W W W W W W W W W U C 6-28 dome L C) C M W W W W W W W W W W W W W W W W W W	38-31 35-17 10-20 17-21 33-10 13-20 7-43 23-24 30-17 49-25 38-10 34-13 38-31 34-17 31-23 21-48 21-48 44-24 30-3 44-7 26-38 17-10 37-38 20-23 37-20 35-31 43-28 29-28
Nov. 10 Nov. 21 Nov. 27 MAC Char Dec. 4 Little Cae Dec. 26 2010 (8-1 Coach Fr Sept. 4 Sept. 11 Sept. 18 Sept. 25 Oct. 2 Oct. 9 Oct. 16 Oct. 23 Oct. 30 Nov. 4 Nov. 16 Nov. 26 New Orle Dec. 18 2011 (10 MAC East Famous 1 Coach Fr Sept. 3 Sept. 10 Sept. 17 Sept. 24 Oct. 15 Oct. 22 Nov. 2 Nov. 2 Nov. 2 Nov. 4	Northern Iliinois Temple mpionship at Ford Fie Central Michigan sars Pizza Bowl at Ford Marshall 5. 615, 6-2750 MAC ank Solich Wolford Toledo at #2 Ohio State at Marshall at Eastern Michigan Bowling Green Akron at Miami Louisiana Buffalo at Temple at Kent State ans Bowl at The Supero vs Troy -4714, 6-2750 MAC Champion daho Potato Bowl Ch ank Solich New Mexico State Gardner-Webb Marshall at Rutgers Kent State at Buffalo Ball State at Akron Temple at Central Michigan	W W W Hd L Field L 347-299 W W U L L L W W W W W W W W W W W W W W	38-31 35-17 10-20 17-21 33-10 13-20 7-43 23-24 30-17 49-25 38-10 34-13 38-31 34-17 31-23 21-48 21-48 44-24 30-3 44-7 26-38 17-10 37-38 20-23 37-20 35-31 43-28

MAC Cha Dec. 2	mpionship at Ford Fie Northern Illinois	eld L	20-23
	daho Potato Bowl	L	20-23
Dec. 17	Utah State	W	24-23
		427-310	
2012 (9-4	1 .692, 4-4 .500 MAC)		
	V100 Independence	Bowl Chan	npions
Coach Fra Sept. 1	ank Solich at Penn State	W	24-14
Sept. 8		Ŵ	51-24
Sept. 15	at Marshall	W	27-24
Sept. 22 Sept. 29	Norfolk State at Massachusetts	W	44-10 37-34
0ct. 6	Buffalo	W	38-31
Oct. 13	Akron	W	34-28
Oct. 27 Nov. 1	at Miami Eastern Michigan	L	23-20 45-14
Nov. 7	Bowling Green	Ĺ	26-14
Nov. 14	at Ball State	L	52-27
Nov. 23 Advocare	at No. 23 Kent State V100 Independence Bo	L wi	28-6
	Louisiana-Monroe	W	45-14
		412-322	
2013 (7-6	5.538, 4-4.500 MAC)		
	ank Solich		
Sept. 1 Sept. 7	at No. 9 Louisville North Texas	L W	49-7 27-21
Sept. 14	Marshall	Ŵ	34-31
Sept. 21	Austin Peay	W	38-0
0ct. 5 0ct. 12	at Akron Central Michigan	W	43-3 26-23
Oct. 12 Oct. 19 a	t Eastern Michigan	Ŵ	56-28
Oct. 26	Miami	W	41-16
Nov. 5 at Nov. 12	Buffalo at Bowling Green	L	30-3 49-0
Nov. 12 Nov. 19	Kent State	Ĺ	44-13
Nov. 29	Massachusetts	W	51-23
Dec. 23	r <b>ady's Bowl</b> East Carolina	L	37-20
		356-357	
2014 (6-6	5.500, 4-4 .500 MAC)		
	ank Solich		
	at Kent State	W	17-14
Sept. 6 Sept. 13	at Kentucky at Marshall	L	20-3 44-14
Sept. 15 Sept. 20	Idaho	Ŵ	36-24
Sept. 27	Eastern Illinois	W	34-19
0ct. 4 0ct. 11	at Central Michigan Bowling Green	L	28-10 31-13
Oct.	18 Akron	Ŵ	23-20
Oct. 25	at Western Michigan Buffalo	L	42-21
Nov. 5 Nov. 18	Northern Illinois	VV L	37-14 21-14
Nov. 25	at Miami	W	24-21
2015 (8-6	5.571, 5-3.625 MAC)		
	ank Solich		
Sept. 3	at Idaho Markariji	W	45-28
Sept. 12 Sept. 19	Marhsall SE Louisiana	W	21-10 35-14
Sept. 26	at Minnesota	L	27-24
Oct. 3	at Akron	W	14-12
0ct. 10 0ct. 17	Miami Western Michigan	W	34-30 49-14
0ct. 24	at Buffalo	L	41-17
Nov. 4	at Bowling Green Kent State	L	62-24
Nov. 10 Nov. 17	Ball State	W	27-0 48-31
Nov. 24	at Northern Illinois	W	26-21
Raycom I Dec. 19	Media Camellia Bowl Appalachian State	L	31-29
	5 .571, 6-2 .750 MAC) ank Solich		
		L (30T)	56-54
	lexas state	()	
	Texas State at Kansas	W	37-21
Sept. 17	at No. 15 Tennessee		37-21 28-19
Sept. 17 Sept. 24 Oct. 1	at No. 15 Tennessee Gardner-Webb at Miami*	W L W W	37-21 28-19 37-21 17-7
Sept. 17 Sept. 24 Oct. 1 Oct. 8	at No. 15 Tennessee Gardner-Webb at Miami* Bowling Green*	W L W W	37-21 28-19 37-21 17-7 30-24
Sept. 17 Sept. 24 Oct. 1	at No. 15 Tennessee Gardner-Webb at Miami*	W L W W	37-21 28-19 37-21 17-7

### **ALL-TIME RESULTS**

					AC Finishes	
Oct. 27	at Toledo* Buffalo*	W	31-26		AC Finishes	
Nov. 3 Nov. 15	at Central Mich.*	W L	34-10 27-20	Year	Record	Place
Nov. 22	Akron*	W	9-3	1947 1948	1-3-0 2-3-0	4th 4th
Maratho Dec. 2	n MAC Championship No. 17 Western Mich.	L	29-23	1949	2-3-0	3rd
	neral Bowl	L	29-23	1950	2-2-0	3rd
Dec. 23	Troy	L	28-23	1951	2-2-0	4th
2017 (0 )				1952	5-2-0	3rd
	1.692, 5-3 MAC .625) ank Solich			1953	5-0-1	1st
Sept. 2	Hampton	W	59-0	1954	5-2-0	3rd
Sept. 8	at Purdue	L	44-21	1955 1956	3-3-0 2-4-0	4th t-4th
Sept. 16 Sept. 23	Kansas at Eastern Michigan*	W W (OT)	42-30 27-20	1957	1-4-1	t-5th
Sept. 30	at UMass	W	58-50	1958	2-4-0	t-4th
0ct. 7	Central Michigan*	L	26-23	1959	4-2-0	2nd
0ct. 14 0ct. 21	at Bowling Green* Kent State*	W	48-30 48-3	1960	6-0-0	1st
0ct. 31	Miami*	Ŵ	45-28	1961	3-2-1	4th 2md
Nov. 8	Toledo*	W	38-10	1962 1963	5-1-0 <b>5-1-0</b>	2nd <b>1st</b>
Nov. 14 Nov. 24	at Akron* at Buffalo	L	37-34 31-24	1964	3-2-1	4th
Bahamas		L	51-24	1965	0-6-0	7th
Dec. 22	UAB	W	41-6	1966	3-3-0	4th
2019 (0 /	.692, 6-2 MAC .750)			1967	5-1-0	t-1st
	ank Solich			1968	6-0-0	1st
Sept. 1	Howard	W	38-32	1969	2-3-0	t-3rd
Sept. 15	vs. Virginia	L	45-31	1970 1971	3-2-0 2-3-0	t-2nd t-3rd
Sept. 22 Sept. 29	at Cincinnati UMass	L W	34-30 58-42	1972	1-4-0	6th
Oct. 6	at Kent State*	W	27-26	1973	2-3-0	t-3rd
Oct. 13	at Northern Illinois*	L	24-21	1974	3-2-0	t-2nd
0ct. 20 0ct. 25	Bowling Green* Ball State*	W	49-14 52-14	1975	3-3-1	6th
Nov. 1	at Western Michigan*	Ŵ	59-14	1976	6-2-0	t-2nd
Nov. 7	at Miami*	L	30-28	1977	0-8-0	10th t-5th
Nov. 14 Nov. 23	Buffalo* Akron*	W	52-17 49-28	1978 1979	3-5-0 4-4-0	t-Stn t-4th
DXL Frise		vv	47-20	1980	5-4-0	t-5th
Dec. 19	vs. San Diego State	W	27-0	1981	5-4-0	t-5th
				1982	5-4-0	t-5th
				1983	3-6-0	8th
				1984	4-4-1	4th
				1985 1986	2-7-0 0-8-0	10th 9th
				1987	0-8-0	9th
				1988	4-3-1	5th
				1989	1-6-1	t-7th
				1990	0-7-1	9th
				1991	1-6-1	8th
				1992 1993	1-7-0	t-9th
				1993	4-5-0 0-9-0	6th 10th
				1995	1-6-1	9th
				1996	5-3-0	4th
				1997	6-2-0	t-2nd/East
				1998	5-3-0	t-3rd/East
				1999	5-3-0 5-3-0	t-3rd/East
				2000 2001	5-3-0 1-7-0	t-3rd/East 7th/East
				2001	4-4-0	4th/East
				2003	1-7-0	t-6th/East
				2004	2-6-0	t-5th/East
				2005	3-5-0	4th/East
				2006	7-1-0	1st/East
				2008 <i>2009</i>	3-5-0 <i>7-1-0</i>	t-4th/East <i>1st/East</i>
				2009	6-2-0	t-1st/East
				2011	6-2-0	1st/East
				2012	4-4-0	3rd/East
				2013	4-4-0	3rd/East
				2014	4-4-0	2nd/East
				2015	5-3-0	2nd/East
				2016 2017	6-2-0 5-3-0	<i>1st/East</i> 2nd/East
				2018	6-2-0	t-2nd/East
				Bold indicates A	MAC champions	



### **SERIES RECORDS**

### OTTO BOBEATS FOOTBALL

OPPONENT	FIRST	LAST	G	W	L	Ţ	OPPONENT Murray Create	FIRST	LAST	G	W	L	T
Akron Appalachian State	1919 2015	2018 2015	35 1	20 0	14 1	1 0	Murray State Muskingum	1945 1897	1946 1946	2 16	1 13	1 0	0 3
Appalacitian State	1996	1996	1	0	1	0	Navy	1932	1940	10	13	0	0
Athens HS	1990	1904	1	1	0	Ő	Nelsonville	1899	1899	1	1	Ő	Ő
Austin Peay	2013	2013	1	1	0	0	Nevada-Las Vegas	1988	1988	1	0	1	0
Ball State	1975	2018	25	10	15	0	New Mexico State	2011	2012	2	2	0	0
Baldwin-Wallace	1917	1946	6	6	0	0	North Carolina	1974	1995	3	0	3	0
Bethany	1902	1922	5	1	3	1	NC State	1984	2001	3 1	0 1	3 0	0
Boston College Boston University	1966 1960	1966 1960	1 1	1	0 0	0 0	Norfolk State North Texas	2012 2009	2012 2013	2	2	0	0 0
Bowling Green	1900	2018	70	28	40	2	Northeastern	2009	2013	1	0	1	0
Buchtel	1912	1912	1	0	1	0	Northern Illinois	1968	2018	22	10	12	0
Buckhannon	1904	1906	2	1	1	0	Northern Iowa	1999	1999	1	0	1	0
Buffalo	1949	2018	25	15	10	0	Northwestern	1973	2008	4	1	3	0
Butler	1930	1950	10	8	1	1	Oberlin	1916	1924	4	1	3	0
Cal Poly	2009	2009	1	1	0	0	Ohio Medical	1897	1899	3	1	2	0 1
Camp Sherman Carnegie Tech	1918 1917	1918 1917	1 1	1 0	0 1	0 0	Ohio Northern Ohio State	1905 1899	1947 2010*	12 7	6 0	5 6	0
Central Michigan	1917	2017	32	5	25	2	Ohio St. Freshman	1918	1918	1	1	0	0
Chillicothe	1896	1896	1	1	0	0	Otterbein	1897	1922	18	9	7	2
Chillicothe YMCA	1896	1896	1	1	0	0	Ohio Wesleyan	1895	1947	33	16	12	5
Cincinnati	1896	2018	51	23	24	4	Parker HS	1895	1896	2	1	0	1
Colorado State	1992	1992	1	0	1	0	Parkersburg AC	1900	1902	2	0	2	0
Columbia	1921	1921	1	1	0	0	Parkersburg HS	1901	1908	3	1	1	1
Columbus East HS Connecticut	1906 2002	1906 2009	1 2	1 0	0 2	0 0	Parkersburg YMCA Penn State	1907 1967	1907 2012	2 6	1 1	0 5	1 0
D & D Institute	1897	1907	2	2	2	0	Pittsburgh	1907	2012	6	1	5	0
Dayton	1930	1970	22	14	8	0	Portsmouth	1896	1896	1	1	0	Ő
Dayton YMCA	1898	1898	1	1	0	0	Purdue	1933	2017	8	0	8	0
Delaware	1961	1963	2	1	1	0	Richmond	1968	1983	3	2	1	0
Denison	1896	1931	22	13	8	1	Rio Grande	1923	1937	9	9	0	0
Depauw	1931	1931	1	1	0	0	Rutgers	1937	2011	3	1	2	0
Duke	1985 1948	1986 1948	2 1	0 1	2 0	0 0	San Diego State Simpson	2018 1931	2018 1931	1 1	1 1	0 0	0 0
Duquesne East Carolina	1948	1948	2	0	2	0	South Carolina	1951	1951	2	0	2	0
Eastern Illinois	2014	2014	1	1	0	0	SE Louisiana	2015	2015	1	1	0	0
Eastern Kentucky	1951	1951	1	0	ı 1	Ő	SE Missouri St.	2003	2003	1	1	Ő	Ő
Eastern Michigan	1976	2017	32	19	12	1	Southern Illinois	1960	1960	1	1	0	0
Florida	2002	2002	1	0	1	0	Southern Mississippi	2006	2006	1	0	1	0
Florida State	1956	1956	1	0	1	0	Syracuse	1916	1921	2	0	2	0
Franklin	1932	1933	2	2	0	0	Temple	2007	2011	5	4 0	1	0
Furman Gallipolis	1940 1903	1940 1903	1 1	1	0 0	0 0	Tennessee Tennessee-Martin	2009 2006	2016 2006	2 1	0	2 0	0 0
Gardner-Webb	2007	2016	3	3	0	0	Tennessee Tech	1990	2000	3	3	0	0
Georgetown	1932	1934	2	2	0	0	Texas State	2016	2000	1	0	1	0
Hampton	2017	2017	1	1	Ő	Ő	Toledo	1925	2017	53	21	31	1
Harvard	1953	1957	3	0	3	0	Transylvania	1915	1933	2	2	0	0
Hawaii	1996	1996	1	1	0	0	Troy	2010	2016	1	0	2	0
Heidelberg	1909	1920	3	0	2	1	Tulane	1971	1972	2	1	1	0
ldaho Illinois	1972	2015	4	3	1	0	Tulsa UCF	1991 2002	1991 2004	1 3	0	1 1	0 0
Illinois Illinois State	1935 1995	2006 1995	5 1	3 1	2 0	0 0	Utah State	1994	2004	2	2 1	1	0
Indiana	1929	1955	5	1	4	0	Vanderbilt	1989	1989	1	0	1	0
Indiana (Pa.)	1957	1957	1	1	0	0	Virginia	1993	2018	2	0	2	0
lowa State	1962	2003	7	0	7	0	VMI	2004	2008	2	2	0	0
John Carroll	1935	1936	2	2	0	0	Virginia Tech	1971	2007	4	0	4	0
Kansas	1967	2017	3	3	0	0	Wash. & Jefferson	1900	1905	2	0	2	0
Kansas State	1997	1997	1	0	1	0	Washington & Lee	1948	1948	1	0	1	0
Kent State Kentucky	1936 1971	2018 2014	71 5	44 2	25 3	2 0	Wayne West Liberty	1938 1928	1938 1930	1 3	1 2	0 0	0 1
Kentucky State	1971	1910	1	1	0	0	West Reston	1928	1930	1	0	1	0
Kenyon	1910	1910	7	6	Ő	1	West Texas State	1962	1965	3	1	2	Ő
Lancaster	1895	1895	1	1	0	0	West Virginia	1897	2001	16	4	12	0
Louisiana	2007	2010	2	2	0	0	W. Va. Wesleyan	1909	1912	2	0	2	0
Louisiana-Monroe	2012	2012	1	1	0	0	Western Kentucky	1939	1941	2	1	1	0
LSU	1989	1989	1	0	1	0	Western Michigan	1939	2018	63	29	33	1
Louisville	1956	2013	5 4	2	3 0	0 0	Western Pennsylvania Western Reserve	1902 1922	1902 1954	1 16	0 9	1 6	0 1
Massachusetts Marietta	2012 1894	2018 1929	33	4 13	17	3	William & Mary	1922	1954	4	2	2	0
Marshall	1894	2015	55 59	33	20	5	Wilmington	1909	1970	4	2	1	0
Maryland	1965	1997	2	1	1	Ő	Wisconsin	1998	1998	1	Ő	1	Ő
Mercer Business	1903	1904	2	2	0	0	Wittenberg	1900	1933	17	7	9	1
Miami (Ohio)	1908	2018	95	40	53	2	Wofford	2010	2010	1	1	0	0
Michigan	1927	1927	1	0	1	0	Wooster	1913	1917	4	2	2	0
Minnesota	1969	2015	11	1	9	1	Wyoming	2007	2008	2	0	2	0
Mississippi	1991	1991	1	0	1	0	Xavier Youngstown State	1922	1969	19	11	8	0
Missouri Morris Harvey	2006 1921	2006 1955	1 7	0 7	1 0	0 0	Youngstown State	1940	1992	7	4	3	0
Morris Harvey Mount Union	1921	1955	3	1	2	0							
	1201	1217	2		2	5							



#BleedGreen


www.ohiobobcats.com

# OMO BOSENTS FOOTBALL

By Victories					
CÓACH	W	L	Т	PCT.	SEASONS
Don Peden	121	46	11	.711	1924-46
Bill Hess	108	91	4	.542	1958-77
Frank Solich	106	75	0	.586	2005-Present
Carroll Widdoes	42	36	5	.536	1949-57
Jim Grobe	33	33	1	.500	1995-00
Brian Burke	31	34	1	.478	1979-84
Mark Banks	22	17	2	.561	1913-17
Art McFarland	13	10	1	.562	1906-08
Russ Finsterwald	13	10	1	.562	1920-22
Brian Knorr	11	35	0	.239	2001-04
Cleve Bryant	9	44	2	.182	1985-89
Tom Lichtenberg	8	45	2	.145	1990-94
Warwick Ford	7	2	0	.778	1897
Frank Gullum	7	5	1	.577	1918-19
Art Jones	6	1	2	.778	1901
Harold Wise	6	11	1	.361	1947-48
Frank Remsburg	4	2	1	.643	1896
Fred Sullivan	4	6	0	.400	1899, 1903
Arthur Hinaman	4	10	3	.323	1911-12
F. B. Heldt	3	5	1	.389	1923
Bob Kappes	3	8	0	.273	1978
Harvey Deme	2	3	0	.400	1895
Henry Hart	2	4	1	.357	1904
Karl Core	2	4	1	.357	1900
Joseph Railsbeck	2	5	2	.333	1905
Robert Woods	2	10	3	.233	1909-10
Pete McLaren	1	2	1	.375	1898
Harold Monosmith	0	5	1	.083	1902
No Coach	0	1	0	.000	1894
By Percentage (min. 20 gam	ies)				
COACH	W	L	T	PCT.	SEASONS
Don Peden	121	46	11	.711	1924-46
Frank Solich	106	75	0	.586	2005-Present
Art McFarland	13	10	1	.562	1906-08
Russ Finsterwald	13	10	1	.562	1920-22
Mark Banks	22	17	2	.561	1913-17

CÓACH	W	L	Т	PCT.	SEASONS
Don Peden	121	46	11	.711	1924-46
Frank Solich	106	75	0	.586	2005-Present
Art McFarland	13	10	1	.562	1906-08
Russ Finsterwald	13	10	1	.562	1920-22
Mark Banks	22	17	2	.561	1913-17
Bill Hess	108	91	4	.542	1958-77
Carroll Widdoes	42	36	5	.536	1949-57
Jim Grobe	33	33	1	.500	1995-00
Brian Burke	31	34	1	.478	1979-84
Brian Knorr	11	35	0	.239	2001-04
Cleve Bryant	9	44	2	.182	1985-89
Tom Lichtenberg	8	45	2	.145	1990-94
Others					
Warwick Ford	7	2	0	.778	1897
Art Jones	6	1	2	.778	1901
Frank Remsburg	4	2	1	.643	1896
Frank Gullum	7	5	1	.577	1918-19
Fred Sullivan	4	6	0	.400	1899, 1903
Harvey Deme	2	3	0	.400	1895
F. B. Heldt	3	5	1	.389	1923
Pete McLaren	1	2	1	.375	1898
Harold Wise	6	11	1	.361	1947-48
Karl Core	2	4	1	.357	1900
Henry Hart	2	4	1	.357	1904
Joseph Railsbeck	2	5	2	.333	1905
Arthur Hinaman	4	10	3	.323	1911-12
Bob Kappes	3	8	0	.273	1978
Robert Woods	2	10	3	.233	1909-10
Harold Monosmith	0	5	1	.083	1902
No Coach	0	1	0	.000	1894

### **COACHES RECORDS**



Frank Solich has guided Ohio to the first four bowl wins in program history during his tenure as head coach of the Bobcats.





### **ALL-MAC SELECTIONS**

<b>1947</b> Ed Zednik	OG	First Team	Skip Hoovler Ron Stepsis
	U	Thist realin	1964
<b>1948</b> John Marco	E	First Team	Ron Fowlkes
Jim McKenna	HB	Second Team	John Frick Skip Hoovler
Milt Taylor	OG	Second Team	Ron Stepsis
1949			Lance Tigyer
Al Scheider	OT	First Team	Chuck Turner
Milt Taylor John Marco	OG F	First Team Second Team	1966
	-	Second reality	Bob Brown Ken Carmon
<b>1950</b> Al Scheider	OT	First Team	Bill Biggs
Al Dunn	OT	Second Team	Frank Spolrich
Demus Jones	OG FB	Second Team Second Team	Charles Williams
Quinn Stumpf	FD	Second learn	1967
1951	c.		Ken Carmon Dick Conley
Lowell Anderson Ed Roberts	C HB	First Team First Team	Bob Beach
Al Scheider	OT	First Team	Jim Brown Cleve Brvant
1952			Bob Jackson
Vince Costello	С	Second Team	Frank Peters
1953			Todd Snyder Frank Spolrich
Lowell Anderson	С	First Team	
Bill Frederick	QB	First Team	<b>1968</b> Cleve Bryant
Bob Penrod Lou Sawchik	OG E	First Team First Team	Ken Carmon
Ted Jackson	FB	Second Team	Bob Houmard Dave LeVeck
Stan Maschino John Schwab	OT OG	Second Team Second Team	Steve Robinson
	bu	Second realin	Jeff Robison
<b>1954</b>		First Team	Todd Snyder Frank Peters
Erland Ahlberg John Schwab	HB OG	First Team Second Team	Craig Rader
1955			Phil Swindell
Erland Ahlberg	НВ	Second Team	1969
Dick Perkins	OG	Second Team	Steve Robinson Todd Snyder
Vernon Smith	FB	Second Team	Tom James
1956			Dave LeVeck Mike Schott
Ron Fenik Paul Gallagher	OT E	Second Team Second Team	
Dick Perkins	ŌĠ	Second Team	<b>1970</b> Bob Allen
1957			Al Benton
Ron Fenik	OT	First Team	Dave Juenger Don Caldwell
Larry Buckles Paul Gallagher	FB E	Second Team Second Team	
5	L	Second ream	<b>1971</b>
<b>1959</b> Bob Brooks	FB	First Team	Bob Allen Al Benton
Joe Dean	OG	First Team	Don Caldwell
Dick Grecni	C	First Team	Jack LeVeck Larry Fields
Bob Harrison Joe Trevis	HB OT	First Team First Team	Bill Gary
Dave Wagner	QB	First Team	Rick Hawkins Dave Juenger
Jim Massarelli	E	Second Team	Norm Koury
1960			Steve Skiver
Bob Brooks Joe Dean	FB OG	First Team First Team	1972
Dick Grecni	C	First Team	Don Caldwell
Bob Harrison Dave Wagner	HB	First Team First Team	Bert Dampier Dave Juenger
George Belu	QB E	Second Team	Jeff Beams
Jim Massarelli	E	Second Team	Rich Bevly
Ted Stute	OT	Second Team	1072
<b>1961</b>	OT	Cocond Toom	<b>1973</b> Jeff Beams
Ted Stute Jim Pugh	OT OG	Second Team Second Team	Ed Madison
<b>1962</b>			Dave Houseton Gary Dourm
Bob Babbitt	QB	First Team	Mike Nugent
Skip Hoovler	0G	First Team	1974
Dick Schulz Jim Albert	OT HB	First Team Second Team	Gary Dourm
Chuck Nichoson	OT	Second Team	L. C. Lyons
John Trevis	E	Second Team	Ed Madison
1963			
Jim Albert Ron Fowlkes	HB E	First Team First Team	
NULLI UWINCS	L	i list ledill	

C	First Team
OT	Second Team
E	First Team
T	First Team
LB	First Team
OT	First Team
OG	First Team
E	First Team
P	First Team
OT	First Team
E	Second Team
OG	Second Team
DB	Second Team
OT HB DE DT QB DB OT E OG	First Team First Team Second Team Second Team Second Team Second Team Second Team Second Team
QB OT FB HB LB C E OT DB TE	First Team First Team First Team First Team First Team First Team Second Team Second Team
LB	First Team
E	First Team
DT	Second Team
HB	Second Team
DB	Second Team
FL	First Team
OT	First Team
E	Second Team
OT	Second Team
E E OT LB DE TB HB QB OG QB	First Team First Team First Team Second Team Second Team Second Team Second Team Second Team
OT	First Team
DB	First Team
FL	First Team
DT	Second Team
QB	Second Team
OT	First Team
OG	Second Team
HB	Second Team
DT	Second Team
DB	Second Team
DT	First Team
RB	First Team
OG	First Team

Mike Nugent	DB	First Team
Rich Bevly Wally Sonnie	QB DE	Second Team Second Team
Roger Koepfle	LB	Second Team
<b>1975</b> Rod Day	DT	First Team
Mike Green	E/P	First Team
Ed Madison Stove Miller	OG DE	First Team Second Team
Steve Miller Arnold Welcher	HB	Second Team
1976		
Steve Groves	DE	First Team First Team
Greg Lockett Bob Weidaw	LB OG	First Team
Arnold Welcher	HB	First Team
Joe Callan	DB	Second Team
Lyle Govert Tom Kauffman	DB OT	Second Team Second Team
1977		
Andy Vetter Mark Geisler	QB TE	First Team Second Team
Nigel Turpin	WR	Second Team
1978		
Kevin Babcock	HB	First Team
Steve Milano Mark Geisler	OT TE	First Team Second Team
Jim Givens	DB	Second Team
Don Puthoff	C	Second Team
<b>1979</b> Mark Geisler	TF	First Team
Kevin Babcock	TE HB	First Team First Team
Steve Green	PK/P	First Team
Steve Groves Joe Callan	DE DB	First Team First Team
1980		
Tony Carifa	HB	First Team
Don Puthoff	C	First Team
Ray Bloch Sammy Shon	OT QB	Second Team Second Team
Greg Byrne	NG	Second Team
Frank Komar	LB DT	Second Team Honorable Mention
Jeff Bramley Neal Seymour	DE	Honorable Mention
1981		
Ron Harter	PK	First Team
Sammy Shon Greg Bryne	QB NG	First Team Second Team
Frank Komar	LB	Second Team
Shawn Silcott	IE	Honorable Mention
<b>1982</b> Donny Harrison	QB	Honorable Mention
Mike Mangen	LB	Honorable Mention
David Moore Eddie Washington	OT WR	Honorable Mention Honorable Mention
1983	WIN	nonorable mention
Eddie Washington	WR	First Team
Sherman Carter	DT	Second Team
Donny Harrison Mike Mangen	QB LB	Honorable Mention Honorable Mention
<b>1984</b>	LD	nonorable mention
Brian Bertoia	OT	Second Team
Glenn Hunter	RB	Second Team
Shawn Bonner Tom Kennedy	DB DE	Honorable Mention Honorable Mention
1985		
Jesse Owens Brian Mays	RB LB	First Team Honorable Mention
Brian Mays Dennis Swearingen	QB	Honorable Mention
1986		
Tom Compernolle Jesse Owens	WR RB	Second Team Second Team
Shawn Bonner	DB	Second Team
Mike Fultz	Р	Honorable Mention
<b>1987</b> John Caldwell	RB	Second Team
Tom Kutz	LB	Honorable Mention
Ron Rogers	OT	Honorable Mention

DHD EOELATS FOOTS/\_\_\_\_

Ohio Football Record Book

www.ohiobobcats.com

#BleedGreen

#### <u> BORCENTS FOOTER</u> ΠΓ r<sub>o</sub>, 0

1988			Kalvin McRae	RB	First Team
John Evangelista	DT	Second Team	Matt Muncy Matthew Miller	LB P	First Team Honorable Mention
Dean Nance	OG	Second Team	Matthew Miller	, i	
Andrew Greer Don Shimek	RB OT	Second Team Second Team	2006		
Larry Hargrove	DB	Honorable Mention	Matt Coppage	OT	First Team
, ,		inonorable intention	Kalvin McRae	RB	First Team
1989			Matt Muncy T.J. Wright	LB CB	First Team First Team
Bill Garrett	LB	First Team	Landon Cohen	DT	Second Team
Andrew Greer Larry Hargrove	RB DB	First Team First Team	Jameson Hartke	DE	Second Team
Tim Pringle	DB	Honorable Mention	Tyler Russ	LB	Second Team
Don Shimek	OT	Honorable Mention	2007		
1001			Micahel Braunstein	К	First Team
<b>1991</b> Tim Curtis	RB	First Team	Kalvin McRae	RB	First Team
Jason Carthen	LB	Second Team	Matt Miller	OG	First Team
Richard Hill	WR	Second Team	Andrew Mooney	TE	Second Team
David Hoyng	Р	Honorable Mention	Landon Cohen Jameson Hartke	DT DE	Second Team Third Team
1992			Jameson nartke	DE	Tillu ledili
Jason Carthen	DL	First Team	2008		
Tim Curtis	RB	Second Team	Josh Leuck	OL	First Team
Dale Leisenheimer	C	Second Team	Andrew Mooney	TE	Second Team
1002			Noah Keller Jameson Hartke	OLB DE	Second Team Second Team
<b>1993</b> Tim Curtis	RB	First Team	Steven Jackson	DB	Third Team
Darren Reese	OL	First Team	2000		
Brian Jepson	TE	Second Team	2009	DI/	F: T
Tony Poole	DB	Second Team	Matt Weller Lee Renfro	PK OLB	First Team First Team
1994			Chris Garrett	KOR	First Team
Andy Canter	OL	Second Team	Taylor Price	WR	Second Team
Mario Daniel	DL	Second Team	LaVon Brazill	WR/PR	Second Team
1005			Noah Keller Thad Turner	ILB DB	Second Team Second Team
1995		с I.Т	Joe Flading	OL	Third Team
Damiso Johnson Benny King	DB LB	Second Team Second Team	Chris Rodgers	ÖL	Third Team
, ,	LD	Scond Icam	Ernie Hodge	DL	Third Team
1996			Gerald Moore	DB	Third Team
Jason Caudill	OG	First Team	2010		
Mario Daniel Dennis Fitzgerald	DT FS	First Team Second Team	Joe Flading	0L	First Team
Steveland Hookfin	FB	Second Team	AJ Strum	LT	Second Team
Tom Carder	LB	Honorable Mention	Jordan Thompson	TE	Second Team
Bobby Holloway	DL	Honorable Mention	Stafford Gatling Donovan Fletcher	DE S	Second Team Second Team
Mike Solominsky	OL	Honorable Mention	Steven Jackson	S	Second Team
1997			Terrence McCrae	WR	Third Team
Tevell Jones	CB	First Team	2011		
Dennis Fitzgerald	FS	Second Team	Joe Flading	OL	First Team
Steveland Hookfin	FB LB	Second Team	Eric Herman	0L	Second Team
Andre Jackson	LD	Second Team	LaVon Brazill	WR	Second Team
1998			Matt Weller	PK	Second Team
Tom Carder	LB	First Team	Noah Keller Tremayne Scott	LB DL	Second Team Second Team
Steveland Hookfin	RB	First Team	Travis Carrie	CB	Second Team
Mike Varone Dave Zastudil	C P	First Team First Team	Tyler Tettleton	QB	Third Team
Leigh Barbour	LB	Second Team	AJ Strum	LT	Third Team
Geno Walsh	DL	Second Team	Donte' Harden Donte' Harden	RB KR	Third Team Third Team
			Special Teams Player		
1999					
Dave Zastudil	Р	First Team	2012	V	C
Mike Varone	C	Second Team	Matt Weller Eric Herman	K OL	Second Team Second Team
Nick Glowacki	OL DB	Second Team	Skyler Allen	OL	Second Team
Donnie White	DD	Honorable Mention	Beau Blankenship	RB	Second Team
2000			Alphonso Lewis	LB	Third Team
Dave Zastudil	Р	First Team	Neal Huynh	DL	Third Team
Chad Brinker	RB	Second Team	2013		
Zach Holt Damion Washington	OL DL	Second Team Second Team	Travis Carrie	PR	First Team
Matt Weikert	LB	Second Team	Devin Bass	KR	FIrst Team
2001			Donte Foster Devin Bass	WR CB	Second Team Second Team
2001	D	First Team	Josiah Yazdani	K	Second Team
Dave Zastudil	Р	First Team	Travis Carrie	CB	Third Team
2002			2014		
Chad Brinker	RB	First Team	2014	DD	Cocond Toom
Bop White	DB	Second Team	Daz Patterson Lucas Powell	PR OL	Second Team Third Team
2004			Tarrell Basham	DL	Third Team
Kevin Carberry	DE	Second Team	Jovon Johnson	LB	Third Team
,					
2005	CD	First Taxes	(	<b>THIP</b>	
Dion Byrum	CB	First Team		5173	
				H W-PH	

#BleedGreen

### **ALL-MAC SELECTIONS**

Four-Time First-Team Al	I-MAC		
Dave Zastudil		Р	1998-01
Three-Time First-Team A Kalvin McRae Ken Carmon Skip Hoovler Al Scheider	AII-MAC	RB OT OG OT	2005-07 1966-68 1962-64 1949-51
Two-Time First-Team All Bob Allen Lowell Anderson Kevin Babcock Al Benton Bob Brooks Don Caldwell Tim Curtis Joe Dean Joe Flading Ron Fowlkes Dick Grecni Steve Groves Bob Harrison Ed Madison Matt Muncy Quentin Poling Steve Robinson Todd Snyder Dave Wagner	I-MAC	FL C HB OT FB OG OT E C DE HB OG LB LB LB LB LB LB LB LB LB LB LB	1970-71 1951,53 1978-79 1970-71 1959-60 2010-11 1963-64 1959-60 1978-79 1959-60 1978-79 1959-60 1974-75 2005-06 2016-17 1968-69 1968-69 1959-60
<b>2015</b> Ian Wells Quentin Poling Sebastian Smith Lucas Powell Mike McQueen	CB LB WR OL OL		Second Team Third Team Third Team Third Team Third Team
2016 Tarell Basham Blair Brown Quentin Poling Louie Zervos Javon Hagan Troy Watson Michael Farkas Jake Pruehs Casey Sayles Sebastian Smith Defensive Player of the	DE LB K S OL P OL DL WR <b>Year</b> - Ta	rell Basham	First Team First Team First Team Second Team Second Team Third Team Third Team Third Team
Freshman of the Year - J			
2017 Quentin Poling Joe Anderson Javon Hagan Joe Lowery Chad Moore A.J. Ouellette Jake Pruehs Nathan Rourke Papi White Bradd Ellis Papi White Louie Zervos	LB OL S OL B RB OL QB WR CB PR K		First Team Second Team Second Team Second Team Second Team Second Team Second Team Third Team Third Team
<b>2018</b> Joe Anderson Michael Farkas Javon Hagan Joe Lowery A.J. Ouellette Papi White Evan Croutch Nathan Rourke Durrell Wood	OF P/K DB OL RB WR LB QB OL		First Team First Team First Team First Team First Team Second Team Second Team Second Team

### Bob Brooks | RB | 1960

Brooks led the 1960 team that went 10-0 and won both the MAC title and the small school national championship with 830 rushing yards and eight touchdowns. He still ranks eighth on Ohio's career rushing list.

### CLEVE BRYANT | QB | 1968

Bryant quarterbacked the 1968 team to a MAC championship and a berth in the Tangerine Bowl where he threw a school-record four touchdown passes. He was inducted into the Tangerine Bowl Hall of Fame in 1988, and coached the Bobcats from 1985-89 list.

### LAVON BRAZILL | PR | 2009

The only Divison I player with three punt returns for touchdowns during the 2009 season, then-junior Brazill was named second-team All-America by Sporting News, fourth-team by Phil Steele and honorable mention by SI. com

### DION BYRUM | CB | 2005

Byrum had six interceptions and led the country with three defensive touchdowns in 2005. A semifinalist for the Thorpe Award, he was named first-team All-America by the AFCA and earned second-team honors from the Associated Press and Sports Illustrated.

### JOE CALLAN | DB | 1979

Callan led the nation with nine interceptions in 1979 setting the single season record at Ohio. Collected three interceptions in three seperate games during his career. Was named Honorable Mention All-American by the *Associated Press* in 1979.

### Ken Carmon | DT | 1968

One of only four Bobcats to be named first-team All-MAC at least three times, Carmon was a key part of the Bobcats' 1968 MAC title. He was named honorable mention All-America by both the *Associated Press* and *United Press International*.

### VINCE COSTELLO | C | 1952

Costello was a an All-MAC selection in 1952, as well as being named to the Little All-America Team that season. He was inducted into the Ohio Athletics Hall of Fame in 1968 after a stellar NFL career with the Cleveland Browns.

### JOE FLADING | OL | 2011

Flading was the only Bobcat on Ohio's 10-4 squad in 2011 to earn All-MAC First Team. In his final season in Athens, Flading helped Ohio's offense set 12 offensive records en route to earning SI.com Honorable Mention honors.

### JOHN FRICK | DT | 1964

Frick was a member of the 1962 Sun Bowl team and Ohio's 1963 MAC championship squad. He was a first-team All-MAC pick and a second-team Associated Press All-America selection in 1964. He played in both the 1965 Senior Bowl and East-West Shrine Game.

### DICK GRECNI | C | 1960

Grecni played on the Bobcats' 1960 team taht was unbeaten and won the MAC championship and the small school national title. He was twice anmed first-team All-MAC performer and was named to the *Associated Press* Little All-America First Team in 1960.

### SKIP HOOVLER | LB | 1963, 1964

Hoovler is the only Bobcat ever to earn All-America honors in multiple seasons. He was an honorable mention pick by both the Associated Press and United Press International in 1963 and 1964, and earned first-team honors from Williamson in 1964.

### NOAH KELLER | LB | 2009

Keller, a captain on the 2009 MAC East Championship team was named as an Honorable Mention All-American by Sl.com following his junior season, where he led the MAC with 155 total tackles (91 assisted and 64 solo) while adding 9.0 tackles for loss and two forced fumbles.

### John Kerns | T | 1946

Kerns was an honorable mention All-American in the final year of his war-interrupted career. He served in the Marines from 1943-45. Kerns played in the 1947 East-West Shrine Game, and went on to play professionally for the Buffalo Bills and Toronto Argonauts.



www.ohiobobcats.com

OMO BOBEATS FOOTBALL

### **ALL-AMERICANS**

### ART LEWIS | T | 1935

Lewis was a first-team Associated Press Little All-American in 1935. He was the first Bobcat to play in the East-West Shrine Game. He went on to play for the New York Giants. Lewis coached at West Virginia, and still ranks second on WVU's all-time list with 58 wins.

### Dan Risaliti | QB | 1939

Risaliti was named an Associated Press Little All-American in 1939 after leading the nation in completion percentage at 63.3 percent (62-98). He was a twotime All-Ohio pick (1939-40). Risaliti also participated in track & field, lettering in 1940 and 1941.

### LENARD SADOSKY | RB | 1963

Sadosky was an honorable mention All-American in 1932. He was twice chosen unanimously to the All-Ohio team and the All-Buckeye Conference squad (1932-33). He was a member of the Silver Anniversary Class of the Ohio Athletics Hall of Fame in 1989.

### AL SCHEIDER | OT | 1951

Scheider was an honorable mention Little All-American in 1951. He was the first Bobcat ever to earn first-team All-MAC honors at least three times (1949-51). *United Press International* named him the top lineman in Ohio in 1951.

### TODD SNYDER | WR | 1968

Snyder is the most decorated Bobcat wide receiver ever, earning honorable mention All-America honors in 1968 and first-team All-MAC honors in 1968 and 1969. He teamed with Cleve Bryant to help the 1968 squad become the most prolific scoring offense in school history.

### DAVE ZASTUDIL | P | 2001

The school record holder in nearly every punting category, Zastudil was named a first-team All-American by the FWAA in 2001. In additon, he was a second-team pick by the Associated Press and a third-team selection by The Sporting News.



### **BOWL HISTORY**

### OMO BOSEATS FOOTBALL

### Sun Bowl December 31, 1962 • El Paso, Texas

4 5

Ohio	1
West Texas State	1

The Bobcats played in their first-ever bowl game on Dec. 31, 1962 when they faced West Texas State in the Sun Bowl. The Bobcats finished the regular season with an 8-2 overall record and a 5-1 conference record to finish second in the MAC.

After a scoreless first quarter, Ohio got on the board first on a 52-yard field goal by Jim McKee. West Texas State answered with a touchdown on a 13-yard halfback pass from Jerry Richardson to Jerry Don Logan, and the extra point gave the Buffs a 7-3 lead they carried into halftime.

The Ohio defense accounted for the next score when Skip Hoovler picked up a fumble at the nine-yard line and returned it 91 yards for a touchdown. The play still stands as the longest fumble return in Sun Bowl history and is tied for the fourth longest in any bowl game. Bob Babbitt completed a pass to Ken Smith for the two-point conversion to give Ohio an 11-7 lead heading into the fourth quarter. Hoovler went on to take Lineman of the Game honors.

The Bobcats pushed the lead to 14-7 on McKee's second field goal of the game, a 24-yarder. West Texas State scored late in the contest on a 32-yard touchdown pass from Dave Gibson to Richardson. Instead of tying the game with an extra point, the Buffs went for the win and converted the two-point conversion for the 15-14 victory.

McKee set a trio of Sun Bowl records in the game, connecting on two field goals in five attempts, including the 52-yarder. All three of McKee's misses in the game came from longer than 50 yards (51, 56, 53).

# Tangerine BowlDecember 27, 1968 • Orlando, Fla.

Ohio	42
Richmond	48

Ohio completed a 10-0 regular season, winning the MAC title to earn a berth in the 1968 Tangerine Bowl. The Bobcats entered the contest scoring 37.6 points per game, which still stands as the school record. The Ohio and Richmond offenses racked up a combined 91 points and 1,001 yards of total offense. The Spiders outgained the Bobcats 556-445.

Quarterback Cleve Bryant and end Todd Snyder, both of whom were first-team All-MAC picks, connected on a 48-yard touchdown pass on Ohio's first possession. Richmond scored the next 14 points, but the Bobcats tied the score on a seven-yard run by Bryant. The Spiders quickly reclaimed their advantage on a touchdown run by Joe Kellum and O'Brien's second touchdown toss of the day. Another touchdown pass from Bryant to Sndyer made the score 28-21 at halftime.

The Ohio duo connected again on a 45-yard score to tie the game in the third quarter, but the Spiders were able to post back-to-back touchdowns to take the lead for good. Dave LeVeck scored to pull the Bobcats to within eight at 42-34. Richmond tallied what proved to be the game-winning touchdown on O'Brien's fourth touchdown pass.

Bryant would add his fourth touchdown pass in the game, a school record that is still in place today. A two-point conversion brought Ohio within seven with 1:53 left, but the Bobcats would get no closer. Bryant completed 17-of-33 passes for 223 yards, while Snyder had 11 catches for 214 yards in the contest. Bryant was later inducted into the Citrus Bowl Hall of Fame in 1988.

1st

7

So	oring b	y Quarters							
	-	15	t 2nd	3rd	4th	Final			
0h	io	(	0 3	8	3	14			
We	est Texas Sta	te	0 7	0	8	15			
So	coring S	ummary							
Q	Team	Play				Score			
2	Ohio	Jim McKee 52-yard field goal				3-0			
2	WTSU	Jerry Logan 13-yard pass from Jim Daws	Jerry Logan 13-yard pass from Jim Dawson (Hoot Gibson kick)						
3	Ohio	Skip Hoovler 91-yard fumble return (Ken Smit	h pass from Bob Bal	bbitt)		11-7			
4	Ohio	Jim McKee 24-yard field goal				14-7			
	WTSU Jerry Richardson 32-yard pass from Jim Dawson (Jim Ostrander pass from Dawson)								
Te	am Sta	tistics							
				WTSU		Ohio			
FIR	ST DOWNS			18		14			
RU	SHES-YARD	5 (NET)		37-343		25-167			
DA									

11131 0 0 1113			
RUSHES-YARDS (NET)	37-343	25-167	
PASSING YDS (NET)	105	157	
Passes Att-Comp-Int	10-7-0	23-12-0	
TOTAL OFFENSE YARDS	448	324	
Fumbles-Lost	6-4	1-0	
Punts (Number-Avg)	5-41.0	4-41.5	
Penalties-Yards	11-97	4-40	

#### **Individual Statistical Leaders**

Rushing: WTSU—Pete Pedro 14-105, Jim Dawson 7-76, Hoot Gibson 7-58, Russ Mundy 9-058; OHIO—Roger Merb 5-78, Ron Curtis 6-46, Jack Hite 7-23, Jim Albert 7-18, David Robinson 1-6.

Passing: WTSU—Jim Dawson 6-9-0-73, Hoot Gibson 1-1-0-32; OHIO—Bob Babbitt 12-23-0-157.

Receiving: WTSU—Jerry Richardson 3-60, Jim Ostrander 2-17, Woody Gilliland 1-15, Jerry Logan 1-13; OHIO—Jim Albert 5-69, Ron Curtis 2-25, David Hutter 2-27, John Trevis 2-22.

### Scoring by Quarters

#### Scoring Summarv

Ohio

Richmond

50	coming summary						
Q	Team	Play	Score				
1	Ohio	Todd Snyder 48-yard pass from Cleve Bryant (Bill Pataki kick)	7-0				
1	Rich.	Jim Livesay 24-yard pass from Buster O'Brien (Mike Dussault kick)	7-7				
2	Rich.	Buster O'Brien 31-yard run (Mike Dussault kick)	7-14				
2	Ohio	Cleve Bryant 7-yard run (Bill Pataki kick)	14-14				
2	Rich.	Joe Kellum 1-yard run (Mike Dussault kick)	14-21				
2	Rich.	Walker Gillette 5-yard pass from Buster O'Brien (Mike Dussault kick)	14-28				
2	Ohio	Todd Snyder 2-yard pass from Cleve Bryant (Bill Pataki kick)	21-28				
3	Ohio	Todd Snyder 45-yard pass from Cleve Bryant (Bill Pataki kick)	28-28				
3	Rich.	Joe Kellum 4-yard run (Mike Dussault kick)	28-35				
3	Rich.	Jim Crenshaw 12-yard pass from Buster O'Brien (Mike Dussault kick)	28-42				
3	Ohio	Dave LeVeck 1-yard run (run failed)	34-42				
4	Rich.	Jim Livesay 15-yard pass from Buster O'Brien (Mike Dussault kick)	34-49				
4	Ohio	Bob Houmard 3-yard pass from Cleve Bryant (Dave LeVeck run)	42-49				

3rd

13

14

2nd

14

21

4th

8

Final

42

49

#### **Team Statistics**

	Ohio	Richmond
FIRST DOWNS	22	32
RUSHES-YARDS (NET)	43-176	32-109
PASSING YDS (NET)	269	447
Passes Att-Comp-Int	34-18-2	58-39-1
TOTAL OFFENSE PLAYS-YARDS	77-445	90-556
Punt Returns-Yards	1-10	0-0
Kickoff Returns-Yards	8-198	5-96
Interception Returns-Yards	1-3	2-10
Punts (Number-Avg)	4-28.2	5-34.6
Fumbles-Lost	2-2	0-0
Penalties-Yards	5-45	6-62

#### Individual Statistical Leaders

Rushing: OHIO—Dave LeVeck 20-82, Cleve Bryant 17-74, Bob Houmard 5-19, Harvey Mitchell 1-(-2); RICHMOND—Joe Kellum 15-36, Buster O'Brien 7-39, Jim Crenshaw 4-19, Pat Morris 2-7, Frank Olejack 2-4, Jerry Mauro 2-4.

Passing: OHIO—Cleve Bryant 17-33-2-223, Dave LeVeck 1-1-0-46; RICHMOND—Buster O'Brien 39-58-1-447.

Receiving: OHIO—Todd Snyder 11-214, Phil Swindell 3-28, Dave LeVeck 2-33, Bob Houmard 2-14; RICHMOND—Walker Gillette 20-242, Jim Livesay 10-127, Jim Crenshaw 4-31, Frank Olejack 2-18, Tommy England 1-10, Joe Kellum 1-9, Pat Morris 1-0.



# DHD BOBCHTS FOOTBALL

Southern Mississippi

### **GMAC Bowl** Jan. 7, 2007 • Mobile, Ala. Ohio

### **BOWL HISTORY**

### Little Caesars Pizza Bowl Dec. 26, 2009 · Detroit, Mich.

Ohio	17
Marshall	21

The Bobcats appearance in the 2007 GMAC Bowl was the program's first bowl game since 1968. Ohio also reached milestones with a school-record seven MAC wins and its first MAC East Division championship.

7

28

Kalvin McRae finished the game with 37 yards on 10 carries, while quarterback Austen Everson completed 14-of his career-high 34 pass attempts for 175 yards and a touchdown. Scott Mayle caught four passes for 56 vards, both team highs. Tight end Thomas Christy saved his best game for his last with two catches for 43 yards and a touchdown, all career highs. The senior linebacking trio of Tyler Russ, Matt Muncy and Michael Graham led the Bobcat defense with nine, six and six tackles, respectively. Senior cornerback T.J. Wright recorded an interception for the Bobcats.

All 21 points in the first half were scored in the final nine minutes of the second quarter. The Golden Eagles scored the first points of the game on a 43-yard run by Tory Harrison. Southern Miss made it 14-0 on its next possession with a two-yard touchdown run by Damion Fletcher with 3:03 left in the half. The Golden Eagles' defense provided the third score of the night when James Denley stepped in front of a pass by Brad Bower and returned it 18 yards for the score to give USM a 21-0 lead.

Fletcher gave the Golden Eagles a 28-0 lead with his second touchdown of the game on the first drive of the second half. The Bobcats scored the games' final points with 9:34 left in the fourth quarter on a 13-yard touchdown pass from Everson to Christy.

The Marshall Thundering Herd got up by three touchdowns early and held off a game Ohio squad 21-17 in the Little Caesars Pizza Bowl at Ford Field. Marshall finished its campaign at 7-6, while Ohio finished at 9-5.

Linebacker Noah Keller's 17 tackles on the day gave the junior 155 total tackles this season, the best defensive effort for the Bobcats in more than 15 seasons. The total also placed Keller in Ohio's all-time top 10 for single-season tackles.

With 7:11 remaining in the third quarter, Theo Scott connected with junior receiver Terrence McCrae for an 8-yard touchdown pass to cap a five-play, 37-yard drive. The touchdown pass was Scott's 20th of the season, setting a new single-season school record for touchdown passes. It was also the ninth touchdown reception of the season for McCrae, which tied the school record for single-season touchdown receptions, set in 2007 by tight end Andrew Mooney.

Matt Weller booted his 21st field goal of the season, setting a new school record for field goals made in a single season, both for the team and for Weller individually.

The 2009 Ohio senior class made a significant mark on the program's history by becoming the only class to go to two bowl games and by winning more games (28) than any class in 40 years.

1st

0

14

2nd

7

7

3rd

10

0

5.00	re by Qı	uarto	<i>ic</i>						Sco	re by Q	uarte	rs
OHIO	re by Qi	uarte		<b>st</b> 0	<b>2nd</b> 0	<b>3rd</b> 0	<b>4th</b> 7	Final 7	OHIO Marsl	nall		
South	ern Mississi	ippi		0	21	7	0	28	Sco	ring Su	mma	PV.
Sco	ring Su	mma	'V							-	IIIIIa	
	-		•						Q	Time		Pla
Q	Time		Play					Score	1	1:17	MSH	
2	8:33	USM	Tory Harrison 43-yard run (Da	rren M	cCaleb kick)			0-7		0.00	MCU	12
2	2.02		8 plays, 90 yards, 3:30					0.14	1	0:00	MSH	
2	3:03	USM	Damion Fletcher 2-yard run (D	Jarren	мссајер кіск)			0-14	2	7:21	MSH	Ma 10
2	1:13	нсм	9 plays, 60 yards, 4:00 James Denley 18-yard interception		n (Darron McC	lob kick)		0-21	2	5:25	лц	Sha
2 3	5:05		Damion Fletcher 9-yard run (C					0-21	3	7:11		Ten
2	5.05	0.2101	17 plays, 80 yards, 9:55	allelli	VICCOLED KICK)			0-20	2	7.11	UH	5 p
4	9:34	OH	Tom Christy 13-yard pass from Aust	ten Ever	on (Matt Lashe	r kick)		7-28	3	4:38	ОH	Ma
	5.51	011	13 plays, 58 yards, 5:42	ten Erei.	on (matt Lashe)	nick)		, 20	5	1.50	011	4 p
Теа	m Stati	stics							Теа	m Stati	stics	
						Ohio		USM				
FIRST	DOWNS					12		17	FIRST	DOWNS		
RUSH	ES-YARDS (N	NET)				22-47		39-124	RUSHES-YARDS (NET)			
PASSI	NG YDS (NE	T)				177		160	PASSING YDS (NET)			
Passes Att-Comp-Int 37-15-2 22-14-1						22-14-1	Passes Att-Comp-Int					
TOTAL OFFENSE PLAYS-YARDS 59-224 61-284						61-284	TOTAL OFFENSE PLAYS-YARD			RDS		
Fumble Returns-Yards 0-0					0-0	Fumble Returns-Yards						
	(Number-A	vg)				5-37.0		4-41.8	Punts (Number-Avg)			
	les-Lost					0-0		1-0		les-Lost		
Penal	ties-Yards					6-39		6-50	Penal	ties-Yards		
أمطا		C+-+:	tical Loadore						امدا	ividual	C+++:	

#### Individual Statistical Leaders

Rushing: Ohio-McRAE, Kalvin 10-37; BOWER, Brad 3-9; OWENS, Voncarie 2-7. Southern Miss-HARRISON, Tory 9-68; FLETCHER, Dam. 20-58; WEAKLEY, Bobby 2-11.

Passing: Ohio-EVERSON, Austen 14-34-1-175; BOWER, Brad 1-3-1-2. Southern Miss-YOUNG, Jeremy 14-22-1-160.

Receiving: Ohio-MAYLE, Scott 4-56; NORWOOD, William 3-36; CHRISTY, Thomas 2-43. Southern Miss-BARNES, Josh 4-59; PERINE, Anthony 3-37; FLETCHER, Dam. 3-28.

#### ring Summary Time Play Score MSH Martin Ward 12-yard run (Craig Ratanamorn kick) 1:17 0-7 12 plays, 79 yards, 7:24 0:00 MSH Andre Booker 58-yard punt return (Craig Ratanamorn kick) 0-14 MSH Martin Ward 2-yard run (Craig Ratanamorn kick) 7:21 0-21 10 plays, 54 yards, 5:45 5:25 OH Shannon Ballard 75-yard fumble return (Matt Weller kick) 7-21 7:11 OH Terrence McCrae 8-yard pass from Theo Scott (Matt Weller kick) 14-21 5 plays, 37 yards, 1:56 OH Matt Weller 46-vard field goal 4.38 17-21 4 plays, 6 yards, 1:25

4th

7

0

Final

17

21

#### m Statistics

	Ohio	MSH
FIRST DOWNS	10	15
RUSHES-YARDS (NET)	24-12	46-190
PASSING YDS (NET)	111	85
Passes Att-Comp-Int	27-14-1	17-12-0
TOTAL OFFENSE PLAYS-YARDS	51-123	63-275
Fumble Returns-Yards	1-75	0-0
Punts (Number-Avg)	5-40.4	6-28.3
Fumbles-Lost	2-1	1-1
Penalties-Yards	3-39	6-70

#### Individual Statistical Leaders

Rushing: Ohio - Garrett, Chris 10-30; Brazill, LaVon 3-7; Davidson, Vince 1-1; TEAM 1-minus 1; Scott, Theo 9-minus 25. Marshall - MARSHALL, Darius 20-77; WARD, Martin 9-72; ANDERSON, Brian 6-17; TAYLOR, Press 3-15; EDWARDS-MAYE, T 4-5; ARRINGTON, Devin 1-3; BOOKER, Andre 1-2; SMITH, Lee 1-0; TEAM 1-minus 1.

Passing: Ohio -Scott, Theo 14-26-1-111; Brazill, LaVon 0-1-0-0. Marshall - ANDERSON, Brian 12-17-0-85.

Receiving: Ohio - Price, Taylor 4-49; Brazill, LaVon 3-13; Goulet, Steven 2-33; McCrae, Terrence 2-11; Bussey, Bakari 1-6: Harden, Donte 1-0: Garrett, Chris 1-minus 1.

Marshall - WALKER, Chuck 4-35; WILSON, Antavio 3-18; SMITH, Lee 2-29; MARSHALL, Dariu 2-2; WARD, Martin 1-1.



### **BOWL HISTORY**

**R+L** Carriers New Orleans Bowl Dec. 18 2010 • New Orleans La.

### OMO BOSCATS FOOTIAL

### **Famous Idaho Potato Bowl** Dec. 17 2011 · Boise Idaho

	orreality Eur					
Ohio	21	Ohio	24			
Troy	48	Utah State	23			
The Troy Trojans used a fast-paced offensive attack to rack up 48-21 in the R+L Carriers New Orleans Bowl in the New Orlean Ohio's Shannon Ballard tied a New Orleans Bowl record wit 2008), while Tremayne Scott registered the team's only tackle f Donte Harden also set a New Orleans Bowl record and tied an topped the previous mark of 153 by Shaka Hill of Memphis in 2 also held by Memphis' Hill.	s Superdome. n a career-high 13 tackles (Boris Lee, Troy- or loss. nother. His 161 yards on kickoff returns 007. Harden's eight kick returns tied a record	Trailing 23-17 with 2:21 remaining in the season, Ohio Fo touchdown drive to win the first bowl game in program hist fourth-down completion from Tyler Tettleton to LaVon Brazi rush by Tettleton to the corner of the end zone which gave O Not only was Ohio's victory on Saturday the first bowl vict coach Frank Solich's 50th win at Ohio and the first time an O 1968.	ory at the 2011 Famous Idaho Potato Bowl. Il set up the game-winning score, a one-ya hio a 24-23 victory over the Utah State Agg ory in program history, but it also marks he hio Football team has won ten games since			
Boo Jackson finished his career as Ohio's career leader in com	pletion percentage (.604), pass efficiency	Tettleton completed 19 of 26 passes on the night, throwin	g for 220 yards and two touchdowns. Satu			

(136.3), total offense per play (6.18), passing yards per attempt (7.7) and touchdown passes (38).

Saturday's game marked the 11th time he'd thrown for at least 200 yards or more.

Ohio

42-125

26-19-0

68-345

6-46.5

2-0

2-0

6-45

22

220

**Utah State** 

18

96

1-1

1-1 4-40

50-345

19-12-0

69-441

5-40.4

Score by Quarters	1st	2nd	3rd	4th	Final	Score by Quarters	1st	2nd	3rd	4th	Final
OHIO	7	0	7	7	21	OHIO	0	7	10	7	24
Troy	14	24	10	0	48	Utah State	9	0	14	0	23

Scor	mmary		Scoring Summary					
Q	Time	Play	Score	Q	Time		Play	Score
1	9:52 TF	ROY Jerrel Jernigan 12-yard run (Michael Taylor kick), 10 plays, 78 yards, 4:12	0-7	1	8:02 l	JSU Tear	n Safety	0-2
1	4:59	OH Steven Goulet 34-yard passfrom Boo Jadson (MattWellerkidk) 8 plays, 81 yards, 4:53	7-7	1	3:39	USU	Tarren Lloyd 3-yard pass from Adam Kennedy (JoshThompsonkidk)	0-9
1	1:57	TROY Tebiarus Gill 31-yard pass from Corey Robinson (Michael Taylor kick)	7-14				9 plays, 50 yards, 4:23	
2	12:42	8 plays, 76 yards, 3:02 TROY JenelJemigan 16-yard passfrom Corey Robinson (MichaelTaylorkick) 7 plays, 66 yards, 2:11	7-21	2	4:40	OHIO	Derek Roback 26-yard pass from Tyler Tettleton (Matt Weller kick) 7 plays, 56 yards, 2:27	7-9
2	8:33	TROY Michael Taylor 50-yard field goal 6 plays, 36 yards, 1:50	7-24	3	12:19	USU	Michael Smith 63-yardrun (Josh Thompson kidk) 7 plays, 66 yards, 2:11	7-16
2	2:56	TROY Tebiarus Gill 17-yard pass from Corey Robinson (Michael Taylor kick) 8 plays, 80 yards, 3:54	7-31	3	9:52	OHIO	Matt Weller 32-yard field goal	10-16
2	0:36	TROY Tebiarus Gill 26-yard pass from Corey Robinson (Michael Taylor kick)	7-38		F F1	ucu	8 plays, 60 yards, 2:27	10.00
3	11:58	6 plays, 55 yards, 0:57 TROY Michael Taylor 33-yard field goal 10 plays, 48 yards, 3:02	7-41	3	5:51	USU	Michael Smith 11-yardrun (JoshThompson kick) 9 plays, 83 yards, 4:01	10-23
3	8:31	OH Donte Foster 5-yard pass from Boo Jackson (Matt Weller kick) 8 plays, 93 yards, 3:27	14-41	3	3:45	OHIO	LaVon Brazill 44-yard pass from Tettleton (Matt Weller kick) 5 plays, 66 yards, 2:06	17-23
3	6:36	TROY DuJuan Harris 2 yd run (Michael Taylor kick) 6 plays, 83 yards, 1:55	14-48	4	0:13	OHIO	Tyler Tettleton 1-yard run (Matt Weller kick)	24-23
4	5:07	OH Riley Dunlop 18-yard pass from Boo Jackson (Matt Weller kick) 9 plays, 54 yards, 5:40	21-48				9 plays, 61 yards, 1:49	

**Team Statistics** 

FIRST DOWNS

RUSHES-YARDS (NET)

PASSING YDS (NET)

Passes Att-Comp-Int TOTAL OFFENSE PLAYS-YARDS

Fumble Returns-Yards

Punts (Number-Avg)

Individual Statistical Leaders

Rushing: Ohio - Harden, Donte 15-47; Blankenship, Beau 11-47; Tettleton 16-31.

Morrison, S. 4-25; Moats, Eric 2-9; Jacobs, Chuck 2-8; Van Leeuwen, T. 1-26.

Utah State - Smith, Michael 12-157; Turbin, Robert 20-101; Williams, K. 9-62; Kennedy, Adam 6-11.

Passing: Ohio - Tettleton, Tyler 19-26-0-220. Utah State - Kennedy, Adam 11-18-0-63; Morrison, S. 1-1-0-33.

Receiving: Ohio - Brazill, LaVon 8-108; Harden, Donte 4-37; Dunlop, Riley 3-35; Roback Derek 1-26. Utah State -

Fumbles-Lost

Penalties-Yards

#### **Team Statistics**

	Ohio	Troy
FIRST DOWNS	14	30
RUSHES-YARDS (NET)	30-99	33-220
PASSING YDS (NET)	209	382
Passes Att-Comp-Int	22-14-2	43-33-0
TOTAL OFFENSE PLAYS-YARDS	52-308	76-602
Fumble Returns-Yards	0-0	0-0
Punts (Number-Avg)	5-42.2	2-41.5
Fumbles-Lost	0-0	1-0
Penalties-Yards	6-57	5-35

#### Individual Statistical Leaders

Rushing: Ohio - DAVIDSON, Vince 6-36; Harden, Donte 6-25; JACKSON, Boo 10-20; Bates, Phil 5-11; Goulet, Steven 2-7; MCCRAE, T. 1-0. Troy - DuJuan Harris 14-105; Shawn Southward 9-75; Jerrel Jernigan 3-16; Chris Anderson 2-10; D.J. Taylor 1-9; Corey Robinson 1-5; T.J. Mitchell 1-3; Z. Richardson 1-2; TEAM 1-minus 5.

Passing: Ohio - JACKSON, Boo 14-21-1-209; Bates, Phil 0-1-1-0. Troy - Corey Robinson 32-42-0-387; Jon. Chandler 1-1-0-minus 5.

Receiving: Ohio - DUNLOP, Riley 4-91; MCCRAE, T. 3-24; GOULET,

Steven 2-40; Foster, Donte 2-28; THOMPSON, J. 2-25; Hill, Troy 1-1.

Troy Trojans-Jerrel Jernigan 7-48; Tebiarus Gill 4-80; Jason Bruce 4-59; Chip Reeves 4-31; DuJuan Harris 4-30; Jamel Johnson 3-36; Eric Thomas 3-33; Brett Moncrief 2-43; Jon. Chandler 1-12; D.J. Taylor 1-10.



# <u> OMO BOBCATS FOOTBALL</u>

### **BOWL HISTORY**

#### Advocare V100 Independence Bowl **Beef 'O' Brady's Bowl** Dec. 28, 2012 · Sherevport, La. Dec. 23, 2013 • St. Petersburg, Fla. Ohio 45 Ohio 20 Louisiana-Monroe 14 **East Carolina** 37

Ohio Football picked up its second straight bowl win on Friday afternoon, earning a dominating 45-14 victory over the University of Louisiana-Monroe in the 2012 AdvoCare V100 Independence Bowl. The Bobcat offense exploded in the win, amassing a bowl-record 556 total yards and setting multiple additional Independence Bowl records in the process.

Beau Blankenship led the way on the ground for Ohio (9-4), carrying the ball 19 times for a total of 105 yards and a bowl-record four touchdowns. Friday's game marked the ninth time during the 2012 season he surpassed 100 yards on the ground, an Ohio record.

Quarterback Tyler Tettleton had a very strong game for the Green and White as well, completing 14 of his 22 pass attempts for 331 yards and two touchdowns. Chase Cochran was Ohio's leading receiver, catching three passes for 162 yards and one touchdown.

The Ohio University football team (7-6) ended the 2013 season with a 37-20 loss to East Carolina University (10-3) at the 2013 Beef'O' Brady's Bowl in which numerous bowl game records fell at Tropicana Field.

The Bobcats rallied from a 14-0 fourth guarter deficit and took a 20-17 lead on a 28-yard field goal by redshirt sophomore kicker Josiah Yazdani with 13:34 remaining in the fourth quarter. East Carolina tallied 20 unanswered points to close the contest, though, and prevented Ohio from capturing its third straight bowl triumph in its fifth straight postseason appearance under ninth-year head coach Frank Solich.

Redshirt senior wide receiver Donte Foster set a Beef'O' Brady's Bowl record with 160 receiving yards and a touchdown on six receptions to earn Ohio's Most Valuable Player honors. He finished his Ohio career with 2,180 receiving yards, which ranks third in school history.

Score by Quarters					
	1st	2nd	3rd	4th	Final
OHIO	14	10	14	7	45
Louisiana-Monroe	0	7	7	0	14

Sco	Scoring Summary						
Q	Time		Play	Score			
1	12:03	OHIO	Donte Foster 3 yd pass from Tyler Tettleton (Matt Weller kick)	7-0			
1	0.17	01110	3 plays, 80 yards, 1:10	14.0			
1	8:17	UHIU	Chase Cochran 68 yd pass from Tettleton (Matt Weller kick)	14-0			
2	14:37	OHIO	4 plays, 87 yards, 1:40 Tavarese Maye 14 yd pass from K. Browning (Justin Manton kick) 14-7 5 plays, 53 yards, 1:18				
2	11:08	OHIO	Matt Weller 38 yd field goal	17-7			
			8 plays, 54 yards, 3:29				
2	4:50	OHIO		24-7			
2	12.22	01110	3 plays, 3 yards, 1:12	21.7			
3	12:22	OHIO		31-7			
2	0.25	0110	7 plays, 75 yards, 2:38	20.7			
3	8:25	OHIO	Beau Blankenship 1 yd run (Matt Weller kick) 6 plays, 70 yards, 2:54	38-7			
3	2:40	ULM	Kevin Steed 1 yd pass from K. Browning (Justin Manton kick) 12 plays, 66 yards, 5:45	38-14			
4	14:52	OHIO	Beau Blankenship 2 yd run (Matt Weller kick) 8 plays, 76 yards, 2:48	45-14			

#### **Team Statistics**

	Ohio	ULM
FIRST DOWNS	21	24
RUSHES-YARDS (NET)	38-219	38-95
PASSING YDS (NET)	337	219
Passes Att-Comp-Int	23-15-1	40-21-3
TOTAL OFFENSE PLAYS-YARDS	61-556	78-314
Fumble Returns-Yards	0-0	0-0
Punts (Number-Avg)	2-42.0	5-36.8
Fumbles-Lost	3-1	1-0
Penalties-Yards	7-78	3-28

#### Individual Statistical Leaders

Rushing: Ohio - Beau Blankenship 19-104; Daz' Patterson 5-36; Tyler Tettleton 4-34. ULM - Browning, K 24-47; Bailey, M 5-31; Tavarese Maye 3-14.

Passing: Ohio - Tyler Tettleton 14-22-1-331. ULM - Browning, K 21-39-3-219.

Receiving: Ohio - Tyler Futrell 5-133; Chase Cochran 3-162; Donte Foster 3-30. ULM - Brent Leonard 7-76; Tavarese Maye 4-58; Je'Ron Hamm 4-53.

#### **Score by Quarters** 1st 2nd 3rd 4th Final OHIO 0 14 3 3 20 East Carolina 14 37 3 0 20

Scori	ng Sumn	nary	/	
Q	Time		Play	Score
1	10:45	ECU	Cam Worthy 5 yd pass from Shane Carden (Warren Harvey kick) 5 plays, 55 yards, TOP 1:51	0-7
	00:27	ECU	Breon Allen 2 yd run (Warren Harvey kick) 11 plays, 76 yards, TOP 3:40	0-14
2nd	14:39 OHIC	) Daz'	Patterson 17 yd pass from Tyler Tettleton (Yazdani, Josiah kick) 4 plays, 74 yards, TOP 0:41	7 - 14
	09:54	0HI0	Donte' Foster 80 yd pass from Derrius Vick (Yazdani, Josiah kick) 1 play, 80 yards, TOP 0:11	14 - 14
	01:01	ECU	Warren Harvey 41 yd field goal 10 plays, 58 yards, TOP 3:57	14 - 17
3rd	06:42	0HI0	Josiah Yazdani 29 yd field goal 17 plays, 60 yards, TOP 5:58	17 - 17
4th	13:34	0HI0	Josiah Yazdani 28 yd field goal 7 plays, 69 yards, TOP 2:03	20 - 17
	09:45	ECU	Vntvus Cooper 31 yd run (HARVEY, Warren kick) 5 plays, 71 yards, TOP 1:23	20 - 24
	07:29	ECU	Shane Carden 14 yd pass from Cam Worthy (HARVEY, Warren kick)	
	01:55	ECU	6 plays, 47 yards, TOP 1:14 COOPER, Vntvus 22 yd run (HARVEY, Warren kick blockd)	20 - 31
			3 plays, 24 yards, TOP 1:33	20 - 37

	Ohio	ECU
FIRST DOWNS	21	30
RUSHES-YARDS (NET)	37-107	41-281
PASSING YDS (NET)	328	287
Passes Att-Comp-Int	44-24-3	46-30-0
TOTAL OFFENSE PLAYS-YARDS	81-435	87-568
Fumble Returns-Yards	1-0	1-0
Punts (Number-Avg)	2-42.0	5-36.8
Fumbles-Lost	1-0	1-0
Penalties-Yards	5-60	9-75

#### Individual Statistical Leaders

Rushing: Ohio - Beau Blankenship 21-66; Daz' Patterson 10-28; Tyler Tettleton 4-14. ECU - Vitvus Cooper 25-198; Breon Allen 6-43; Shane Carden 10-40.

Passing: Ohio - Tyler Tettleton 21-40-3-228. ECU - Shane Carden 29-45-0-273.

Receiving: Ohio - Donte Foster 6-160; Daz' Patterson 6-77; Chase Cochran 5-33. ECU - Justin Hardy 9-66; Isaiah Jones 8-48; Vntvus Cooper 3-22.



### **BOWL HISTORY**

### <u>0||||0||30|34/15|</u>F00||3/14

23

28

### Raycom Media Camellia Bowl Dec. 19, 2015 • Montgomery, Ala. Ohio

29

31

Appalachian State

After missing a field goal on its opening drive, Appalachian State struck first as quarterback Taylor Lamb ran for a 21-yard touchdown with 7:17 remaining in the opening quarter. - The Bobcats clawed onto the scoreboard as redshirt senior kicker Josiah Yazdani converted on a 36-yard field goal with

1:31 remaining.

- On Applachating States next play from scrimmage, redshirt sophomore linebacker Quentin Poling intercepted Lamb and ran the ball back 20 yards for a touchdown that gave the Bobcats a 10-7 lead with 1:23 remaining in the half. -The Bobcats tacked on another touchdown before halftime as sophomore running back A.J. Ouellette punched the ball in

from seven vards out with 20 seconds remaining in the half. - Ohio forced its third turnover of the game in the third quarter when redshirt senior linebacker Jovon Johnson took the ball

out of receiver lke Lewis' hands and ran the ball back 46 yards for a touchdown. - Appalachian State countered in the early in the fourth quarter, scoring 14 points in 42 seconds on a 17-yard pass from Lamb to tight end Barrett Burns and a 26-yard run by running back Marcus Cox.

- The Mountaineers added another touchdown on a six-yard catch by Burns to take a 28-24 lead with 11:56 remaining in

the game.

Johnson made his second scoring play of the game, tackling Cox in the endzone for a safety to cut the deficit to 28-26 with 6:06 remaining in the game. - Yazdani gave Ohio the lead with 1:47 left in the contest on a 21-yard field goal.

- Appalachian State kicker Zach Matics gave the Mountaineers the lead and the win on a 23-yard field goal as time expired.

#### Score by Quarters

	1st	2nd	3rd	4th	Final
Ohio	0	17	7	5	29
Appalachian State	7	0	0	24	31

#### Scoring Summarv

50011	ing sum	,		
Q	Time		Play	Score
1st	07:17	APP	Lamb, Taylor 21 yd run (Matics, Zach kick)	
			4 plays, 66 yards, TOP 1:31	0-7
2nd	01:31	OHIO		
			11 plays, 45 yards, TOP 5:56	3-7
	01:23	OHIO	Poling, Quentin 20 yd interception return (YAZDANI, J. kick)	
			3,400 , 100	10-7
	00:20	OHIO	Ouellette, A.J. 7 yd run (YAZDANI, J. kick)	
			2 plays, 23 yards, TOP 0:19	17-7
3rd	08:06	OHIO		
				24-7
4th	13:52	APP	Burns, Barrett 17 yd pass from Lamb, Taylor (Matics, Zach kick)	2,
			11 plays, 97 yards, TOP 4:46	24 - 14
	13:10	APP	Cox, Marcus 26 yd run (Matics, Zach kick)	
	15110	74.1	1 play, 26 yards, TOP 0:07	24 - 21
	11:56	APP	Burns, Barrett 8 yd pass from Lamb, Taylor (Matics, Zach kick)	
			4 plays, 47 yards, TOP 1:02	24 - 28
	06:06	OHIO	Johnson, Jovon safety	2.1 20
	00.00	01110	source and a second second	26 - 28
	01:47	OHIO	YAZDANI, J. 21 yd field goal	
	•	01110	8 plays, 51 yards, TOP 4:19	29 - 28
	00:00	APP	Matics, Zach 23 yd field goal	2, 20
	2 5100		9 plays, 73 yards, TOP 1:47	29 - 31
			s prays, s jaras, ioi iii.	27 51

#### **Team Statistics** 0hio FIRST DOWNS 15 RUSHES-YARDS (NET 36-107 49-303 PASSING YDS (NET 165 Passes Att-Comp-Int 29-15-2 26-13-1 TOTAL OFFENSE PLAYS-YARDS 65-272 75-427 Fumble Returns-Yards 1-45 Punt Returns-Yards 0-0 1 of 1 Fourth-Down Conversions

#### Individual Statistical Leaders

Red-Zone Scores-Chances

Sacks By: Number-Yards

RUSHING: Ohio-OUELLETTE, A.J. 14-45; Sprague, JD 10-35; White, Papi 7-25; Windham, Greg 1-2; PATTERSON, D. 4-0. Appalachian State-Cox, Marcus 24-162; Moore, Jalin 13–96, Lamb, Taylor 9-51; Upshaw, T. 2-8; TEAM 1-minus 14. PASSING: Ohio-SPRAGUE, JD 14-28-2-132; Windham, Greg 1-1-0-33. Applachian State-Lamb, Jayof 13-26-1-124. **RECEIVING: Ohio**-WHITE, Papi 4-32; SMITH, S. 3-23; PATTERSON, D. 3-19; Cope, Brendan 2-46; Sawyer, Kawmae 1-33; HEITZMAN, K. 1-10; Ouellette, A.J. 1-2. Appalachian State-McElfresh, S. 5-42; Burns, Barrett 3-32; Jones, Malachi 2-30; Beathard, Bobo 1-10; Barbour, Jaylan 1-10; Lewis, Ike 1-0. INTERCEPTIONS: Ohio-POLING, Quentin 1-20. Appalachian State-Gibbs, Latrell 1-11; Williams, Mondo 1-0. FUMBLES: Ohio-PATTERSON, D. 2-1. Appalachian State-Lewis, Ike 1-1; TEAM 1-1.

After missing a field goal on its opening drive, Appalachian State struck first as quarterback Taylor Lamb ran for a 21-yard touchdown with 7:17 remaining in the opening quarter. - The Bobcats clawed onto the scoreboard as redshirt senior kicker Josiah Yazdani converted on a 36-yard field goal with

**Dollar General Bowl** 

Dec. 23, 2016 • Montgomery, Ala.

1:31 remaining.

- On Appalachian State's next play from scrimmage, redshirt sophomore linebacker Quentin Poling intercepted Lamb and ran the ball back 20 yards for a touchdown that gave the Bobcats a 10-7 lead with 1:23 remaining in the half. The Bobcats tacked on another touchdown before halftime as sophomore running back A.J. Ouellette punched the ball in

from seven yards out with 20 seconds remaining in the half. - Ohio forced its third turnover of the game in the third quarter when redshirt senior linebacker Jovon Johnson took the ball out of receiver Ike Lewis' hands and ran the ball back 46 yards for a touchdown

- Appalachian State countered in the early in the fourth quarter, scoring 14 points in 42 seconds on a 17-yard pass from Lamb to tight end Barrett Burns and a 26-yard run by running back Marcus Cox.

- The Mountaineers added another touchdown on a six-yard catch by Burns to take a 28-24 lead with 11:56 remaining in the game. - Johnson made his second scoring play of the game, tackling Cox in the endzone for a safety to cut the deficit to 28-26 with

6:06 remaining in the game.

Yazdani gave Ohio the lead with 1:47 left in the contest on a 21-yard field goal.

- Appalachian State kicker Zach Matics gave the Mountaineers the lead and the win on a 23-yard field goal as time expired.

#### Score by Ouarters

**Ohio** 

Troy

	1st	2nd	3rd	4th	Final
Ohio	0	17	7	5	29
Appalachian State	7	0	0	24	31

#### Scoring Summary

Q	Time	Play	Score
1st	13:34	Troy - Chunn, Jordan 1 yd run. (Kay, Ryan kick is good).	
	Drive: 2 pl	ays, 48 yards in 0:19.	0-7
	08:19	Ohio - WHITE, Papi 44 yd pass from WINDHAM, Greg. (ZERVOS, Louie kick is good).	
	Drive: 7 pl	ays, 99 yards in 2:58.	7-7
	01:14	Troy - Chunn, Jordan 3 yd run. (Kay, Ryan kick is good).	
	Drive: 11 p	olays, 65 yards in 4:29.	7 - 14
2nd	13:20	Ohio - ZERVOS, Louie 33 yd field goal.	
	Drive: 10 p	olays, 58 yards in 2:54.	10 - 14
	04:52	Troy - Thompson, E. 11 yd pass from Silvers, B (Kay, Ryan kick is good).	
	Drive: 5 pl	ays, 18 yards in 2:03.	10 - 21
	00:59	Ohio - REID, Jordan 5 yd pass from WINDHAM, Greg. (ZERVOS, Louie kick is good).	
	Drive: 11 p	olays, 77 yards in 3:53.	17 - 21
3rd	05:47	Troy - Chunn, Jordan 4 yd run. (Kay, Ryan kick is good).	
	Drive: 1 pl	ays, 4 yards in 0:04.	17 - 28
	03:28	Ohio - ZERVOS, Louie 47 yd field goal.	
	Drive: 9 pl	ays, 21 yards in 2:19.	20 - 28
4th	04:01	Ohio - ZERVOS, Louie 37 yd field goal.	
	Drive: 8 pl	ays, 36 yards in 3:54.	23 - 28

#### **Team Statistics**

	Ohio	APP
FIRST DOWNS	23	17
RUSHES-YARDS (NET)	30-78	31-87
PASSING YDS (NET)	315	235
Passes Att-Comp-Int	47-23-4	41-24-2
TOTAL OFFENSE PLAYS-YARDS	77-393	72-322
Fumble Returns-Yards	0-0	1-0
Punt Returns-Yards	3-23	0-0
Fourth-Down Conversions	0% (0 of 1)	0% (0 of 0)
Red-Zone Scores-Chances	3-3	4-6

#### Individual Statistical Leaders

RUSHING: Ohio - Greg WINDHAM 10-24; Dorian	Maleek IRONS 4-5; Sebastia SMITH	
1-5; Papi WHITE 1-3; TĚAM 13.		
Troy - Chunn, Jordan 20-56; Smith, B.J. 2-32;	Anderson, Josh 3-6;	Silvers, B. 3-5; TEAM 312.

PASSING: Ohio - Greg WINDHAM 47-23-4-315. Troy - Silvers, B. 41-24-2-235.

RECEIVING: Ohio - Jordan REID 12-162; Papi WHITE 4-64; Elijah BALL 3-31; Sebastia SMITH 2-28; Maleek IRONS 1-21; Bo HARDY 1-9. Troy - Douglas, D. 6-113; Thompson, E. 8-83; Letton, Sam 3-12; McCormick, T. 2-11; Davis, Sidney 2-11; Smith, B.J. 1-4; Chunn, Jordan 1-3; Anderson, Josh 1--2.

INTERCEPTIONS: Ohio - Toran DAVIS 2-0. Troy - Weatherspoon, K 1-0; Lucas, Justin 1-6; Rookard, C. 1-3; Sanders, Trevon 1-1.

SACKS (UA-A): Ohio - Casey SAYLES 1-0. Trov - Lebbie, Sam 1-0; Barker, Antione 1-0.



APP

24

124

1-20

0-0

0 of 1

3-4

2-10

3-4

2-12

www.ohiobobcats.com

# OTTO BOBENTS FOOTBALL

### **BOWL HISTORY**

# amas

	Dec. 22, 2017 • Nassau, Bahamas	
UAB		6
Ohio		41

**BAHAMAS BOWLS** 

Behind 152 yards and four touchdowns from redshirt senior running back Dorian Brown, the Ohio football team (9-4, 5-3 MAC) captured its third bowl win in program history with a 41-6 win over the UAB Blazers (8-5, 6-3 C-USA) in the 2017 Bahamas Bowl on Friday afternoon (Dec. 22) at Nathan A. Robinson National Stadium.

The win was the Bobcats first bowl win since the 2012 Independence Bowl and the first for the Mid-American Conference since 2015. The win also registers as the largest margin of victory in MAC bowl history.

Brown captured the offensive player of the game award, and teammate, redshirt sophomore safety Javon Hagan was named the defensive player of the game. Helping in Brown's rushing attack was redshirt junior running back A.J Ouellette, who reached the 1,000 yard mark for the first time in his career. He's the first Bobcat to do so Beau Blakenship in 2012. Oulette logged 26 yards before leaving the game with an injury and finished the season with 1,006 rushing yards.

Sophomore quarterback Nathan Rourke surpassed Tyler Tettleton in total touchdowns in a single season with 39, tallying two on the day. Rourke passed for 185 yards and two touchdowns on 12 completions. He also ran for 30 yards on three carries. Rourke connected with redshirt junior wide receiver Papi White for 106 yards on four completions, the long coming on a 56-yard touchdown catch. Redshirt junior wide receiver Andrew Meyer finished with six receptions for 50 yards.

As a team, Ohio totaled 10 quarterback hits and forced a fumble. Hagan led the charge with nine total tackles and a forced fumble, along with two pass breakups. Redshirt junior linebacker Evan Croutch followed up with eight tackles and redshirt senior linebacker Chad Moore had four tackles, including two tackles for loss.

#### Score by Ouarters

1st	2nd	3rd	4th	Final	
0	3	3	0	6	
13	14	14	0	41	
		0 3	0 3 3	0 3 3 0	0 3 3 0 6

#### **Scoring Summary**

Q	Time	Play	Score
1st	08:41	Ohio - KNOCK, D. 2 yd pass from ROURKE, N. (ZERVOS, L. kick)	
	Drive: 11 p	lays, 75 yards in 6:19.	0-7
	03:40	Ohio - WHITE, P. 56 yd pass from ROURKE, N. (ZERVOS, L. kick failed)	
	Drive: 3 pla	ays, 70 yards in 1:20.	0-13
2nd	12:26	Ohio - BROWN, D. 74 yd run (ZERVOS, L. kick)	
	Drive: 1 pla	ay, 74 yards in 0:15.	0-20
	07:28	UAB - VOGEL, N. 34 yd field goal	
	Drive: 6 pla	ays, 55 yards in 1:42.	3 - 20
	01:16	Ohio - BROWN, D. 9 yd run (ZERVOS, L. kick)	
	Drive: 9 plays, 63 yards in 6:12.		3 - 27
3rd	10:46	UAB - VOGEL, N. 25 yd field goal	
	Drive: 11 plays, 83 yards in 4:14.		6-27
	07:45	OHIO - BROWN, D. 25 yd run (ZERVOS, L. kick)	
	Drive: 1 pla	ay, 25 yards in 0:09.	6-34
	04:05	Ohio - BROWN, D. 14 yd run (ZERVOS, L. kick)	
	Drive: 6 pla	ays, 67 yards in 3:08.	6-41

#### **Team Statistics**

	UAB	OHIO	
FIRST DOWNS	20	24	
RUSHES-YARDS (NET)	25-99	32-249	
PASSING YDS (NET)	254	210	
Passes Att-Comp-Int	45-24-0	22-14-0	
TOTAL OFFENSE PLAYS-YARDS	70-353	54-459	
Fumble Returns-Yards	0-0	0-0	
Punt Returns-Yards	1-5	2-57	
Fourth-Down Conversions	0% (0 of 2)	0% (0 of 1)	
Red-Zone Scores-Chances	2-3	3-3	

#### Individual Statistical Leaders

RUSHING: UAB-BROWN, S. 13-37; NOBLE III, J. 5-32; ERDELY, A.J. 5-31; LEE, D. 2-minus 1. Ohio-BROWN, D. 12-152; ROSS, J. 6-39; ROURKE, N. 3-30; OUELLETTE, A. 8-26; WHITE, P. 1-8; MAXWELL, Q. 2-minus 6.

PASSING: UAB-ERDELY, A.J. 24-45-0-254. Ohio-ROURKE, N. 12-18-0-185; MAXWELL, Q. 1-3-0-10; MEYER, A. 1-1-0-15.

RECEIVING: UAB-WILSON, A. 6-58; TURNER Jr., R. 4-67; LISA, C. 4-55; UBOSI, X. 4-20; LEE, D. 2-2; BROWN, S. 1-26; PITTMAN, H 1-21; SCOTT, L. 1-4; NOBLE III, J. 1-1. Ohio-MEYER, A. 6-50; WHITE, P. 4-106; MANGEN, T. 1-24; ROURKE, N. 1-15; OUELLETTE, A. 1-13; KNOCK, D. 1-2.

INTERCEPTIONS: UAB-None. Ohio-None.

SACKS (UA-A): UAB-None. Ohio-None.

### DXL FRISCO BOWL

Det. 19, 2010 • 1115(0, 1exas		
San Diego State	0	
Ohio	27	

The Ohio football team (9-4) became the first Mid-American Conference team to record a shutout in a bowl game, blanking San Diego State (7-6), 27-0, in the 2018 DXL Frisco Bowl this evening at Toyota Stadium.

The Bobcats earned their fourth bowl victory in program history and won back-to-back bowl championships for the second time in program history. Ohio defeated UAB, 41-6, in the 2017 Bahamas Bowl.

Ohio finished a season with at least nine victories for the second year in a row and for the sixth time in the last 14 years under head coach Frank Solich.

In his final game at Ohio, redshirt senior running back A.J. Ouellette (Covington, Ohio) ran for a game-high 164 yards on 29 carries and was named the 2018 DXL Frisco Bowl Offensive Player of the Game. Junior quarterback Nathan Rourke (Oakville, Ontario, Canada) went 10-of-22 for a game-high 206 yards and a touchdown. He also ran for 44 yards and two scores. Redshirt senior wide receiver Papi White (Seminole, Okla.) snatched a game-high 106 yards in his final game at Ohio. Redshirt senior wide receiver Andrew Meyer (Canal Winchester, Ohio) also made a final impact in his final game as a Bobcat, catching two passes for 60 yards -- including a 35-yard touchdown reception.

Senior linebacker Evan Croutch (Youngstown, Ohio) was named 2018 DXL Frisco Bowl Defensive Player of the Game, recording a game-high 11 total tackles, 2.5 tackles for loss and 1.5 sacks.

#### **Score by Quarters**

Store by Quarters						
	1st	2nd	3rd	4th	Final	
San Diego State	0	0	0	0	0	
Ohio	3	14	3	7	27	

#### **Scoring Summary**

-		•	
Q	Time	Play	Score
1st	02:20	Ohio - ZERVOS, L. 30 yd field goal	
	Drive: 12 pla	ys, 66 yards in 6:50.	0 - 3
2nd	07:57	Ohio - ROURKE, N. 9 yd. run (ZERVOS, L. kick)	
	Drive: 15 pla	ys, 72 yards in 6:55.	0 - 10
	00:07	Ohio - ROURKE, N. 11 yd. run (ZERVOS, L. kick)	
	Drive: 5 play	s, 43 yards in 0:54.	0 - 17
3rd	11:33	Ohio - ZERVOS, L. 26 yd field goal	
	Drive: 7 play	s, 66 yards in 3:27.	0 - 20
4th	12:41	Ohio - MEYER, A. 35 yd. pass from ROURKE, N. (ZERVOS, L. kick)	
	Drive: 4 play	s, 56 yards in 2:02.	0 - 27

### Team Statistics

	SDSU	OHIO	
FIRST DOWNS	18	21	
RUSHES-YARDS (NET)	36-153	40-215	
PASSING YDS (NET)	134	206	
Passes Att-Comp-Int	26-12-1	22-10-1	
TOTAL OFFENSE PLAYS-YARDS	62-287	62-421	
Fumble Returns-Yards	0-0	0-0	
Punt Returns-Yards	1-0	2-31	
Fourth-Down Conversions	66.7% (2 of 3)	100% (2 of 2)	
Red-Zone Scores-Chances	0-3	4-4	

#### Individual Statistical Leaders

RUSHING: San Diego State -WASHINGTON, J. 19-129; CHAPMAN, C. 5-14; WILLIAMS, K. 1-11; AGNEW, Ryan 7-10; BYRD, Jordan 1-3; TREVILLION, F. 3-minus 14. Ohio-OUELLETTE, A. 29-164; ROURKE, N. 9-44; WHITE, P. 1-14; TEAM 1-minus 7.

PASSING: San Diego State-AGNEW, Ryan 11-24-1-126; CHAPMAN, C. 1-2-0-8. Ohio-ROURKE, N. 10-22-1-206.

RECEIVING: San Diego State-RICHARDSON,J. 3-58; WASHINGTON,J. 3-14; SMITH,Kobe 2-25; HOUSTON,Parker 2-15; KOTHE,Elijah 1-12; BELLINGER,D. 1-10. Ohio-WHITE, P. 4-90; MEYER, A. 2-60; OUELLETTE, A. 2-33; ODOM, C. 1-14; BROWN, C. 1-9.

INTERCEPTIONS: San Diego State-BALDWIN, Parker 1-0. Ohio-FLOYD, A. 1-4.

SACKS (UA-A): San Diego State-LAKALAKA, R. 1-0. Ohio-CROUTCH, E. 1-1; ARP, B. 1-0; CONRAD, A. 0-1; MCKNIGHT, S. 1-0.



### **BOBCATS IN THE PROS**

#### Josh Abrams

Defensive Back; Green Bay Packers, 2008-09, Toronto Argonauts (CFL) , 2010

#### **Chet Adams**

Tackle; Cleveland Rams, 1939-42; Green Bay Packers, 1943; Cleveland Browns, 1946-48; Buffalo Bills, 1949; New York Yanks, 1950

Tarell Basham Linebacker; Indianapolis Colts, 2017-Present

George Belu Tight End; Ottawa Rough Riders (CFL), 1961

Jeremy Beutler

Tight End; Carolina Cobras (Arena Football League), 2000; Frankfurt Galaxy (NFL Europe), 2001; Dallas Desperados (AFL), 2002-03; Austin Wranglers (AFL), 2004-05; Kansas City Brigade (AFL), 2006

Beau Blankenship Running Back; Jacksonville Jaguars, 2014

LaVon Brazill Wide Receiver; Indianapolis Colts, 2012-2014

Chad Brinker Running Back; New York Jets, 2003; Cologne Centurions (NFL Europe), 2004

Robert Brooks Running Back; New York Titans, 1961

Blair Brown Linebacker; Jacksonville Jaguars, 2017-18

**Dion Byrum** Cornerback; Carolina Panthers, 2006-07, Orlando Predators, 2008 and 10 and Colorado Crush (AFL), 2008,

Joe Callan Defensive Back; Ottawa Roughriders (CFL), 1979

Andy Canter Offensive Line; Philadelphia Eagles, 1995

Kevin Carberry Defensive End; Cleveland Browns, 2005; Detroit Lions, 2005-06; Berlin Thunder (NFL Europe), 2006; New York Dragons (AFL), 2007, Philadelphia Soud (AFL, 2008)

Jason Carthen Linebacker; Buffalo Bills, 1993; New England Patriots, 1993

**Travis Carrie** Cornerback; Oakland Raiders, 2014-2017 Cornerback; Cleveland Browns, 2018-present

#### Landon Cohen

Defensive Tackle; Detroit Lions, 2008-09; Jacksonville Jaguars, 2010; New England Patriots, 2010-11; Arizona Cardinals, 2012; Philadelphia Eagles, 2012; Dallas Cowboys, 2013; Chicago Bears, 2013; Buffalo Bills, 2014; Seattle Seahawks 2014-15; Ottawa Redblacks (CFL), 2016-present

Chip Cox Defensive Back; Detroit Lions, 2005; Montreal Alouettes (CFL), 2006; Washington Redskins, 2007; Montreal Alouettes (CFL) 2007-present

John Fekete Running Back; Buffalo Bisons, 1946

**Donte' Foster** Wide Receiver; Minnesota Vikings, 2014-2015; San Diego Charger, 2015; Dallas Cowboys, 2015; New York Giants, 2016; Tennessee Titans, 2016

Chris Garrett Running Back; Winnipeg Blue Bombers (CFL), 2010-2013; Saskatchewan Roughriders (CFL), 2013

Stafford Gatling Defensive End; New York Jets, 2011

Steven Goulet Wide Receiver; Oakland Raiders, 2011

### Dick Grecni

Center; Minnesota Vikings, 1961; Edmonton Eskimos (CFL), 1962 Dave Green

Punter; Cincinnati Bengals, 1972-75; Tampa Bay Buccaneers, 1976-78

Mike Green Punter; Miami Dolphins, 1976; Houston Oilers, 1977

Paul Halleck End; Cleveland Rams, 1937

Ryan Hawk Quarterback; Birmingham Steeldogs (AFL2), 2006; Green Bay Blizzard (AFL2), 2007

**Eric Herman** Offensive lineman; New York Giants, 2013-15; Baltimore Ravens, 2015; Indianapolis Colts, 2016

Gary Homer Kicker; Washington Redskins (1976), Minnesota Vikings (1976), Cleveland Browns (1977)

Bob Houmard Fullback; Winnipeg Blue Bombers (CFL); Ottawa Rough Riders (CFL), 1969-73

Skip Hoovler Linebacker; New York Jets; Houston Oilers, 1965

Maleek Irons Running Back; Hamilton Tiger-Cats, 2019-present

**Dontrell Jackson** Quarterback; Green Bay Blizzard (AFL2), 2005-06

Len Janiak Running Back; Brooklyn Dodgers, 1939; Cleveland Rams, 1940-42

Dave Juenger Tight End; Chicago Bears, 1973

Russell Kepler Halfback; Cleveland Rams; Boston Shamrocks, 1933-36

John Kerns Tackle; Buffalo Bills, 1947-49; Toronto Argonauts (CFL), 1950-51

Todd Koenig Safety; Cleveland Browns, 2008

Jack LeVeck Linebacker; St. Louis Cardinals, 1973-75; Chicago Bears, 1976

Art Lewis Tackle; New York Giants, 1936; Cleveland Browns (Coach), 1938-39

Joe Lowery Offensive Lineman; Chicago Bearss, 2019-present

Scott Mayle Wide Receiver; Buffalo Bills, 2007-2008; Kansas City Chiefs, 2008

Troy Mangen Tight End; Atlanta Falcons, 2018-Present

Terrence McCrae Wide Receiver; Pittsburgh Steelers, 2011

Kalvin McRae Running Back; Kansas City Chiefs, 2008

Alan Miller Linebacker; Washington Redskins, 1962-63

Michael Mitchell Defensive Back; Oakland Raiders, 2009-12; Carolina Panthers 2013; Pittsburgh Steelers 2014-17



#BleedGreen

### OTTO BOBELTS FOOTBLUL

Matt Muncy Linebacker; Cincinnati Bengals, 2007 A.J. Ouellette Running Back; Cleveland Browns, 2019-present

Mark Parson Cornerback; Houston Texans, 2009; New Orleans Saints 2009, 2010-11

Quentin Poling Linebacker; Miami Dolphins, 2018-Present

Julian Posey Cornerback; New York Jets, 2012; Miami Dolphins 2013; Cleveland Browns, 2013; Minnesota Vikings 2014; Hamilton Tiger-Cats (CFL), 2014-2015; Winnipeg Blue Bombers (CFL), 2015-present

 Taylor Price

 Wide Receiver; New England Patriots, 2010-11; Jacksonville Jaguars 2011-2013; Seattle Seahawks, 2014

Seth Ream Defensive Line; Florida Firecats (AFL2), 2007

Darren Reese OL; NY Giants 1994; Jacksonville Jaguars 1995

Lenny Sadosky Halfback; Cleveland Rams, 1935-36

Casey Sayles Defensive Line; Pittsburgh Steelers, 2018-Present

Ryan Senser Long Snapper; New Orleans Saints, 2008; Seattle Seahawks, 2008

Robert Snyder Quarterback; Pittsburgh Americans, 1936; Cleveland Rams, 1937-38; Chicago Bears, 1938-41, 43

**Todd Snyder** Wide Receiver; Atlanta Falcons, 1969-73

William Snyder Guard; Pittsburgh Americans, 1934-35

Rudy Sylvan Tight End; Detroit Lions, 2007

Tyler Tettleton Quarterback; Hamilton Tiger-Cats (CFL), 2014

Clyde Thomas Running Back; Vancouver (CFL), 1961

Chuck Turner Tackle; Buffalo Bills, 1966; Hamilton Tiger Cats (CFL), 1967-1968, 1970; Edmonton Eskimos (CFL), 1971-1978; Winnipeg Blue Bombers (CFL), 1979

Thad Turner Defensive Back; Indianapolis Colts, 2010; New England Patriots, 2010; Arizona Cardinals, 2011

lan Wells Cornerback; Detroit Lions, 2016-17

Papi White Wide Receiver; Tennessee Titans, 2019-present

T.J. Wright Cornerback; Cincinnati Bengals, 2007; Jacksonville Sharks, 2012

Dave Zastudil Punter; Baltimore Ravens, 2002-05; Cleveland Browns, 2006-2009; Arizona Cardinals, 2011-14

# OMO BOSENTS FOOTBALL



Travis Carrie was drafted by the Oakland Raiders in the seventh round of the 2014 NFL Draft. He spent four seasons in Oakland before signing four-year deal with the Cleveland Browns prior to the 2018 campaign.

#### **Bobcat NFL Draft Picks**

Year	Name	Pos.	Round	Overall	Team
1936	Art Lewis	T	1st	9th	New York Giants
1939	Len Janiak	В	6th	45th	Brooklyn Dodgers
	Chet Adams	T	12th	103rd	Cleveland Rams
1943	John Fekete	В	14th	123rd	Brooklyn Dodgers
	Joe Riccardi	Т	26th	270th	Washington Redski
1946	John Kerns	Т	13th	137th	Philadelphia Eagles
1948	Gene Ruszkowski	Т	5th	44th	Los Angeles Rams
		_	6th	29th	Baltimore (AAFC)
1954	Lou Sawchik	E	24th	278th	Chicago Cardinals
1958	Les Carney	В	15th	178th	Baltimore Colts
1960	Rich Grecni	C	13th	152nd	Cleveland Browns Boston Patriots (AF
1961	Bob Brooks	FB	9th	122nd	Detroit Lions
			21st		New York Titans (AF
1962	Ted Stute	E	12th	165th	Cleveland Browns
			10th		New York Titans (AF
	Allen Miller	G	17th	225th	Washington Redski
			17th		New York Titans (AF
1963	Charley Nickoson	Т	6th	78th	Washington Redski
	Dick Schultz	T	13th	176th	San Francisco 49ers
			24th		Boston Patriots (AF
1965	John Frick	E	9th	113th	New York Giants
			14th		Denver Broncos (AF
	Don Hoovler	LB	6th		New York Jets (AFL)
1969	Frank Peters	T-C	9th	233rd	New York Jets
	Bob Houmard	RB	14th	342nd	Pittsburgh Steelers
1970	Todd Snyder	WR	3rd	65th	Atlanta Falcons
	Cleve Bryant	DB	11th	271st	Denver Broncos
1972	Al Benton	Т	4th	103rd	Miami Dolphins
	David Green	К	17th	418th	Cincinnati Bengals
1973	Dave Juenger	WR	14th	345th	Chicago Bears
1976	Mike Green	К	16th	450th	Miami Dolphins
2002	Dave Zastudil	Р	4th	112th	Baltimore Ravens
2008	Landon Cohen	DT	7th	216th	Detroit Lions
2009	Michael Mitchell	DB	2nd	47th	Oakland Raiders
2010	Taylor Price	WR	3rd	97th	New England Patric
2012	LaVon Brazill	WR	6th	206th	Indianapolis Colts
2013	Eric Herman	OL	7th	225th	New York Giants
2014	Travis Carrie	CB	7th	219th	Oakland Raiders
2017	Tarell Basham	DE	3rd	80th	Indianapolis Colts
	Blair Brown	LB	5th	148th	Jacksonville Jaguar
2018	Quentin Poling	LB	7th	227th	Miami Dolphins



### **BOBCATS IN THE PROS**

### **Bobcats in All-Star Games**

<b>All-American Bowl</b> Joe Dean Bob Brooks	1960 1960
All-Star Gridiron Classic Kevin Carberry Steveland Hookfin	2004 1998
American Bowl	
Todd Snyder	1969
Chicago All-Star Game Dick Grecni	1961
East-West Shrine Game	
Travis Carrie Dion Byrum	2013 2006
Mike Green	1976
John Frick	1965
Dick Grecni	1960
Dick Schulz	1962
John Kerns Art Lewis	1947 1936
	1750
Hula Bowl Chad Brinker	2002
Kalvin McRae	2003 2007
North-South All-Star Game Todd Snyder	1969
NFLPA Collegiate Bowl	
Joe Anderson	2019
Joe Lowery	2019
Ohio Shrine Bowl	
Rod Day	1976
Tom Kauffman Greg Lockett	1976 1976
Mike Green	1970
Ed Madison	1975
Wally Donnie	1975
Dave Miller	1975
Jeff Beams Ken Carstensen	1974 1074
Greg Lieb	1974 1974
Charles Williams	1974
L.C. Lyons	1974
Mike Nugent	1974
Don Caldwell Dave Juenger	1972 1972
-	
Senior Bowl Tarell Basham	2016
Ryan McGrath	2010
Dave Zastudil	2002
Todd Snyder	1969
John Frick	1964
Skip Hoovler Dick Schulz	1964 1962
Joe Dean	1902
Texas vs. The Nation	
T.J. Wright	2007
Mark Parson	2009
Eric Herman Tremayne Scott	2013 2013
inclina y inc Deote	2013

