



BD-06499-001\_v02 | November 2012

**Board Specification** 



# **DOCUMENT CHANGE HISTORY**

#### BD-06499-001\_v02

Version	Date	Authors	Description of Change
01	October 9, 2012	MC, GG, SM	Preliminary Information (Information contained within this document is subject to change)
02	November 9, 2012	GG, SM	<ul> <li>Removed "Preliminary Information" as this board specification is no longer preliminary</li> <li>Removed "NVIDIA confidential"</li> <li>Updated Table 1</li> <li>Updated "Power Specifications" section</li> </ul>

# **TABLE OF CONTENTS**

Overview	
Key Features	2
Configuration	3
Mechanical Specifications	4
PCI Express System	4
Tesla K20 Active Bracket	5
Power Connectors	6
Auxiliary 6-Pin PCI Express Power Connector	6
Extenders	7
Power Specifications	10
Power by Rail	
Energy Star Report	
Thermal Specifications	12
Cooling Solution	
Support Information	14
Certificates and Agencies	
Agencies	
Languages	

# LIST OF FIGURES

Figure 1.	Tesla K20 Active GPU Accelerator Board	. 1
Figure 2.	Tesla K20 GPU Active	. 4
Figure 3.	Tesla K20 Active Bracket	. 5
Figure 4.	Auxiliary 6-Pin PCI Express Power Connector	. 6
Figure 5.	Long Extender with Offset	. 8
Figure 6.	Flat Extender	. 8
Figure 7.	Short Extender with Offset	. 9
Figure 8.	Active Fan Sink	12

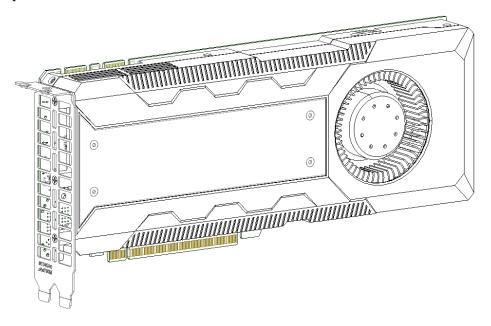
# LIST OF TABLES

Table 1.	Board Configuration	3
Table 2.	6-Pin PCI Express Power Connector Pinout	7
Table 3.	PCI Express Power Connectors	10
Table 4.	Power by Rail	10
Table 5.	Energy Star Report	11
Table 6.	Fan Environmental Specifications and Conditions	12
Table 7.	Languages Supported	15

# **OVERVIEW**

The NVIDIA® Tesla® K20 graphics processing unit (GPU) active accelerator board is a PCI Express, dual-slot full height (4.376 inches by 10.5 inches) form factor computing module comprising of a single GK110 GPU. The Tesla K20 active accelerator is designed for workstations and offers a total of 5 GB of GDDR5 on-board memory and supports PCI Express Gen2.

The Tesla K20 can be configured by the OEM or by the end user to enable or disable ECC that can fix single-bit errors and detect double-bit errors. Enabling ECC will cause some of the memory to be used for the ECC bits, so the user available memory will decrease by 10%. On the Tesla K20, the register files, cache, and DRAM are ECC protected.



Tesla K20 Active GPU Accelerator Board Figure 1.

### **KEY FEATURES**

#### **GPU**

- ▶ Number of processor cores: 2496
- ▶ Processor core clock: 706 MHz
- ▶ Package size: 45 mm × 45 mm 2397-pin flip chip ball grid array (S-FCBGA)

#### **Board**

- ▶ PCI Express Gen2 ×16 system interface
- ▶ Physical dimensions: 4.376 inches × 10.5 inches, dual-slot

### **Display Connectors**

▶ None

### **Power Connectors**

► Two 6-pin PCI Express power connectors

### Memory

- ► Memory clock: 2.6 GHz
- ► Memory bandwidth: 208 GB/sec
- ▶ Interface: 320-bit
  - Total board memory: 5 GB
  - 20 pieces of 128M × 16 GDDR5, SDRAM

### **BIOS**

▶ 2Mbit Serial ROM

# **CONFIGURATION**

The Tesla K20 GPU active accelerator board is available in the following configuration (Table 1).

**Board Configuration** Table 1.

Specifications	Tesla K20	
Generic SKU reference	699-22081-0204-xxx	
Chip	GK110	
Package size GPU	45 mm × 45 mm 2397-pin S-FCBGA	
Processor clock	706 MHz	
Memory clock	2.6 GHz	
Memory size	5 GB	
Memory I/O	320-bit GDDR5	
Memory configuration	20 pieces of 128M ×16 GDDR5 SDRAM	
Display connectors	None	
Power connectors	Two 6-pin PCI Express power connectors	
Board power	~225 W	
Thermal cooling solution	Active fan sink	
Form factor	Tesla Form Factor B (10.5 in length)	
Weight without extender	826 grams	
Available extenders	•Long Extender with Offset	
	•Short Extender with Offset	
	•Flat Extender (short)	

# MECHANICAL SPECIFICATIONS

## PCI EXPRESS SYSTEM

The Tesla K20 GPU active accelerator board (Figure 1) conforms to the PCI Express full height (4.376 inches by 10.5 inches) form factor.




Figure 2. Tesla K20 GPU Active

# TESLA K20 ACTIVE BRACKET

As shown in Figure 3, the Tesla K20 includes a vented bracket.



Figure 3. Tesla K20 Active Bracket

### POWER CONNECTORS

The Tesla K20 GPU active accelerator board supports two 6-pin PCI Express power connectors on the "east end" of the board.

### Auxiliary 6-Pin PCI Express Power Connector

The Tesla K20 GPU active accelerator board is a high powered board solution and it utilizes power from the PCI Express connector as well as the external power (a single 6pin PCI Express power connector is required for the Tesla K20). Figure 4 shows the specification, and Table 5 shows the pinouts for the 6-pin external PCI Express power connector.

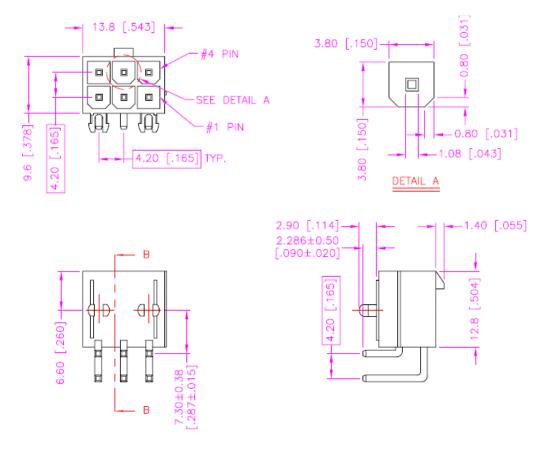


Figure 4. Auxiliary 6-Pin PCI Express Power Connector

6-Pin PCI Express Power Connector Pinout Table 2.

Pin Number	Description
1	+12 V
2	+12 V
3	+12 V
4	GND
5	Sense
6	GND

### **EXTENDERS**

The Tesla K20 GPU active accelerator board provides three extender options as shown in the following figures.

- ▶ NVPN: 320-0866-000 Long Extender with Offset (Figure 5)
  - Card + Extender = 13.338 inches
- ▶ NVPN: 320-0867-000 Flat Extender (Figure 6)
  - Card + Extender = 12.283 inches (312 mm) full length
- ▶ NVPN: 320-0868-000 Short Extender with Offset (Figure 7)
  - Card + Extender = 12.283 inches (312 mm) full length



Figure 5. Long Extender with Offset



Figure 6. Flat Extender



Figure 7. Short Extender with Offset

- ► Ensure the system can accommodate standard mounting of "Type B" form factor boards using the NVIDIA extenders.
- ▶ Using the standard NVIDIA extender ensures greatest forward compatibility with future NVIDIA product offerings.
- ▶ If the standard extender will not work, OEMs may design a custom attach method using the extender mounting holes on the heat sink baseplate. The extender mounting holes will vary among Tesla products, so designing for flexibility is recommended.

# **POWER SPECIFICATIONS**

The Tesla K20 GPU active accelerator board requires power from the PCI Express connector as well as one or two auxiliary power connectors.

**PCI Express Power Connectors** Table 3.

6-Pin PCle Power Connector #1	6-Pin PCIe Power Connector #2	Notes
6-pin cable connected	6-pin cable connected	Supported
6-pin cable connected	Not connected	Not supported. Both 6-pin power connectors must always be connected.
Not connected	6-pin cable connected	Not supported. Both 6-pin power connectors must always be connected.
Not connected	Not connected	Not supported. Both 6-pin power connectors must always be connected.

### POWER BY RAIL

Table 4 lists the average power (in watts) by rail numbers for the Tesla K20 GPU active graphics while running DGEMM.

Power by Rail Table 4.

PEX12V	PEX3V3	EXT12V	EXT12V	Total Board Power
45 W	2 W	84 W	81 W	212 W

# **ENERGY STAR REPORT**

Table 5 lists the energy star report for the Tesla K20 GPU active graphics board. The Energy Star measurements have been done using NBody simulation.

**Energy Star Report** Table 5.

Specification	Description	
Brand	Tesla K20	
GPU	GK110	
Board	P2081	
SKU	204	
Clocks	•706 MHz (core)	
	•2.6 GHz (memory)	
Frame buffer	320-bit	
Memory	GDDR5 SGRAM	
PEX	×16	
Idle power: ASPM OFF	13.9 W	
Idle power: ASPM ON	14.1 W	
Maximum power: ASPM OFF	143.55 W	
Maximum power: ASPM ON	144.2 W	

# THERMAL SPECIFICATIONS

## **COOLING SOLUTION**

NVIDIA has designed an active fan sink (Figure 8) to cool the GPU, memories and power components. For fan and environmental specifications refer to Table 6.

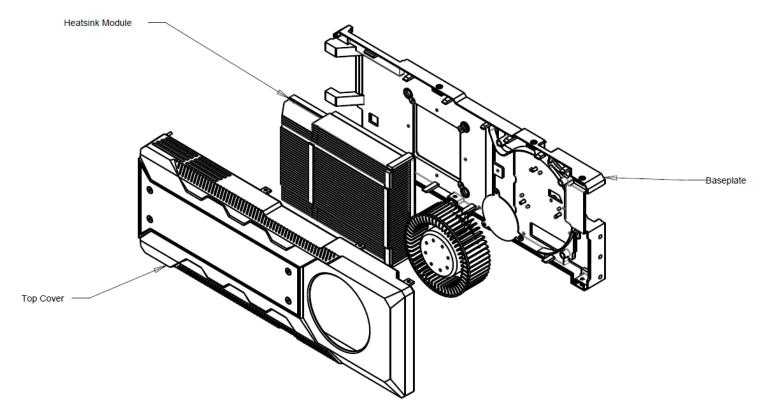


Figure 8. Active Fan Sink

Table 6. Fan Environmental Specifications and Conditions

Specifications	Conditions
Rated voltage	12 V
Operating voltage	10.8 to 12.6 V DC
Rated current	0.86 Amp (maximum 1.80 Amp)
Rated power	10.32 W (maximum 21.60 W)
Speed	5000 RPM
Life expectancy	50,000 hours continuous operation at 55 °C with 15 to 65% RH
Operating temperature	-10 °C to 70 °C
Storage temperature	-40 °C to 75 °C
Operating humidity	5% to 90% RH
Storage humidity	5% to 95% RH

# SUPPORT INFORMATION

### CERTIFICATES AND AGENCIES

## Agencies

- ▶ Australian Communications Authority and Radio Spectrum Management Group of New Zealand (C-Tick)
- ▶ Bureau of Standards, Metrology, and Inspection (BSMI)
- ► Conformité Européenne (CE)
- ► Federal Communications Commission (FCC)
- ► Industry Canada Interference-Causing Equipment Standard (ICES)
- ► Korean Communications Commission (KCC)
- ▶ Underwriters Laboratories (cUL)
- ► Voluntary Control Council for Interference (VCCI)

# **LANGUAGES**

Languages Supported Table 7.

	Windows 7 (64-Bit), Windows Server 2008 and Windows Server 2008 R2	Linux
English (US)	X	X
English (UK)	Х	
Arabic	Х	
Chinese, Simplified	Х	
Chinese, Traditional	Х	
Danish	Х	
Dutch	Х	
Finnish	Х	
French	Х	
French (Canada)	Х	
German	Х	
Italian	Х	
Japanese	Х	
Korean	Х	
Norwegian	Х	
Portuguese (Brazil)	Х	
Russian	Х	
Spanish	Х	
Spanish (Latin America)	Х	
Swedish	Х	
Thai	Х	

Note: NVIDIA's CUDA™ software is only supported in English (U.S.)

#### Notice

ALL NVIDIA DESIGN SPECIFICATIONS, REFERENCE BOARDS, FILES, DRAWINGS, DIAGNOSTICS, LISTS, AND OTHER DOCUMENTS (TOGETHER AND SEPARATELY, "MATERIALS") ARE BEING PROVIDED "AS IS." NVIDIA MAKES NO WARRANTIES, EXPRESSED, IMPLIED, STATUTORY, OR OTHERWISE WITH RESPECT TO THE MATERIALS, AND EXPRESSLY DISCLAIMS ALL IMPLIED WARRANTIES OF NONINFRINGEMENT, MERCHANTABILITY, AND FITNESS FOR A PARTICULAR PURPOSE.

Information furnished is believed to be accurate and reliable. However, NVIDIA Corporation assumes no responsibility for the consequences of use of such information or for any infringement of patents or other rights of third parties that may result from its use. No license is granted by implication of otherwise under any patent rights of NVIDIA Corporation. Specifications mentioned in this publication are subject to change without notice. This publication supersedes and replaces all other information previously supplied. NVIDIA Corporation products are not authorized as critical components in life support devices or systems without express written approval of NVIDIA Corporation.

#### **Trademarks**

NVIDIA, the NVIDIA logo, CUDA, and Tesla are trademarks and/or registered trademarks of NVIDIA Corporation in the U.S. and other countries. Other company and product names may be trademarks of the respective companies with which they are associated.

#### Copyright

© 2012 NVIDIA Corporation. All rights reserved.

