# St. Louis Blues 2009-2010 Media Guide

GLE

0

10

Z

-

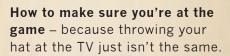


12

### How to pay homage to a hat trick.



Step one:	Wait until a player scores three goals in one game.
Step two:	Remove hat from head. Grasp brim firmly in throwing hand.
Step three:	Launch your offering with a flick of the wrist.





Go to Ticketmaster.com where they've got more ways to get you into the game, including buying and selling seats from season ticket holders and other fans.

Step two:

Step one:

Get ready. (Odds of witnessing a hat trick are 1 in 18.)

*ticketmaster*®

More ways in.™

## Buy or sell Blues tickets at stlouisblues.com/TicketExchange



Ticketmaster is the official fan resale partner of the NHL.



#### FRONT OFFICE

St. Louis Blues 2009-10 Schedule	2
St. Louis Blues / Scottrade Center Staff Directory3-	4
SCP Worldwide	
David W. Checketts	6
Michael McCarthy	
Kenneth W. Munoz	
Carl Vogel	
Steven Potter	
Dean Howes	
Thomas H. Stillman	
John Davidson	
Peter McLoughlin	
Larry Pleau	
Doug Armstrong	
Al MacInnis, Jarmo Kekalainen	
Kevin McDonald	
Andy Murray	
Rick Wamsley	
Ray Bennett, Brad Shaw	
Nay Definient, Brau Shaw	
Executives	
Blues Staff	
Blues Broadcasters	4

#### THE PLAYERS

Player Biographies
Peoples National Bank Ad85
Minor Pro Players
In The System
2009 Draft Selections
St. Louis Blues 2009-10 Roster
How The Blues Were Built118-119
Peoria Rivermen Directory
Peoria Coaching Staff
Peoria Stats (2008-09)
Peoria Schedule
Alaska Aces Directory
Alaska Aces Stats (2008-09)
Alaska Schedule
2008-09 RECAP
NHL Final Standings

League Leaders
Blues Final Scoring
Blues Home/Road Scoring
Team Game-by-Game Results
Blues Results vs. NHL
Season Highs and Lows
Individual Player Game-by-Game

#### <u>BLUES VS. NHL</u>

BLUES VS. NHL	
Blues vs. Each NHL Team	 .152-180

#### ALL TIME CAREER RECORDS

All-Time Results & Scoring By Season	.182-222
All-Time Year-by-Year Records	223
All-Time Home and Road Records	224
All-Time Overtime Records vs. NHL & By Season	225
All-Time Regular Season Overtime Wins	226
All-Time Shootout Records	227
All-Time Shootout Results	228

Rich Jankowski

Elias Sports Bureau

All-Time Special Teams
BUES HISTORY           All-Time Blues Presidents         .258           All-Time Blues Coaches         .258           All-Time Blues Coaching Register         .259           Results of Coaches First Games         .260           Blues All-Time Home and Road Openers         .260           Blues All-Time Coaching Register         .262           All-Time Blues Honors and Awards         .261           All-Time Blues In the All-Star Games         .262           All-Time Blues In the All-Star Games         .262           All-Time All-Star Statistics         .263           All-Time All-Star Games         .264           All-Time Numerical Roster         .266-265           All-Time Transactions         .264-265           All-Time In Blues History         .288           Last Time in Blues History         .286           Blues Logo and History         .287           Scottrade Center         .288
PLAYOFF HISTORY         2008 - 2009 Playoff Series Result

#### Photography: On the Cover:

Printed By:

Pinnacle Press of Kohler Print Group (Marie Hill Project Manager) Mark Buckner David Backes, Chris Mason, Andy McDonald

Executive Editor:
Statistical Consultant:
Creative Director/
Layout:

Glen Peterson - Pinnacle Press/ Kohler Print Group

# St. Louis Blues 2009-10 Schedule

OCTOBER 2009						
SUN	MON	TUE	WED	THU	FRI	SAT
				1	2 + DET 2:00	3 + DET 2:00
4	5	6	7	8 • ATL 7:00	9	10 • LA 7:00
n	12	13	14	15 • PHX 9:00	16	17 • ANA 9:00
18	19	20 · PIT 6:00	21	22	23 • MIN 7:00	24 * DAL 7:00
25	26	27	28 · CAR 6:00	29 · PHX 7:00	30	31 • FLA 7:00

DECEMBER 2009

WED

DET 6:30

CHI 7:30

CGY 8:30

9

23

30

SUN

13

20

27

yan 9:00 MON

COL 7:00

EDM 8:00

14

21

28

TUE

١E

22

CGY 7:00 THU

5J 9:30

10

17

24

31

FRI

EDM 7:00

TB 7:00

18

25

SAT

LA 3:00

12

26

MIN 7:00

SUN				1 20 THU	09 FRI	SAT
1	2	3	4	5 • CGY 7:30	6	7 • PHI 6:00
8 · ATL 4:00	9	10 VRN 7:00	n	12 · NRS 7:00	13	14 • 5J 7:00
15	16	17	18	19 • PHX 7:00	20	21 · NYI 7:00
22	23 • BOS 7:00	24	25 • DAL 7:00	26	27 • NRS 7:00	28 • DET 7:00
29	30 · CBJ 6:00					

JANUARY 2010						
SUN	MON	TUE	WED	THU	FRI	SAT
					1	2 · CHI 7:00
3	4	5	6 · 5J 9:30	7 • ANA 9:00	8	9 · LA 9:30
10	n	12 · CBJ 7:00	13	14 • MIN 7:00	15	16 • NYR 7:00
17	18 · CBJ 6:00	19	20 · MON 6:30	21 · OTT 6:00	22	23 · FINFI 7:00
24 31	25 · CGY 8:30	26	27 · VAN 9:00	28 · EDM 8:30	29	30 • CBJ 7:00

MARCH 2010						
SUN	MON	TUE	WED	THU	FRI	SAT
	1	2 • PHX 8:00	3	4 • DAL 7:30	5	6 • COL 8:00
7	8	9	10	11 · NYI 6:00	12	500 · ·
14 • MIN 5:00	15	16 • COL 7:00	17	18 · NYR 6:00	19	20 · NJ 6:00
21 · NRS 5:00	22	23	24 · DET 6:30	25 · LA 7:00	26	27
28 · EDM 5:00	29	30 • CHI 7:00	31			

BERGLUND

5:00		7:00		7:00				
a Bank								
FEBRUARY 2010								
SUN	MON	TUE	WED	THU	FRI	SAT		
	1	2	з • СНІ 7:30	4 · 5J 7:00	5	6 · CHI 7:00		
7	8 · COL 8:30	9 • DET 7:00	10	n	12 • TOR 7:00	13 • WRS 7:00		
14	15	16	17	18	19	20		
OLYMPIC BREAK								
21	22	23	24	25	26	27		
OLYMPIC BREAK								
28								





#### St. Louis Blues / Scottrade Center Staff Directory

#### SCP Worldwide

Principal Owner and Chairman/Governor,	
St. Louis Blues/Chairman, SCP Worldwide	David W. Checketts
Vice Chairman/Alternate Governor,	
St. Louis Blues/Partner, SCP Worldwide	Michael McCarthy
Alternate Governor, St. Louis Blues/Partner, SCP Worldwide	Kenneth W. Munoz
Partner, SCP Worldwide	Carl Vogel
Partner, SCP Worldwide	Steven Potter
Partner, SCP Worldwide	Dean Howes

#### **Minority Owner**

#### Executive

President of Hockey Operations/Alternate Governor John Davidson CEO of St. Louis Blues Enterprises/Alternate Governor Peter McLoughlin Senior Vice President and General Manager Larry Pleau Vice President, Player Personnel Doug Armstrong Vice President, Hockey Operations Al MacInnis Executive Vice President, GM, Scottrade Center Marty Brooks Executive Vice President, Chief Marketing Officer David Bullock Executive Vice President, Corporate and Sponsorship Sales Mark Toffolo Senior Vice President, Sales Todd Lambert Senior Vice President, Finance and Administration Phil Siddle Senior Vice President, Business Development Eric Stisser Senior Vice President, Marketing Karrie Yager Vice President, Public Relations Mike Caruso Vice President, Suite Sales Chris Diiorio Vice President, General Manager/Radio Sales Jim Goessling Vice President, Corporate and Sponsorship Sales Bryan Lucas Vice President, Entertainment and Event Marketing Mark Tamar Executive Assistant to the President and GM. St. Louis Blues Donna Lembke Executive Assistant to the CEO, St. Louis Blues Enterprises Amber Daniels Hockey Operations

Assistant General Manager/Director, Amateur Scouting Jarmo Kekalainen Assistant General Manager/Director, Professional Scouting and Peoria General Manager Kevin McDonald Head Coach Assistant Coach/Goaltending Coach Assistant Coach Assistant Coach Strength and Conditioning Coach Video Coach Director, Media Relations Rich Jankowski

#### Scouting

Professional Scout Professional Scout Professional Scout Part-Time Professional Scout Amateur Scout Amateur Scout Amateur Scout Amateur Scout Part-Time Amateur Scout

#### Training

Athletic Trainer Assistant Athletic Trainer Equipment Manager Assistant Equipment Manager Equipment Assistant Massage Therapist Strength and Conditioning Assistant

#### Medical

Tom Stillman

Orthopedic Surgeon Orthopedic Surgeon Orthopedic Surgeon Internist Internist Neurosurgeon General Surgery Plastic Surgery Dentist Ophthalmologist Oral Surgeon

#### Peoria Rivermen

Head Coach Assistant Coach Goaltending Consultant Head Athletic Trainer Equipment Manager Consultant

#### Broadcasting

Executive Director, Broadcasting and Blues Alumni Radio Station Radio Play-by-Play Radio Color Analyst/Community Relations Community Relations and KMOX Radio Television Station Television Play-by-Play Television Color Analysts

#### Marketing

Andy Murray

**Rick Wamsley** 

Rav Bennett

Nelson Avotte

Scott Masters

Rob DiMaio

Tony Feltrin

Jan Vopat

Wavne Mundev

Mike Antonovich

Thomas Carlsson

Marshall Davidson

Vladimir Havlui, Jr.

Basil McRae

J Niemiec

**Rick Meagher** 

Michel Picard

Georgi Zhuravlev

Bill Armstrong

Dan Ginnell

Ville Siren

Brad Shaw

Senior Director, Advertising/Promotions Senior Director, Digital Media Director, Event Presentation Director, Community Relations/14 Fund Manager, Event Marketing Manager, Website Site and Graphic Developer Mascot Coordinator Coordinator, Community Relations Team Photographer

#### Event Operations

Public Address Announcer Organist Music Coordinator Video Director Video Producer

#### Sponsorship

Director, Sponsorship Sales Corporate Sales Executive Director, Corporate Sponsorship Services Coordinator, Sponsorship Services Assistant, Corporate Sales Marketing/Sponsorship Assistant

Ray Barile Mike Hannegan Bert Godin loel Farnsworth Ray Halle Jeff Wright Jon Benne

Dr. Jerome Gilden Dr. Matt Matava Dr. Rick Wright Dr. Aaron Birenbaum Dr. William Birenbaum Dr. Ralph Dacev Dr. Michael Brunt Dr. Tom Francel Dr. Glenn Edwards Dr. Rex Ghormley Dr. Ken Kram

> Davis Pavne Drake Berehowsky Ed Belfour Chris Palmer Steve Castalletti Bruce Saurs

Bruce Affleck KMOX 1120 AM Chris Kerber Kellv Chase Bob Plager FS Midwest John Kellv Darren Pang, Bernie Federko

> Lisa Kampeter Beth Schwartz Chris Frome Renah Jones Lamont Buford Chris Pinkert Brenda Wilbur Spencer Agee-Sage Randy Girsch Mark Buckner

> > Tom Calhoun Jeremy Bover Carl Middleman Charles Good Peter Saguto

Deni Allen Matt Poling Julie Drochelman Jackie Miller Marlena Huenefeld Donna Ferguson



#### ST. LOUIS BLUES / SCOTTRADE CENTER STAFF DIRECTORY

#### **Ticket Sales**

Director, Client Services Manager, Ticket Sales Manager, Suite Sales Premium Sales Executive Database Manager Suite and Premium Services Representative Account Executive Inside Sales Representative

#### Group Ticket Sales

Senior Director, Group Sales Manager, Group Sales Group Sales Executive Group Sales Executive Group Sales Executive Group and Client Sales Coordinator

#### Finance

Finance Controller Manager, Accounting Manager, Accounting Manager, Accounting Manager, Payroll Manager, Payroll Staff Accountant Manager IT Accountant Accountant

#### Retail

Director, Retail Manager, Retail Store Manager Assistant Store Manager

#### SCOTTRADE CENTER

Director, Marketing/Communications, Scottrade Center Coordinator, Contract and Event Booking, Scottrade Center Cherri Kraenzle

#### HUMAN RESOURCES

Director, Human Resources Assistant, Human Resources Receptionist Receptionist

Abby Jones Yancy Jones Nick Wierciak Matt Berry lered Kozinn Rob Mansis Alvin Newsome IV Jason Penning Mark Pettis Jason Sluvter Melissa Weissman Matt Brown Paula Munder Jessica Bright Brad Fillis Dan Kramer Kyle Lewis Debbie O'Neil Angelo Picucci Matt Stucky Tim Worth John Ampleman

Jennifer Nevins Kari Takmajian Lauren Castle Jen Lohrman Matt Olinik Dana Heinzmann

Keith Hegger Craig Bryant Kristal Edwards Kristy Horner Pam Di Rie Crystal Strasburg Matt Portell Tony Kostansek Deann Cromer Mindy Wallace

> George Pavlik Barry Smith Kelly Cheatham Matt Tiernev

> > Megan Little

Val Brinker Heather Whitten Marian Dale Ernestine Ollie

#### BUILDING OPERATIONS

Director, Event Operations Director, Facility Operations Manager, Building Operations Manager, Building Operations Chief Electrician Flectrician Electrician Electrician Electrician Electrician Electrician Flectrician Lead Maintenance Maintenance Maintonanco Maintenance Maintenance Maintonanco Maintenance Maintenance Maintenance Maintenance Maintenance

#### GUEST SERVICES

Senior Director, Guest Services and Security Assistant Director, Guest Services Manager, Guest Services Coordinator, Guest Services Coordinator, Premium Services **Building Security Officer** Building Security Officer Building Security Officer

#### BOX OFFICE

Senior Director, Ticket Operations Manager, Ticket Operations Manager, Ticket Operations Assistant Manager, Ticket Operations Ticket Sales Ticket Sales

Don Newman David Sherill Dave lacono loe Maier Rick Pipkins Tim Barts Mose Bover Erik Floyd leff Heuermann Robert Needham Glenn Schafer Reza Torgolev Rick Lacev David Grimes lerome Jacobs Timothy Kelsheimer David Lewis Michael Mitchell Willie Sales James Schmuke Scott Schram Jeff Smith Danny Williams

Jason Duffy lessica Reid-Bateman Robert Schnettler Tiffany Morris Allison Click David Arledge Frank Brown William Burch Robert Daugherty Anthony First Terry Hamann Gene Hunziker Kraig Kowalski Shane Kinzel Todd Matzker James Minogue

Rob Fasoldt Kerry Emerson Eric Fronczek Greg Rapini Juanita Hall Donna Hahn Jeff Jovanovic Justin Malmberg Todd Morris Debbie Nyberg Peggy O'Connor Dominique Robertson



Based in New York City, SCP Worldwide is a growing sports, entertainment and media enterprise operated by some of the industry's most successful executives. The firm is built on a model of selecting undervalued franchises, venues and real estate opportunities and building them into robust business ventures. SCP Worldwide owns a diverse array of properties that include the National Hockey League's St. Louis Blues, Scottrade Center, the famed Kiel Opera House in St. Louis as well as the Blues' AHL affiliate Peoria Rivermen. The company also owns and operates Major League Soccer's Real Salt Lake and its home - Rio Tinto Stadium - a multi-purpose, open-air facility in Sandy, Utah as well as KALL700 Sports Radio in Salt Lake City.

Additionally, the company holds a significant interest in Running Subway, the New York-based live entertainment company which recently opened the Discovery Times Square Exposition space and manages the Rock and Roll Hall of Fame Annex in Soho, NY. SCP also owns the much heralded Tupelo-Honey Productions, a multidisciplined, full-service television and broadband production company. SCP also maintains a relationship with world-renowned soccer franchise, Real Madrid, the 30-time La Liga champion. Further expanding their reach within the soccer community, SCP also owns the media rights to the South American World Cup Qualifiers, a competition that is one of the pre-cursors to the 2010 World Cup. Additionally, they own an interest in fantasy sports website www.rotohog.com.

SCP Worldwide (<u>www.scpworldwide.net</u>) consists of proven sports, media, entertainment and finance executives including David W. Checketts, its chairman and founding member and his partners, Michael McCarthy, Kenneth Munoz, Steve Potter, Dean Howes and Carl Vogel.





जि*ति हि*र्

### David W. Checketts Principal Owner and Chairman, St. Louis Blues Chairman, SCP Worldwide

David W. Checketts founded SCP Worldwide (SCP) in September 2001. One of the most heralded sports, media and entertainment executives he currently serves as Chairman of this fast growing company.

Under his direction and leadership, SCP has acquired an impressive stable of assets. In June 2006 the company acquired the St. Louis Blues of the National Hockey League, Scottrade Center and Kiel Opera House as well as purchasing the Blues' AHL affiliate Peoria Rivermen in July 2008. In 2004, SCP acquired the twelfth Major League Soccer (MLS) franchise launching Real Salt Lake and in October of 2008 opened, to critical acclaim, Rio Tinto Stadium – a 20,000 seat multi-purpose open air facility in Sandy, Utah. SCP owns Salt Lake City sports-talk radio station KALL700 Sports, has a controlling interest in Running Subway, an entertainment production company, and owns Tupelo-Honey a heralded media production company.

The 53-year-old Mr. Checketts created his sports media company after a successful ten-year career at Madison Square Garden (MSG). As President and Chief Executive Officer for seven years, Mr. Checketts oversaw all operations of one of the most powerful sports and entertainment companies globally, including the "World's Most Famous Arena" and its three sports franchises, the New York Knickerbockers of the NBA, the New York Rangers of the NHL, and the New York Liberty of the WNBA – along with the award winning MSG Network and FOX Sports Network. In 1997, while at his post, Mr. Checketts took on the ambitious acquisition and comprehensive restoration of New York's historic Radio City Music Hall. Although MSG, under his leadership, was awarded with many accomplishments such as being named Arena of the Year for six straight years, the achievement he takes most pride in is the establishment of the MSG "Cheering for Children" foundation which created after school programs for thousands of New York City school children.

Mr. Checketts began his career at Madison Square Garden as President of the New York Knicks in March 1991. In the four seasons he served as President, the team finished twice in first place, made it to the Eastern Conference Finals twice and captured the Eastern Conference Champion Title in 1994. During this time, the team set records in attendance, ratings and revenues including setting the all-time sellout streak of 460 games at The Garden. Forbes named the Knicks the most valuable franchise in the NBA.

In his role as Governor of the Knicks (NBA), Rangers (NHL) and Liberty (WNBA), Mr. Checketts was instrumental in all three leagues development and mission. For the NBA, he was part of both the Planning Committee and the Labor Relations Committee which including being a lead negotiator in the Collective Bargaining Agreement (CBA) in 1999. For the WNBA, he was one of the founding partners and served on the League's Operating Committee.

Prior to joining the Knicks, Mr. Checketts spent one year as General Manager of NBA International, working with NBA Commissioner David Stern on building a presence for the league in broadcasting and licensing around the world.

In 1983, Mr. Checketts was named President and General Manager of the Utah Jazz. At 28 years old, he became the youngest chief executive in the history of the NBA. During his six year tenure, the team captured two Midwest Division titles and enjoyed a multi-million dollar economic turnaround.

Mr. Checketts did his undergraduate studies at the University of Utah and earned his MBA from Brigham Young University (BYU) in 1981, where he graduated with top honors. Upon completion of his studies, he joined the Boston based consulting firm, Bain & Company.

Mr. Checketts serves on the Board of Directors of JetBlue Airways, International Management Group (IMG) and Republic Mortgage. He plays an active role with each company, serving as the Chairman, Compensation Committee for JetBlue.

He resides in Connecticut with his wife Deb. They have six children and four grandchildren.

### SCP Worldwide



#### Michael McCarthy Vice Chairman/Alternate Governor, St. Louis Blues Partner, SCP Worldwide

Mike McCarthy, who joined SCP Worldwide (SCP) in July 2005 as partner, serves as the Vice-Chairman and Alternate Governor of the St. Louis Blues, where he oversees day-to-day operations for the National Hockey League franchise and Scottrade Center. Additionally, Mr. McCarthy played an instrumental role in SCP Worldwide's purchase of the Peoria Rivermen and is the Chairman of SCP's highly acclaimed sports, entertainment and media production company, Tupelo Honey Productions.

Prior to joining SCP Worldwide, Mr. McCarthy most recently served as President of Madison Square Garden Networks Group, a position he held during his 23-year career with the organization. During his tenure, Mr. McCarthy oversaw the sports and news production and programming that

led to an extraordinary 75 Emmy Awards and 250 Emmy Award Nominations.

In addition to the many Emmy Awards, Mr. McCarthy's creativity and programming provess were recognized as he and his staff garnered many other accolades throughout the industry, including the national Cable ACE Award, International Festival Award, two-time Pro Max Marketing Awards, Bandies Award and The Mark Award.

Mr. McCarthy started at Madison Square Garden Networks as an intern in college, and worked his way upward as a Production Assistant, Producer, Senior Producer, Executive Producer to the Vice President of Programming and Production, where he was able to shape MSG Network into the premier sports regional network in the country. He steadily moved up to Senior Vice President of Programming and Production and was given the responsibility of overseeing Fox Sports New York, where he transformed the regional network into another award-winning regional sports leader.

Mr. McCarthy became Executive Vice President, and later President, where he served on the Madison Square Garden Executive Board. He also served on the CTANY Board. One of Mr. McCarthy's legacies at MSG Networks was as an active member of the Cheering for Children Board, where he was very instrumental in the charity that aided afterschool programs for children in the metropolitan New York area.

As the leader of Madison Square Garden Networks Group, Mr. McCarthy had the responsibility of overseeing the entire operation of MSG Network, Fox Sports Net New York, MSG Radio, MSG ITV and MSGNetwork.com. He managed budgets of \$386 million in revenue and \$235 million in expenses, while overseeing over 200 staff and another 300 freelance employees.


Mr. McCarthy was responsible for the day-to-day operations of Production, Programming, Ad Sales, Marketing, New Media, Technical Operations and Public Relations. He oversaw and directly negotiated talent contracts, along with IBEW, IATSE, DGA and AFTRA union contracts.

Besides being recognized for excellence in sports production, Mr. McCarthy was also an innovative leader of the most technically advanced regional networks, including the introduction of High Definition Television (HDTV) in 1998 when his network aired the first regularly scheduled sports events covered in HD.

Mr. McCarthy also managed and created highly popular, Emmy award winning New Media initiatives of sports content for the Cablevision digital set top box (DSTB).

Mr. McCarthy resides in Fairfield, Connecticut with his wife Allison and their two children, Jeremy and Maggie.

#### stlouisblues.com



TRITIES

#### Kenneth Munoz Alternate Governor, St. Louis Blues Partner, SCP Worldwide

Kenneth Munoz joined SCP Worldwide, as a partner, effective July 15, 2005. Since SCP's start-up in 2002, Mr. Munoz has acted as its counsel, negotiating and concluding a number of acquisitions and related sports, media and entertainment transactions that helped create the company SCP is today. Mr. Munoz was the critical player for SCP in its acquisition of the St. Louis Blues in 2006, as well as the complicated equity/debt structure utilized to complete this transaction. He is a co-investor with SCP in Running Subway, LLC, and serves as its Chairman.

Mr. Munoz most recently served as senior counsel in the New York office of the law firm of Sidley Austin Brown & Wood from 2002 to 2005. His practice focused on general corporate matters in the

industries of sports, media and entertainment. His client base included arena owners, sports team entrepreneurs and major sports leagues. Mr. Munoz represented team owners in each of the National Basketball Association and the National Hockey League.

He also represented major arenas in the two largest U.S. markets, the Forum in Los Angeles, and Madison Square Garden in New York, in respect of numerous transactional matters — ranging from capital structuring transactions, to concessions/arena manager agreements to sponsorship partner agreements to general corporate advice.

Before joining Sidley in May 2002, Mr. Munoz was Executive Vice President, Business Affairs and General Counsel for Madison Square Garden, L.P. for sixteen years. In this position, Mr. Munoz supervised a department of eight attorneys responsible for all relevant legal and business affairs matters facing MSG including entertainment and television business negotiations, player contracts, labor relations and litigation. He was also in charge of all new business development activities for MSG, including mergers and acquisitions. Prior to being named General Counsel in 1986, Mr. Munoz held several legal and business affairs positions with the company.

During Mr. Munoz's twenty four year career at MSG, Mr. Munoz helped put together many of the brandbuilding transactions and corporate moves that created the \$1 billion company it is today, including the company's 1997 acquisition of Radio City Productions. In 1988, Mr. Munoz led negotiations that resulted in MSG's unprecedented contract to telecast New York Yankees games through 2000, a deal valued at the time at more than \$500 million. In more recent years, he helped establish the New York Liberty, the company's WNBA team and expanded MSG entertainment programming businesses. His appointment to the National Hockey League Board of Governors on behalf of the Blues was preceded by 16 years of the same service on the Boards of the NHL and the NBA during his MSG tenure. He also serves as a Governor on behalf of SCP's Major League Soccer franchise, Real Salt Lake and is also a member of the League's Labor Relations committee.

Prior to his in-house positions at MSG, Mr. Munoz was an associate in the New York offices of the law firm, Fulbright and Jaworski.

Mr. Munoz graduated from New York University School of Law (J.D., 1975) and obtained his B.A. from the State University of New York – New Paltz in 1972. He is a member of the New York State Bar Association and its Entertainment, Arts and Sports Law Section, and is active in alumni affairs of NYU Law School, participating in its annual Speaker's Roundtable. Mr. Munoz resides in Douglas Manor, New York with his wife, Maryann. They have three children and one grandchild.

### SCP Worldwide



### Carl Vogel Partner, SCP Worldwide

Carl Vogel, one of the most experienced executives in the media and telecom business with over 25 years of increasing responsibility across the cable television, satellite, telecom and content sectors, joined SCP Worldwide as Partner in May, 2009. Mr. Vogel's experience ranges from structuring complex financial transactions, mergers and acquisitions, attracting necessary investment capital in both public and private markets to content creation, program network negotiations and cable and satellite network operations. Mr. Vogel has close personal relationships with the top leaders in the media and telecom sectors in North America and has a long track record of success. Mr. Vogel, who will be based out of Denver, Colorado, has a reputation for integrity, candor and independence

with the investment community and is well known and respected on Wall Street and Capitol Hill.

Mr. Vogel is currently a member of the Board of Directors of Dish Network Corporation (DISH; NASDAQ) and an advisor to its Chairman, Chief Executive Officer and Founder. Dish Network is a leader in the multi-channel video business serving in excess of 13 million customers throughout the United States.

While serving as Vice Chairman of Dish Network and EchoStar Communications Corporation (from June 2005 to March 2009), Mr. Vogel was responsible for all strategic matters, investments, media and advertising sales, corporate development, treasury, programming negotiation and affiliations as well as being a member of the respective company's executive committees. Mr. Vogel also held the title of President from February 2006 to February 2008.

Additionally, as part of his first turn with EchoStar Communications (March 1994 – March 1997), Mr. Vogel helped to found Dish Network, which was created in 1994 to develop EchoStar's direct broadcast satellite business.

Mr. Vogel also represented the company's interests in various strategic investments as a member of the board of directors of College Sports Television, Oxygen Media, G4, SiTV and The Tennis Channel.

Prior to returning to EchoStar, Mr. Vogel served as President, Chief Executive Officer and Director of Charter Communications (CHTR; NASDAQ) from October, 2001 until January 2005 where he helped refinance over \$12 billion in debt securities, reorganized operations for greater efficiency, introduced Voice over Internet Protocol services and high definition television and was named 2004 CEO of the Year by CableFax Magazine.

Mr. Vogel has also held significant positions at Liberty Media Corporation and Shaw Communications.

Mr. Vogel graduated from St. Norbert College in DePere, Wisconsin with a Bachelor of Science degree with an emphasis in finance and accounting. Mr. Vogel was recognized as the Distinguished Alumni in Business in July 2002. Mr. Vogel played baseball for St. Norbert College from 1975 to 1979 earning all conference honors from the Wisconsin Independent Conference of Athletics (WICA) in 1977 and 1978. Mr. Vogel and his wife Carol live in Cherry Hills Village, Colorado and are the proud parents of five wonderful children ranging in age from 25 to 18.



TRIDIESS

### Steven Potter Partner, SCP Worldwide

Steven Potter joined SCP Worldwide, as a partner, in February, 2008. Mr. Potter is responsible for the identification and deployment of existing and new capital while overseeing all relationships with SCP's equity and debt partners. Additionally, Mr. Potter oversees the day-to-day operations of Real Salt Lake, the company's Major League Soccer franchise.

Mr. Potter joins SCP after a very successful career as a senior investment banker with experience in executing over 30 mergers and acquisitions and over \$30 billion in debt and equity financings for both private and public companies. In addition, Mr. Potter advised some of the largest consumer and

industrial companies in executing corporate restructurings, dividend and share repurchase strategies.

Most recently, Mr. Potter served as Managing Director and Co-head of Consumer Group at Banc of America Securities. During his five-year tenure he built the Food and Beverage Group into one of the leading groups on Wall Street. Important transactions include the recapitalization of Eurofresh, debt and equity issuances for Boulder Specialty's (SPAC) acquisition of Smart Balance, and over \$1.2bn of high yield financings for Constellation Brands.

Prior to Banc of America Securities, Mr. Potter held the position of Managing Director and head of Food and Beverage Group at Deutsche Banc Alex. Brown where he rebuilt the Food and Beverage group spearheading growth in revenues by 400 percent. Noted transactions during his tenure included \$8.7 billion Kraft IPO, the \$2.6 billion privatization of Dole Foods, and the sale of Vlasic Foods.

Before joining Deutsche Banc, Mr. Potter was a Principal in the Global Consumer Group at Morgan Stanley and Vice President in Mergers and Acquisitions at J.P. Morgan & Co. where he began his investment banking career. While at J.P. Morgan, he advised Anheuser-Busch on the divestiture of The St. Louis Cardinals Baseball Club and associated assets.

Prior to receiving his MBA, Mr. Potter held positions at Trammell Crow Ventures and Ford Motor Company. Mr. Potter completed his undergraduate studies at Brigham Young University and received his MBA from UCLA Anderson School of Management.

Mr. Potter currently resides in Darien, Connecticut with his wife and their two children.

### SCP Worldwide



#### Dean Howes Partner, SCP Worldwide

Dean Howes, a partner in SCP Worldwide, oversees the dayto-day operations of KALLSports 700, SCP's sports talk radio station in Salt Lake City, UT which is an affiliate of ESPN Radio. Mr. Howes, who helped start SCP with Dave Checketts, was integral in bringing Major League Soccer to Salt Lake City making it the 12<sup>th</sup> franchise in the emerging league.

Mr. Howes began his career with Bristol-Myers Squibb spending 19 years in key executive positions in New York, Chicago, and Los Angeles. His assignments included: Vice-

President of Integrated Customer Service responsible for building and managing a crossdivisional team focusing on sales and marketing for BMS. As Senior Director of Business Development, he was responsible for 160 million dollars in annual sales in addition to managing a staff of National Account Managers and Business Development Managers.

In 1997, he became CEO, President, and Founding Executive of Professional Teams Physicians, a company that aggregated physicians representing professional teams in the NBA, MLB, NFL, MLS and NHL. The company grew to represent over 1,100 sports medicine physicians responsible for creating and supporting sports care products as well as providing technology tools for hospitals and physicians across the country.

During his twenty-seven years of marketing, sales, and business development experience, Dean has earned numerous professional awards for his outstanding achievement and business accomplishments. Dean has served in many voluntary leadership positions. In his spare time, he enjoys family, friends, and a wide variety of sports interests.





### Thomas H. Stillman Minority Owner, St. Louis Blues

Tom Stillman was announced as a minority owner of the St. Louis Blues on March 29, 2007. This was the first foray into professional sports for Mr. Stillman, a former lawyer who is now chairman and CEO of Summit Distributing, a St. Louis-based beer distribution business.

Mr. Stillman was born and raised in Minneapolis, Minnesota. He attended Middlebury College in Middlebury, Vermont, where he played hockey and soccer, graduating in 1974. He later went on to law school, graduating from the University of Minnesota School of Law in 1978.


Following graduation, Mr. Stillman went to work for the New York law firm Dewey, Ballantine, Bushby, Palmer & Wood (now Dewey & LeBoeuf). In 1985, he joined the firm's Washington, D.C., office. In 1988, he moved to the U.S. Department of Commerce, where he was Chief Counsel for Export Administration, responsible for legal aspects of national security-based controls on sensitive exports. In the same year, Mr. Stillman married Mary T. Danforth in Washington, D.C.

In 1993, Mr. Stillman and his family moved to St. Louis. In January 1994, he left the legal profession and entered the beer distribution business with the acquisition of St. Louis Beer Sales. He now serves as the chairman and CEO of the company, renamed Summit Distributing in 2001.

Mr. Stillman serves on the boards of the St. Louis Blues 14 Fund, the St. Louis Sports Commission, and the Nature Conservancy in Missouri.

Tom and his wife Mary reside in St. Louis with their three children, John, Isabelle, and Anna.

### Management



officially inducted on Nov. 9, 2009.

#### John Davidson President of Hockey Operations

John Davidson became the seventh president in franchise history on June 30, 2006. Since his arrival, the organization has signed players such as Paul Kariya and Keith Tkachuk while continuing to develop a solid young team. Davidson has also made deals which has brought Brad Boyes, Chris Mason and Andy McDonald to St. Louis.

Davidson, a former goaltender for the Blues and the team's first-round draft choice in 1973, boasts an impressive hockey career on and off the ice, including many years as an analyst for the Madison Square Garden (MSG) Network and various national hockey broadcast partners in the United States and Canada. On June 2, 2009, The Hockey Hall of Fame announced that Davidson will receive the Foster Hewitt Memorial Award for outstanding contributions as a hockey broadcaster and he will be

In recent years, his extraordinary abilities as a hockey analyst for MSG were rewarded with four prominent and important honors. The NHL and U.S. Hockey honored Davidson in March of 2004 when he was presented with the Lester Patrick Award for his contribution to American hockey. In May of 2001, he received his second career New York Emmy award for "Outstanding On-Camera Achievement." He first won the award in April of 1995. In December of 1994, he was an integral part of MSG's Rangers broadcast team that was named winner of the CableACE award for "Outstanding Live Event Coverage." In June of 1999, Davidson emceed the on-ice festivities prior to Wayne Gretzky's final NHL game.

From 1990-93, Davidson served as NBC's analyst for the NHL All-Star Game. He has worked as the lead analyst for Olympic hockey coverage in the 1992 games in Albertville, France, the 1994 games in Lillehammer, Norway, the 1998 games in Nagano, Japan, the 2002 Winter Olympics in Salt Lake City and the 2006 Winter Olympics in Torino, Italy.

Davidson contributed to ABC's coverage of the NHL in 1994 as their top commentator and from 1995-1999 served on the number-one broadcast team with FSN's Mike Emrick for FOX's coverage of the regular season, All-Star Games, Stanley Cup playoffs and finals. He also worked as an analyst for OLN and NBC during the 2005-06 season.

In addition, Davidson, who was born in Ottawa, Ontario and raised in Calgary, Alberta worked for TBS at the 1990 Goodwill Games, several All-Star Games and Stanley Cup Finals for OLN, NBC, ESPN and SportsChannel, the 1991 Canada Cup for "Hockey Night in Canada", and the 1996 World Cup of Hockey for FX. He served as ESPN's studio analyst for the 1993 Stanley Cup playoffs. Davidson also served as a panelist on "After 40 Minutes," which airs after the second period of "Hockey Night in Canada" telecasts on CBC.

Davidson enjoyed a successful career with the Calgary Centennials in junior hockey and was picked as a firstround draft choice in the 1973 draft by St. Louis. That same year, he became the first goaltender to go directly from junior hockey to the NHL. After two years with the Blues, Davidson was dealt to the Rangers in June of 1975 and led a remarkable run to the Stanley Cup Finals with the club in 1979.

Due to various injuries, Davidson retired in 1983. He went directly to MSG Network for one season, before joining "Hockey Night in Canada," where he served for two seasons. Davidson rejoined MSG Network for the 1986-87 season and worked alongside play-by-play man Sam Rosen until the 2005-06 season.

John and his wife Diana, are the parents of two daughters: Lindsay and Ashley.



### Peter McLoughlin CEO of St. Louis Blues Enterprises

Peter McLoughlin was named chief executive officer of St. Louis Blues Enterprises, a newly formed division of the St. Louis Blues and Scottrade Center operation, on July 6, 2006.

Under McLoughlin's direction, St. Louis Blues Enterprises encompasses all business operations of the Blues and Scottrade Center, including sales, marketing and finance. From negotiating a long-term arena naming rights deal with St. Louis based investing firm Scottrade in time for the 2006-2007 season to spearheading a creative marketing campaign that helped generate 31 sellouts in 2008-2009, McLoughlin has been integral in restoring the Blues' brand in St. Louis and throughout the NHL community. Other major accomplishments during McLoughlin's



tenure include dramatic increases in season ticket and sponsorship sales, the return of team broadcasts to KMOX Radio, a new long-term and comprehensive broadcast agreement with Fox Sports Midwest, fund-raising on behalf of the United Way and The Fourteen Fund, increases in television ratings (ranked 7<sup>th</sup> last season among all U.S. teams), a 2009-2010 marketing campaign featuring iconic St. Louis personalities, and innovative team promotions and game night presentation elements that have made Scottrade Center a destination beyond the game itself. McLoughlin also helped SCP Worldwide with the acquisition and current operation of the Peoria Rivermen, the Blues' affiliate in the American Hockey League.

For 21 years prior to joining the Blues, McLoughlin served in a variety of executive roles at Anheuser-Busch, which is widely considered one of the world's premier companies in the areas of consumer marketing and sports sponsorship. McLoughlin was Vice President of Corporate Media and served as an officer of the company while at Anheuser-Busch, where he negotiated sponsorship and strategic alliances on behalf of Budweiser, Bud Light and other global A-B brands that included 15 Super Bowls, five Summer Olympics, four Winter Olympics, World Cup soccer and a host of professional team and league partnerships here in the U.S. and abroad. McLoughlin was integral in the development and execution of national and local media plans on behalf of Anheuser-Busch, leading negotiations for national broadcast media placement, local media buying, sports team sponsorships and stadium signage, Internet media strategies, international media strategies and media research.

Prior to joining Anheuser-Busch, McLoughlin spent more than six years at NBC Sports. From July 1979 to March 1984, he served as a senior unit manager at NBC Sports, where he managed production budgets and supervised on-site production of network programming such as Major League Baseball, the NFL, NCAA basketball, the World Series and the French Open tennis tournament. From March 1984 to October 1985, McLoughlin worked in NBC Sports Sales.

McLoughlin serves on the board of directors for the St. Louis Regional Chamber and Growth Association (RCGA), Regional Business Council (RBC), United Way of St. Louis, and St. Louis Sports Commission. He is a 1979 graduate of Harvard University.

Peter and his wife Kelly have five children and reside in St. Louis.

#### Larry Pleau Senior Vice President & General Manager, St. Louis Blues

Larry Pleau was named general manager on June 9, 1997, becoming the 10th general manager in team history.

During Pleau's 12-year tenure as general manager, he has successfully re-established the organization's talent basis, while steering the team towards challenging for the Stanley Cup. The Blues have posted a 428-364-110 record since his arrival, while capturing the Presidents' Trophy during the 1999-2000 campaign. The team also posted a 260-153-63-16 record from 1997-1998 to 2002-2003, marking the best six-year span in franchise history. Pleau served as the assistant general manager of silver medal-winning Team USA at the 2002 Winter Olympics in Salt Lake City and was named general manager for Team USA for the 2003 and 2004 (bronze medal) IIHF World Championships



and at the 2004 World Cup of Hockey. He was named The Sporting News "Executive of the Year" following the Blues success in 1999-2000, when the team posted a 51-20-11 record and in 2000 was inducted into the United States Hockey Hall of Fame.

After Pleau arrived in St. Louis, the team has acquired players through trades such as Keith Tkachuk, Brad Boyes, Doug Weight, Scott Mellanby, Dallas Drake, Andy McDonald and Chris Mason. In addition, the club has made key free agent signings such as Paul Kariya and Bill Guerin. Pleau also has been involved in each of the Blues' drafts and under his watch the team has drafted Barret Jackman, Jay McClement, Erik Johnson, Roman Polak, David Perron, David Backes, T.J. Oshie, Patrik Berglund and Alex Pietrangelo.

Pleau began conducting summer player mini-camps for the organization's top prospects during his time as general manager. His fan/media-friendly approach has gained him respect around the league as one of the most aggressive-thinking general managers in hockey today.

Pleau spent eight seasons with the New York Rangers organization, as assistant general manager and vice president of player personnel. He joined the Rangers in 1989 as assistant general manager of player development. During Pleau's tenure in New York, he worked along side general manager Neil Smith to help steer the Rangers to the 1994 Stanley Cup. While with the Rangers, Pleau was responsible for drafting such players as Doug Weight, Tony Amonte, Sergei Zubov, Alexei Kovalev, Todd Marchant and Mattias Norstrom.

Prior to joining the Rangers, Pleau spent 17 seasons with the Hartford Whalers organization in various capacities; as a player, assistant coach, head coach, general manager, minor league general manager and head coach. As Whalers general manager he was instrumental in drafting Ray Ferraro, Ron Francis, Kevin Dineen and Ulf Samuelsson.

Pleau played three seasons with the Montreal Canadiens (1969-1972), winning the Stanley Cup in 1971 and an Avco World Cup in 1972. He was the first player signed by the Hartford Whalers of the World Hockey Association. Pleau played center/left wing for the Whalers from 1972 until his retirement in 1979 and appeared in 468 regular season games for Hartford, amassing 157 goals and 215 assists for 372 points. He also competed nationally for the 1968 United States Olympic Team, the 1969 U.S. National Team and for Team USA in the 1976 Canada Cup Tournament.

Pleau and his wife, Wendy, have two children: son, Steve, and daughter, Shannon; and three grandchildren, granddaughter, Lily and grandsons, Ryan and Jake.



### **Doug Armstrong** Vice President of Player Personnel

Doug Armstrong was named Vice President of Player Personnel for the Blues on May 29, 2008.

Armstrong spent 17 years with the Dallas Stars organization and the last six seasons as the club's general manager. From January 25, 2002, to the start of the 2007-08 season, Armstrong led the Stars to the third most regular season point total (427), collected the third-most wins (190) and the second most home victories (110) and points (240) in the entire NHL. Dallas won two Pacific Division Championships (2002-03, 2005-06) and qualified for the playoffs four times over the span.



Armstrong was a part of the Stars' organization since the club moved to Dallas in 1993 and helped lead the franchise to two Presidents' Trophies, two Western Conference titles and the 1999 Stanley Cup championship.

Armstrong acquired players along with several draft selections while maintaining a top level team during his tenure in Dallas. He acquired the fourth most draft selections in the first three rounds over six seasons for the Stars.

Prior to being named the team's seventh General Manager, Armstrong served nine years as the Assistant General Manager under Bob Gainey. As Gainey's assistant, Armstrong worked on contract negotiations and season scheduling, and handled the day-to-day operations of the hockey department.

On the international level, Armstrong is the Associate Director of Player Personnel for Team Canada at the 2010 Winter Games in Vancouver. He most recently served as the General Manager for Team Canada and won the silver medal at the 2009 IIHF World Championship in Switzerland. He was the Assistant General Manager for Team Canada at the 2002 World Championship and 2008 World Championship (silver medal). Armstrong served as a special advisor to Steve Yzerman for Canada that won gold at the 2007 World Championship in Moscow. Armstrong participated in Canada's run to winning the gold medal with Andy Murray as head coach. Canada went 9-0 during the tournament for the first time since 1937 when the World Championships were held in London, England.

A native of Sarnia, Ontario, Armstrong is the son of NHL Hall of Fame linesman Neil Armstrong who was inducted into the Hall of Fame in 1991.

Armstrong and his wife Kelly, son Blake, and daughter Kayla, live in Creve Coeur, Missouri.

### Management



#### Al MacInnis Vice President of Hockey Operations

Al MacInnis was named Vice President of Hockey Operations for the Blues on November 6, 2006. He crafted a remarkable 23-year career in the National Hockey League between the St. Louis Blues and Calgary Flames that has rightfully earned him a spot among the greatest defensemen in the history of the game. On June 28, 2007, MacInnis was selected to the Hockey Hall of Fame and was officially inducted on November 12, 2007. A native of Port Hood, Nova Scotia, he spent 10 seasons donning The Note, amassing 452 points (127 goals, 325 assists) in 613 games

played. He finished his career with St. Louis ranking fourth on the Blues' all-time assists list (325), sixth on the points list (452), seventh on the games-played list (613) and third on the shots-on-goal list (2,266). St. Louis made the playoffs each season he played with the team, reaching the Western Conference Finals in 2000-01. He led the Blues to the first ever Presidents' trophy in franchise history in 1999-2000, posting the NHL's best regular-season record. MacInnis' number 2 sweater was retired by the Blues on April 9, 2006.

MacInnis won the 1999 James Norris Memorial Trophy as the NHL's best defenseman and the 1989 Conn Smythe Trophy while leading the Calgary Flames to the Stanley Cup Championship. A two-time Olympian for Team Canada, he captured the gold medal at the 2002 Olympic Winter Games in Salt Lake City. MacInnis was a 13time NHL All-Star, and was named to the NHL First All-Star Team four times. He was also a seven-time winner of the hardest-shot competition at the NHL All-Star Game. MacInnis currently ranks third among all-time NHL defensemen in points (1,274), assists (934) and goals (340). He also ranks 33rd on the all-time NHL list in points, 14th in assists and 24<sup>th</sup> in games played.



#### Jarmo Kekalainen Assistant General Manager & Director Of Amateur Scouting

Jarmo Kekalainen is entering his eighth season with St. Louis and oversees the Blues' participation in the National Hockey League Entry Draft, and assists President John Davidson and Senior Vice President and General Manager Larry Pleau with all facets of hockey operations. He is also involved with the Blues' professional scouting efforts. Kekalainen, 43, originally joined the Blues in September of 2002.

During his tenure in St. Louis, the Blues have drafted David Backes, Erik Johnson, Roman Polak, David Perron, T.J. Oshie, Patrik Berglund and Alex Pietrangelo. Prior to

arriving in St. Louis, Kekalainen served in several capacities with the NHL's Ottawa Senators over the course of seven seasons, including as director of player personnel for three years. During this time he was responsible for overseeing the amateur draft and was instrumental in selecting Ray Emery, Christoph Schubert, Jason Spezza, Antoine Vermette and Anton Volchenkov. Earlier he acted as the club's European scout for four seasons and during that tenure, the team drafted Martin Havlat and Marian Hossa.

While with Ottawa, Kekalainen simultaneously served as IFK Helsinki's general manager in the Finnish Elite League from 1995 to 1999, guiding the club to the league championship in 1998.

During a three-year career as a player in the NHL the native of Kuopio, Finland skated in a combined 55 games with the Boston Bruins and Ottawa Senators. Over the 1989-90, 1990-91 and 1993-94 seasons Kekalainen collected five goals and eight assists for 13 points. Prior to making his NHL debut with the Bruins, the forward spent two seasons at Clarkson University where he recorded 80 points (35 goals, 45 assists) in 71 games. Following the 1988-89 campaign he was named to the Eastern College Athletic Conference First All-Star Team, scoring 44 points in 31 games.

Jarmo and his wife, Tiina, have two daughters, Emilia and Sofia.



### **Kevin McDonald**

Assistant General Manager/Director Of Professional Scouting & Peoria Rivermen General Manager Of Hockey Operations

Kevin McDonald joined the Blues organization prior to the 2001-02 season as a professional scout. He scouted professional talent for the Blues for two seasons before the organization promoted him to director of professional scouting in 2003. In June 2005, he was given the added responsibilities of being the general manager of



hockey operations of the Blues' American Hockey League affiliate, the Peoria Rivermen. McDonald was influential in bringing Brad Boyes to St. Louis and adding depth players such as Brad Winchester, Mike Weaver and Tyson Strachan last season. In May, 2009, McDonald was named assistant general manager for the Blues.

As the director of professional scouting for the Blues, McDonald oversees the professional scouting department to ensure that the organization maintains a detailed profile of every player in both the NHL and AHL, as well as a familiarity of the best players in other professional hockey leagues. He also works closely with Blues President John Davidson and Senior Vice President and General Manager Larry Pleau in coordinating the transfer of players between the Blues and the Rivermen and in acquiring professional hockey players.

The 2009-10 season is McDonald's 22<sup>nd</sup> season working in the NHL. He began his career in professional hockey in 1988 as a member of the communications department of the New York Rangers. McDonald served in a variety of capacities in that department, including Director of Communications. Following the 1993-94 season, when the Rangers won the Stanley Cup, he moved into the Rangers' hockey operations department and worked as an assistant to Rangers General Manager Neil Smith during the lockout-shortened 1994-95 season. From 1995 to 2001, McDonald served as a professional scout for the Rangers, traveling throughout North America and Europe to evaluate professional hockey players.

A native of Lawrence, Massachusetts, McDonald holds a master's degree in sports management from the United States Sports Academy in Daphne, Alabama, and a bachelor's degree in communications from Boston College. He resides in North Andover, Massachusetts, where he lives with his wife Lauren, his two children Sean and Kayleigh and his three step-children Joseph, Jenna, and Daniel.

### **Coaching Staff**



#### Andy Murray Head Coach

Andy Murray, one of hockey's most respected coaches with many years of experience at both the National Hockey League and International level was named the 22<sup>nd</sup> head coach in the history of the St. Louis Blues on December 11, 2006. His first game as head coach for the Blues was on December 12, 2006 versus Chicago and posted his first victory in a 4-1 win at Pittsburgh on December 19, 2006.

#### COACHING HIGHLIGHTS:

First Game as NHL Head Coach	October 2, 1999 at Nashville
First Win as NHL Head Coach	October 2, 1999 at Nashville (2-0 W)
First Game as Blues Head Coach	December 12, 2006 vs. Chicago (2-3 L)
First Win as Blues Head Coach	December 19, 2006 at Pittsburgh (4-1 W)
All-Time Regular Season Record	316-261-121 (.539%)
All-Time Regular Season Blues Record	101-85-32 (.537%)
All-Time Playoff Record	10-18 (.357%)

In the 2008-09 campaign, Murray guided the Blues to a 25-9-7 record in the second half of the season which led the NHL, jumping from 15th place in the Western Conference standings to the #6

seed and returning the club to the playoffs for the first time in five years. The Blues' playoff surge was one of the finest in NHL history, earning nearly 59% of their points since January 19, the highest such rate by any playoff team since 1940. Murray was a runner-up for the 2009 Jack Adams Trophy, given annually to the NHL's Coach of the Year.

Murray won his 300th NHL game on February 19, 2009 in a 2-1 overtime win at Nashville and coached in his 200th game behind the Blues bench on March 7, 2009 at Florida. He became the sixth Blues coach to reach 100 wins after a 3-1 victory on April 10 vs. Columbus. Murray currently ranks fifth on the Blues' all-time games coached list (218) and is fifth in wins (101).

Since taking over behind the St. Louis bench, Murray has guided the club to a 101-85-32 (.537%) record. In his first 12 games as Blues head coach during the 2006-07 season, the team did not allow a first period goal, which tied an NHL modern era record for most consecutive games without allowing a first period goal since the Los Angeles Kings accomplished it during the 1974-75 season. Murray coached in his 500<sup>th</sup> career NHL game on January 20, 2007 at San Jose in which the Blues won 1-0.

Prior to arriving in St. Louis, Murray coached the Los Angeles Kings from 1999-2006 and is the all-time franchise leader in wins (215) and games coached (480). In 2001-02, Murray became the second fastest Kings coach to record 100 wins as the Kings earned at least 90 points and made the playoffs for the third straight season, all under Murray. The 95 points earned by the Kings were the most since the 1990-91 campaign and the fourth most in team history. The Kings also lost less than 30 games for the second straight season, the first time the franchise has accomplished that feat.

During the 1999-2000 season, Murray's first as an NHL head coach, he guided the Kings to a second place finish in the Pacific Division and the fifth seed in the Western Conference. The Kings that season were the third most improved club in the NHL (+25 points from 1998-99); the team accumulated an impressive 94 points; and Murray became one of just three first-year head coaches in club history to win at least 39 games in their first full season behind the Kings' bench, with the 39 wins representing the most the team had accumulated since 1992-93 (in an 84-game schedule).

Murray has over 30 years of coaching experience, including seven seasons as an NHL assistant or associate coach with the Winnipeg Jets (1993-95), Minnesota North Stars (1990-92) and Philadelphia Flyers (1988-90). As an assistant coach in Minnesota, Murray reached the Stanley Cup Finals in 1991.

In addition to his NHL service, Murray has a tremendous amount of international coaching experience. He is the only head coach to lead Team Canada to three IIHF World Hockey Championship titles. Murray captured gold medals in 1997, 2003 and in 2007. In his gold medal run in 2007, Canada went 9-0 during the tournament for the first time since 1937 when the World Championships were held in London, England.

Murray was the head coach of the Canadian National Team from 1996-98 and guided his squad to a two-year 77-29-14 record. During the 1998-99 season, Murray split time as head coach for Shattuck-St. Mary's in Faribault, Minnesota, where he led the prep school to a 70-9-2 record and the Midget Triple A USA Hockey national championship and as general manager at Koln of the German Hockey League.

As an assistant coach for Team Canada in 1996, he collected silver medals at the World Cup of Hockey and the World Hockey Championship. Murray also served as an associate coach for Team Canada under Marc Crawford at the 1998 Olympic Games in Nagano, Japan. Additionally, he has a record six gold medals as a coach for Canada at the Spengler Cup Tournament in Davos, Switzerland.

From 1976-78, he served his first head coaching position with the Brandon Travelers of the Manitoba Junior A Hockey League. He moved on to become head coach for Brandon University from 1978-81 and led the Bobcats to a league championship and the No. 1 ranking in Canadian University hockey during his final year. In 1981 Murray moved to Switzerland, where for the next seven years he coached several Swiss-A Division teams, including Kloten Zurcher and Zurg, with success.

In 1987 he returned to North America as an assistant coach for the Hershey Bears of the American Hockey League and helped guide the Bears to the 1988 Calder Cup championship. In 1992, Murray returned to Europe to coach Lugano in Switzerland and then at Eisbaren Berlin in Germany.

Andy and his wife Ruth have three children (all hockey players): sons Braden (currently in the Los Angeles Kings' organization) and Jordan (a student/athlete at the University of Wisconsin), and daughter Sarah (a student/athlete at the University of Minnesota-Duluth). They split their time during the summer between Faribault and Manitoba.



### Rick Wamsley Assistant Coach/Goaltending Coach

Rick Wamsley joined the Blues as an assistant coach/goaltending coach on July 7, 2006. Before arriving in St. Louis, he was working for the Columbus Blue Jackets organization where he served as a goaltending coach and pro scout since 1999. Prior to joining the Blue Jackets, Wamsley spent six seasons as a member of the Toronto Maple Leafs organization. While in Toronto, he served as a



pro and amateur scout in 1998-99 and was an assistant coach under Pat Burns from 1996-98. Wamsley joined the organization as a goaltending consultant immediately following a 12-year playing career that ended during the 1992-93 season.

During his playing career, Wamsley posted a 204-131-46 record and a 3.34 goals against average with the Montreal Canadiens, St. Louis Blues, Calgary Flames and Toronto Maple Leafs.

Wamsley was drafted as the Canadiens' fifth pick, 58th overall, in the 1979 Entry Draft and he made his NHL debut with Montreal in 1980-81. He became a full-time goaltender the following season and posted a 23-7-7 record with a 2.75 goals-against average with the Canadiens. That year, Wamsley shared the William M. Jennings Trophy with teammate Denis Herron as the duo allowed the fewest goals against in the NHL.

Wamsley spent three-plus seasons with Montreal before being traded to the Blues in 1984. His four seasons (1984-88) in St. Louis produced a 75-59-15 record, including 23 wins in 1984-85 (23-12-5, 3.26 goals-against average) and 22 wins in 1985-86 (22-16-3, 3.43 goals-against average). Wamsley currently ranks fifth on the Blues all-time goaltending lists in games played (154), minutes played (9,064) and ranks sixth in wins (75). He was between the pipes in "The Monday Night Miracle" when St. Louis staged a dramatic comefrom-behind victory in game six of the 1986 Campbell Conference Finals by scoring four unanswered goals to defeat Calgary, 6-5, in overtime.

In March 1988, he was traded to Calgary and the highlight of his stint with the Flames came in 1988-89 when he helped the team capture the lone Stanley Cup championship in club history.

Wamsley was born on May 25, 1959 in Simcoe, Ontario. He and his wife, Lori, are the parents of three daughters, Kelly, Colleen, and Megan and have one granddaughter, Emma. The family resides in St. Louis.

### **Coaching Staff**



### Ray Bennett Assistant Coach

Ray Bennett joined the St. Louis Blues coaching staff as an assistant on December 13, 2006. He served seven seasons as an assistant coach with the Los Angeles Kings from 1999-2006. While with the Kings, Bennett was involved in all areas of tactical and technical play while specializing in video analysis, computer assistance and statistical support.

Bennett was the manager of high performance/video for the Canadian Hockey Association and National Team and also served as their manager of coaching/initiation programs and as an assistant for Canada's National Women's Olympic Team, which earned a silver medal at the 1998 Winter Olympics. He was also an assistant coach responsible for video for Canada's silver medal winning National Junior Team at the 1999 World Championships and the gold medal winning Canadian National Women's Team at the 1999 World Championships.

Bennett has also been head coach at Red Deer College and has worked for the Spokane Chiefs, the World Junior Hockey Championship Association, Hockey Canada, the Moose Jaw Warriors and the Alberta Amateur Hockey Association.

A graduate of the University of Alberta, Ray is a native of Innisfail, Alberta. He and his wife Karla have three children, Kale, Kassie and Max.



### Brad Shaw Assistant Coach

Brad Shaw was named an assistant coach for the Blues on July 11, 2006. Shaw joined the Blues from the New York Islanders organization where he served as an interim head coach and assistant coach. Prior to joining the Islanders, he spent three seasons (2002-2005) as the head coach for the American Hockey

League's Cincinnati Mighty Ducks and posted a record of 44-31-4-1 in 2004-05. Before Shaw joined Cincinnati, he was the head coach with the Detroit Vipers of the former International Hockey League, an assistant with the Springfield Falcons of the AHL and an assistant with the Tampa Bay Lightning in 1999-2000.

Shaw made his NHL debut in 1985-86 with the Hartford Whalers and spent 11 of the following 15 seasons as a defenseman around the league. He was sent to the Blues in a trade with Washington on March 18, 1999, where he would play in 12 games and finish his playing career. Shaw played in 377 career games with Hartford, Ottawa, Washington and St. Louis, recording 159 points (22 goals, 137 assists).

Brad was born on April 28, 1964 in Cambridge, Ontario and he and his wife, Mary, are the parents of three children, Taylore, Brady, and Caroline.





### Nelson Ayotte Strength And Conditioning Coach

Nelson Ayotte is entering his fifth season as the strength and conditioning coach for the Blues. He is recognized as one of the top sports performance training coaches in the world. Ayotte is a level five Canadian National Certified Coach which is the highest level possible. Out of one million coaches only 76 have finished the program since 1974. Ayotte has been chosen as Canadian coach of the year in 1998, Quebec Coach of the year

in 1998, 1999, and 2000, coach of the year of the Canadian Military Land forces in 2002 and has served as coach at over 20 world cup competitions. He has coached athletes on the biathlon Canadian National Team, US Olympic track and field, hockey (NHL), football (NFL), basketball (NBA), baseball (MLB), golf (PGA) and many amateur and youth sports. Ayotte was head strength coach at Poliquin Performance Center during 2002-2004. Nelson has been an innovator of sports training and physical fitness with several supplement lines and training systems to his credit.

Nelson and his wife Esther have two children, Jeremy and Nicolas.



### Scott Masters Video Coach

Scott Masters is entering his fourth year as video coach with the Blues. He was a volunteer assistant coach for the Denver University hockey program prior to coming to St. Louis. Before going to Denver, Masters served a four-year stint with the NHL's Florida Panthers.

He joined the Florida Panthers in 2001 and in 2004 after being promoted to video coach, he became youngest coach in the league at 26 years old. He produced live breakdowns and analysis of team games with real time communication to the

Panthers bench. Masters reviewed and analyzed game film of individual players, team and opponents. He also scouted National, American, Junior and NCAA hockey league games while at Florida.

Masters served a four-month stint as a coach for the Boston franchise in the Original Stars Hockey League in 2004. He managed Boston's 12-man roster, including four NHL all-stars, in the inaugural 4-on-4 elite eight-team league.

The Arvada, Colo., native earned his communications degree from Colorado State in 2000. Masters played for CSU's hockey team for three seasons. Masters was a media relations student assistant from 1998-2000 at Colorado State and was the sports information contact for men's ice hockey at the University of Massachusetts from 2000-01.

Scott and his wife Carrie reside in Ladue, Mo and have one daughter, Ryanne.

## **•**

### St. Louis Blues / Scottrade Center Staff Directory

Executives



Executive Vice President, GM, Scottrade Center Marty Brooks



Executive Vice President, Chief Marketing Officer David Bullock



Executive Vice President, Corporate and Sponsorship Sales Mark Toffolo



Senior Vice President, Sales Todd Lambert



Senior Vice President, Finance and Administration Phil Siddle



Senior Vice President, Business Development Eric Stisser



Senior Vice President, Marketing Karrie Yager



Vice President, Public Relations Mike Caruso



Vice President, Suite Sales Chris Diiorio



Vice President, General Manager/ Radio Sales Jim Goessling



Vice President, Corporate and Sponsorship Sales Bryan Lucas



Vice President, Entertainment and Event Marketing Mark Tamar

#### stlouisblues.com





Mascot Coordinator Spencer Agee-Sage



Director, Sponsorship Sales Deni Allen



Inside Sales Representative John Ampleman



Amateur Scout Mike Antonovich



Amateur Scout Bill Armstrong



Athletic Trainer Ray Barile



Goaltending Consultant Ed Belfour



Strength and Conditioning Assistant Jon Benne



Premium Sales Executive Matt Berry



*Internist* Dr. Aaron Birenbaum



Internist Dr. William Birenbaum



Account Executive Jessica Bright



Director, Human Resources Val Brinker



Database Manager Matt Brown



General Surgery Dr. Michael Brunt



Manager, Accounting Craig Bryant



Team Photographer Mark Buckner



Manager, Event Marketing Lamont Buford



Public Address Announcer Tom Calhoun



Part-Time Amateur Scout Thomas Carlsson

#### stlouisblues.com



•

Group Sales Executive Lauren Castle



Coordinator, Premium Services Allison Click



Accountant Deann Cromer



Neurosurgeon Dr. Ralph Dacey



Receptionist Marian Dale



Executive Assistant to the CEO, St. Louis Blues Enterprises Amber Daniels



Part-Time Amateur Scout Marshall Davidson



Professional Scout Rob DiMaio



Manager, Payroll Pam Di Rie



Director, Corporate Sponsorship Services Julie Drochelman



Senior Director, Guest Services and Security Jason Duffy



Dentist Dr. Glenn Edwards



Manager, Accounting Kristal Edwards



Account Executive Brad Ellis



Manager, Ticket Operations Kerry Emerson



Assistant Equipment Manager Joel Farnsworth



Senior Director, Ticket Operations Rob Fasoldt



Professional Scout Tony Feltrin



Marketing/ Sponsorship Assistant Donna Ferguson



Director, Event Presentation Chris Frome





Manager, Ticket Operations Eric Fronczek



*Ophthalmologist* **Dr. Rex Ghormley** 



Orthopedic Surgeon Dr. Jerome Gilden



Amateur Scout Dan Ginnell



Coordinator, Community Relations Randy Girsch



Equipment Manager Bert Godin



Equipment Assistant Ray Halle



Assistant Athletic Trainer Mike Hannegan



Part-Time Amateur Scout Vladimir Havluj, Jr.



Finance Controller Keith Hegger



Group and Client Sales Coordinator Dana Heinzmann



Manager, Accounting Kristy Horner



Assistant, Corporate Sales Marlena Huenefeld



Manager, Building Operations Dave lacono



Director, Media Relations Rich Jankowski



Director, Client Services Abby Jones



Director, Community Relations/ 14 Fund Renah Jones



Manager, Ticket Sales Yancey Jones



Senior Director, Advertising/ Promotions Lisa Kampeter



Manager, IT Tony Kostansek



•

Premium Sales Executive Jared Kozinn



Coordinator, Contract and Event Booking, Scottrade Center Cherri Kraenzle



Account Executive Dan Kramer



Executive Assistant to the President and GM, St. Louis Blues Donna Lembke



Account Executive Kyle Lewis



Director, Marketing/ Communications, Scottrade Center Megan Little



Group Sales Executive Jen Lohrman



Manager, Building Operations Joe Maier



Premium Sales Executive Rob Mansis



Orthopedic Surgeon Dr. Matt Matava



Part-Time Amateur Scout Basil McRae



Part-Time Amateur Scout Rick Meagher



Coordinator, Sponsorship Services Jackie Miller



Coordinator, Guest Services Tiffany Morris



Premium Sales Executive Alvin Newsome IV



Suite and Premium Services Representative Paula Munder



Part-Time Amateur Scout J. Niemiec



Part-Time Professional Scout Wayne Mundey



Senior Director, Group Sales Jennifer Nevins



Don Newman

Operations





Group Sales Executive Matt Olinik



Receptionist Ernestine Ollie



Account Executive Debbie O'Neil



Director, Retail George Pavlik



Premium Sales Executive Jason Penning



Premium Sales Executive Mark Pettis



Part-Time Amateur Scout Michel Picard



Account Executive Angelo Picucci



Manager, Website Chris Pinkert



Corporate Sales Executive Matt Poling



Staff Accountant Matt Portell



Assistant Manager, Ticket Operations Greg Rapini



Assistant Director, Guest Services Jessica Reid-Bateman



Manager, Guest Services Robert Schnettler



Senior Director, Digital Media Beth Schwartz



Director, Facility Operations David Sherill



Amateur Scout Ville Siren



Premium Sales Executive Jason Sluyter



Manager, Retail Barry Smith



Locker room Attendant Mike Sperla

#### stlouisblues.com



Manager, Payroll Crystal Strasburg



Account Executive Matt Stucky



Manager, Group Sales Kari Takmajian



Professional Scout Jan Vopat



Accountant Mindy Wallace



Premium Sales Executive Melissa Weissman



Assistant, Human Resources Heather Whitten



Manager, Suite Sales Nick Wierciak



Site and Graphic Developer Brenda Wilbur



Account Executive Tim Worth



Massage Therapist Jeffrey Wright



Orthopedic Surgeon Dr. Rick Wright



Part-Time Amateur Scout Georgi Zhuravlev

#### Not Pictured

Kelly Cheatham – Store Manager Donna Hahn – Ticket Sales Juanita Hall – Ticket Sales Jeff Jovanovic – Ticket Sales Justin Malmberg – Ticket Sales Todd Morris – Ticket Sales Debbie Nyberg – Ticket Sales Peggy O'Connor – Ticket Sales Dominique Robertson – Ticket Sales Matt Tierney – Assistant Store Manager





### Bruce Affleck Executive Director of Broadcasting and Blues Alumni

Bruce Affleck is entering his third season as the Executive Director of Broadcasting and Blues Alumni.

A native of Penticton, British Columbia, Affleck attended the University of Denver and was later selected by the California Seals, 21st overall, in the 1974 NHL draft. He was traded to St. Louis in January of 1975 and played defense for five seasons with the Blues. Following his time with the Blues, Affleck played for the Vancouver Canucks and New York Islanders.

After hockey, Bruce worked with W.M. French Realtors, a corporate relocation firm. He again joined the Blues in 1987 as sales manager and later would be named Vice President of Sales for the Blues and Scottrade Center. He also handled the color radio broadcast duties and eventually becoming a color television analyst with KPLR-TV and FOX Sports Midwest until the 2001 season.

Affleck has been heavily involved with many charities since his playing days, some of which include the March of Dimes, St. Louis University Lupus Foundation and the St. Louis Blues Fourteen Fund, which is the Blues' charitable trust. He also helped start the Blues Alumni Association, which provides an annual four-year scholarship to graduating seniors in the St. Louis area and the St. Louis Amateur Hockey Hall of Fame.

Bruce and his wife, Cecily, reside in Chesterfield and have two children, J.Q. and Shannon and are expecting grandchildren this fall.



### John Kelly Television Play-by-Play

John Kelly, 48, returns for his fifth season as the television play-by-play voice of the Blues on FOX Sports Midwest.

Kelly spent nine seasons with FOX Sports Rocky Mountain, where he announced Colorado Avalanche games when the team relocated to Denver. He has called games in the NHL for 16 seasons and prior to that he called American Hockey League games on radio with the St. Catharines Saints and Adirondack Red Wings. Kelly started his NHL career as the radio voice of the New York Rangers during the 1988-89 campaign. From 1989-90 through 1991-92, the St. Louis native worked the Blues' radio and television simulcasts. Kelly moved on to the expansion

Tampa Bay Lightning in 1992-93 where he spent three seasons as the play-by-play voice on the radio and television simulcasts and then headed west to Colorado for the Avalanche's first season in 1995-96. During the 1997-98 NHL season, he announced play-byplay for the Fox national broadcasts. He also broadcasted NHL playoff games during the 2005-06 season.

Kelly's past also includes broadcasting experience in baseball, basketball and soccer. While in Florida, he announced games for the Orlando Predators of the Arena Football League. He spent the summer months from 1993 to 1996 as the hockey play-by-play announcer at the annual U.S. Olympic Festival.

No stranger to the profession, Kelly comes from a family with a rich background in hockey announcing. His father, Dan Kelly, was the radio and television voice of the Blues for 21 years and was inducted into the Hockey Hall of Fame in 1989. John's younger brother, Dan Jr., called games on radio for the Blues from 1997-2000. His uncle, Hal, also was a hockey broadcaster, working with several NHL teams when hockey began airing on television.

John, born in Canada, is a graduate of Southern Illinois University – Edwardsville with a degree in communications. He and his wife Jennifer, a St. Louis native, have three children, Patrick, Megan and Grace.





#### stlouisblues.com

### Broadcasters



#### Darren Pang Television Color Analyst

Darren Pang, one of the premier announcers in hockey, is in his first season with FOX Sports Midwest as the analyst on St. Louis Blues telecasts. Pang will work alongside John Kelly in the television booth, forming one of the most accomplished broadcast teams in the NHL.

Pang, 45, provides commentary for national NHL telecasts on NBC and has served as a studio analyst for Canada's TSN network. He came to FOX Sports

Midwest after four seasons as the Phoenix Coyotes' TV analyst. Prior to the Coyotes, Pang spent 12 years covering hockey for ESPN, ESPN2 and ABC. He has also provided radio color analysis for the NHL Network during the playoffs. In addition, Pang worked as an ice level reporter for the men's hockey coverage in Nagano, Japan during the 1998 Winter Olympics on CBS and for NBC's coverage of the 2002 Winter Games and will work as a studio analyst at the 2010 Olympics in Vancouver with TSN/CTV.

Previously, Pang served as the Chicago Blackhawks post-game show host from 1990-92. From 1992-97, he hosted the pre-game, between period and post-game call-in shows for Blackhawks games. He also served as a color analyst, studio analyst and reporter for CCHA telecasts on SportsChannel Chicago from 1989-94 and was an analyst for IHL games on Prime Network from 1989-93.

The Meaford, Ontario played three NHL seasons, all with the Blackhawks, from 1984-85 to 1988-89. He played in a total of 81 games, compiling a 27-35-7 record and 4.05 GAA. In 1987-88, he was named to the NHL All-Rookie Team and finished third in the race for the Calder Trophy.

Pang and his wife Lynn have two children: son Tyler and daughter Samantha. The family resides in St. Louis, MO during the season and Peoria, AZ during the offseason.



#### Bernie Federko Television Color Analyst

Bernie Federko, 53, returns to FOX Sports Midwest for his ninth season and first in his new role as an ice-level analyst between the benches for home games and co-host of FOX Sports Midwest's *Blues Live* pre-game and post-game shows. Prior to broadcasting for television, he spent four years as an analyst on the Blues' radio broadcast.

Federko, a 14-year NHL veteran played for the Blues for 13 seasons (1976-

1989). He holds club records for games played (927), assists (721) and points (1,073) with the Blues. Bernie retired from hockey after the 1989-90 season and was officially inducted into the Hockey Hall of Fame on November 4, 2002. His #24 sweater was retired on March 16, 1991 by the Blues and hangs from the ceiling at Scottrade Center.

Bernie and his wife Bernadette have three sons, Jordan, Dustin and Drew. The Federko's reside in St. Louis.





### Dan McLaughlin Television Analyst

Dan McLaughlin, 35, enters his 11<sup>th</sup> season as an analyst for FOX Sports Midwest on the St. Louis Blues television broadcasts after serving two seasons on the Blues' radio network. His role includes pregame, intermission, and postgame analysis for the Blues. He also appears on FOX Sports Midwest as the play-by-play announcer for the St. Louis Cardinals, a role he has held for 10 seasons.

A 1996 graduate of Lindenwood College, McLaughlin will also enter his 11th season as the play-by-play announcer and analyst for the Missouri Valley Conference

Tournament on FSN and also the MVC "Game of the Week." He also returns for his eighth year as the play-by-play announcer for the University of Missouri Tigers men's basketball team. McLaughlin has worked national telecasts for men's and women's college basketball games on FSN.

Besides from his television duties, McLaughlin also works at KMOX Radio hosting sports talk shows. He has also captured the "Air Award" as best sportscaster in St. Louis. McLaughlin is involved in several local charities as well as hosting "The Dan McLaughlin Golf Tournament to benefit the Special Education Foundation".

Dan and his wife Libby reside in St. Louis and have four children, Luke, Avery, Olivia and Barrett.



#### Jim Hayes Television Host and Reporter

Jim Hayes serves as a host and reporter for FOX Sports Midwest, covering the St. Louis Blues and St. Louis Cardinals for the network's pre-game and post-game shows and live game coverage. He also contributes to the network's coverage of the St. Louis Rams and local college and high school sports.

Hayes came to FOX Sports Midwest in 2000 as a reporter for the Midwest Sports Report and began covering St. Louis-area sports in 2001. He previously worked for WPHL—

WB17 in Philadelphia where he was a sports anchor and reporter for two years at WPHL, covering hard sports news throughout the region and shined in featuring the 'lighter side' of sports.

Hayes is a 1984 graduate of the State University College at Geneseo, N.Y. He has been nominated for regional Cable Ace and regional Emmy awards.



### Pat Parris Television Host

Pat Parris serves as the primary host of FOX Sports Midwest's St. Louis Blues and St. Louis Cardinals pre-game and post-game shows.

Parris first joined FOX Sports Midwest in 2001 as an anchor for the Midwest Sports Report. Before joining FOX Sports Midwest, Parris was the sports anchor for WTKR-TV in Norfolk, Va. Previously, he spent four years as a sports anchor at WTAE-TV in Pittsburgh.

Parris, a 1987 graduate of Drake University, also has worked as a television sports reporter at KTXH-TV in Houston, KCCI-TV in Des Moines and KGUN-TV in Tuscon, Ariz.

### Broadcasters



### Chris Kerber Radio Play-by-Play

Chris Kerber, 38, returns for his ninth season as the Blues radio play-byplay on the Blues' radio network.

In addition to broadcasting Blues games, he also called St. Louis Cardinals baseball games during the 2006 season.

Prior to joining the Blues, Kerber spent four seasons calling the action for

the Springfield (Ma.) Falcons in the American Hockey League. In addition to his play-by-play and host duties for the Falcons, he acted as the team's director of media relations from 1996 to 1999 and was promoted to director of marketing and communications for the 1999-2000 season.

A 1994 graduate of Miami University in Oxford, Ohio, Kerber did play-by-play for the men's hockey team on WMSR, the student radio station. After graduating with a B.S. degree in Marketing, Kerber handled the play-by-play and PR duties for two seasons for the Birmingham (Al.) Bulls of the East Coast Hockey League before joining Springfield.

In addition to calling all the regular season and post-season games, Kerber will continue to host a pre-game show, post-game programs, coaches and players shows as well as fan activities to help promote Blues hockey.

Chris and his wife Kristie reside in St. Louis and have two daughters, Emily Grace and Gabriella.



### Kelly Chase Radio Color Analyst

Kelly Chase, 41, will be entering his eighth season as analyst for the Blues radio broadcasts. Chase brings an interesting mix of insight and analysis to the booth along with fellow broadcaster Chris Kerber.

He leaves behind a 12-year NHL career, which included eight years as a member of the Blues. Chase officially retired from the NHL on July 28, 2000. He finished his career with 458 games played, 17 goals, 36 assists

and 53 career points. Chase ranks second on the Blues' all-time penalty minute list with 1,497 minutes and finished his career with 2,017 total penalty minutes.

In 1998 Chase received the King Clancy award from the NHL, which is given to the player who has made a noteworthy humanitarian contribution to his community. In 1993 he established the Gateway Locomotives, which teaches the sport of hockey to handicapped individuals. Chase is also a part owner of the three-time (2007, 2008, 2009) National Champion St. Louis Bandits of the North American Hockey League.

Kelly and his wife Raelynn have three sons, Will, Ben, and Luke.





### Bob Plager Community Relations and KMOX Radio

Bob Plager joined the St. Louis Blues in their inaugural season in 1967-68 as a player and has served various capacities within the organization. He currently works in the Blues' community relations department and also is an analyst on KMOX during Blues home games and on post-game shows.

Plager became the 16<sup>th</sup> Head Coach in Blues history on May 1, 1992. Plager also served as the Head Coach for the Rivermen during the 1990-

91 season, leading the club to a 58-19-5 record and captured the Turner Cup as the champion of the International Hockey League. During that season, the Rivermen broke 40-plus IHL records and Plager was voted by his peers as the Coach of the Year.

Plager has also served the franchise as Director of Professional Scouting, Vice President and Director of Player Development, a Special Assistant to the General Manager, Assistant to the Director of Hockey Operations, Head Coach for Salt Lake City of the Central Hockey League and was a scout for the Blues handling special assignments.

After the 1977-78 season, Plager retired after playing 14 seasons in the National Hockey League. He was a fierce competitor known best for knocking opponents to the ice with his famous hip check. Plager made his NHL debut with the New York Rangers during the 1964-65 season and was traded to St. Louis on June 6, 1967. Plager currently ranks fifth all-time on the Blues with 615 games played and ranks eighth with 762 penalty minutes. In his 14 year NHL career, he played in 644 games, registered 146 points (20g, 126a) and tallied 800 penalty minutes.

Bob resides in St. Louis and has two children, Melissa and Bobby.



1300

ç

11

# 2009-10 The players

# 

DYES

192

om

O M





**2008-09:** Named the NHL's Third Star of the Week for the week ending April 5 after leading all NHL goal scorers with five and added one assist ... Turned in one of the top single-game performances by an NHL player during the season, notching four goals, the 6<sup>th</sup> time in Blues history for a player to record four goals in a single game, a +2 rating and a career-high nine shots in a 5-4 victory on April 2 at Detroit ... Scored his 30th goal of the season on April 2 at Detroit ... Scored his 30th goal of the season on April 2 at Detroit the coming the 5th Blue in history to register 30 goals and 150-plus penalty minutes in a season ... Led the team and tied for sth in the NHL with 165 penalty minutes and was the only player in the NHL to score 30-plus goals and register 150-plus penalty minutes ... Led the club and ranked 18<sup>th</sup> in the league with 204 hits ... Posted 37 points (20g, 17a) in the last 46 regular season games and 21 points (13g, 8a) in the last 16; yealar season games ... Finished 2nd on the team in points (54), the season of the season of the team in points (54).

goals (31) and shots (208) and ranked 8<sup>th</sup> with 23 assists, all career-highs ... Was one of four Blues to play in all 82 games, a career high ... Recorded 13 multi-point games, 12 2-point games and one 4-point game ... Registered his 300<sup>th</sup> penalty minute on

April 12 at Colorado ... Played in his 200<sup>th</sup> NHL game on April 4 at Dallas ... Posted a career-high 20 penalty minutes in a game on Jan. 3 vs. Columbus ... Registered a career-high four-game goal scoring streak from Dec. 13-20 (4 goals). **Playoffs:** Made his playoff debut on April 15 at Vancouver.

CAREER: 2007-08: Recorded career highs in all offensive categories, goals (13) assists (18) and points (31) ... Registered a career high while ranking second on the team with 99 penalty minutes ... Ranked first on the team with 240 hits ... Skated in his 100th career NHL game on Feb. 22 at Anaheim ... Tied a career high with 6 shots in a game on March 10 at Calgary ... Posted a career high 17 penalty minutes on March 29 vs. Chicago ... Posted a career high five-game point/assist streak from Jan. 11-Jan.21, tallying five assists over the span. 2006-07: Made his NHL debut, while recording an assist on Dec. 19 at Pittsburgh ... Recorded his first career NHL goal on Dec. 21 vs. Los Angeles ... Ranked second on the team with 92 hits ... Registered two multi-goal games ... Played in 31 games with the Peoria Rivermen, collecting 13 points (10g, 3a) along with 47 penalty minutes. 2005-06: Served as Minnesota State-Mankato's captain for the season ... Tied for first on the Mavericks with a college career high in points (42), ranked first with a career high in assists (29) and finished second with a career high in penalty minutes (91) ... Named to the 2006 Academic All-American First Team ... Selected to the 2005-06 RBK Second All-America Team ... Named to the 2005-06 All-WCHA Second Team ... Named team MVP for the second consecutive year ... Missed only one game in his three-year collegiate career ... Signed by St. Louis on March 15 and was assigned to the Peoria Rivermen ... Played in 12 games, tallying 10 points (5g, 5a) and 10 penalty minutes.

### **HOMETOWN:** Minneapolis, Minnesota

POSITION: Center SHOOTS: Right

HEIGHT: 6-3 WEIGHT: 225

### BORN: 5-1-84, Minneapolis, Minnesota

INTERNATIONAL CAREER: Represented Team USA for the third consecutive year at the 2009 World Championships, recording five points (one goal, four assists) and a team-leading 33 penalty minutes ... Played in the 2008 World Championships recording one assist and 35 penalty minutes in six games played ... Represented Team USA at the 2007 World Championships, collecting three points (1g, 2a) along with a plus-4 rating.

COLLEGE CAREER: 2004-05: Earned Minnesota State-Mankato MVP honors after playing in 38 games with the Mavericks, finishing first on the team in points (40), goals (17), power-play points (21), power-play goals (10), game-winning goals (3) and was second in assists (23) ... Was selected to the All-Western Collegiate Hockey Association Third Team after finishing tied for 15th in the conference in points (40), tied for 13th in goals (17), tied for 18th in assists (23), tied for 14th in power-play points (21) and tied for seventh in power-play goals (10) ... Was named WCHA Offensive Player of the Week for the week of Dec. 13 after recording three points (2g, 1a) in two games against Wisconsin on Dec. 10 and Dec. 11. 2003-04: Played in his first collegiate season with Minnesota State, appearing in 39 games, recording 37 points (16g, 21a) and 66 penalty minutes ... Finished second on the club in goals, assists, and points and was tied for third with 66 penalty minutes ... Finished fourth in the NCAA among freshmen in points and tied for third in goals and assists ... Ranked second among freshmen in the WCHA in points and goals and finished tied for second in assists and for his efforts was selected to the WCHA All-Rookie Team ... Finished 16th in the WCHA in points and tied for 13th in goals.

JUNIOR CAREER: 2002-03: Was selected to the United States Hockey League's First All-Star Team, registering 69 points (28g, 41a) in 57 games ... Was tied for third in the league in points (69), ranked seventh in goals (28) and ranked fourth in assists (41) ... Played in the 2003 USHL All-Star Game. 2001-02 : Skated in 30 games, recording 21 points (11g, 10a) with Lincoln along with 54 penalty minutes.

**BACKGROUND:** Put on his first pair of skates at age four ... Hockey idol growing up was Mario Lemieux ... Favorite hockey moment was scoring four goals against Detroit ... Hobbies include fishing and golf ... Favorite reality show is Man vs. Wild ... Ultimate golf foursome would include Albert Einstein, Babe Ruth and Jessica Simpson ... Wife, Kelly ... David and Kelly started "David's Dogs," a program associated with the St. Charles Humane Society to help neglected and abused animals.

TRANSACTIONS: June 21, 2003 - St. Louis' second round selection, 62nd overall.

▼



		G	A	PTS	РІМ
Anaheim		2	1	3	4
Atlanta	2	1	0		0
Boston	2	1	1	1 2	4
Buffalo	9 2 3 2 9 3	0	0	Ő	0
Calgary	0	3	2	5	
Cargary Carolina	9		2		8 2
	5 16	1 2 7 2 4 3 2 3		1 3	65
Chicago	10	1	2 7	3 9	8
Colorado	10	4	4	9	8 40
Columbus		/			
Dallas	11	2	4	6	2
Detroit	16	4	4	8	20
Edmonton	10	3	2	5 3	14
Florida	3	2	1	3	8
Los Angeles	11	3	4	7	12
Minnesota	12	4	0	4	23
Montreal	3	1	0	1	6
Nashville	17	3	7	10	8
New Jersey	2	1	1	2	0
NY Islanders	2	0	0	0	0
NY Rangers	2	0	0	0	0
Ottawa	2 2 3 2	0	1	1	4 2
Philadelphia	2	2	0	2	2
Phoenix	10	1	5	6	25
Pittsburgh	2	0	2	2	2
St. Louis	2 0	0	0	0	2 0
San Jose	10	3	1	4	22
Tampa Bay			ĩ		
Toronto	3	1 1	ĩ	2 2	2 8
Vancouver	g		3	6	6
Washington	2 3 9 2	3 2	Ő	2	6
Total	203	54	54	108	301

### CAREER HIGHLIGHTS:

MOST GOALS GAME: 4 – April 2, 2009 at Detroit
MOST ASSISTS GAME: 2 – Five Times – Last, March 14, 2009 vs. Detroit
MOST POINTS GAME: 4 – April 2, 2009 at Detroit
MOST PIM GAME: 20 – Jan. 3, 2009 vs. Columbus
MOST SHOTS GAME: 9 – April 2, 2009 at Detroit

**CAREER HAT-TRICKS:** 1 – April 2, 2009 at Detroit **CAREER PENALTY SHOTS:** 

FIRST NHL GAME:

Dec. 21, 2006 vs. Los Angeles FIRST GAME AS A BLUE: Dec. 19, 2006 at Pittsburgh

Dec. 21, 2006 vs. Los Angeles

NONE


Dec. 19, 2006 at Pittsburgh FIRST NHL GOAL:

FIRST GOAL AS A BLUE:

### LONGEST PERSONAL STREAKS: GOALS: 4 (1X) 12/13/2008-12/20/2008 (4G) ASSISTS: 5 (1X) 01/11/2008-01/21/2008 (5A) POINTS: 5 (1X) 01/11/2008-01/21/2008 (1G-5A) GAMES PLAYED: 142 11/30/2007-04/12/2009

CARE	ER STATS:			REGL	JLAR SEAS	ON				PLAYOFF	S	
Season	Club	League	GP	G	Α	PTS	PIM	GP	G	Α	PTS	PIM
2001-02	Lincoln	USHL	30	11	10	21	54	3	0	0	0	2
2002-03	Lincoln	USHL	57	28	41	69	126	_				_
2003-04	Minnesota State	NCAA	39	16	21	37	66	_				_
2004-05	Minnesota State	NCAA	38	17	23	40	55	_		_	_	_
2005-06	Minnesota State	NCAA	38	13	29	42	91	_				_
	Peoria	AHL	12	5	5	10	10	3	1	1	2	8
2006-07	St. Louis	NHL	49	10	13	23	37	—	—	_	_	_
	Peoria	AHL	31	10	3	13	47	_				_
	United States	WC	7	1	2	3	6	_				_
2007-08	St. Louis	NHL	72	13	18	31	99	_	_	_	_	_
	United States	WC	6	0	1	1	35	_				_
2008-09	St. Louis	NHL	82	31	23	54	165	4	1	2	3	10
	United States	WC	9	1	4	5	33	_	_		_	_
NHL TOTALS	;		203	54	54	108	301	4	1	2	3	10
ST. LOUIS T	OTALS		203	54	54	108	301	4	1	2	3	10

### stlouisblues.com



RONESS



2008-09: Was named to the NHL's All-Rookie Team ... Scored his 20th goal of the season on March 28 vs. Columbus, making him the 10th Blues rookie in franchise history to score 20or-more goals ... Scored the game's only two goals, a career-high in a 2-0 win on March 24 vs. Los Angeles and his first career game-winning goal ... Led the team with a plus-19 rating ... Was second among all NHL rookies with 22 power play points (7g, 15a), ranked first with 15 power play assists, ranked 2nd in the plus/minus category (+19), 5th in power play goals (7), 4th in points (47), tied for 5th with 21 goals and tied for 4th with 26 assists ... Ranked 4th on the team in goals (21). 5th with 26 assists, 5<sup>th</sup> with 47 points and 2nd with 22 power play points (7g, 15a) ... Posted a plus-or-even game in 66 of the 76 games he played in ... Recorded points in 34 of his 76 games ... Registered 12 multi-point games this season, 10 two-point games and 2-threepoint game ... Notched three consecutive twopoint games (1g, 1a) from Dec. 5-8 ... Posted a career-high five-game point streak from Nov. 1-12, collecting seven points (4g, 3a) over-the-span ... Scored the Blues' 10,000th franchise goal on Nov. 1 vs. Pittsburgh ... Played in the NHL YoungStars game ... Tallied his first career NHL goal on Oct. 13 at Toronto ... Made his NHL debut on Oct. 10 vs. Nashville, notching an assist. Playoffs: Made his playoff debut on April 15 at Vancouver.

**CAREER: 2007-08:** Played in his third full season with Vasteras in Sweden, skating in 36 games, registering 45 points (21g, 24a) along with 18 penalty minutes ... Led the club in goals (21) and points (45). **2006-07:** Played in 35 games for Vasteras and led the team in all offensive categories, goals (21), assists (27) and points (48).

### **HOMETOWN:** Vasteras, Sweden

POSITION: Center SHOOTS: Left

HEIGHT: 6-4 WEIGHT: 215

### BORN: 6-2-88, Vasteras, Sweden

**2005-06:** Appeared in 27 games for Vasteras of the Swedish Junior League, collecting 29 points (17g, 12a) along with 38 penalty minutes ... Played in 21 matches with Vasteras of the Swedish IK League, notching four points (3g, 1a) along with four penalty minutes.

### **INTERNATIONAL CAREER:**

Helped Sweden win a bronze medal at the 2009 World Championship ... Played six games for Sweden at the 2008 World Junior Championship, capturing a silver medal and was named to the 2008 World Junior All-Star Team ... Skated in seven games for Sweden at the 2007 World Junior Championship, registering three points (1g, 2a) ... Appeared in six games with Team Sweden at the 2006 World Under-18 Championships, collecting five points (4g, 1a) along with a pair of penalty minutes.

**BACKGROUND:** Nickname is "Bergie" ... Put on his first pair of skates at age 5 ... Hockey hero growing up was Peter Forsberg ... Besides hockey, likes watching movies and playing tennis ... Is a big fan of the NFL ... Enjoys watching t.v. and being with friends in his spare time ... His ultimate golf foursome would include Megan Fox, Rihanna and T.J. Oshie.

TRANSACTIONS: June 24, 2006 – St. Louis' first round selection, 25<sup>th</sup> overall, in the 2006 Entry Draft.

-



**CAREER PENALTY SHOTS:** 

Oct. 10, 2008 vs. Nashville

Oct. 13, 2008 at Toronto

FIRST GAME AS A BLUE:

FIRST GOAL AS A BLUE:

Oct. 13, 2008 at Toronto

Oct. 10, 2008 vs. Nashville

FIRST NHL GAME:

FIRST NHL GOAL:

NONE

### CAREER HIGHLIGHTS:

MOST GOALS GAME: 2 – March 24, 2009 vs. Los Angeles

MOST ASSISTS GAME: 3 – Feb. 10, 2009 vs. Vancouver

MOST POINTS

GAME: 3 - Twice - Last, March 29, 2009 at Columbus

MOST PIM GAME: 4 – Jan. 11, 2009 at Edmonton

MOST SHOTS

GAME: 5 - Twice - Last, Feb. 2, 2009 at Detroit

VERSUS TEAM	GP	G	A	PTS	PIM
Anaheim	3	1	3	4	0
Atlanta	1	0	1	1	0
Boston	2	0	1	1	0
Buffalo	1	1	1	2	0
Calgary	4	2	1	3	2
Carolina	2	0	0	0	2 2 0
Chicago	2 5	0	1	1	0
Colorado	3	1	0	1	0
Columbus	6	2	2	4	2
Dallas	4	1	1	2	2 0
Detroit	6	2	0	2	2 4
Edmonton	4	1	0	1	4
Florida	2	0	1	1	0
Los Angeles	4	3	0	3	0
Minnesota	3	1	1	2	0
Montreal	1	0	0	0	0
Nashville	5	1	2	3	0
New Jersey	1	0	0	0	2
NY Islanders	1	0	0	0	0
NY Rangers	1	0	0	0	0
Ottawa	1	0	0	0	0
Philadelphia	1	1	0	1	0
Phoenix	4	1	2	3	0
Pittsburgh	1	1	0	1	0
St. Louis	0	0	0	0	0
San Jose	3	0	3	3	0
Tampa Bay	1	0	0	0	2
Toronto	1	1	1	2	0
Vancouver	4	1	5	6	0
Washington	1	0	0	0	0
Total	76	21	26	47	16

LONGEST PERSONAL STREAKS:									
GOALS:	3 (1X)	12/05/2008-12/08/2008 (3G)							
ASSISTS:	4 (1X)	12/05/2008-12/10/2008 (4A)							
POINTS:	4 (1X)	12/05/2008-12/10/2008 (3G-4A)							
GAMES PLAYED:	46	11/29/2008-03/10/2009							

CARE		3:		REGI	ULAR SEAS	ON			PLAYOFFS				
Season	Club	League	GP	G	Α	PTS	PIM	GP	G	Α	PTS	PIM	
2005-06	Vasteras	SWE Jr.	27	17	12	29	38				_	_	
	Vasteras	SWE 1	21	3	1	4	4	_	_	_	_	_	
	Sweden	U-18 WC	6	4	1	5	2			_			
2006-07	Vasteras	SWE 1	35	21	27	48	30	_	_	_	_	_	
	Sweden	WJC	7	1	2	3	0			_			
2007-08	Vasteras	SWE 1	36	21	24	45	18			_			
	Sweden	WJC	6	3	4	7	14	_	_	_	_	_	
2008-09	St. Louis	NHL	76	21	26	47	16	4	0	0	0	2	
	Sweden	WC	7	0	1	1	0		_	_	—	—	
NHL TOTALS	5		76	21	26	47	16	4	0	0	0	2	
ST. LOUIS T	OTALS		76	21	26	47	16	4	0	0	0	2	

### stlouisblues.com



TADILES



2008-09: Finished the season with a career-high 72 points (33g, 39a) ... Collected a career-high four points (2g, 2a) on April 4 at Dallas ... Posted a career-high 8 shots on March 26 vs. Vancouver ... Tallied 22 points in the last 21 regular season games (8g, 14a) and 34 points (12g, 22a) in the last 34 games ... Played in his 300th NHL game on Feb. 12 at Nashville ... Was a part of 35 of the Blues' 72 power play goals. Tied for 11th in the NHL with 35 power play points (16g, 19a) and tied for 5th in the NHL with 16 power play goals ... Notched 33 goals through 82 games ... His game-winning goal on April 12 at Colorado was his 11th game-winning goal of the season and finished 2nd in the NHL ... Ranked first on the team in goals (33), assists (39), points (72), power play goals (16), game-winning goals (11) and shots (220) ... Registered points in 46 of his 82 games ... Notched 21 multi-point games, 17 two-point games, 3 three-point games and 1 four-point game ... Played in his second consecutive 82 game season and was one of four Blues to play in all 82 games ... Registered his 100th career penalty minute on Feb. 5 vs. Edmonton ... Recorded his 100th career goal on Dec. 8 vs. Nashville ... Tallied his 100th point as a Blue on Dec. 6 vs. Phoenix Recorded his 200th career point on Nov. 30 at Atlanta ... Tallied his 100th career NHL assist on Nov. 8 at Los Angeles. Playoffs: Made his playoff debut on April 15 at Vancouver and recorded his first postseason goal.

CAREER: 2007-08: Finished tied for fifth in the NHL with a career high 43 goals ... Was tied for third in the league with nine game-winning goals ... Ranked second in the NHL with a 20.8 shooting percentage ... Was tied for first on the team with 65 points (43g, 22a) ... Played in his 200th career NHL game on Dec. 29 at Dallas. 2006-07: Ranked second on the team with 17 goals ... Ranked third on the team with 29 assists ... Ranked first on the team with 182 shots ... Was acquired by St. Louis from Boston on Feb. 27 ... Made his Blues debut on March 1 at NY Islanders ... Recorded his first goal as a Blue on March 3 at NY Rangers ... Tied a career high with three assists in a game on March 12 at Calgary ... Spent the majority of the season with Boston ... Played in his 100th career NHL game on Nov. 18 vs. Washington ... Registered his 100th NHL point on Feb. 23 at Tampa Bay. 2005-06: Ranked third overall among league rookies in assists and points and earned NHL All-Rookie Team honors ... Was one of two Bruins to play in all 82 games ... Had 15 multiple-point games, including six three-point efforts and his first NHL hat trick scored on March 18 vs. Carolina ... Had an eight-game point streak from Jan. 19-Feb. 2, collecting 13 points (5g, 8a) over the span ... Had a seven-game point streak from March 11-21, registering 10 points (6g, 4a) ... Had a six-game point streak from Feb. 2-March 2, notching eight points (1g, 7a) ... Scored his first career NHL goal and point on Oct. 8 at Pittsburgh ... Recorded his first NHL assist on Oct. 10 at Tampa Bay.

**2004-05:** Spent the season with the Providence Bruins of the American Hockey League, finishing second on the team with 75 points (33g, 42a) ... Was the only Providence player to play in

### HOMETOWN: Mississauga, Ontario

**POSITION:** Right Wing **SHOOTS:** Right

HEIGHT: 6-0 WEIGHT: 200

### BORN: 4-17-82, Mississauga, Ontario

every game ... Led the team with eight playoff goals in 16 games and helped lead Providence to the Eastern Conference Finals ... Registered four game-winning playoff goals.

2003-04: Spent the majority of the season with San Jose's AHL affiliate, the Cleveland Barons and recorded 60 points (25g, 35a) in 61 games with the club ... Made his NHL debut with San Jose on March 9 and completed the season with Providence ... Finished sixth overall in the AHL scoring race with 72 points (31g, 41a) and captured AHL Second All-Star Team honors. 2002-03; Split his first pro season between St. John's and Cleveland of the AHL and registered 64 points (30g, 34a) in 80 games ... Earned AHL All-Rookie Team honors as he finished second among AHL rookies in goals and points.


JUNIOR CAREER: Played four seasons of junior hockey with Erie of the Ontario Hockey League, tallying 309 points (141g, 168a) along with 152 penalty minutes in 233 games ... Twice led Erie in goals and points, was named the OHL's Most Outstanding Player in 2000-01, was twice named the OHL's Most Sportsmanlike Player and was an OHL First Team and CHL Second Team All-Star in 2001-02 ... Helped lead Erie to an OHL championship in 2001-02 and won the OHL's Wayne Gretzky 99 Award as the playoff MVP ... Was an OHL Second Team All-Star in 2000-01 ... Captured Scholastic Player of the Year honors in both the OHL and CHL in 1999-2000.

INTERNATIONAL CAREER: Represented Canada in the 2006 World Championship ... Played for Team Canada in two World Junior Championships, capturing a silver medal in 2002 and a bronze medal in 2001.

**EACKGROUND:** Nickname is "Boysie" ... Hobbies included football and slowpitch ... His ultimate golf foursome would be Wayne Gretzky, Mike Myers and Muhammad Ali ... Favorite TV shows are Seinfeld and Entourage ... Put on his first pair of skates at age three ... Hockey idol growing up was Wayne Gretzky ... Favorite band is Metallica ... Favorite hockey moment was winning the junior title with the Erie Otters.

TRANSACTIONS: Feb. 27, 2007 - Traded to St. Louis from Boston in exchange for Dennis Wideman ... March 9, 2004 - Traded to Boston by San Jose with Andy Delmore in exchange for Jeff Jillson ... March 5, 2003 - Traded to San Jose by Toronto with Alyn McCauley and a 2003 first round draft choice (later traded to Boston; Boston selected Mark Stuart) for Owen Nolan ...June 24, 2000 - Toronto's first round selection, 24th overall in the 2000 NHL Entry Draft.

▼



### CAREER HIGHLIGHTS:

MOST GOALS	CAREER PE
GAME: 3 – March 18, 2006 vs. Carolina	FIRST NHL at Dallas
MOST ASSISTS GAME: 3 – Three Times – Last, Dec. 6, 2008 vs. Phoenix	FIRST NHL Pittsburgh
MOST POINTS GAME: 4 – April 4, 2009 at Dallas	FIRST GAMI 2007 at NY
	FIDET COAL

MOST PIM GAME: 5 – Feb. 1, 2007 vs. Buffalo

MOST SHOTS GAME: 8 – March 26, 2009 vs.

Vancouver

CAREER PENALTY SHOTS: None FIRST NHL GAME: March 7, 2004 at Dallas FIRST NHL GOAL: Oct. 8, 2005 at Pittsburgh FIRST GAME AS A BLUE: March 1, 2007 at NY Islanders FIRST GOAL AS A BLUE: March 3, 2007 at NY Rangers

VERSUS TEAM	NHL GP	G	A	PTS	PIM
Anaheim	10	4	1	5	4
Atlanta	9	3	7	10	0
Boston	3	1	0	1	0
Buffalo	17	3	8	11	13
Calgary	12	7	7	14	6
Carolina	11	6	3	9	0
Chicago	15	3	8	11	2
Colorado	9	4	5	9	2 2 6
Columbus	17	9	6	15	
Dallas	12	6	7	13	8
Detroit	15	5	7	12	2
Edmonton	12	7	6	13	4
Florida	11	8	3	11	2 4
Los Angeles	9	1	2 4	3	4
Minnesota	11	4	4	8	2
Montreal	15	2	7	9	10
Nashville	16	8	4	12	2
New Jersey	7	2	3	5	4
NY Islanders	10	2	1	3	0
NY Rangers	8	4	1	5	2
Ottawa	17	5	6	11	4
Philadelphia	7	0	5	5	4
Phoenix	10	2	4	6	8
Pittsburgh	7	1	3	4	0
St. Louis	1	0	1	1	0
San Jose	9	2	1	3	8
Tampa Bay	10	6	9	15	0
Toronto	18	4	9	13	6
Vancouver	11	6	4	10	2
Washington	9	4	1	5	2
Total	328	119	133	252	107

### LONGEST PERSONAL STREAKS:

GOALS:	6 (1X)	04/05/2008-10/16/2008 (6G)
ASSISTS:	5 (1X)	02/08/2006-03/02/2006 (7A)
POINTS:	8 (2X)	04/05/2008-10/16/2008 (7G-4A)
GAMES PLAYED:	183	03/01/2007-04/12/2009

CARE	ER STATS			REGULAR	SEASON			PLAYO	FFS			
Season	Club	League	GP	G	Α	PTS	PIM	GP	G	Α	PTS	PIM
1998-99	Erie	OHL	59	24	36	60	30	5	1	2	3	10
1999-2000	Erie	OHL	68	36	46	82	38	13	6	8	14	10
2000-01	Erie	OHL	59	45	45	90	42	15	10	13	23	8
	Canada	WJC	7	1	3	4	2					
2001-02	Erie	OHL	47	36	41	77	42	21	22	19	41	27
	Canada	WJC	7	5	4	9	16					
2002-03	St. John's	AHL	65	23	28	51	45					
	Cleveland	AHL	15	7	6	13	21					
2003-04	San Jose	NHL	1	0	0	0	2					
	Cleveland	AHL	61	25	35	60	38					
	Providence	AHL	17	6	6	12	13	2	1	0	1	0
2004-05	Providence	AHL	80	33	42	75	58	16	8	7	15	23
2005-06	Boston	NHL	82	26	43	69	28					
2006-07	Boston	NHL	62	13	21	34	25					
	St. Louis	NHL	19	4	8	12	4					
2007-08	St. Louis	NHL	82	43	22	65	20					
2008-09	St. Louis	NHL	82	33	39	72	26	4	2	1	3	0
NHL TOTALS			328	119	133	252	107	4	2	1	3	0
ST. LOUIS TO	ITALS		183	80	69	149	50	4	2	1	3	0



TROVESS



POD7-OB: Led the Blues with an average ice time of 25:07 ... Posted at least one blocked shot in 25 of 28 games this season ... Appeared in his 200th game as a Blue on Ott. 30 vs. Carolina ... Skated in his 600th career NHL game on Oct. 18 vs. Chicago ... Scored his first goal of the season on Oct. 16 vs. Oallas ... Missed the majority of the season due to an upper body injury.

CAREER: 2007-08: Was named the 19th Captain in Blues history on Feb. 8, 2008 ... Ranked first on the team averaging 24:37 of ice-time per game ... Was tied for fourth on the teamwith 91 penalty minutes ... Posted a career-high 4 points (0g, 4a) on Feb. 17 vs. Columbus ... Recorded his 200th career penalty minute as a Blue on March 23 at Chicago. 2006-07: Tied a career high with 29 points (6g, 23a) while setting a career-high with 23 assists ... Was one of four Blues to play in 82 games ... Ranked first on the team, averaging 24:31 minutes per game ... Ranked first on the team with 166 blocked shots ... Set a career high with 69 penalty minutes. Tallied his 100th career NHL assist, while skating in his 500th career NHL game on March 1 at NY Islanders ... Posted a career high three-point game (1g, 2a) on Jan. 16 at Anaheim. 2005-06: Made his Blues debut on Oct. 5, at Detroit, notching his first goal as a Blue ... Appeared in 32 games, collecting nine points (6g, 3a) along with 45 penalty minutes ... Underwent season ending shoulder surgery on Jan. 26 ... Collected his 300th career NHL penalty minute on Dec. 28 at Chicago ... Tied a career high with 15 penalty minutes on Nov. 9 at Columbus ... Missed 50 games due to injury. 2004-05: Did not play 2003-04: Tallied 25 points (7g,18a) along with 67 penalty minutes, in 77 games with the Oilers ... Ranked 14th in the NHL and led Edmonton, averaging 24:39 minutes of ice time ... Was tied for fourth on Edmonton with 10 power play points (3g, 7a) ... Registered six multiple point games, all two-point games ... Posted a three-game scoring streak from March 12-16, notching four assists ... Scored the overtime game-winner on Feb. 21 vs. Vancouver. Recorded his 100th career NHL point on Jan. 29 vs. Chicago ... Registered his 200th career NHL PIM on Oct. 16 vs. Buffalo ... Played in his 400th career NHL game on March 26 vs. Los Angeles. 2002-03: Ranked first among Oilers defensemen and was 10th on the team with 29 points (8g, 21a) ... Posted career highs in all offensive categories ... Appeared in his first career NHL All-Star Game for the Western Conference on Feb. 2 at Florida. 2001-02: Notched 25 points (7g, 18a) in 81 games for Edmonton ... Ranked second on Edmonton, averaging 23:55 minutes of ice time ... Ranked second on the team in hits, finished third on the team in blocked shots and was fifth on the team in shots on goal. 2000-01: Tallied 21 points (7g, 14a) along with 53 penalty minutes in 77 games played ... Was tied for first on the Oilers, posting a plus-15 rating ... Ranked second on the team with 162 hits and was fifth with 91 blocked shots. 1999-2000: Split the season with the New York Islanders and the Lowell Lock Monsters of the AHL ... Registered a pair of assists in 26 games

### **HOMETOWN:** Vancouver, British Columbia

**POSITION:** Defenseman **SHOOTS:** Left

### HEIGHT: 6-3 WEIGHT: 220

### BORN: 4-17-79, Vernon, British Columbia

with the Islanders ... Notched four points (2g, 2a) in 25 matches with Lowell ... **1998-99:** Made his NHL debut with the New York Islanders on Oct. 10 vs. Pittsburgh ...Tallied 11 points (5g, 6a) along with 32 penalty minutes, skating in 63 games ... Averaged 15:30 minutes of ice time per game.

JUNIOR CAREER: Played three seasons for the Prince George Cougars of the Western Hockey League (1995-98), amassing 76 points (14g, 62a) along with 151 penalty minutes in 168 games played ... Was the Cougars assistant captain in 1997-98 ... Was the assistant captain of the Canadian National Junior Team in 1998 ... Selected to play in the WHL All-Star Game in 1997-98 ... Was named to the Western Division Second All-Star Team in 1997-98 ... Was named as the Cougars All-Scholastic Player in 1996-97 and Cougars Rookie of the Year in 1995-96.

**INTERNATIONAL CAREER:** Won his third gold medal at the 2007 World Championships, representing Team Canada, tallying four points (1g, 3a) in nine games ... Captured the Gold Medal for Team Canada at the 2004 World Cup of Hockey, scoring four points (1g, 3a) ... Represented Team Canada at the 2004 World Championships for the third consecutive season helping Team Canada win its second consecutive gold medal ... Scored two points (1g, 1a) along with six penalty minutes while posing a plus-four in the nine games played ... Appeared in his second consecutive World Championships IN 2003 in Helsinki, scoring three points (1g, 2a) along with eight penalty minutes in nine games played leading Canada to the Gold Medal ... Won the gold medal with Team Canada at 2002 Winter Olympics in Salt Lake City ...Notched a pair of goals, including a game-winner, while posting an even rating in six games played ... Made his first appearance for Team Canada at the 2002 World Championships in Sweden, where he was tied for the team scoring lead with five points (2g, 3a) seven games.

**BACKGROUND:** Lists winning the gold medal for Team Canada at the 2002 Winter Olympic Games in Salt Lake City as his greatest hockey moment ... Is involved with the Kidsmart ... Enjoys skiing, golf and tennis ... Favorite TV channel is National Geographic ... Eric, his wife, Rebecca and daughter Reese, make their offseason home in Vancouver, British Columbia.

TRANSACTIONS: August 2, 2005 - Traded to St. Louis from Edmonton along with defensemen Doug Lynch and Jeff Woywitka in exchange for defenseman Chris Pronger ... June 24, 2000 - Traded to Edmonton by NY Islanders along with Josh Green and NY Islanders second choice (Brad Winchester) in 2000 Entry Draft in exchange for Roman Hamrlik ... June 21, 1997 - NY Islanders second choice, fifth overall.

1.00							VERSU TEAM		GP	G	Α	PTS	PIM
10		C 25			-		Anaheim		32	5	5	10	45
	<ul> <li>************************************</li></ul>	-			100		Atlanta		9	1	3	4	19
No.		10			1		Boston Buffalo		13 12	0 1	2 3	2 4	10 4
		17	201		100		Calgary		31	3	8	11	34
			A		100		Carolina		11	2	Ő	2	4
2 C			-8				Chicago		38	3	4	7	26
	×		9				Colorado		31 34	1 3	11 11	12 14	18 41
	A.LO		1	A L			Columbus Dallas		34 28	3 4	6	14 10	41
-3		1.	C				Detroit		38	3	4	7	24
				-	-		Edmonton		12	1	3	4	10
				TH	111		Florida		13	1	4	5	6
HAHAHO	GA VUE	•/		HI	+++		Los Angeles		28 31	4 1	2 8	6 9	21 22
	Yest and the second sec						Minnesota Montreal		31 15	1	0 4	9 5	12
1							Nashville		40	2	9	11	19
108	J. Contraction		0	<			New Jersey		9	0	3	3	8
B.		× 1		7			NY Islanders		7	0	1	1	4
9/			- 1	-			NY Rangers		11 14	1 0	0 3	1 3	6 10
SI -	N8 5			A HARD	ALC:		Ottawa Philadelphia		14	0	3 1	3 1	4
CAREE	R HIGHLIGH	TS:					Phoenix		28	3	7	10	26
							Pittsburgh		9	0	0	0	10
MOST GOAI	\$	MOST SH	270				St. Louis		19	1	3	4	18
	March 7, 2004 at			20, 2007 vs.			San Jose Tampa Bay		28 9	1	6 4	7 5	24 4
Chicago		Columbu		20, 2007 10.			Toronto		18	1	3	4	7
MOST ASSI	STS	CARFER	PFNAIT	Y SHOTS:			Vancouver		31	3	12	15	30
	Feb. 17, 2008	None	I LINEI	r onoro.			Washington		10	1	1	2	15
vs. Columb	us	FIRST N	IL GAME				Total		623	48	131	179	491
MOST POIN				. Pittsburgh			LONGES		so	NAL 5	STRE		
GAME: 4 – vs. Columb	Feb. 17, 2008 us	FIRST NI Nov. 5, 1											-
				ouronnu									
MOST PIM		FIRST G	ME AS	A RUIE.			GOALS:	2 (3X)	10/	19/2005	-10/20/2	005 (2G	)
GAME: 15 -	- Twice – Last, Nov. 9,	FIRST GA					GOALS: ASSISTS:	2 (3X) 3 (5X)		/19/2005· /06/2007·			
		Oct. 5, 2	005 at [	Detroit					03/		-03/10/2	007 (3A	)
GAME: 15 -			005 at I ME AS	Detroit A BLUE:			ASSISTS:	3 (5X) 3 (8X)	03/ 03/	/06/2007-	-03/10/2 -03/10/2	007 (3A 007 (1G	)
GAME: 15 - 2005 at Co		Oct. 5, 2 FIRST G/ Oct. 5, 2	005 at [ ME AS 005 at [	Detroit A BLUE: Detroit REGULAR		DIG	ASSISTS: Points: Games playe	3 (5X) 3 (8X) D: 125 PLAYO	03/ 03/ 10/ FFS	/06/2007- /06/2007- /25/2000-	-03/10/2 -03/10/2 -01/21/2	007 (3A 007 (1G 002	) :-3A)
GAME: 15 - 2005 at Co	lumbus ER STATS Club	Oct. 5, 2 FIRST G/ Oct. 5, 2 League	005 at E ME AS 005 at E GP	Detroit A BLUE: Detroit REGULAR G	A	PTS	ASSISTS: Points: Games playe Pim	3 (5X) 3 (8X) D: 125	03/ 03/ 10/	/06/2007- /06/2007-	-03/10/2 -03/10/2	007 (3A 007 (1G 002	)
GAME: 15 - 2005 at Co CAREE eason 995-96	Iumbus ER STATS Club Prince George	Oct. 5, 2 FIRST G/ Oct. 5, 2 League WHL	005 at [ ME AS 005 at [ GP 63	Detroit A BLUE: Detroit REGULAR G 4	A 10	14	ASSISTS: POINTS: GAMES PLAYE PIM 25	3 (5X) 3 (8X) D: 125 PLAYO GP	03/ 03/ 10/ FFS G	/06/2007- /06/2007- /25/2000- 	-03/10/2 -03/10/2 -01/21/2 PTS	007 (3A 007 (1G 002	) -3A) PIM
GAME: 15 - 2005 at Co CAREE eason 995-96 996-97	Iumbus ERSTATS Club Prince George Prince George	Coct. 5, 2 FIRST G/ Oct. 5, 2 League WHL WHL	005 at [ <b>ME AS</b> 005 at [ <b>GP</b> 63 71	Detroit A BLUE: Detroit REGULAR G 4 5	A 10 24	14 29	ASSISTS: POINTS: GAMES PLAYE PIM 25 81	3 (5X) 3 (8X) D: 125 PLAYO GP 15	03/ 03/ 10/ FFS G  2	/06/2007- /06/2007- /25/2000- 	-03/10/2 -03/10/2 -01/21/2 PTS 6	007 (3A 007 (1G 002	) 3A)  16
GAME: 15 - 2005 at Co CAREE Geason 995-96 996-97 997-98	Iumbus ER STATS Club Prince George Prince George Prince George	Oct. 5, 2 FIRST G/ Oct. 5, 2 League WHL WHL WHL	005 at [ <b>ME AS</b> 005 at [ <b>GP</b> 63 71 34	Detroit A BLUE: Detroit REGULAR G 4 5 5 5	A 10 24 28	14 29 33	ASSISTS: POINTS: GAMES PLAYE PIM 25 81 45	3 (5X) 3 (8X) D: 125 PLAYO GP	03/ 03/ 10/ FFS G	/06/2007- /06/2007- /25/2000- 	-03/10/2 -03/10/2 -01/21/2 PTS	007 (3A 007 (1G 002	) -3A) PIM
GAME: 15 - 2005 at Co CAREE eason 995-96 996-97 997-98 998-99	Iumbus ER STATS Club Prince George Prince George NY Islanders	Oct. 5, 2 FIRST G/ Oct. 5, 2 League WHL WHL WHL WHL NHL	005 at [ ME AS 005 at [ GP 63 71 34 63	Detroit A BLUE: Detroit REGULAR G 4 5 5 5 5	A 10 24 28 6	14 29 33 11	ASSISTS: POINTS: GAMES PLAYE PIM 25 81 45 32	3 (5X) 3 (8X) D: 125 PLAYO GP 15	03/ 03/ 10/ FFS G  2	/06/2007- /06/2007- /25/2000- 	-03/10/2 -03/10/2 -01/21/2 PTS 6	007 (3A 007 (1G 002	) 3A)  16
GAME: 15 - 2005 at Co CAREE eason 995-96 996-97 997-98 998-99	Iumbus ER STATS Club Prince George Prince George Prince George NY Islanders NY Islanders	Oct. 5, 2 FIRST G/ Oct. 5, 2 WHL WHL WHL WHL NHL NHL NHL	005 at I ME AS 005 at I GP 63 71 34 63 26	Detroit A BLUE: Detroit REGULAR G 4 5 5 5 5 0	A 10 24 28 6 2	14 29 33 11 2	ASSISTS: POINTS: GAMES PLAYE PIM 25 81 45 32 20	3 (5X) 3 (8X) D: 125 PLAYO GP  15 11  	03/ 03/ 10/ FFS G  2 4  2 4 	/06/2007- /06/2007- /25/2000- /25/2000- /25/2000- /25/2000- /25/2000- /25/2000- /25/2000- /25/2000- /25/2007- /25/2007- /25/2007- /25/2007- /25/2007- /25/2007- /25/2007- /25/2007- /25/2007- /25/2007- /25/2007- /25/2007- /25/2000- /2000- /25/2000- /200- /2000- /2000- /200- /2000- /2000- /200- /200- /200- /2000- /2000- /200- /2000- /200	-03/10/2 -03/10/2 -01/21/2 PTS 6 6 6	007 (3A 007 (1G 002	) 3A)  16 19 
GAME: 15 - 2005 at Co 2005 at Co	Iumbus ER STATS Club Prince George Prince George Prince George NY Islanders NY Islanders Lowell	Oct. 5, 2 FIRST G/ Oct. 5, 2 WHL WHL WHL WHL NHL NHL AHL	005 at I ME AS 005 at I 63 71 34 63 26 25	Detroit A BLUE: Detroit REGULAR G 4 5 5 5 5 0 2	A 10 24 28 6 2 2	14 29 33 11 2 4	ASSISTS: POINTS: GAMES PLAYE PIM 25 81 45 32 20 26	3 (5X) 3 (8X) D: 125 PLAYO GP 15 11  7	03/ 03/ 10/ FFS G  2 4  0	/06/2007- /06/2007- /25/2000- /25/2000- /25/2000- /25/2000- /25/2000- /25/2000- /25/2000- /25/2007- /25/2007- /25/2007- /25/2007- /25/2007- /25/2007- /25/2007- /25/2007- /25/2007- /25/2007- /25/2007- /25/2007- /25/2007- /25/2007- /25/2007- /25/2007- /25/2007- /25/2007- /25/2000- /25/2000- /25/2000- /25/2000- /25/2000- /25/2000- /25/2000- /25/2000- /25/2000- /25/2000- /25/2000- /25/2000- /25/2000- /25/2000- /25/2000- /25/2000- /20/2000- /25/2000- /20/200- /25/2000- /20/2000- /20/200- /	-03/10/2 -03/10/2 -01/21/2 -01/21/2 -01/21/2 -01/21/2 -0 	007 (3A 007 (1G 002	) 3A) 
GAME: 15 - 2005 at Co 2005 at Co	lumbus ER STATS Club Prince George Prince George NY Islanders NY Islanders Lowell Edmonton	Oct. 5, 2 FIRST G/ Oct. 5, 2 WHL WHL WHL WHL NHL NHL AHL NHL	005 at [ 005 at [ 005 at [ 63 71 34 63 26 25 77	Detroit A BLUE: Detroit A G 4 5 5 5 5 0 2 7	A 10 24 28 6 2 2 14	14 29 33 11 2 4 21	ASSISTS: POINTS: GAMES PLAYE PIM 25 81 45 32 20 26 53	3 (5X) 3 (8X) D: 125 PLAYO GP  15 11  	03/ 03/ 10/ FFS G  2 4  2 4 	/06/2007- /06/2007- /25/2000- /25/2000- /25/2000- /25/2000- /25/2000- /25/2000- /25/2000- /25/2000- /25/2007- /25/2007- /25/2007- /25/2007- /25/2007- /25/2007- /25/2007- /25/2007- /25/2007- /25/2007- /25/2007- /25/2007- /25/2000- /2000- /25/2000- /200- /2000- /2000- /200- /2000- /2000- /200- /200- /200- /2000- /2000- /200- /2000- /200	-03/10/2 -03/10/2 -01/21/2 PTS 6 6 6	007 (3A 007 (1G 002	) 3A)  16 19 
GAME: 15 - 2005 at Co CAREE eason 995-96 996-97 997-98 998-99 999-2000 000-01	lumbus ER STATS Club Prince George Prince George NY Islanders Lowell Edmonton Edmonton Edmonton	Oct. 5, 2 FIRST G/ Oct. 5, 2 WHL WHL WHL WHL NHL NHL NHL NHL NHL NHL	005 at [ 005 at [ 005 at [ 005 at [ 63 71 34 63 26 25 77 81	Detroit A BLUE: Detroit REGULAR G 4 5 5 5 0 2 7 7 7	A 10 24 28 6 2 2 14 18	14 29 33 11 2 4 21 25	ASSISTS: POINTS: GAMES PLAYE PIM 25 81 45 32 20 26 53 45	3 (5X) 3 (8X) D: 125 PLAYO GP 15 11  7	03/ 03/ 10/ FFS G  2 4  0	/06/2007- /06/2007- /25/2000- /25/2000- /25/2000- /25/2000- /25/2000- /25/2000- /25/2000- /25/2007- /25/2007- /25/2007- /25/2007- /25/2007- /25/2007- /25/2007- /25/2007- /25/2007- /25/2007- /25/2007- /25/2007- /25/2007- /25/2007- /25/2007- /25/2007- /25/2007- /25/2007- /25/2000- /25/2000- /25/2000- /25/2000- /25/2000- /25/2000- /25/2000- /25/2000- /25/2000- /25/2000- /25/2000- /25/2000- /25/2000- /25/2000- /25/2000- /25/2000- /20/2000- /25/2000- /20/200- /25/2000- /20/2000- /20/200- /	-03/10/2 -03/10/2 -01/21/2 -01/21/2 -01/21/2 -01/21/2 -0 	007 (3A 007 (1G 002	) 3A) 
GAME: 15 - 2005 at Co 2005 at Co	Iumbus ER STATS Club Prince George Prince George NY Islanders Lowell Edmonton Canada	Cot. 5, 2 FIRST 6/ Oct. 5, 2 WHL WHL WHL WHL NHL NHL NHL NHL Olympics	005 at [ 005 at [ 005 at [ 005 at [ 63 71 34 63 26 25 77 81 6	Detroit A BLUE: Detroit A EGULAR G 4 5 5 5 0 2 7 7 2 2	A 10 24 28 6 2 2 14 18 0	14 29 33 11 2 4 21 25 2	ASSISTS: POINTS: GAMES PLAYE PIM 25 81 45 32 20 26 53 32 20 26 53 45 0	3 (5X) 3 (8X) D: 125 PLAYO GP 15 11  7	03/ 03/ 10/ FFS G  2 4  0	/06/2007- /06/2007- /25/2000- /25/2000- /25/2000- /25/2000- /25/2000- /25/2000- /25/2000- /25/2007- /25/2007- /25/2007- /25/2007- /25/2007- /25/2007- /25/2007- /25/2007- /25/2007- /25/2007- /25/2007- /25/2007- /25/2007- /25/2007- /25/2007- /25/2007- /25/2007- /25/2007- /25/2000- /25/2000- /25/2000- /25/2000- /25/2000- /25/2000- /25/2000- /25/2000- /25/2000- /25/2000- /25/2000- /25/2000- /25/2000- /25/2000- /25/2000- /25/2000- /20/2000- /25/2000- /20/200- /25/2000- /20/2000- /20/200- /	-03/10/2 -03/10/2 -01/21/2 -01/21/2 -01/21/2 -01/21/2 -0 	007 (3A 007 (1G 002	) 3A) 
GAME: 15 - 2005 at Co eason 995-96 997-98 998-99 999-2000 000-01 001-02	Iumbus ER STATS Club Prince George Prince George NY Islanders NY Islanders Lowell Edmonton Edmonton Canada Canada Canada	Oct. 5, 2 FIRST 6/ Oct. 5, 2 WHL WHL WHL WHL WHL NHL AHL NHL NHL Olympics WC	005 at I ME AS 2 005 at I 63 71 34 63 25 77 81 6 7	Detroit A BLUE: Detroit A A C B C C C C C C C C C C C C C	A 10 24 28 6 2 2 14 18 0 3	14 29 33 11 2 4 21 25 2 5	ASSISTS: POINTS: GAMES PLAYE 25 81 45 32 20 26 53 45 0 45 0 45 0 45 0 45 32 20 26 53 45 0 45 0 45 0 45 14 14 14 14 14 14 14 14 14 14	3 (5X) 3 (8X) D: 125 PLAYO GP  15 11  7 6      	03/ 03/ 10/ FFS G  2 4  2 4  0 1   1 	/06/2007- /06/2007- /25/2000- /25/2000- /25  0 5   	-03/10/2 -03/10/2 -01/21/2 PTS 6 6 6 6 6 6 6 6 6 	007 (3A 007 (1G 002	) 
GAME: 15 - 2005 at Co eason 995-96 997-98 998-99 999-2000 000-01 001-02	lumbus ER STATS Club Prince George Prince George NY Islanders NY Islanders Lowell Edmonton Edmonton Canada Canada Edmonton	Oct. 5, 2 FIRST G/ Oct. 5, 2 WHL WHL WHL WHL WHL WHL NHL NHL NHL Olympics WC NHL	005 at I ME AS 005 at I 63 71 34 63 25 77 81 6 7 80	Detroit A BLUE: Detroit REGULAR G 4 5 5 5 0 2 7 7 2 2 8	A 10 24 28 6 2 2 14 18 0 3 21	14 29 33 11 2 4 21 25 2 5 29	ASSISTS: POINTS: GAMES PLAYE PIM 25 81 45 32 20 26 53 45 0 45 32 20 26 53 45 32 45 32 45 32 45 32 45 45 45 45 45 45 45 45 45 45	3 (5X) 3 (8X) D: 125 PLAYO GP 15 11  7	03/ 03/ 10/ FFS G  2 4  0	/06/2007- /06/2007- /25/2000- /25/2000- /25/2000- /25/2000- /25/2000- /25/2000- /25/2000- /25/2007- /25/2007- /25/2007- /25/2007- /25/2007- /25/2007- /25/2007- /25/2007- /25/2007- /25/2007- /25/2007- /25/2007- /25/2007- /25/2007- /25/2007- /25/2007- /25/2007- /25/2007- /25/2000- /25/2000- /25/2000- /25/2000- /25/2000- /25/2000- /25/2000- /25/2000- /25/2000- /25/2000- /25/2000- /25/2000- /25/2000- /25/2000- /25/2000- /25/2000- /20/2000- /25/2000- /20/200- /25/2000- /20/2000- /20/200- /	-03/10/2 -03/10/2 -01/21/2 -01/21/2 -01/21/2 -01/21/2 -0 	007 (3A 007 (1G 002	) 3A) 
GAME: 15 - 2005 at Co 2005 at Co 2005 at Co 2005 - 2005 -	Iumbus ER STATS Club Prince George Prince George NY Islanders NY Islanders Lowell Edmonton Edmonton Canada Canada Canada	Oct. 5, 2 FIRST 6/ Oct. 5, 2 WHL WHL WHL WHL WHL NHL AHL NHL NHL Olympics WC	005 at I ME AS 2 005 at I 63 71 34 63 25 77 81 6 7	Detroit A BLUE: Detroit A A C B C C C C C C C C C C C C C	A 10 24 28 6 2 2 14 18 0 3	14 29 33 11 2 4 21 25 2 5	ASSISTS: POINTS: GAMES PLAYE 25 81 45 32 20 26 53 45 0 45 0 45 0 45 0 45 32 20 26 53 45 0 45 0 45 0 45 14 14 14 14 14 14 14 14 14 14	3 (5X) 3 (8X) D: 125 PLAYO GP  15 11  7 6      	03/ 03/ 10/ FFS G  2 4  2 4  0 1   1 	/06/2007- /06/2007- /25/2000- /25/2000- /25  0 5   	-03/10/2 -03/10/2 -01/21/2 PTS 6 6 6 6 6 6 6 6 6 	007 (3A 007 (1G 002	) 
GAME: 15 - 2005 at Co 2005 at Co 2005 - 2005 2005 - 2000 2005 - 2000 2005 - 2000 2000 - 01 2001 - 02 2002 - 03	Iumbus  ER STATS Club  Prince George Prince George Prince George NY Islanders NY Islanders Lowell Edmonton Edmonton Edmonton Canada Canada Edmonton Canada Edmonton Canada Edmonton Canada	Oct. 5, 2 FIRST 6/ Oct. 5, 2 WHL WHL WHL NHL NHL NHL Olympics WC NHL WC NHL	005 at I ME AS 005 at I 63 71 34 63 26 25 77 81 6 7 80 9	Detroit A BLUE: Detroit REGULAR G 4 5 5 5 5 0 2 7 7 2 2 8 1	A 10 24 28 6 2 2 14 18 0 3 21 2	14 29 33 11 2 4 21 25 2 5 29 3	ASSISTS: POINTS: GAMES PLAYE PIM 25 81 45 32 20 26 53 45 32 20 26 53 45 32 20 26 53 45 32 20 26 53 45 53 45 8 8 8 8 8 8 8 8 8 8 8 8 8	3 (5X) 3 (8X) D: 125 PLAYO GP  15 11  7 6      	03/ 03/ 10/ FFS G  2 4  2 4  0 1   1 	/06/2007- /06/2007- /25/2000- /25/2000- /25  0 5   	-03/10/2 -03/10/2 -01/21/2 PTS 6 6 6 6 6 6 6 6 6 	007 (3A 007 (1G 002	) 
GAME: 15 - 2005 at Co 2005 at Co 2005 at Co 2005 - 2005 2005 - 2000 2005 - 2000 2005 - 2000 2000 - 01 2001 - 02 2002 - 03	Iumbus  ER STATS Club  Prince George Prince George Prince George NY Islanders Lowell Edmonton Edmonton Canada Canada Edmonton Canada Canada Canada	Oct. 5, 2 FIRST 6/ Oct. 5, 2 League WHL WHL WHL WHL NHL NHL NHL NHL Olympics WC	005 at [ ME AS 005 at [ GP 63 71 34 63 26 25 77 81 6 7 80 9 77	Detroit A BLUE: Detroit A 4 5 5 5 0 2 7 7 2 2 8 1 7 7	A 10 24 28 6 2 2 14 18 0 3 21 2 18	14 29 33 11 2 4 21 25 2 5 29 3 25	ASSISTS: POINTS: GAMES PLAYE PIM 25 81 45 32 20 26 53 45 0 45 0 45 0 45 8 67	3 (5X) 3 (8X) D: 125 PLAYO GP  15 11  7 6      	03/ 03/ 10/ FFS G  2 4  2 4  0 1   1 	/06/2007- /06/2007- /25/2000- /25/2000- /25  0 5   	-03/10/2 -03/10/2 -01/21/2 PTS 6 6 6 6 6 6 6 6 6 	007 (3A 007 (1G 002	) 
GAME: 15 - 2005 at Co 2005 at Co 2005 at Co 2007 -	Iumbus  ER STATS Club  Prince George Prince George NY Islanders NY Islanders Lowell Edmonton Canada	Oct. 5, 2 FIRST 6/ Oct. 5, 2 URAN COLOMBINATION OF A COLOMBINATICA A C	005 at [ MME AS ] 005 at [ 63 71 34 63 26 25 77 81 6 7 80 9 77 6	Detroit A BLUE: Detroit	A 10 24 28 6 2 2 14 18 0 3 21 2 18 3	14 29 33 11 2 4 21 25 2 5 29 3 25 4 2	ASSISTS: POINTS: GAMES PLAYE 25 81 45 32 20 26 53 45 0 45 0 4 45 8 67 4	3 (5X) 3 (8X) D: 125 PLAYO GP  15 11  7 6      	03/ 03/ 10/ FFS G  2 4  2 4  0 1   1 	/06/2007- /06/2007- /25/2000- /25/2000- /25  0 5   	-03/10/2 -03/10/2 -01/21/2 PTS 6 6 6 6 6 6 6 6 6 	007 (3A 007 (1G 002	) 
GAME: 15 - 2005 at Co 2005 at Co reason 995-96 996-97 997-98 998-99 999-2000 000-01 001-02 002-03 003-04	Iumbus  ER STATS Club  Prince George Prince George NY Islanders NY Islanders Lowell Edmonton Canada	Oct. 5, 2 FIRST 6/ Oct. 5, 2 URAN COLOMBINATION OF A COLOMBINATICA A C	005 at [ MME AS ] 005 at [ 63 71 34 63 26 25 77 81 6 7 80 9 77 6	Detroit A BLUE: Detroit	A 10 24 28 6 2 2 14 18 0 3 21 2 18 3 1	14 29 33 11 2 4 21 25 2 5 29 3 25 4 2	ASSISTS: POINTS: GAMES PLAYE 25 81 45 32 20 26 53 45 0 45 0 4 45 8 67 4	3 (5X) 3 (8X) D: 125 PLAYO GP  15 11  7 6      	03/ 03/ 10/ FFS G  2 4  2 4  0 1   1 	/06/2007- /06/2007- /25/2000- /25/2000- /25  0 5   	-03/10/2 -03/10/2 -01/21/2 PTS 6 6 6 6 6 6 6 6 6 	007 (3A 007 (1G 002	) 
GAME: 15 - 2005 at Co eason 995-96 996-97 997-98 998-99 998-99 999-2000 000-01 001-02 002-03 003-04 004-05 005-06	Iumbus  ER STATS Club  Prince George Prince George NY Islanders Lowell Edmonton Canada Edmonton Canada Edmonton Canada Edmonton Canada Edmonton Canada Canada Edmonton Canada Can	Oct. 5, 2 FIRST 6/ Oct. 5, 2 WHL WHL WHL WHL NHL NHL NHL Olympics WC NHL WC NHL WC NHL WC NHL	005 at [ MME AS ] 005 at [ 63 71 34 63 26 25 77 81 6 7 80 9 9 77 6 9	Detroit A BLUE: Detroit A G 4 5 5 5 5 0 2 7 7 2 2 7 7 2 8 1 7 1 1	A 10 24 28 6 2 2 14 18 0 3 21 2 18 3 1 Did Not Pla	14 29 33 11 2 4 21 25 29 3 25 4 2 5	ASSISTS: POINTS: GAMES PLAYE 25 81 45 32 20 26 53 45 32 20 26 53 45 0 45 8 67 4 6	3 (5X) 3 (8X) D: 125 PLAYO GP  15 11  7 6      	03/ 03/ 10/ FFS G  2 4  2 4  0 1   1 	/06/2007- /06/2007- /25/2000- /25/2000- /25  0 5   	-03/10/2 -03/10/2 -01/21/2 PTS 6 6 6 6 6 6 6 6 6 	007 (3A 007 (1G 002	) 
GAME: 15 - 2005 at Co CAREE Geason 995-96 996-97	Iumbus	Oct. 5, 2 FIRST 6/ Oct. 5, 2 WHL WHL WHL WHL NHL NHL Olympics WC NHL WC NHL WCrd Cup WC NHL	005 at [ MME AS ] 005 at [ 63 71 34 63 26 25 77 81 6 7 80 9 77 6 9 32	Detroit A BLUE: Detroit	A 10 24 28 6 2 2 14 18 0 3 21 2 18 3 1 Did Not Pla 3	14 29 33 11 2 4 21 25 29 3 25 4 2 9 3 25 4 2 9	ASSISTS: POINTS: GAMES PLAYE PIM 25 81 45 32 20 26 53 45 0 4 45 8 67 4 6 45 8	3 (5X) 3 (8X) D: 125 PLAYO GP  15 11  7 6      	03/ 03/ 10/ FFS G  2 4  2 4  0 1   1 	/06/2007- /06/2007- /25/2000- /25/2000- /25  0 5   	-03/10/2 -03/10/2 -01/21/2 PTS 6 6 6 6 6 6 6 6 6 	007 (3A 007 (1G 002	) 
GAME: 15 - 2005 at Co eason 995-96 996-97 997-98 998-99 999-2000 000-01 001-02 002-03 003-04 004-05 005-06 006-07 007-08	Iumbus  ER STATS Club  Prince George Prince George Prince George NY Islanders Lowell Edmonton Canada Edmonton Canada Edmonton Canada Edmonton Canada Canada St. Louis St. Louis St. Louis	Oct. 5, 2 FIRST 6/ Oct. 5, 2 League WHL WHL WHL WHL NHL NHL Olympics WC NHL WC NHL WC NHL WC NHL WC NHL	0005 at [ IME AS 0005 at [ 63 71 34 63 71 34 63 71 34 63 71 81 6 7 80 9 77 6 9 77 6 9 77 82 9 77 77	Detroit A BLUE: Detroit	A 10 24 28 6 2 14 18 0 3 21 2 18 3 1 Did Not Pla 3 23	14 29 33 11 2 4 21 2 5 29 3 25 4 2 2 9 3 25 4 2 9 29 29	ASSISTS: POINTS: GAMES PLAYE 25 81 45 32 20 26 53 45 32 20 26 53 45 0 45 8 67 4 6 91	3 (5X) 3 (8X) D: 125 PLAYO GP  15 11  7 6      	03/ 03/ 10/ FFS G  2 4  2 4  0 1   1 	/06/2007- /06/2007- /25/2000- /25/2000- /25  0 5   	-03/10/2 -03/10/2 -01/21/2 PTS 6 6 6 6 6 6 6 6 6 	007 (3A 007 (1G 002	) 
GAME: 15 - 2005 at Co eason 995-96 996-97 997-98 998-99 998-99 999-2000 000-01 001-02 002-03 003-04 004-05 005-06 006-07 007-08 008-09	lumbus  ER STATS Club  Prince George Prince George NY Islanders NY Islanders Lowell Edmonton Canada Canada Edmonton Canada Edmonton Canada Canada St. Louis St. Louis Canada Canada	Oct. 5, 2 FIRST 6/ Oct. 5, 2 URL WHL WHL WHL WHL WHL NHL NHL Olympics WC NHL WC NHL NHL WC NHL NHL WC	0005 at I IME AS 0005 at I 63 71 34 63 71 34 63 26 25 77 81 6 7 80 9 77 6 9 9 77 6 9 9 77 28	Detroit A BLUE: Detroit	A 10 24 28 6 2 2 14 18 0 3 21 2 18 3 2 1 18 3 1 1 Did Not Pla 3 23 3 21 5	14 29 33 11 2 4 4 21 25 29 3 25 29 3 25 4 2 2 9 9 9 9 9 9 9 9 9 9 4 22 6	ASSISTS: POINTS: GAMES PLAYE 25 81 45 32 20 26 53 45 0 4 45 8 67 4 6 6 91 24	3 (5X) 3 (8X) D: 125 PLAYO GP  15 11  7 6    6     	03/ 03/ 10/ FFS g  2 4  2 4  0 1 1  1  1     	06/2007. (	-03/10/2 -03/10/2 PTS 	007 (3A 007 (1G 002 3 3 4 4 4 4 4 4 4 4 4 4 4 4 4 4 4 4 4	) 3A) PIM  16 19  0 2  6 6           
GAME: 15 - 2005 at Co eason 995-96 996-97 997-98 998-99 998-99 999-2000 000-01 001-02 002-03 003-04 004-05 005-06	Iumbus	Oct. 5, 2 FIRST 6/ Oct. 5, 2 League WHL WHL WHL WHL NHL NHL Olympics WC NHL WC NHL WC NHL WC NHL WC NHL	0005 at [ IME AS 0005 at [ 63 71 34 63 71 34 63 71 34 63 71 81 6 7 80 9 77 6 9 77 6 9 77 82 9 77 77	Detroit A BLUE: Detroit A G 4 5 5 5 0 2 7 7 2 2 2 7 7 2 2 8 1 7 1 1 6 6 6 1 1	A 10 24 28 6 2 2 2 14 18 3 21 2 18 3 1 1 Did Not Pla 3 23 3 21	14 29 33 11 2 4 4 21 25 2 5 29 3 25 29 3 25 4 2 2 5 29 3 25 4 2 2 5 29 3 25 4 2 2 5 29 3 25 4 22 5 29 3 3 25 4 29 33 3 3 3 3 3 3 3 3 3 3 3 3 3 3 3 3 3	ASSISTS: POINTS: GAMES PLAYE 25 81 45 32 20 26 53 45 32 20 26 53 45 0 45 8 67 4 6 91	3 (5X) 3 (8X) D: 125 PLAYO GP  15 11  7 6      	03/ 03/ 10/ FFS G  2 4  2 4  0 1   1 	/06/2007- /06/2007- /25/2000- /25/2000- /25  0 5   	-03/10/2 -03/10/2 -01/21/2 PTS 6 6 6 6 6 6 6 6 6 	007 (3A 007 (1G 002 3 3 4 4 4 4 4 4 4 4 4 4 4 4 4 4 4 4 4	) 



NIE



2008-09: Played in a career-high 73 games and notched career highs in assists (27), points (30) and penalty minutes (35) ... Registered a four-game power play assist streak from Jan. 15-Jan. 21, marking a career-high assist streak and tying a career-high point streak ... Recorded 20 of his 27 assists on the power play ... Led all Blues defensemen with 30 points (3g, 27a), 29 of which came as a member of the Blues ... Ranked fourth on the team in assists (27), first with 20 power play assists and third with 20 power play points (0g, 20a) ... Registered a career-high 11 penalty minutes on Dec. 20 vs. Minnesota ... Scored his first goal as a Blue on Dec. 11 at Los Angeles ... Notched a pair of assists on Dec. 5 vs. Calgary, tying a career high ... Tallied his first point (assist) as a Blue on Nov. 30 at Atlanta ... Made his Blues debut on Nov. 26 at Colorado ... Played in 10 games for the Maple Leafs collecting one assist and six penalty minutes. Playoffs: Made his postseason debut on April 15 at Vancouver.

**CAREER: 2007-08:** Played 28 games for Toronto collecting six points (two goals, four assists) with 10 penalty minutes ... Missed first 37 games of the season due to knee injury from previous season ... Assigned to the Toronto Marlies (AHL) for conditioning December 19 ... Played two games for the Toronto Marlies registering a (+2) rating ... Recalled from the Toronto Marlies after conditioning assignment December 27 ... Skated in first game of season and played (19:16) December 27 at Philadelphia ... Sustained bruised knee January 5 vs. Philadelphia ... Returned to lineup after missing nine games due to injury January 29 vs. St. Louis ... Scored game-winning goal and first point of season February 2 vs. Ottawa ... Scored goal February 19 vs. Columbus ... Played a season-high (26:14) February 29 at Tampa Bay ... Played 100<sup>th</sup> career NHL game

March 1 at Washington ... Collected first two assists of season March 6 at Boston ... Sustained groin muscle tear March 18 at the New York Islanders and missed the final eight games of the season due to injury. 2006-07: Missed first 31 games of season due to injury ... Played five games for the Toronto Marlies (AHL) collecting six points (one goal, five assists) with four penalty minutes ... Scored first goal of season December 16 vs. the New York Rangers ... Registered a season-high four-game point-streak (one goal, three assists) March 17 - 24 ... Maple Leafs nominee for 2007 Bill Masterton Memorial Trophy, awarded for 'perseverance, sportsmanship and dedication to hockey' as voted by the local hockey writers. 2005-06: Played in the season opener for the Maple Leafs October 5 vs. Ottawa ... Scored his first career NHL goal November 8 vs. Washington ... Re-assigned to the Toronto Marlies November 9 ... Recalled from the Toronto Marlies November 28 ... Registered a seasonhigh two points (one goal, one assist) January 14 vs. Phoenix ... Missed the final 34 games of the season due to a concussion.

### **HOMETOWN:** Toronto, Ontario

**POSITION:** Defenseman SHOOTS: Left

### HEIGHT: 6-1 WEIGHT: 200

### BORN: 1-27-83, Toronto, Ontario

2004-05: Finished third on St. John's of the American Hockey League in plus/minus (+9) ... Finished third among team defensemen in goals (four-tie), fourth in assists (20) and fourth in points (24) ... Played his 100<sup>th</sup> career AHL game and scored the game-winning goal in overtime March 2 at Grand Rapids. 2003-04: Played two games for Toronto collecting one assist with two penalty minutes ... Recalled from St. John's January 17 Played his first game of the season January 20 vs. the New York Islanders ... Collected his only point (assist) of the season January 21 at Washington ... Re-assigned to St. John's January 28 ... Played 62 games for St. John's collecting 31 points (six goals, 25 assists) with 50 penalty minutes ... Finished fourth on the team in assists (25-tie) ... Finished first among team defensemen in points (31), first in assists (25) and second in goals (6) ... Played his first career AHL game October 11 at Manitoba ... Registered first career AHL point (assist) October 18 vs. Manitoba ... Scored first career AHL goal (game-winning goal in overtime) October 28 vs. Milwaukee. 2002-03: Played two games for Toronto collecting one assist ... Registered his first career NHL point (assist) in his first career NHL game October 23 vs. Phoenix ... Returned by Toronto to Erie of the Ontario Hockey League November 11 ... Finished second among Erie (OHL) defensemen in points (35).

JUNIOR CAREER: 2001-02: Named to the OHL Second All-Star Team ... Played for the OHL Western Conference All-Star Team at the 2002 Hershey Cup ... Finished first among Erie (OHL) defensemen in goals (13) ... Won the OHL Championship and played in Memorial Cup. 2000-01: Played in the OHL All-Star Game and CHL Top Prospects Game ... Finished first among team defensemen in goals (12). 1999-2000: Named Erie's Rookie of the Year.

INTERNATIONAL CAREER: Represented Canada at the 2003 World Junior Championship and won the Silver Medal ... Led the tournament in points (10-tie) and assists (9) ... Named to the tournament All-Star Team ... Represented Canada at the 2002 World Junior Championships and won the Silver Medal.

BACKGROUND: Favorite vacation spot is the Bahamas ... Favorite television show is Entourage ... Favorite band is U2.

TRANSACTIONS: Nov. 24, 2008 - Acquired from Toronto along with Alex Steen in exchange for Lee Stempniak ... June 23, 2001 - Toronto's first round selection, 17<sup>th</sup> overall in the 2001 Entry Draft.

-



### CAREER HIGHLIGHTS:

### MOST GOALS GAME: 1 – 15 Times – Last, Feb. 16, 2009 vs. N.Y. Rangers

MOST ASSISTS GAME: 2 – Eight Times – Last, March 10, 2009 vs. Dallas

MOST POINTS GAME: 2 – 10 Times – Last, March 15, 2009 vs. Minnesota

MOST PIM GAME: 11 – Dec. 20, 2008 vs. Minnesota MOST SHOTS GAME: 4 – Five Times – Last, March 6, 2009 at Tampa Bay

FIRST NHL GAME: Oct. 23, 2002 vs. Phoenix

FIRST NHL GOAL: Nov. 8, 2005 vs. Washington

FIRST GAME AS A BLUE: Nov. 26, 2008 at Colorado FIRST GOAL AS A BLUE:

Dec. 11, 2008 at Los Angeles

VERSUS TEAM	NHL GP	G	A	PTS	PIM
Anaheim	3	0	0	0	2
Atlanta	4	0	1	1	2 2 4
Boston	10	0	3	3	4
Buffalo	9	2	3 3 2 0	5	8
Calgary	5	0	2	2	0
Carolina	7	0	0	0	6
Chicago	5	0	2	2	2
Colorado	5 5	0	2 2 3 2 3	2 2	2 0 2
Columbus	7	1	3	4	2
Dallas	4	0	2	2	0
Detroit	7	0	3	2 3	4
Edmonton	6	0	1	1	2
Florida	7	1	2	3	0
Los Angeles	3	1	0	1	2
Minnesota	5	0	2	2	13
Montreal	7	1	2	3	2
Nashville	5	0	1	1	0
New Jersey	6	1	2	3	0
NY Islanders	7	1	3	4	0
NY Rangers	6	2 1	0	2	2 9
Ottawa	10	1	1	2 2	9
Philadelphia	7	2	2	4	10
Phoenix	5	1	2 2	3	2
Pittsburgh	7	0	0	0	2 2 0
St. Louis	3	0	0	0	0
San Jose	4	0	1	1	2
Tampa Bay	7	0	1	1	6
Toronto	0	0	0	0	0
Vancouver	7	0	4	4	2
Washington	6	1	2	3	
Total	174	15	47	62	86

### LONGEST PERSONAL STREAKS:

GOALS:	2 (1X)	04/05/2007-04/07/2007 (2G)
ASSISTS:	4 (1X)	01/15/2009-01/21/2009 (4A)
POINTS:	4 (2X)	01/15/2009-01/21/2009 (OG, 4A)
GAMES PLAYED:	63	11/26/2008-04/12/2009

CARE	ER STATS			REGULAR	SEASON			PLA	YOFFS			
Season	Club	League	GP	G	Α	PTS	PIM	GP	G	Α	PTS	PIM
1999-2000	Erie	OHL	52	4	18	22	12	13	2	4	6	9
2000-01	Erie	OHL	62	12	27	39	59	14	4	7	11	16
2001-02	Erie	OHL	60	13	27	40	49	21	7	10	17	20
	Erie	M-CUP	4	0	2	2	6	_	_	_		
	Canada	WJC	7	0	3	3	2	_	_	_	_	_
2002-03	Toronto	NHL	2	0	1	1	0	_	_	_	_	_
	Erie	OHL	35	14	21	35	12	_	_	_	_	_
	Canada	WJC	6	1	9	10	2	_	_	_	_	_
2003-04	Toronto	NHL	2	0	1	1	2	_	_	_	_	_
	St. John's	AHL	62	6	25	31	50	_	_	_	_	_
2004-05	St. John's	AHL	49	4	20	24	59	5	0	1	1	2
2005-06	Toronto	NHL	21	2	5	7	17	_	_	_	_	_
	Toronto	AHL	14	5	6	11	14	_	_	_	_	_
2006-07	Toronto	NHL	48	8	9	17	22	_	_	_	_	_
	Toronto	AHL	5	1	5	6	4	_	_	_	_	_
2007-08	Toronto	NHL	28	2	4	6	10	_	_	_	_	_
	Toronto	AHL	2	0	0	0	0	_	_	_	_	_
2008-09	Toronto	NHL	10	0	1	1	6	_	_	_	_	_
	St. Louis	NHL	63	3	26	29	29	4	0	0	0	2
NHL TOTALS			174	15	47	62	86	4	0	0	0	2
ST. LOUIS TO	ITALS		63	3	26	29	29	4	0	0	0	2



NIE



**2008-09:** Finished 25-11-2 with a 2.51 GAA, .909 SV% and a career-high six shutouts ... Set a career high with 25 wins ... Four of his shutouts came at home ... Was the starting goaltender in the Winter Classic for the third time (for Edmonton, Pittsburgh and Detroit). **Playoffs**: Played in one postseason game with Detroit.

CAREER: 2007-08: Appeared in 33 games for the Penguins ... Recalled on an emergency basis from Scranton/Wilkes-Barre 12/6/07 ... Compiled an 18-8-5 record with a 2.51 GAA and two shutouts for Pittsburgh ... Finished second among NHL goaltenders with a .923 SV% ... Made a career-high 50 saves in a 4-2 victory over the NY Islanders 2/26 ... Won eight consecutive games for Pittsburgh from 12/20 - 1/10 ... Was the winning goaltender at the Winter Classic in Buffalo, stopping 36 shots in regulation and 2 of 3 shootout attempts (2-1 SO victory) ... Appeared in 18 games for Scranton/Wilkes-Barre of the AHL, posting an 11-7 record with a 2.21 GAA, a .919 SV% and 2 shutouts. 2006-07: Finished with a 2-3-2 record and 3.30 GAA in 11 appearances with Columbus ... Traded to Buffalo for a 5<sup>th</sup> round draft pick and posted a 1-2-0 record in five appearances ... Made a then career high 42 saves in a 5-3 victory over Florida to earn his first win in his first start with the Sahres. 2005-06: Had an 8-5-1 record and a 2.80 GAA in 18 appearances with the Edmonton Oilers ... Appeared in 3 games with the AHL's Hamilton Bulldogs (1-2-0, 3.17 GAA, .907 SV%) and two games with the AHL's Hartford Wolfpack (1-0-1, 2.31 GAA, .932 SV%). Playoffs: Made his NHL postseason debut. 2004-05: Played 11 regular season games for Wolfsburg in Germany ... Posted a 1.59 GAA in 7 postseason games for Wolfsburg. 2003-04: Played in 38 games for Edmonton posting a 17-14-4 record with a 2.42 GAA and a .912 SV% ... Recorded his first NHL shutout 11/13/03 in a 2-0 win at Minnesota. 2002-03: Appeared in 38 games for Hamilton of the AHL ... Posted a 19-13-3 record ... Played in 17 postseason games for Hamilton ... Finished with a 9-6 postseason record and a 2.23 GAA helping lead the Bulldogs to the AHL Calder Cup Finals ... Posted a team record .933 postseason SV%. 2001-02: Signed as a free agent by Edmonton 4/18/01 ... Appeared in four games with the Oilers ... Made his NHL debut vs. Toronto on 10/16/01 ... Posted a 2-0-0 record with Edmonton along with a 1.63 GAA and .939 SV% ... Notched his first NHL victory on 10/20/01 as the Oilers defeated the Florida Panthers 6-2 ... Appeared in 38 games with the Hamilton Bulldogs of the AHL, posting a 13-12-8 record, 2.61 GAA, .916 SV% and one shutout.

### **HOMETOWN:** Readfield, Maine

**POSITION:** Goaltender **CATCHES:** Left

HEIGHT: 6-1 WEIGHT: 190

### BORN: 3-30-76, Eagle River, Alaska

COLLEGE CAREER: Spent three season (1998-2001) at the University of New Hampshire and established school records in wins (57), GAA (2.17), SV% (.915) and games played (93). 2000-01: Led Hockey East with a 2.05 GAA ... Named team captain, the first goaltender in 40 years to do so at UNH ... Was a NCAA East First Team All-American ... Hockey East First Team All-Star ... Co-recipient (with Brian Gionta) of the Walter Brown Award as the top American-born college hockey player in New England ... Hobey Baker Award Finalist. 1999-2000: Posted a 22-8-6 record with a 2.49 GAA and two shutouts in 37 games ... Set career highs in wins and games played ... Named Hockey East Player of the Year ... Named NCAA Second Team All-American. 1998-99: Had an 18-3-1 record with a 1.84 GAA in 22 games ... Set a career high in GAA ... Named to Hockey East All-Freshman Team and Hockey East Second All-Star Team.

JUNIOR CAREER: Went 47-19-4 and had a 3.02 GAA and two shutouts in 60 games spanning two seasons with Green Bay of the United States Hockey League. 1996-97: Went 19-7-1 with a 3.21 GAA and one shutout in 30 games ... Was 8-9 with a 3.43 GAA and one shutout in 17 playoff games. 1995-96: Had a 28-12-3 record with a 2.85 GAA and one shutout in 30 games and named to the USHL's Second All-Star Team.

### **INTERNATIONAL CAREER:**

Represented the United States at the 2004 and 2005 World Championships ... Won a gold medal in 2004 and named the tournament's Outstanding Goaltender after posting a 4-0-1 record with a 2.00 GAA, .934 save percentage and one shutout.

BACKGROUND: Nickname is "Conks" ... Enjoys hunting, fishing, golf and flying a Super Cub, a two-seat plane ... First job was working in a veterinarian's office ... Favorite movie is The Usual Suspects ... Favorite actor is Robert Duvall ... Favorite sports teams are the Green Bay Packers and Boston Red Sox ... Ty and his wife, Erika, have a daughter, Maggie and son, Chase.

**TRANSACTIONS:** July 1, 2009 - Signed by St. Louis as a free agent ... July 1, 2008 - Signed by Detroit as a free agent ... July 19, 2007 - Signed by Pittsburgh as a free agent ... Feb. 27, 2007 - Traded to Buffalo by Columbus for Buffalo's 5<sup>th</sup> round draft choice in 2007 ... July 6, 2006 -Signed by Columbus as a free agent ... April 18, 2001 - Signed by Edmonton as a free agent.

•



	IGHL	

MOST SHOTS FACED GAME: 52 - Feb. 26, 2008 at N.Y. Islanders

FIRST NHL WIN: Oct. 20, 2001 vs. Florida

FIRST NHL GAME:

FIRST NHL SHUTOUT: Nov. 13, 2003 at Minnesota

Oct. 16, 2001 vs. Toronto

TEAM	62	W	L	1/01	20	GA	GAA
Anaheim	3	3	0	0	0	5	1.66
Atlanta	3	1	1	1	0	7	2.51
Boston	6	2	4	0	0	18	3.67
Buffalo	6	6	0	0	1	7	1.15
Calgary	6	3	2	1	0	17	3.17
Carolina	2	2 7	0	0	0	2	1.00
Chicago	9		1	0	2	20	2.39
Colorado	9	3	4	1	0	26	3.28
Columbus	6	3	0	2	1	12	2.20
Dallas	6	1	2	0	0	13	2.54
Detroit	3	0	1	0	0	5	4.11
Edmonton	4	3	1	0	1	10	2.50
Florida	7	6	0	0	1	11	1.65
Los Angeles	6	5	1	0	1	12	2.01
Minnesota	10	1	4	2	1	16	2.20
Montreal	4	1	3	0	0	14	3.54
Nashville	10	4	3	1	0	26	3.18
New Jersey	3	1	0	2	0	7	2.27
NY Islanders	4	2	2	0	0	12	3.01
NY Rangers	3	2	1	0	0	10	3.33
Ottawa	4	1	2	1	0	14	3.89
Philadelphia	4	1	2	0	0	14	4.24
Phoenix	2	1	1	0	0	7	3.41
Pittsburgh	2	2 3	0	0	1	3	1.50
St. Louis	5		1	0	0	12	2.79
San Jose	7	3	2	2	1	12	1.68
Tampa Bay	2	1	1	0	0	4	2.00
Toronto	6	2	1	0	0	8	1.80
Vancouver	4	2	2	0	0	11	3.28
Washington	3	1	1	1	0	8	3.04
Total	149	73	43	14	10	343	2.58

ı

02 T/\T

G۸ GAA

VERSUS NHL

### LONGEST PERSONAL STREAKS:

WIN STREAK: 9 - Dec. 20, 2007-Jan. 10, 2008 TEAM POINT STREAK: 11 - (10-0-1) Dec. 20, 2007 - Jan. 14, 2008 SHUTOUT SEQUENCE: 122:58 - Jan. 3, 2008 - Jan. 8, 2008

CARE	EER STA	TS			REG	ULAR S	EASON				PLA	OFFS/					
Season	Club	League	GP	W	L	0/T	MIN	GA	SO	AVG	GP	W	L	MIN	GA	SO	AVG
1995-96	Green Bay	USHL	30	_	_	_	1727	82	1	2.85	_	_	_	_	_	_	_
1996-97	Green Bay	USHL	30	19	7	1	1609	86	1	3.21	17	8	9	980	56	1	3.43
1997-98	New Hampshire	NCAA						Did	Not Play	– Transf	erred Co	lleges					
1998-99	New Hampshire	NCAA	22	18	3	1	1338	41	0	1.84	_	_	_		_	_	
1999-2000	) New Hampshire	NCAA	37	22	8	6	2194	91	2	2.49	_	_	_		_	_	
2000-01	New Hampshire	NCAA	34	17	12	5	2048	70	5	2.05	_	_	_	_	_	_	_
2001-02	Edmonton	NHL	4	2	0	0	148	4	0	1.62	_	_	_	_	_	_	_
	Hamilton	AHL	37	13	12	8	2043	89	1	2.61	7	4	2	416	18	0	2.60
2002-03	Hamilton	AHL	38	19	13	3	2140	91	4	2.55	17	9	6	1024	38	1	2.23
2003-04	Edmonton	NHL	38	17	14	4	2086	84	1	2.42	_	_	_		_	_	_
2004-05	Wolfsburg	DEL	11	_	_	_	623	31	0	2.99	7	_	_	414	11	2	1.59
2005-06	Edmonton	NHL	18	8	5	1	922	43	1	2.80	1	0	1	6	1	0	10.00
	Hamilton	AHL	3	1	2	0	152	8	0	3.17	_	_	_	_	_	_	_
	Hartford	AHL	2	1	0	1	130	5	0	2.31	_	_	_		_	_	
2006-07	Columbus	NHL	11	2	3	2	491	27	0	3.30	_	_	_	_	_	_	_
	Buffalo	NHL	5	1	2	0	227	13	0	3.44							
	Syracuse	AHL	19	3	12	3	1085	60	0	3.32	_	_	_		_	_	
2007-08	Pittsburgh	NHL	33	18	8	5	1866	78	1	2.51	—	—	_	—	_	_	_
	Wilkes-Barre	AHL	18	11	7	0	1058	39	2	2.21	_	_	_	_	_	_	_
2008-09	Detroit	NHL	40	25	11	2	2246	94	6	2.51	1	0	0	20	0	0	0.00
NHL TOTAL	.S		149	73	43	14	7986	343	10	2.58	2	0	1	26	1	0	2.38



TRIDITES



**2008-09**: Ranked second on the team with 148 PIM and second among NHL rookies ... Posted a career-high 19 penalty minutes on Jan. 13 at Calgary ... Posted a career-high three-game point streak from Dec. 6-10, collecting six points (5g. 1a) over the span ... Recorded his first career hat trick on Dec. 8 vs. Nashville becoming the first Blues rookie to record a hat trick since Vitali Prokhorov completed the task on Oct. 31, 1992 vs. Philadelphia ... Notched a career-high four points (3g, 1a) on Dec. 8 vs. Nashville ... Scored the game-winning goal in two consecutive games from Dec. 6-8, becoming the first rookie in franchise history to score the game-winning goal in two consecutive team games ... Notched his first goal as a Blue on Dec. 6 vs. Phoenix ... Tallied his first point (assist) as a Blue on Nov. 30 at Atlanta ... Made his Blues debut on Nov. 21 vs. Anaheim, becoming the third father-son combination to play for St. Louis (Father Mike Crombeen played for the Blues from 1978-1983). Playoffs: Made his Blues playoff debut on April 15 at Vancouver.

**CAREER: 2007-08:** Spent most of the season with the Iowa Stars (AHL), appearing in 65 games with 14 goals and 14 assists and a team-high 158 penalty minutes ... Was named Iowa's "Most Improved Player" ... Was recalled by Dallas in January and made his NHL debut on Jan. 19 vs. Columbus ... Returned to Iowa after three January NHL games and returned to Dallas for the remainder of the season on March 24 ... Posted his first career NHL point with an assist on March 29 at Los Angeles. **Playoffs:** Made his NHL playoff debut in Game One of the first round at Anaheim on April 10.

MINOR CAREER: 2006-07: Split the season between Assat Pori of the Finnish Elite league and Idaho of the ECHL ... Placed second on Assat Pori in penalty minutes (152) and third in goals (13) ... Returned to North America in the spring and joined Idaho ... Was a member of the 2007 Kelly Cup

### **HOMETOWN:** Springwater, Ontario

**POSITION:** Right Wing **SHOOTS:** Right

HEIGHT: 6-2 WEIGHT: 210

### BORN: 7-10-85, Denver, Colorado

champion Idaho Steelheads (ECHL), posting 10 points (5-5-10) in 22 playoff outings ... Spent the 2005-06 season mainly in Iowa (52 games, 5-7-12 points), but also had an eight-game stint in Idaho (5-3-8 points).

JUNIOR CAREER: Played four seasons with the Barrie Colts (OHL), captaining the club in 2004-05 ... Named to the OHL All-Star Team that played against the Russian Selects in 2003 and 2004 ... Played for the Eastern Conference in the 2003-04 OHL All-Star Game.

### **INTERNATIONAL CAREER:**

Played for the gold medal-winning Canadian Under-18 team at the 2003 Worlds.

BACKGROUND: Nickname is "Beener" ... First name is Brandon ... Married wife, Janet, on Aug. 16, 2008 in Huntsville, Ontario ... Lists Old School as his favorite movie ... Lists getting to play in the Stanley Cup Playoffs with the Blues in 2009 as his most memorable moment in hockey ... Hockey idol growing up was Cam Neely ... Put on his first pair of skates at age 3 ... Is involved with Juvenile Diabetes Association ... First job was as a dishwasher ... Says if he was not playing hockey he would be in financial advising work ... Has a Chesapeake Bay Retriever named Dudley ... Lists Will Ferrell as his favorite actor ... Favorite meal is steak and mashed potatoes ... His father Mike Crombeen played for the Blues from 1978-1983 and scored one of the biggest goals in Blues history when he netted a series clinching double overtime goal against Pittsburgh in the first round of the 1981 playoffs.

TRANSACTIONS: Nov. 18, 2008 -Claimed on waivers by St. Louis ... June 21, 2003 -Dallas' second round selection, 54<sup>th</sup> overall in the 2003 Entry Draft.



### CAREER HIGHLIGHTS:

MOST GOALS GAME: 3 - Dec. 8, 2008 vs. Nashville

▼

MOST ASSISTS GAME: 1 – 12 Times – Last, March 28, 2009 vs. Columbus

MOST POINTS GAME: 4 – Dec. 8, 2008 vs. Nashville

MOST PIM GAME: 19 – Jan. 13, 2009 at Calgary MOST SHOTS GAME: 5 - Twice - Last, Jan. 9, 2009 at Vancouver

CAREER PENALTY SHOTS: None

FIRST NHL GAME: Jan. 19, 2008 vs. Columbus

FIRST NHL GOAL: Oct. 15, 2008 vs. Nashville

FIRST GAME AS A BLUE:


Nov. 21, 2008 vs. Anaheim

FIRST GAME AS A BLUE: Dec. 6, 2008 vs. Phoenix

VERSUS TEAM		G	A	PTS	PIM
ILAM	۵P	u	A	612	PIW
Anaheim	6	1	0	1	15
Atlanta	1	0	1	1	5
Boston	3	0	0	0	9
Buffalo	0	0	0	0	0
Calgary	4	0	1	1	25
Carolina	1	0	0	0	0
Chicago	5	0	0	0	9
Colorado	5	0	1	1	12
Columbus	9	1	2	3	19
Dallas	3	0	0	0	4
Detroit	5	0	0	0	0
Edmonton	4	0	0	0	4
Florida	1	0	0	0	0
Los Angeles	4	0	1	1	4
Minnesota	5	0	0	0	7
Montreal	0	0	0	0	0
Nashville	7	3	3	6	7
New Jersey	2	0	0	0	5
NY Islanders	1	0	0	0	0
NY Rangers	2	1	1	2	4
Ottawa	1	0	0	0	0
Philadelphia	1	0	0	0	4
Phoenix	5	3	1	4	16
Pittsburgh	0	0	0	0	0
St. Louis	1	0	0	0	0
San Jose	6	1	0	1	32
Tampa Bay	1	0	0	0	0
Toronto	0	0	0	0	0
Vancouver	4	1	0	1	4
Washington	2	1	1	2	2
Total	89	12	12	24	187

LONGEST PERSONAL STREAKS:										
GOALS:	3 (1X)	12/06/2008-12/10/2008 (5G)								
ASSISTS:	2 (1X)	10/18/2008-10/20/2008 (2A)								
POINTS:	3 (1X)	12/06/2008-12/10/2008 (5G, 1A)								
GAMES PLAYED:	66	11/21/2008-04/12/2009								

CARE	ER STATS			REGULAR	SEASON			PLA	YOFFS			
Season	Club	League	GP	G	Α	PTS	PIM	GP	G	Α	PTS	PIM
2001-02	Barrie	OHL	60	12	13	25	118	20	1	1	2	31
2002-03	Barrie	OHL	63	22	24	46	133	6	1	0	1	8
2003-04	Barrie	OHL	62	21	29	50	154	12	5	7	12	35
2004-05	Barrie	OHL	63	31	18	49	111	6	2	4	6	35
2005-06	lowa	AHL	52	5	7	12	97	5	1	0	1	9
	Idaho	ECHL	8	5	3	8	5	_	_	_	_	_
2006-07	Assat Pori	FIN	55	13	9	22	152	_	_	_	_	_
	Idaho	ECHL	13	7	4	11	43	22	5	5	10	45
2007-08	Dallas	NHL	8	0	2	2	39	5	0	0	0	0
	lowa	AHL	65	14	14	28	158	_	_	_	_	_
2008-09	Dallas	NHL	15	1	4	5	26	_	_	_	_	_
	St. Louis	NHL	66	11	6	17	122	4	0	0	0	12
NHL TOTALS	5		89	12	12	24	187	9	0	0	0	12
ST. LOUIS T	OTALS		66	11	6	17	122	4	0	0	0	12



SAN 15

**COCB-OS:** Ranked second in the NHL with 359:57 of shorthanded time ... Blocked nine shots on March 17 at Edmonton and posted at least one blocked shot in 70 of his 82 games ... Was one of four Blues to play in all 82 games ... Recorded a plus-3 rating on April 7 at Phoenix ... Posted a career-high 31:50 of ice time on Jan. 2 at Carolina ... Registered a 4-game assist streak (4A) from Dec. 30-Jan. 9, tying a career-high ... Recorded his 600th career penalty minute on Dec. 10 at Anaheim. **Playoffs:** Played in four games, recording one assist and five penalty minutes.

CAREER: 2007-08: Ranked third on the team with 93 penalty minutes ... Recorded his 500th career NHL penalty minute on Dec. 20 vs. Detroit ... Skated in his 300th career NHL game on March 18 at Montreal. 2006-07: Collected career highs in points (27) and assists (24), skating in 70 games ... Ranked first on the team with a plus-20 rating and 98 hits ... Ranked third on the team with 133 blocked shots ... Ranked third on the team, averaging 21:29 minutes of icetime ... Ranked second on the team with 82 penalty minutes ... Recorded his 400<sup>th</sup> career NHL penalty minute on Nov. 25 vs. Phoenix ... Played in his 200<sup>th</sup> career NHL game on Jan. 30 vs. Minnesota ... Posted a career high four-game point streak (0g, 4a) from Feb. 16-25 ... Tied a career high with three points in a game (3a) on March 29 vs. Edmonton ... Missed 11 games due to injury. 2005-06: Named assistant captain for the 2005-06 season ... Ranked first on the team with 156 penalty minutes ... Tallied his first career overtime game-winning goal on Feb. 4 vs. Dallas ... Scored his first career multi-goal game on Nov. 26 vs. Columbus ... Collected his 300<sup>th</sup> career NHL penalty minute on Jan. 4 vs. Nashville ... Skated in his 100<sup>th</sup> career NHL game on Oct. 15 vs.

Nashville ... Suffered a broken jaw on March 20 at Nashville missing the final 16 games of the regular season ... Missed 19 games due to injury. 2004-05: Played in 28 games with the Missouri River Otters of the United Hockey League, collecting 20 points (3g, 17a) along with 61 penalty minutes ... Ranked third on the team among defensemen with 20 points (3g. 17a) ... Finished third on the team with a plus-10 ranking. 2003-04: Missed the majority of the season with a separated shoulder, only appearing in 15 games ... Registered three points (1g, 2a) along with 41 penalty minutes ... Notched his 200th career penalty minute on Oct. 16 at Nashville, while recording a career-high 20 penalty minutes. 2002-03: Was awarded the NHL's Calder Memorial Trophy (National Hockey League's most outstanding rookie), becoming the first Blue in franchise history to capture the award ... Was named to the 2002-03 NHL All-Rookie Team, becoming the fourth Blue to be named ... Was the only NHL rookie and Blues' player to skate in all 82 games ... Led all rookies in average ice-time, playing 20:04 per game ... Finished first on the team and was second among NHL rookies, posting a plus-23 rating ... Ranked first among NHL defensemen,

### **HOMETOWN: St. Louis, Missouri**

**POSITION:** Defenseman SHOOTS: Left

HEIGHT: 6-0 WEIGHT: 210

### BORN: 3-5-81, Trail, British Columbia

eighth in the NHL and second on the team with 190 penalty minutes ... Was tied for 11th among NHL rookies with 16 assists ... Recorded a career-high three assists while posting a plus-four rating on Feb. 17 vs. Calgary ... Notched a careerhigh 19 penalty minutes on March 29 vs. Detroit ... Recorded his first career NHL goal on Nov. 3 at the N.Y. Rangers ... Tallied his first career multi-point game, notching a goal and an assist on Dec. 8 at Detroit ... Assisted on the game-winning goal in overtime on Oct. 26 at Calgary. Playoffs: Skated in all seven post season contests, recording 14 penalty minutes, tying him for second on the team. 2001-02: Was recalled on April 13 and made his NHL debut on April 14 at Detroit ... Spent the season with Worcester prior to his recall ... Named to the 2001-02 AHL All-Rookie Team ... Was named Worcester's Rookie of the Year ... Skated in 75 games, collecting 14 points (2g, 12a) and 266 penalty minutes ... His 266 penalty minutes ranked first on the club ... Tied for first on the team appearing in 75 games ... Tied for third on the club posting a plus-22 rating. Playoffs: Recalled by St. Louis for the playoffs, making his postseason debut on May 11 at Detroit.


JUNIOR CAREER: Played four seasons with the Regina Pats of the Western Hockey League, collecting 139 points (28g, 111a) and 796 penalty minutes. ... Was named to the 2000 WHL East Second All-Star Team ... Ranked third on the team in penalty minutes during the 1999-2000 season, registering 175 penalty minutes ... Led the team with 259 penalty minutes during the 1998-99 season ... Ranked second on Regina, recording 224 penalty minutes in his rookie season with Regina ... Named the youngest captain in Regina Pats history.

INTERNATIONAL CAREER: Made his international debut with Team Canada at the 2007 World Championships, capturing the gold medal ... Recorded two assists and six penalty minutes in nine games played.

BACKGROUND: Nickname is "Jacks" ... His ultimate golf foursome is Bobby Orr, Ray Bourque and Dan Hinote ... His ultimate dead golf foursome would be Chris Farley, John Candy and Joe C ... Put on his first pair of skates at age two ... Is a baseball and football fan ... Favorite movie is "Hangover" and "Dumb and Dumber" ... Favorite band is the Dave Matthews Band ... Most memorable hockey moment was playing his first NHL season in 2002-03 ... Wife, Jenny ... Barret and Jenny founded "Barret's Buddies", a program associated with Stray Rescue to help neglected and abused animals.

TRANSACTIONS: June 26, 1999 - St. Louis' first choice, 17th overall.

•



### CAREER HIGHLIGHTS:

MOST GOALS GAME: 2 - Nov. 26, 2005 vs. Columbus
MOST ASSISTS GAME: 3 – Twice – Last, March 29,

2007 vs. Edmonton

**MOST POINTS** GAME: 3 - Twice - Last, March 29, 2007 vs. Edmonton

MOST PIM GAME: 22 - April 5, 2007 at Nashville

GAME: 5 - Twice - Last, Jan. 30, 2007

MOST SHOTS

vs. Minnesota

FIRST NHL GOAL: Nov. 3, 2002 at NY Rangers FIRST GAME AS A BLUE: April 14, 2002 at Detroit FIRST GOAL AS A BLUE: Nov. 3, 2002 at NY Rangers

NONE FIRST NHL GAME: April 14, 2002 at Detroit

CAREER PENALTY SHOTS:

					PIM
Anaheim	19	0	3	3	47
Atlanta	5	2 0	0	2 0	8
Boston	5 5 5	0	0		11
Buffalo	5	0	0	0	6
Calgary	18	0	9	9	25
Carolina	6	0	1	1 7	2
Chicago	31	1	6		33
Colorado	17	0	0	0	39
Columbus	33	2 1	10	12	69
Dallas	19		4	5	31
Detroit	30	2	7	9	67
Edmonton	19		5	6	28
Florida	6	0	1	1	0
Los Angeles	21	1	4	5	37
Minnesota	20	0	2	2	8
Montreal	4	0	0	0	2
Nashville	33	1	6	7	84
New Jersey	5 5	0	3	3	5
NY Islanders	5	0	0	0	4
NY Rangers	5 4	1	1	2 2	8
Ottawa		1	1	2	12
Philadelphia	5	0	0	0	4
Phoenix	20	1	1	2 1	27
Pittsburgh	4	1	0		2
St. Louis	0	0	0	0	0
San Jose	19	1	4	5	54
Tampa Bay	4	0	1	1	0
Toronto	4	0	0	0	4
Vancouver	20	1	7	8	27
Washington	5	0	3	3	4
Total	391	17	79	96	648

VERSUS NHL

### LONGEST PERSONAL STREAKS:

GOALS:	1 (13X)	02/19/2008 (1G)
ASSISTS:	4 (2X)	12/30/2008-01/09/2009 (4A)
POINTS:	4 (2X)	12/30/2008-01/09/2009 (4A)
GAMES PLAYED:	126	01/05/2008-04/12/2009

CARE	ER STATS			REG	ULAR SEA	SON				PLAYOFFS		
Season	Club	League	GP	G	Α	PTS	PIM	GP	G	A	PTS	PIM
1997-98	Regina	WHL	68	2	11	13	224	_	_	_	_	_
1998-99	Regina	WHL	70	8	36	44	259	_	_	_	_	_
1999-2000	Regina	WHL	53	9	37	46	175	_	_	_	_	_
2000-01	Regina	WHL	43	9	27	36	138	_	_	_	_	_
2001-02	St. Louis	NHL	1	0	0	0	0	1	0	0	0	2
	Worcester	AHL	75	2	12	14	266	3	0	1	1	4
2002-03	St. Louis	NHL	82	3	16	19	190	7	0	0	0	14
2003-04	St. Louis	NHL	15	1	2	3	41	_	_	_	_	_
2004-05	Missouri River Otters	UHL	28	3	17	20	61	3	0	0	0	4
2005-06	St. Louis	NHL	63	4	6	10	156	_	_	_	_	_
2006-07	St. Louis	NHL	70	3	24	27	82	_	_	_	_	_
	Peoria	AHL	1	0	0	0	0	_			_	
	Canada	WC	9	0	2	2	6	_	_	_	_	_
2007-08	St. Louis	NHL	78	2	14	16	93	_	_	_	_	_
2008-09	St. Louis	NHL	82	4	17	21	86	4	0	1	1	5
NHL TOTALS			391	17	79	96	648	12	0	1	1	21
ST. LOUIS TO	ITALS		391	17	79	96	648	12	0	1	1	21



TROVESS




**HOMETOWN:** Eureka, Missouri

**POSITION:** Right Wing **SHOOTS:** Right

HEIGHT: 6-0 WEIGHT: 215

BORN: 4-15-84, St. Louis, Missouri



**2008-09:** Ranked 3rd on the team with 131 PIM ... Recorded his 100th penalty minute as a member of the Blues on Jan. 17 vs. Chicago ... Notched his first goal as a Blue on Jan. 15 vs. Colorado ... Registered his 300th career PIM on Jan. 13 at Calgary. **Playoffs:** Made his Blues postseason debut on April 19 vs. Vancouver.

CAREER: 2007-08: Was acquired by St. Louis from New Jersey in exchange for Bryce Salvador on Feb. 26, 2008 ... Became the first St. Louis-born player to play for the Blues when he made his debut with the club on Feb. 28 vs. Phoenix ... Skated in his 100th career NHL game on March 15 at Anaheim ... Recorded his first career NHL assist and point as a Blue on March 10 at Calgary. 2006-07: Played in 48 games with New Jersey and nine games with Lowell (AHL) ... Scored his first career NHL goal (point) on Feb. 24 vs. Washington (Brent Johnson) ... Led the team with 114 penalty minutes ... Registered one assist and 29 penalty minutes in nine games with Lowell ... 2005-06: Made his NHL debut on Nov. 5 at New York Rangers ... Played in 47 NHL and 26 AHL games during his second professional season ... Tied for first on the team with 91 penalty minutes ... Played in 26 games for Albany (AHL), recording four points (1g, 3a) along with 117 penalty minutes which ranked fourth on the club. Playoffs: Made his playoff debut and skated in all nine of the Devils' playoff games.


MINOR CAREER: 2004-05: Appeared in 70 AHL games during his first professional season with the Albany River Rats (AHL) ... Led the team with 337 penalty minutes.

JUNIOR CAREER: Played junior hockey with the 5t. Louis Sting (NAHL) in 2000-01. Windsor (OHL) in 2001-02 through 2003-04 and Guelph (OHL) in 2003-04 ... Finished the 2003-04 season with Ontario Hockey League Champion Guelph Storm ... Registered six points (3g, 3a) and 49 penalty minutes in 22 postseason games that season ... Represented the Storm at the 2004 Memorial Cup in Kelowna, B.C. and tallied 19 penalty minutes in three games.

BACKGROUND: Spends the offseason in Eureka, MO ... Lists Top Gun as his favorite movie and Seinfeld as his favorite TV show ... Enjoys listening to heavy metal music while working out and preparing for games ... Hobbies include boxing and working out ... Favorite NFL team is the Rams ... First job was moving cars for a local dealership.

TRANSACTIONS: Feb. 26, 2008 - Acquired by St. Louis from New Jersey in exchange for Bryce Salvador ... June 23, 2002 - New Jersey's fourth round selection, 117th overall.

•



### CAREER HIGHLIGHTS:

MOST GOALS GAME: 1 – Twice – Last, Jan. 15, 2009 vs. Colorado

MOST ASSISTS GAME: 1 – Four Times – Last, Dec. 20, 2008 vs. Minnesota

MOST POINTS GAME: 1 – Six Times – Last, Jan. 15, 2009 vs. Colorado

MOST PIM GAME: 17 – March 28, 2006 at Ottawa

MOST SHOTS GAME: 2 – 12 Times – Last, Feb. 26, 2009 at Dallas CAREER PENALTY SHOTS: NONE FIRST NHL GAME: Nov. 5, 2005 at NY Rangers FIRST NHL GOAL: Feb. 24, 2007 vs. Washington FIRST GAME AS A BLUE: Feb. 28, 2008 vs. Phoenix


FIRST GOAL AS A BLUE: Jan. 15, 2009 vs. Colorado

Jan. 13, 2003 V3. 00101000

VERSUS	NHL				
TEAM	GP	G	Α	PTS	PIM
Anaheim	6	0	0	0	17
Atlanta	3	0	0	0	7
Boston	4	0	0	0	0
Buffalo	4	0	0	0	10
Calgary	5	0	1	1	24
Carolina	6	0	0	0	15
Chicago	9	0	0	0	27
Colorado	3	1	0	1	2
Columbus	6	0	0	0	12
Dallas	4	0	0	0	7
Detroit	2	0	0	0	7
Edmonton	4	0	0	0	9
Florida	6	0	0	0	23
Los Angeles	2 2 5	0	1	1	7
Minnesota	2	0	1	1	2
Montreal	5	0	1	1	12
Nashville	10	0	0	0	18
New Jersey	1	0	0	0	0
NY Islanders	14	0	0	0	35
NY Rangers	12	0	0	0	20
Ottawa	6	0	0	0	31
Philadelphia	8	0	0	0	10
Phoenix	4	0	0	0	4
Pittsburgh	11	0	0	0	10
St. Louis	1	0	0	0	5
San Jose	3	0	0	0	5 2
Tampa Bay	4	0	0	0	
Toronto	9	0	0	0	26
Vancouver	3	0	0	0	0
Washington	6	1	0	1	7
Total	163	2	4	6	354

LONGEST	PER	SONAL STREAKS:
GOALS:	1 (2X)	01/15/2009 (1G)
ASSISTS:	1 (4X)	12/20/2008 (1A)
POINTS:	1 (6X)	01/15/2009 (1G, 0A)
GAMES PLAYED:	25	01/09/2006-03/19/2006

CARE	ER STATS			REGULAR SEASON				PLAYOFFS				
Season	Club	League	GP	G	Α	PTS	PIM	GP	G	A	PTS	PIM
2000-01	St. Louis	NAHL	45	1	2	3	244	_	_	_	_	
2001-02	Windsor	OHL	64	5	17	22	268	10	0	0	0	13
2002-03	Windsor	OHL	50	1	12	13	211	7	0	1	1	22
2003-04	Windsor	OHL	35	4	9	13	144	_	_	_	_	_
	Guelph	OHL	29	7	4	11	125	22	3	3	6	49
2004-05	Albany	AHL	70	1	3	4	337	_	_	_	_	_
2005-06	New Jersey	NHL	47	0	0	0	91	9	0	0	0	26
	Albany	AHL	26	1	3	4	117	_	_	_	_	_
2006-07	New Jersey	NHL	48	1	0	1	114	_	_	_	_	_
	Lowell	AHL	9	0	1	1	29	_	_	_	_	_
2007-08	St. Louis	NHL	12	0	1	1	18	_	_	_	_	_
	Lowell	AHL	3	0	0	0	4	_				_
2008-09	St. Louis	NHL	56	1	3	4	131	1	0	0	0	0
NHL TOTALS			163	2	4	6	354	10	0	0	0	26
ST. LOUIS TO	ITALS		68	1	4	5	149	1	0	0	0	0



RDIES

**2008-09:** Sidelined for the season due to injury.

CAREER: 2007-08: Made his NHL debut, while recording his first career NHL point (assist) on Oct. 4 at Phoenix ... Posted his first career goal (game-winner) on Oct. 6 at Los Angeles ... Represented the Western Conference at the 2008 NHL Young Guns Game ... Ranked seventh among all NHL rookies with 28 assists ... Was tied for fourth among all NHL rookies with 4 power play goals ... Was tied for sixth among all NHL rookies with 14 power play assists ... Finished ninth among all NHL rookies with three game-winning goals ... Was first among all Blues defenseman with 33 points (5g. 28a) and five goals ... Missed 10 games due to injury. 2006-07: Played the season with the Minnesota Golden Gophers, leading them to the WCHA Regular Season and WCHA Final Five Championships ... He recorded 24 points (four goals, 20 assists) in 41 games played, while being named to the WCHA All-Rookie Team ... He led all WCHA rookie blue-liners in scoring while ranking third on Minnesota in scoring among defensemen. 2005-06: Tallied 49 points (16g, 33a) along with 88 penalty minutes with the U.S. National Under-18 team ... Became the first player in Blues history to be drafted 1st overall by St. Louis ... 2004-05: Collected 26 points (11g, 15a) in 57 games for the U.S. National Under-17 and 18 team.

### **INTERNATIONAL CAREER:**

Appeared in seven games for Team USA at the World Championships, collecting a pair of assists along with four penalty minutes ... He represented the United States at the 2007 World Junior Championships, recording 10 points (four goals, six assists) in seven games while being named the best defenseman of the tournament, becoming only the second U.S. player in tournament history to receive the honor ... Played in seven games at the 2006 World Junior Championships

### **HOMETOWN:** Bloomington, Minnesota

**POSITION:** Defenseman **SHOOTS:** Right

HEIGHT: 6-4 WEIGHT: 236

Π


BORN: 3-21-88, Bloomington, Minnesota

for Team USA, notching four points (1g, 3a) along with 18 penalty minutes ... Won a gold medal for the second consecutive year for Team USA at the 2006 World Under-18 Championships, notching 10 points (4g, 6a) and 27 penalty minutes ... Won the gold medal for Team USA at the 2005 World Under-18 Championships ... Played for Team USA at the 2005 Four Nations Cup, recording four points (1g, 3a).

**BACKGROUND:** His ultimate dead golf foursome would be his Grandma, his great uncle, and JFK ... His ultimate golf foursome is his Dad, Tiger Woods and Jessica Biel ... Favorite reality T.V. show is the Real World ... Favorite T.V. show is Prison Break and Sportscenter ... Favorite band is Nickelback and favorite performer is Kenny Chesney ... Played baseball, football and hockey as a kid ... If he was not a hockey player he would be a radio DJ.

TRANSACTIONS: June 24, 2006 – St. Louis's first round selection, first overall, in the 2006 Entry Draft.





MOST GOALS GAME: 1 – Five Times – Last, March 28, 2008 at Detroit

MOST ASSISTS GAME: 3 - Twice - Last, Jan. 8, 2008 vs. Columbus

**MOST POINTS** GAME: 3 - Twice - Last, Jan. 8, 2008 vs. Columbus

MOST PIM GAME: 2 - 19 Times - Last, April 5, 2008 vs. Columbus

MOST SHOTS GAME: 6 - March 11, 2008 at Edmonton

CAREER PENALTY SHOTS: NONE FIRST NHL GAME: Oct. 4, 2007 at Phoenix FIRST NHL GOAL:

Oct. 6, 2007 at Los Angeles FIRST GAME AS A BLUE:

Oct. 4. 2007 at Phoenix FIRST GOAL AS A BLUE:

Oct. 6, 2007 at Los Angeles

VERSUS TEAM	NHL GP	G	A	PTS	PIM
Anaheim	3	0	0	0	0
Atlanta	1	Ő	1	1	
Boston	ĩ	ŏ	Ō	Ô	2
Buffalo	ĩ	õ	õ	Ő	0 2 0
Calgary	3	Ő	0	Ő	Ő
Carolina		õ	õ	Ő	ŏ
Chicago	5	õ	3	3	ŏ
Colorado	1 5 3 7	0	1	1	2
Columbus	7	õ	6	6	2
Dallas	4	Ō	Ō	Ō	2
Detroit	8	3			2 2 2 2 2 0
Edmonton	4	Ō	5	5 5 0	2
Florida	1	Ō	2 5 0	Ō	0
Los Angeles	4	1	2	3	0
Minnesota		Ō	1	1	4
Montreal	2 1	0	1	1	2 0
Nashville	7	0	3	3	0
New Jersey	0	0	0	0	0
NY Islanders	0	0	0	0	0
NY Rangers	0	0	0	0	0
Ottawa	1	0	0	0	0
Philadelphia	0	0	0	0	0
Phoenix	3	0	1	1	2 0
Pittsburgh	0	0	0	0	0
St. Louis	0	0	0	0	0
San Jose	4	0	1	1	4
Tampa Bay	1	0	0	0	0
Toronto	1	0	1	1	0
Vancouver	3	1	0	1	4
Washington	0	0	0	0	0
Total	69	5	28	33	28

### 69 LONGEST PERSONAL STREAKS:

GOALS:	1 (5X)	03/28/2008 (1G)
ASSISTS:	4 (1X)	03/29/2008-04/05/2008 (4A)
POINTS:	5 (1X)	03/28/2008-04/05/2008 (1G, 4A)
GAMES PLAYED:	35	01/24/2008-04/06/2008

CARE	ER STATS			REGULA	R SEASON				PLA	YOFFS		
Season	Club	League	GP	G	Α	PTS	PIM	GP	G	A	PTS	PIM
2004-05	US National Team	U-17/18	57	11	15	26	26			_	_	_
	United States	U-18 WC	4	0	0	0	0	_	_	_		_
	United States	4N Cup	4	1	3	4	0	_	_	_	_	_
2005-06	US National Team	U-18	47	16	33	49	88	_	_	_	_	_
	United States	U-18 WC	6	4	6	10	27	_	_	_		_
2006-07	U. of Minnesota	NCAA	41	4	20	24	50	_	_	_	_	_
	United States	WC	7	0	2	2	4	_	_	_		_
2007-08	St. Louis	NHL	69	5	28	33	28	_	_	_	_	_
2008-09						Did Not Play	y					
NHL TOTALS	5		69	5	28	33	28	_	_	_	_	_
ST. LOUIS T	OTALS		69	5	28	33	28	_	—	_	—	_

### stlouisblues.com



NITE



**2008-09:** Recorded 15 points (2g, 13a) in 11 games ... Notched at least one point in nine of his 11 games ... Sidelined 71 games due injury.

CAREER: 2007-08: Was tied for first on the team with 65 points (16g, 49a) and ranked fourth on the team with 16 goals ... Ranked first on the team with 49 assists ... Led the team with 223 shots ... Tallied his 10th career hat-trick and his 900th career NHL point on Dec. 29 at Dallas ... Recorded a career-high 50 penalty minutes ... Played in his 900th career NHL game on April 1 vs. Nashville ... Was one of two Blues to skate in all 82 games. 2006-07: Led the Predators in points with 76 (24g, 52a) ... Ranked third on the team with 24 goals ... Was tied for second on the team in power-play points with 25 (5g, 20a) ... Posted 21 multi-point games ... Scored at least 20 goals for the ninth time in 12 NHL seasons, hit the 50-assist mark for the sixth time and hit the 75-point mark for the seventh time ... Was one of three Predators to appear in all 82 games ... Has played in all 82 games in four of his last five seasons ... Registered his 500th career assist on April 5 vs. St. Louis ... Posted a six-game point streak (3g-5a-8pts) from March 3-13 ... Skated in his 800th NHL game on Feb. 19 vs. Phoenix ... Registered his 800<sup>th</sup> career NHL assist on Nov. 1 vs. Edmonton. Playoffs: Skated in five playoff games, notching a pair of assists. 2005-06: Led Nashville in scoring and established franchise records in assists (54), points (31g-54a-85pts) and power-play points (13g-32a-45pts). His point total was his highest since 1999-00... Led the Predators in shots (245), tied for the team lead with a franchise-record 31 goals and tied a franchise mark with 14 power-play goals ... Tied for third in the NHL in shootout conversions (min. five attempts) with a .714 shootout scoring percentage. Led Nashville in shootout goals (5)... One of two Predators to appear in all 82 games, plaving a complete slate for the fifth time in 11 NHL seasons... Scored at least 30 goals for the seventh time in his career, hit the 80-point mark for the sixth time and passed the 50-assist mark for the fifth time ... Recorded a franchise-record 25 multipoint games, including 19 two-point games, five three-point contests and one four-point tilt. Also notched six two-goal games and one hat trick ... Posted his ninth career hat trick and a season-high four points (3g-1a) on April 18 vs. Detroit ... Skated in his 700<sup>th</sup> NHL game on Jan. 11 at Atlanta... Posted points (3g-6a) in six straight games from Jan. 10-21... Recorded his 400<sup>th</sup> NHL assist on Oct. 25 vs. Chicago. Playoffs: Led Nashville in post-season scoring with seven points (2g-5a) in five games... Led the club in assists, power-play goals (2) and tied for the lead in goals ... Led team forwards in average ice time (20:46)... Set a franchise record for single-playoffgame points/assists when he netted four helpers in Game One

### **HOMETOWN:** Vancouver, British Columbia

POSITION: Left Wing SHOOTS: Left

HEIGHT: 5-10 WEIGHT: 185

### BORN: 10-16-74, Vancouver, British Columbia

of the Western Conference Quarterfinals vs. San Jose (April 21). 2004-05: DID NOT PLAY 2003-04: Departed Anaheim as the franchise's all-time leader in goals (300), assists (369), points (669), game-winning goals (44), power-play goals (107), shorthanded goals (16), shorthanded points (21) and shots on goal (2455)... Notched his 700<sup>th</sup> career point (assist) on March 20. 2004 at Toronto... Missed 31 games in 2003-04 with a wrist injury and most of the 2004 post-season with an ankle injury... Honored as a Second Team NHL All-Star following the 2002-03 season when he led the Mighty Ducks to a Western Conference Championship and Game 7 of the Stanley Cup Finals... Played in his seventh (and fifth consecutive) NHL All-Star Game in 2003... Played in all 82 games in 2002-03 for the fourth time in his career and recorded a career-high 48 penalty minutes... Led Anaheim in points (81) and assists (56) in 2002-03... Scored his 300<sup>th</sup> NHL goal on March 19, 2003 at Chicago... Recorded his fourth career five-point game (2g-3a) on Dec. 8, 2002 vs. St. Louis... Posted his eighth career hat trick (3g-1a) on Oct. 31, 2002 at Boston ... Played in all 82 games in 2001-02 and led Anaheim in goals (32) and points (57) ... Among 2001-02 NHL leaders, he ranked fourth in game-winning goals (8) and sixth in shots (289) ... Notched two hat tricks in 2001-02, including one in his 500<sup>th</sup> NHL game on Feb. 6 vs. Philadelphia. The other came on Jan. 14 vs. Nashville... Failed to record a shot on goal on Dec. 18, 2001 at Minnesota, ending a streak of 144 consecutive games with at least one shot, dating back to Jan. 17, 2000 vs. Buffalo... Recorded his 300<sup>th</sup> NHL assist on Dec. 2, 2001 vs. Nashville ... Won a gold medal with Canada at the 2002 Olympic Games... Led Anaheim in goals (33), points (67), power-play goals (18), shorthanded goals (3) and shots (230) and tied for the team lead in gamewinning goals (3) in 2000-01 ... Started at left wing in the 2001 NHL All-Star Game... Notched two hat tricks in 2000-01 -March 29 at San Jose and Feb. 19 vs. Calgary ... Posted a ninegame scoring streak (5g-10a) from Oct. 16-30, 2000 ... Missed 16 games with a broken foot in 2000-01 ... Named a Second Team NHL All-Star for the 1999-2000 campaign after ranking fourth in the league in points (42g-44a-86pts) and tying for fourth in goals ... Also ranked fifth in the NHL in power-play points (31) and third in shots (324) ... Started in the 2000 NHL All-Star Game ... Posted a four-assist/five-point game (1g-4a) on Feb. 16, 2000 vs. Calgary ... Posted a career-high six-game goal-scoring streak (10g) from Jan. 19-31 as part of a Mighty Ducks franchise-record 13-goal Jan. 2000... Named a First Team NHL All-Star in 1998-99 for the third time in four years... Set a career-high in 1998-99 with 62 assists... Led the NHL in shots (429), ranked third in points (101) and assists and tied for tenth in goals (39) in 1998-99. His shot total was the second-highest single-season total in NHL history ... Also ranked

third in the NHL in 1998-99 in power-play assists (32) and tied for third in power-play points (43) ... Ranked third among NHL forwards in average time on ice (25:30)... Posted a career-high seven-game assist streak (11a) from Dec. 6-21, 1998... Recorded at least one point (8g-23a) in 17 straight home games from Nov. 6, 1998-Jan. 13, 1999... Recorded a careerhigh four assists - all in the second period - on Dec. 16, 1998 vs. Nashville... Registered an 11-game point-scoring streak (7g-9a) from Nov. 6-Dec. 2, 1998 ... Named the NHL Player of the Week for the week of Nov. 16-22, 1998 (3gp, 3g-4a) ... Posted at least 10 shots in three consecutive games from Nov. 8-13, 1998. According to Elias Sports Bureau, he became the first player to accomplish this feat since at least the 1980-81 season, when ESB began tracking individual shots... Since the Elias Sports Bureau began tracking individual shots in periods (1994-95), he became the first player to account for nine shots in a single period (Nov. 8, 1998 vs. Detroit) ... Tied for the Anaheim team lead in playoff scoring (1g-3a) in 1999, including a three-point game (1g-2a) in Game One of the Western Conference Quarterfinals vs. Detroit... Missed the final 28 games of the 1997-98 season and the 1998 Winter Olympics after suffering a concussion on Feb. 1, 1998 vs. Chicago... Averaged 1.41 points per game in 1997-98 (17g-14a-31 points in 22 games), tops in the NHL... Named the NHL Player of the Month for Jan. 1998, posting 18 points (10g-8a) in 13 games to lead all scorers... Named NHL Player of the Week for the week of Jan. 19-25, 1998... Posted a hat trick and two assists on Jan. 21, 1998 vs. Florida... Named a First Team NHL All-Star for 1996-97, and honored with the Lady Byng Trophy (sportsmanship)... Finished the 1996-97 season second in the balloting for the Hart Trophy (most valuable player)... Voted a starter for the 1997 NHL All-Star Game ... Led the NHL in shots in 1996-97 (340) and finished the season third in overall scoring (44g-55a-99pts)... Also ranked among 1996-97 NHL leaders in goals (ninth), assists (tied for 12<sup>th</sup>), power-play goals (tied for third with 15), power-play points (tied for sixth with 34) and plusminus rating (tied for sixth at +36) ... Named Anaheim's team captain in 1996-97 and wore the "C" until his departure following the 2002-03 season... Posted his first career hat trick on Jan. 10, 1996 vs. Buffalo ... Notched five points (2g-3a) on Dec. 20, 1996 vs. Calgary... Led Anaheim in playoff scoring (7g-6a-13pts) in 1997... Selected to play for Canada at the 1996 World Cup of Hockey but missed the tournament with an abdominal injury... Selected a First Team NHL All-Star for 1995-96 and also captured his first Lady Byng Trophy... Recorded careerhighs in goals (50) and points (108) and finished the 1995-96 season tied for seventh in the NHL in both of those categories... Also tied for second in the NHL in power-play goals (20), tied for fifth in game-winning goals (9) and ranked fourth in shots (349) ... Named the NHL Player of the Month for April 1996 with seven goals and seven assists in seven games ... Named NHL Player of the Week for April 1-7, 1996 (3gp, 3g-4a)... Became the 14<sup>th</sup> youngest player in NHL history to net 50 goals in a season when he scored twice on April 14, 1996 vs. Winnipeg, and the 10th youngest to garner a 100-point season... Won a silver medal with Canada at the 1996 World Championships... Named to the NHL All-Rookie Team in 1994-95 and a finalist for the Calder Memorial Trophy (outstanding rookie)... Led Anaheim in points (39), goals (18), shots (134), power-play goals (7) and games played (47) in 1994-95... Also tied for the team lead in assists (21) during his rookie campaign... Ranked in the top two of nine different NHL rookie

categories, including points (second), goals (first), assists (second), power-play goals (second), power-play assists (second), power-play points (tied for second), game-winning goals (tied for first) and shots (first)... Began his first NHL season by recording points (4g-3a) in five of his first seven games.

**INTERNATIONAL:** Captured the Gold Medal at the 2002 Olympic Winter Games with Team Canada ... Won a gold medal with Canada, earned a spot on the tournament's First All-Star Team and was named top forward at the 1994 World Championships... Captured a silver medal with Canada at the 1994 Winter Olympics in Lillehammer, Norway... Won a gold medal with Canada at the 1993 World Junior Championships... Won a silver medal with Canada's U-18 junior team at the 1991 Phoenix Cup.

COLLEGE CAREER: Helped Maine claim the national championship in 1993, earning a spot on the NCAA Championship All-Tournament Team... Earned the Hobey Baker Memorial Award (top U.S. collegiate player) after his freshman season (1992-93) and was also named an NCAA East First Team All-American. Became the first freshman to win the Hobey Baker... Also named the 1993 Hockey East Player of the Year and Rookie of the Year, and was a member of the 1993 Hockey East First All-Star Team and a Hockey East All-Academic selection.

The first player since Brian Leetch (1986-87) to win both Hockey East Player and Rookie of the Year awards in the same season... Named the Hockey East Rookie of the Month in Nov. 1992, Dec. 1992 and Feb. 1993... Set University of Maine single-season records in 1992-93 for assists (75) and points (100). Also holds Hockey East freshman records in those two categories... Set a Maine record with a 31-game point-scoring streak (Oct. 23, 1992-March 2, 1993)...

BACKGROUND: Inducted into the British Columbia Sports Hall of Fame as a member of Canada's 2002 gold-medal Olympic team in 2003 ... The eldest son of Sharon Kariya and the late Tetsuhiko Kariya and the second-oldest of five children (two brothers, two sisters) ... All three Kariya brothers (Steven and Martin) attended the University of Maine on NCAA athletic scholarships and all three play hockey professionally - Steven in Sweden and Martin with the Blues ... A long-time financial supporter of the local Children's Hospital where he resides... Regularly donates season tickets to youth and children's groups who would otherwise have not had the opportunity to attend hockey games ... Enjoys roller-blading, surfing, reading, golfing and going to the movies... Favorites include: The Godfather (movie), Seinfeld (TV show), Robert DeNiro (actor), Japanese (food), Hawaii (vacation spot)... If he didn't play hockey, he would be a teacher... Winning the Olympic gold medal with Canada in 2002 is his favorite hockey memory... National spokesperson, along with Jayna Hefford, for Hockey Canada's Initiation Program, which emphasizes a skills-first approach to learning hockey.

TRANSACTIONS: July 1, 2007 - Signed as a free agent by St. Louis ... August 5, 2005 - Signed as a free agent by Nashivlle ... July 3, 2003 - Signed as a free agent by Colorado... June 26, 1993 - Anaheim's first choice, fourth overall (first round), in the 1993 Entry Draft.

# PAUL KARIYA

मितिहर

▼

VERSUS					
TEAM	GP	G	A	PTS	PIM
Anaheim	15	3	9	12	16
Atlanta	8	3	6	9	4
Boston	14	10	10	20	10
Buffalo	14	8	8	16	2
Calgary	49	21	41	62	33
Carolina	15	6	11	17	4
Chicago	62	28	38	66	18
Colorado	43	17	25	42	20
Columbus	39	15	25	40	26
Dallas	54	19	29	48	20
Detroit	60	23	26	49	14
Edmonton	50	14	27	41	16
Florida	17	7	12	19	4
Los Angeles	60	31	37	68	28
Minnesota	25	8	9	17	18
Montreal	13	7	6	13	4
Nashville	29	11	19	30	18
New Jersey	15	7	9	16	0
NY Islanders	15	6	10	16	2 6
NY Rangers	14	6	9	15	
Ottawa	15	4	11	15	4
Philadelphia	12	7	7	14	4
Phoenix	53	24	23	47	20
Pittsburgh	15	7	14	21	4
St. Louis	48	21	33	54	16
San Jose	56	24	36	60	20
Tampa Bay	17	9	11	20	10
Toronto	21	11	14	25	2
Vancouver	49	19	30	49	20
Washington	17	8	17	25	0
Total	914	384	562	946	363

### CAREER HIGHLIGHTS:

MOST GOALS GAME: 3 - 10 Times - Last, Dec. 29, 2007 at Dallas

MOST ASSISTS GAME: 4 – Twice – Last, Feb. 16, 2000 vs. Calgary

MOST POINTS GAME: 5 - 4 Times - Last, Dec. 18, 2002 vs. St. Louis

MOST PIM GAME: 17 – Jan. 28, 1998 vs. Calgary

MOST SHOTS GAME: 12 - 3 Times - Last, March 10, 1999 vs. Vancouver

**CAREER PENALTY SHOTS:** 8 (2 Goals) – Last, Dec. 23, 2006 vs. Los Angeles (Dan Cloutier – Save)

FIRST NHL GAME: Jan. 20, 1995 at Edmonton


FIRST NHL GOAL: Jan. 21, 1995 at Winnepeg

FIRST GAME AS A BLUE: Oct. 4, 2007 at Phoenix

FIRST GOAL AS A BLUE: Oct. 17, 2007 at Chicago



•



CAREE	R STATS			REG	ULAR SEA	SON				PLAYOFFS		
Season	Club	League	GP	G	Α	PTS	PIM	GP	G	Α	PTS	PIM
1992-93	U. of Maine	NCAA	39	25	75	100	12	_	_	_	_	_
1993-94	Canada	Nat. Team	31	10	38	48	4	_	_	_	_	_
	U. of Maine	NCAA	12	8	16	24	4	_	_	_	_	_
1994-95	Anaheim	NHL	47	18	21	39	4	_	_	—	_	—
1995-96	Anaheim	NHL	82	50	58	108	20	_	_	—	_	—
1996-97	Anaheim	NHL	69	44	55	99	6	11	7	6	13	4
1997-98	Anaheim	NHL	22	17	14	31	23	—	_	_	—	—
1998-99	Anaheim	NHL	82	39	62	101	40	3	1	3	4	0
1999-2000	Anaheim	NHL	74	42	44	86	24	—	_	_	—	—
2000-01	Anaheim	NHL	66	33	34	67	20	_	_	_	_	_
2001-02	Anaheim	NHL	82	32	25	57	28	_	_	_	_	_
2002-03	Anaheim	NHL	82	25	56	81	46	21	6	6	12	6
2003-04	Colorado	NHL	51	11	25	36	22	1	0	1	1	0
2004-05					id Not Pla							
2005-06	Nashville	NHL	82	31	54	85	40	5	2	5	7	0
2006-07	Nashville	NHL	82	24	52	76	36	5	0	2	2	2
2007-08	St. Louis	NHL	82	16	49	65	50	_	_	_	_	_
2008-09	St. Louis	NHL	11	2	13	15	2	—	—	—	—	—
NHL TOTALS			914	384	562	946	363	46	16	23	39	12
ST. LOUIS TOTA	LS		93	18	62	80	52	_	_	_	_	_







**2008-09:** Played in one game recording an assist ... Missed the majority of the season due to injury.

**CAREER:** 2007-08: Ranked first on the team with 100 penalty minutes ... Recorded his first career game-winning goal on Dec. 1 vs. Chicago ... Tallied his 100th career NHL penalty minute on Jan. 5 vs. Carolina ... Tallied career highs in all offensive categories, goals (3), assists (3) and points (6). 2006-07: Recorded his first career NHL goal on April 3 at Phoenix ... Notched his first career NHL point (assist) on April 2 at Dallas ... Made his NHL debut on Oct. 5 at San Jose ... Spent the majority of the season with Peoria, collecting seven points (3g, 4a) along with 102 penalty minutes in 35 games played.

MINOR CAREER: 2005-06: Spent the majority of the season with the Peoria Rivermen, collecting 11 points (5g, 6a) along with 160 penalty minutes ... Ranked second on the Rivermen with 160 penalty minutes. 2004-05: Played in 74 games with the Worcester lceCats of the American Hockey League, leading the team with 178 penalty minutes in his first professional hockey season ... Notched 14 points (6g, 8a).

JUNIOR CAREER: 2003-04: Split the season between Lethbridge and Kelowna of the Western Hockey League, recording 30 points (13g, 17a) in 63 games ... Registered a career-high 182 penalty minutes ... Collected a career-high seven postseason points (1g, 6a), playing in a career-high 17 playoff games. 2002-03: Played in his second season with Lethbridge, setting career-highs in all major offensive categories: goals (15), assists (17), and points (32) ... Finished second on the club with 139 penalty minutes. 2001-02: Was the 2001-02 Hurricanes Scholastic Player of the Year ... Ranked eighth on the Lethbridge Hurricanes of the WHL, appearing in 65 games ... Skated in all four Hurricane playoff games, notching a goal and two penalty minutes ...

BACKGROUND: Put on his first pair of skates at age two ... Hockey idol growing up was Todd Bertuzzi ... Favorite hockey moment was winning the Memorial Cup ... Favorite game show is 1 vs. 100 ... Favorite music is country and favorite performer is Brad Paisley ... Lists House and Family Guy as his favorite TV shows ... Hobbies include fishing, golf and riding horses ... Ultimate golf foursome would include Lance Armstrong, Wayne Gretzky and Scarlett Johansson.

### **HOMETOWN:** Meadow Lake, Saskatchewan

POSITION: Left Wing SHOOTS: Left


HEIGHT: 6-3 WEIGHT: 230

BORN: 6-27-84, Meadow Lake, Saskatchewan

TRANSACTIONS: June 23, 2002 -St. Louis' sixth round selection, 190th overall.



•



### CAREER HIGHLIGHTS:

### MOST GOALS GAME: 1 – Four Times – Last, March 23, 2008 at Chicago

MOST ASSISTS GAME: 1 – Five Times – Last, Oct. 16, 2008 vs. Dallas

MOST POINTS GAME: 1 – Nine Times – Last, Oct. 16, 2008 vs. Dallas

MOST PIM GAME: 7 – Seven Times – Last, April 6, 2008 at Columbus MOST SHOTS GAME: 3 – Twice – Last, Dec. 4, 2007 at Calgary CAREER PENALTY SHOTS: None

FIRST NHL GAME: Oct. 5, 2006 at San Jose

FIRST NHL GOAL:

April 3, 2007 at Phoenix FIRST GAME AS A BLUE:

Oct. 5, 2006 at San Jose

FIRST GOAL AS A BLUE: April 3, 2007 at Phoenix

TEAM	GP	G	Α	PTS	PIM
Anaheim	7	0	0	0	27
Atlanta	0	0	0	0	0
Boston	2 1	0	0	0	9
Buffalo		0	0	0	0
Calgary	3	0	0	0	7
Carolina	1	0	0	0	5
Chicago	9	2	0	2	11
Colorado	2	0	1	1	0
Columbus	11	0	0	0	19
Dallas	6	0	2	2	12
Detroit	3	0	1	1	4
Edmonton	5	0	0	0	5
Florida	0	0	0	0	0
Los Angeles	4	0	0	0	7
Minnesota	7	0	0	0	10
Montreal	1	0	0	0	0
Nashville	7	0	1	1	20
New Jersey	0	0	0	0	0
NY Islanders	0	0	0	0	0
NY Rangers	0	0	0	0	0
Ottawa	2	0	0	0	0
Philadelphia	0	0	0	0	0
Phoenix	4	1	0	1	0
Pittsburgh	0	0	0	0	0
St. Louis	0	0	0	0	0
San Jose	6	0	0	0	14
Tampa Bay	1	0	0	0	0
Toronto	1	0	0	0	0
Vancouver	6	1	0	1	2
Washington	0	0	0	0	0
Total	89	4	5	9	152

**VERSUS NHL** 

LONGEST PERSONAL STREAKS:									
GOALS:	1 (4X)	03/23/2008 (1G)							
ASSISTS:	1 (5X)	10/16/2008 (1A)							
POINTS:	2 (1X)	04/02/2007-04/03/2007 (1G-1A)							
GAMES PLAYED:	12	03/08/2008-04/01/2008							

CARE	ER STATS			REGULAR SE	EASON			PLAYO	IFFS			
Season	Club	League	GP	G	Α	PTS	PIM	GP	G	Α	PTS	PIM
2001-02	Lethbridge	WHL	65	10	14	24	104	4	1	0	1	2
2002-03	Lethbridge	WHL	55	15	17	32	139	_	_	_	_	_
2003-04	Lethbridge	WHL	35	8	15	23	102					
	Kelowna	WHL	28	5	2	7	80	17	1	6	7	16
2004-05	Worcester	AHL	74	6	8	14	178	_	_	_	_	_
2005-06	Peoria	AHL	67	5	6	11	160	2	0	0	0	2
	Alaska	ECHL	5	0	4	4	4	_	_	_	_	_
2006-07	St. Louis	NHL	27	1	1	2	52	_	_	_	_	_
	Peoria	AHL	38	5	4	9	102	_	_	_	_	_
2007-08	St. Louis	NHL	61	3	3	6	100	_	_	_	_	_
2008-09	St. Louis	NHL	1	0	1	1	0	_	_	_	_	_
NHL TOTALS	5		89	4	5	9	152	_	_	_	_	_
ST. LOUIS T	OTALS		89	4	5	9	152	_	_	_	_	_



TATIES



2008-09: Posted the highest save percentage (.916%) in franchise history by a Blues goaltender (minimum 25 games played) in one season . Named the NHL's Second Star of the Week for the week ending April 12 after stopping 72 of 74 shots in posting a 3-0-0 record with a 0.67 goals-against average, .973 save percentage and one shutout ... Recorded 28 saves in a 5-1 victory over the Phoenix Coyotes Apr. 7, stopped 16 shots in the playoff clinching 3-1 victory over the Columbus Blue Jackets Apr. 10 and posted his sixth shutout of the season with a 28-save performance in a 1-0 win over the Colorado Avalanche Apr. 12 ... Started the Blues' last 33 games of the season and was 24-8-6 with a 2.08 goals-against average, .924 save percentage and five shutouts in 38 games from Jan. 19 through the end of the season which led NHL goaltenders in wins and goals against average over that span ... Set a career high with 57 games played, 27 wins and six shutouts ... Posted a five game winning streak from March 20-29, the first Blues goalie to register a five-game win streak since the 2002-03 season ... Named the NHL's First Star of the Week for the week ending March 29, posting a 4-0-0 record with a 1.72 goals-against average and .930 save percentage ... Named the NHL's 3rd Star of the Month for February after posting an 8-2-4 record, a 1.64 goals-against average, .939 save percentage and one shutout ... Started 13 of 14 games in February and allowed one goal or fewer eight times ... Named the NHL's "Third Star" for the week ending Nov. 30 after winning both starts for the week, stopping 75 of 77 shots for a .974 save percentage ... Recorded his first shutout as a Blue on Nov. 25 at Nashville, stopping a career-high 47 shots along with two shootout attempts ... Posted his first win as a Blue by turning away 31 of 32 shots in a 2-1 win on Nov. 22 at Minnesota ... Made his Blues debut on Oct. 11 at NY Islanders turning away 29 of 33 shots in a 5-2 loss. Playoffs: Made his Blues playoff debut on April 15 at Vancouver and played in all four postseason games.

CAREER: 2007-08: Posted a 18-22-6 record along with a .898 goals against average ... Was named the NHL's Third Star of the Week for the week of Oct. 3-7, stopping 63 of 64 shots (.984), while posting a 2-0-0 record, a.984 save percentage ... Skated in a career-high 51 games. 2006-07: Established career-highs in games played (40), wins (24) and shutouts (5) ... Posted more wins (24) in 2006-07 than he did in his entire NHL career prior to 2006-07 ... Ranked second in the NHL in save percentage (.925), tied for sixth in shutouts (5) and ranked 10th in GAA (2.38) ... His five shutouts tied a franchise high ... Went 4-2 in shootouts, stopping 14 of 20 attempts... Made 21 consecutive starts for Nashville from Nov. 25-Jan. 6. His streak of 22 consecutive appearances is the second-longest in franchise history ... Was named the NHL's second star for the week ending Dec. 17 (4-0-0, 1.21 GAA and .958 save percentage)... Tallied his first NHL assist in a 2-1 win at Philadelphia on Nov. 29... Won a gold medal as a back-up goaltender for Team Canada at the 2007 World Championships... Signed a two-year contract extension with Nashville on July 3, 2007. 2005-06: Went 2-0 in shootouts, stopping all five shots he faced... Finished the season with a career-high six consecutive wins (April 6-18) and eight straight starts (April 3-18) ... Was named a runner-up for NHL Defensive Player of the Week for the period ending Apr. 16 (3-0-0, 1.01 GAA, one shutout and one goal) ... Became the first Predator goaltender to score a goal in a 5-1 win vs. Phoenix on April 15... Missed three games due to injury... Was a back-up goaltender for Team Canada at the 2006 World Championships. Playoffs: Backstopped the Predators in all five of their postseason games... Earned his first career playoff win in his first career playoff appearance, a 4-3 victory over San Jose on Apr. 21. 2004-05: Led Valerengen IF Oslo (Norway) to a league championship, recording a 1.79 GAA in 20 regular-season games and a 2.01 GAA in 11 post-season tilts ... Named both the league's top goaltender and the playoff most valuable player ... Finished second in the league with a .933 save percentage. 2003-04: Spent the entire season with Nashville, appearing in 17 games after making four NHL appear ances in his first six pro seasons (1997-2003) ... Posted a record of 4-2-1 in his last seven starts and went 2-0-1 in three overtime tilts... Set a franchise record by posting a shutout streak of 141:37 over four appearances from Jan. 10-25... Registered his first NHL shutout in a 0-0 tie vs. Los Angeles on Jan. 13... Became the third goalie in Nashville Predators history (behind Mike

### **HOMETOWN:** Red Deer, Alberta

**POSITION:** Goaltender **CATCHES:** Left

HEIGHT: 6-0 WEIGHT: 200

### BORN: 4-20-76, Red Deer, Alberta

Dunham and Tomas Vokoun) to record a victory in net when he won his first NHL game on Jan. 8 vs. Colorado... Reassigned to Milwaukee (AHL) for conditioning purposes from Jan. 1-3 and recorded a 6-2 win at Cleveland ... Made his first NHL start since Dec. 1, 2000 on Oct. 19... Spent training camp with Florida before being claimed by Nashville in the 2004 NHL Waiver Draft on Oct. 3. 2002-03: Recalled by Florida once during the season (March 26-28) and served as a back-up on March 27 at St. Louis... Finished fourth among AHL goalies with 25 wins... Set a San Antonio franchise record for saves in a game with 55 on March 9 at Houston ... Notched the first shutout in Rampage history on Nov. 24 at Rochester. 2001-02: Recalled from Milwaukee (AHL) on April 8 and served as the back-up goalie for Nashville's final three games... Finished the season with 69 career wins as an Admiral, the second-most in franchise history... Named AHL Sher-Wood Player of the Week for the week of Feb. 18-24 ... Credited with a goal on Oct. 17 at Utah, becoming the sixth goalie in AHL history (and the first Milwaukee Admiral goalie) to score a goal. 2000-01: Opened the season with Nashville and was recalled from Milwaukee (IHL) four times... Made his first NHL start on Dec. 1 vs. Chicago... Ranked fourth in the IHL in GAA (2.35) and shutouts (5) and fifth in save percentage (.920)... Posted shutouts in four of five starts between Feb. 3-14 and set Milwaukee franchise records for single-season (5) and career (8) shutouts. 1999-2000: Recalled by Nashville on April 2 and served as the back-up netminder for the team's final three games... Finished the season ranked third among IHL goaltenders in minutes played (2952) and fourth in shootout wins (7)... Started 20 straight games prior to his April 2 recall, the longest streak for a Milwaukee goaltender since 1979-80... Made an IHL playoff-record 74 saves in game two of Milwaukee's 2000 playoff series against Cleveland, including 32 in overtime... Nominated for the IHL's John Snider Trophy, awarded to the IHL Man of the Year (community service). 1998-99: Made three appearances with Nashville while recalled from Milwaukee (IHL) from Dec. 14-Jan.19... Was also recalled from March 28-April 12... Made eight saves on eight shots in his NHL debut, a relief appearance on Dec. 16, 1998 at Anaheim... Tied for ninth in the IHL with a 2.90 GAA.

MINOR CAREER: 1997-98: Began his pro career with Cincinnati (AHL), playing in 47 games, registering 13-19-7 record.

JUNIOR CAREER: Led Prince George (WHL) to the WHL Semifinals in 1997, the team's first playoff appearance since 1989 ... Named to Prince George's Mastercard All-Time team.

INTERNATIONAL CAREER: Won all four games he played in, including one shutout and a 1.00 goals against average, helping Team Canada win a silver medal at the 2009 World Championship... Won a gold medal as a back-up goaltender for Team Canada at the 2007 World Championships... Was a back-up goaltender for Team Canada at the 2006 World Championships.

EACKGROUND: Hobbies include slow-picth softball and video games... Favorites include Boondock Saints (movies), 24 (TV show). Nickelback (band), Denzel Washington (atcor), chicken parmesan (food), and Nassau, Bahamas (vacation spot)... Lists Will Ferrell as the person he would most like to meet... If he din'th Japk hockey, he would be a firefighter ... Nickname "Mase"... His wife Courtney gave birth to their first child, daughter Avery, in the summer of 2006... Has a dog named Herk and a cat named Teence.

TRANSACTIONS: June 19, 2008 - Acquired from Nashville in exchange for a fourth round pick in the 2008 Entry Draft ... Oct. 3, 2003 - Claimed by Nashville from Florida in the 2003 NHL Waiver Draft... Aug. 20, 2002 - Signed as a free agent by Florida... Oct. 5, 1998 - Acquired by Nashville with Marc Moro from Anaheim for Dominic Roussel... June 27, 1997 - Signed as a free agent by Anaheim... July 8, 1995 - New Jersey's seventh choice, 122<sup>nd</sup> overall (fifth round), in the 1995 Entry Draft.

-



### CAREER HIGHLIGHTS:

MOST SHOTS FACED GAME: 47 - Nov. 25, 2008 at Nashville

FIRST NHL GAME:

Dec. 16, 1998 at Anaheim FIRST NHL WIN:

Jan. 8, 2004 vs. Colorado

FIRST NHL SHUTOUT: Jan. 13, 2004 vs. Los Angeles FIRST GAME AS A BLUE:

Oct. 11, 2008 at N.Y. Islanders

FIRST WIN AS A BLUE: Nov. 22, 2008 at Minnesota

FIRST SHUTOUT AS A BLUE: Nov. 25, 2008 at Nashville

VERSU	S NH	46.					
TEAM	GP	W	L	T/OT	SO	GA	GAA
Anaheim	9	1	6	0	0	22	3.01
Atlanta	1	1	0	0	0	2	2.00
Boston	5	2	1	0	1	10	2.87
Buffalo	3	0	3	0	0	11	5.12
Calgary	10	3	4	2	1	32	3.43
Carolina	3	1	2	0	1	3	1.02
Chicago	23	10	8	2	2	48	2.39
Colorado	9	6	3	0	2	14	1.56
Columbus	16	13	2	1	1	32	2.00
Dallas	7	3	1	1	1	15	2.69
Detroit	16	5	6	2	0	41	3.24
Edmonton	4	2	0	2	0	7	1.68
Florida	1	0	1	0	0	5	5.17
Los Angeles	10	5	2	1	4	12	1.66
Minnesota	8	3	3	2	0	29	3.57
Montreal	1	0	0	0	0	2	8.57
Nashville	4	2	0	2	1	5	1.18
New Jersey	1	1	0	0	0	3	2.77
NY Islanders	1	0	1	0	0	4	4.07
NY Rangers	2	1	0	0	0	4	2.40
Ottawa	2	1	1	0	1	2	1.01
Philadelphia	4	2	1	0	1	9	2.60
Phoenix	8	5	2	1	0	20	2.48
Pittsburgh	2	0	2	0	0	8	4.10
St. Louis	19	13	3	1	2	35	3.14
San Jose	9	1	6	1	0	27	2.01
Tampa Bay	2	1	1	0	0	7	3.53
Toronto	1	0	1	0	0	3	3.05
Vancouver	8	1	4	1	0	23	3.19
Washington	3	2	0	0	0	4	1.47
Total	192	85	64	19	18	439	2.54
	. 52		34				

### LONGEST PERSONAL STREAKS:

WIN STREAK: 6 - April 6, 2006 - April 18, 2006 TEAM POINT STREAK: 8 - (6-0-2) Oct. 19, 2006 - Dec. 2, 2006 SHUTOUT SEQUENCE: 143:08 - April 8, 2006 - April 13, 2006

CARE	ER STA	TS			REG	ULAR S	EASON				PLAY	OFFS					
Season	Club	League	GP	W	L	0/T	MIN	GA	SO	AVG	GP	W	L	MIN	GA	SO	AVG
1992-93	Red Deer	AMHL	20	_	_	_	1280	76	0	3.35	_	_	_	_	_	_	_
1993-94	Victoria	WHL	5	1	4	0	237	27	0	6.84	_	_	_	_	_	_	_
1994-95	Prince George	WHL	44	8	30	1	2288	192	1	5.03	_	_	_	_	_	_	_
1995-96	Prince George	WHL	59	16	37	1	3289	236	1	4.31	_	_	_	_	_	_	_
1996-97	Prince George	WHL	50	19	24	4	2851	172	2	3.62	15	9	6	938	44	1	2.81
1997-98	Cincinnati	AHL	47	13	19	7	2368	136	0	3.45	_	_	_	_	_	_	_
1998-99	Nashville	NHL	3	0	0	0	69	6	0	5.22	_	_	_	_	_	_	_
	Milwaukee	IHL	34	15	12	6	1901	92	1	2.90	_	_	_	_	_	_	_
1999-2000	) Milwaukee	IHL	53	20	21	8	2952	137	2	2.78	3	1	2	252	11	0	2.62
2000-01	Nashville	NHL	1	0	1	0	59	2	0	2.03	_	_	_	_	_	_	_
	Milwaukee	AHL	37	17	14	5	2226	87	5	2.35	4	1	3	239	12	0	3.02
2001-02	Milwaukee	AHL	48	17	21	7	2755	116	2	2.53	_	_	_	_	_	_	_
2002-03	San Antonio	AHL	50	25	18	6	2914	122	1	2.51	3	0	3	195	9	0	2.77
2003-04	Nashville	NHL	17	4	4	1	744	27	1	2.18	_	_	_	_	_	_	_
	Milwaukee	AHL	1	1	0	0	60	2	0	2.00	_	_	_	_	_	_	_
2004-05	Valerengen IF Oslo	NOR	20	_	_	_	1204	36	1	1.79	11	_	_	657	22	1	2.01
2005-06	Nashville	NHL	23	12	5	1	1227	52	2	2.54	5	1	4	296	17	0	3.45
2006-07	Nashville	NHL	40	24	11	4	2342	93	5	2.38	_	_	_	_	_	_	_
2007-08	Nashville	NHL	51	18	22	6	2692	130	4	2.90	_	_	_	_	_	_	_
2008-09	St. Louis	NHL	57	27	21	7	3215	129	6	2.41	4	0	4	256	10	0	2.34
	Canada	WC	4	4	0	0	240	4	1	1.00	_	_	_	_	_	_	_
NHL TOTAL	.S		192	85	64	19	10348	439	18	2.55	9	1	8	552	27	0	2.93
ST. LOUIS	TOTALS		57	27	21	7	3215	129	6	2.41	4	0	4	256	10	0	2.34



TAN ASY



**2008-09:** Led all forwards in the NHL with 315:08 of shorthanded time ... Was one of four Blues to play in all 82 games, a career high ... Recorded career-high 12 goals ... Posted a career-high three-game goal scoring streak from Feb. 24-Feb. 28 (3g) ... Notched his third shorthanded goal of the season, the game-winner on Feb. 24 vs. Phoenix ... Tied a career-high, scoring two goals on Feb. 3 at Columbus ... Won 52.1% of his face-offs ... Recorded in 100th career NHL point on Feb. 3 at Columbus ... Played in his 300<sup>th</sup> NHL game on March 20 at Calgary. **Playoffs:** Made his postseason debut on April 15 at Vancouver.

CAREER: 2007-08: Posted a career high 9 goals ... Became the first Blue in franchise history to score a penalty shot on the road on Dec. 9 at Colorado ... Tallied his 100th career penalty minute on Jan. 8 vs. Columbus ... Played in his 200th NHL game on Feb. 5 vs. Tampa Bay. 2006-07: Tallied career highs in all offensive categories, goals (8), assists (28) and points (36) ... Skated in a career-high 81 games ... Appeared in his 100<sup>th</sup> NHL game on Dec. 19 at Pittsburgh ... Recorded a career-high 19 penalty minutes on Dec. 26 at Nashville ... Posted a career-high six-game point streak from Jan. 6-Jan. 18 and March 27-April 5. 2005-06: Made his NHL debut on Oct. 5 at Detroit ... Became the fifth player in league history to score his first career goal on a penalty shot on Oct. 11 vs. Chicago ... Tallied a four game point streak from Feb. 12-March 5, recording nine points (2g, 7a) over the span ... Was two for three (66.6%) in shootout opportunities ... Played part of the season in Peoria, registering nine points (4g, 5a) and four penalty minutes in 11 games played. 2004-05: Set American Hockey League highs with the Worcester IceCats in goals (17), assists (34), points (51) and games played (79) ... Ranked first on Worcester with 51 points (17g, 34a) and 34 assists ... Was tied for first on the IceCats with 79 games played ... Was tied for fourth in the AHL with five short handed goals. 2003-04: Notched 25 points (12g, 13a) in 69 games with Worcester ... Led the IceCats, and was tied for first among all AHL rookies, with two short handed goals ... Ranked third on Worcester with a plus-six rating ... Collected three assists in 10 postseason contests for the IceCats.

MINOR CAREER: 2004-05: Set American Hockey League highs with the Worcester lecCats in goals (17), assists (34), points (51) and games played (79). ... Ranked first on Worcester with 51 points (17g, 34a) and 34 assists ... Was tied for first on the lecCats with 79 games played ... Was tied for fourth in the AHL with five short handed goals. 2003-04: Notched 25 points (12g, 13a) in 69 games with Worcester ... Led the lecCats, and was tied for first among all AHL rookies, with two short handed goals ... Ranked third on Worcester with a plus-six rating ... Collected three assists in 10 postseason contests for the lecCats.

JUNIOR CAREER: 2002-03: Captained the Brampton Battalion, recording 49 points (22g, 27a) along with 37 penalty minutes ... Ranks second all-time on Brampton's all-time scoring list with 182 career points (91g, 91a), trailing only Raffi Torres (223) ... Ranks second all-time on Brampton's all-time goal

### **HOMETOWN:** Kingston, Ontario

POSITION: Center SHOOTS: Left

### HEIGHT: 6-1 WEIGHT: 200

### BORN: 3-2-83, Kingston, Ontario

scoring list with 91 goals ... Named the Ontario Hockey League's top faceoff man for the postseason, becoming the first Battalion player to win a postseason award, winning 66.0% of his faceoffs Named the Eastern Conference's top player in the Best on Faceoffs, Best Checker, Best Defensive Forward and Best Penalty Killer categories ... Finished third in the Fastest Skater category ... Appeared in one playoff contest with Worcester. 2001-02: Ranked second on the team and set career highs in goals (26) and points (55) ... Finished his third season with the Battalion as its secondleading scorer ... Scored his 50th career goal on Oct. 28 at North Bay. 1999-2001: Notched the game-winning goal in the fourth and final game of the 2001 Western Conference Quarterfinals against Guelph to lead Brampton to the first playoff series victory in team history ... Finished second on the team with 30 goals in 2000-01 and set a club record with 13 powerplay goals ... Registered his 30th goal of the season in a 4-3 win against Guelph on March 11, 2001, and it was the fifth consecutive game with a goal, which is the second-longest in Battalion history behind Raffi Torres' ninegame streak ... Skated in the 2001 CHL Top Prospects Game at Calgary on Feb. 7.

INTERNATIONAL CAREER: Captured a gold medal with the Canadian National Team at the 2007 IIHF World Championship ... He recorded four points (2g, 2a) in nine games played during the tournament ... Scored the fastest Canadian goal from the start of a World Championship game just eight seconds in on May 7 vs. Team USA ... Was a member of the 2003 silver medal winning Canadian National Junior Team, recording three points (1g, 2a) ... Was also a silver medal winner at the 2002 IIHF World Junior Championship ... Was a member of Canada's Under-18 Team that captured a gold medal at the Four Nations tournament in Slovakia in August, 2000 ... Was an assistant captain for Team Ontario in the 2000 World Under-17 Challenge, a team that won the silver medal.

**BACKGROUND:** Enjoys playing golf and is an avid boater ... His favorite food is sushi ... His greatest hockey moment is playing for the first time in the Stanley Cup Playoffs ... His hockey idol growing up was Patrick Roy ... Lists The Dave Matthews Band as his favorite band.

TRANSACTIONS: June 23, 2001 - St. Louis' secondround selection, 57th overall.



•



VERSUS	NHL				
TEAM	GP	G	Α	PTS	PIM
Anaheim	16	0	5	5	11
Atlanta	3	1	0	1	2
Boston	4	2 0	1	3	2 2
Buffalo	3		1	1	0
Calgary	16	3	1	4	8
Carolina	3	0	0	0	0
Chicago	29	2 4	5	7	6
Colorado	16		1	5	8
Columbus	26	3 2 0	8	11	12
Dallas	14	2	5	7	2
Detroit	29		4	4	12
Edmonton	16	5	8	13	10
Florida	4	0	0	0	6
Los Angeles	14	3 3	5	8	2
Minnesota	16	3	4	7	10
Montreal	3	0	1	1	0
Nashville	30	3	10	13	27
New Jersey	2	0	1	1	0
NY Islanders	3	1	0	1	0
NY Rangers	2 3 3 3	0	1	1	0
Ottawa	3	0	1	1	0
Philadelphia	3	1	0	1	2
Phoenix	14	2	5	7	4
Pittsburgh	3	0	1	1	0
San Jose	15	0	1	1	6
St. Louis	0	0	0	0	4
Tampa Bay	3	0	1	1	0
Toronto	3	0	0	0	2
Vancouver	15	0	5	5	8
Washington	2	0	1	1	0
Total	211	25	76	111	140

35 76

111 140

### CAREER HIGHLIGHTS:

### MOST GOALS GAME: 2 - Twice - Last, Feb. 3, 2009 at Columbus

MOST ASSISTS GAME: 3 – 3 Times – Last, March 8, 2007 vs. Dallas

MOST POINTS GAME: 3 – 4 Times – Last, March 8, 2007 vs. Dallas

MOST PIM GAME: 19 – Dec. 26, 2006 at Nashville

### MOST SHOTS

 $\begin{array}{l} \textbf{GAME:} \ 6-Feb. \ 5, \ 2009 \ vs. \\ Edmonton \end{array}$ 

CAREER PENALTY SHOTS:

2 (2 Goals) – Last, Dec. 9, 2007 at Colorado (Jose Theodore – Goal)

FIRST NHL GAME: Oct. 5, 2005 at Detroit

### FIRST NHL GOAL: Oct. 11, 2005 vs. Chicago

FIRST GAME AS A BLUE: Oct. 5, 2005 at Detroit

FIRST GOAL AS A BLUE: Oct. 11, 2005 vs. Chicago

LONGEST	PER	SONAL STREAKS:
GOALS:	3 (1X)	02/24/2009-02/28/2009 (3G)
ASSISTS:	4 (2X)	03/31/2007-04/05/2007 (4A)
POINTS:	6 (2X)	03/27/2007-04/05/2007 (1G-5A)
GAMES PLAYED:	105	01/10/2007-03/01/2008

311

Total

CARE	ER STATS				REGULA	R			SEAS	ON PLAY	OFFS/	
Season	Club	League	GP	G	A	PTS	PIM	GP	G	A	PTS	PIM
999-2000	Brampton	OHL	63	13	16	29	34	6	0	4	4	8
2000-01	Brampton	OHL	66	30	19	49	61	9	4	2	6	10
2001-02	Brampton	OHL	61	26	29	55	43	_	_	_	_	_
2002-03	Brampton	OHL	45	22	27	49	37	11	3	4	7	11
	Worcester	AHL	_	_	_	_	_	1	0	0	0	0
2003-04	Worcester	AHL	69	12	13	25	20	10	0	3	3	0
2004-05	Worcester	AHL	79	17	34	51	45	_	_	_	_	_
2005-06	St. Louis	NHL	67	6	21	27	30	_	_	_	_	_
	Peoria	AHL	11	4	5	9	4	4	0	2	2	2
006-07	St. Louis	NHL	81	8	28	36	55	_	_	_	_	_
	Canada	WC	9	2	2	4	4	_	_	_	_	_
2007-08	St. Louis	NHL	81	9	13	22	26	_	_	_	_	_
2008-09	St. Louis	NHL	82	12	14	26	29	4	0	0	0	4
HL TOTALS			311	35	76	111	140	4	0	0	0	4
ST. LOUIS TO	TALS		311	35	76	111	140	4	0	0	0	4



হিটাৰিই



**2008-09:** Tied a career-high by registering four points (1g, 3a) on March 6 at Tampa Bay ... Posted 26 points (9g, 17a) in 30 games since returning to the line-up on Feb. 10 vs. Nancouver ... Had points in 28 of his 64 games ... Ranked 3rd on the team in assists (29) ... Notched 14 multi-point games, 12 two-point games, 1 three-point game and 1 four-point game ... Had 29 assists in 46 games ... Scored the game-winning goal in overtime on Nov. 14 at Chicago ... Tallied his 200th career NHL assist on Oct. 25 vs. Florida ... Tallied his 300th career NHL point on Oct. 13 at Toronto ... Missed 36 games due to injury. **Playoffs:** Made his Blues postseason debut on April 15 at Vancouver.

CAREER: 2007-08: Skated in 33 games for the Anaheim Ducks before being acquired by the Blues on Dec. 14 ... Ranked fourth on the team with 52 points (18g, 34a) ... Ranked second on the team with 34 assists ... Ranked third on the team with 18 goals ... Scored his first goal as a Blue in his St. Louis debut on Dec. 16 vs. Calgary ... Skated in his 400<sup>th</sup> career NHL game on Jan. 11 at Columbus ... Tallied his 100<sup>th</sup> career NHL goal on Feb. 17 vs. Columbus. 2006-07: Appeared in his seventh NHL season, all with Anaheim...finished second on the team in points and third in goals ... had 11-12=23 points with a +7 rating in his last 20 games, including four multi-goal efforts...earned points in 55 of 81 games...recorded 15 multi-point games this past season, including three four-point games (most on the team) and two three-point games...finished the season second on the club's all-time consecutive games played list with 243...is fourth on the all-time franchise records list in goals (88), assists (155) and points (243)...scored two goals, including the overtime game-winner (2nd OT goal of his career, also 10/20/02 vs. COL) on Mar. 31 @ STL...recorded 2-2=4 points on four shots with a +2 on Mar. 16 vs. CHI...recorded points in nine of last 11 home contests (8-10=18)...appeared in his first NHL All-Star Game on Jan. 24 @ DAL - won the NHL's Fastest Skater competition during the 2007 NHL Superskills Showcase...collected a career-high four assists on Jan. 11 @ DAL...earned an assist (200th career NHL point) on Dec. 29 @ CAR...had an eight-game point streak (2-8=10), Dec. 6-20...had a career-long, six-game assist streak (1-7=8 points), Dec. 6-16...played in his 300th career NHL game on Nov. 24 vs. NJ ... scored 2-2=4 points (tying a career high for points) on Nov. 19 vs. PHX ... scored on a penalty shot (C. Joseph), the first of his career on Nov. 3 vs. PHX...scored a goal with 19 seconds left to force OT, tying a career high with nine shots on Oct. 15 vs. DAL ... Playoffs: Finished second in the NHL in goal scoring and PPG...also led team in goal scoring ... holds franchise record for most goals in a single postseason and most shots in a season (previously Joffrey Lupul in 2006 with nine goals and 62 shots)...is T-5th on the Ducks all-time postseason scoring list (12-11=23, with Samuel Pahlsson)...collected 3-1=4 points, recording his first career hat trick (regular or postseason) and the second hat trick in club playoff history on April 25 vs. VAN in Game One of the CSF...also tied a club record for most points by a Duck in a postseason contest (Joffrey Lupul, 4-0=4 points, 5/9/06 vs. COL) on Apr. 25 vs. VAN in Game One of the CSF...scored back-to-back goals (one minute apart) and recorded an assist with a +3 rating on June 4 @ OTT in Game Four of the SCF. 2005-2006: Played in all of the team's 16 postseason contests, leading the team in faceoff win percentage (55.6)...scored a PPG in Game One of the WCF on May 19 vs. EDM...scored his first career playoff goal in Game Five of CQF on Apr. 29 vs. CGY...during the regular season, finished first on team in assists and GWGs (seven), was second on team in goals, points, PPGs (13) and plus/minus (+24), while ranking third in shots (229)...earned a career high for goals, assists and points in a season...had 25-37=62 points in last 48 games of the season...finished second on team in power play points (13-24=37)...sixth in the NHL in faceoff win percentage, and first on the Ducks roster...won at least 50% of his faceoffs in 62-of-82 games...had 24 multiplepoint games...the Ducks were 20-7-3 when he scored a goal...was one of four Ducks players to play in every game...scored 1-2=3, (GWG) on April 10 @ VAN (surpassed the 80-point plateau, becoming just the third Ducks player to

### **HOMETOWN:** Strathroy, Ontario

POSITION: Center SHOOTS: Left

HEIGHT: 5-11 WEIGHT: 190

### BORN: 8-25-77, Strathroy, Ontario

achieve the feat in an Anaheim uniform (Kariya & Selanne both five times))...had a seven-game point streak (3-5=8), Nov. 20-Dec. 3...had a careerlong, five-game assist streak (1-5=6), Nov. 22-30 ... 2003-2004: Scored two goals, both unassisted, Nov. 19 @ DAL...scored 2-1=3 points, Nov. 12 vs. TOR....2002-03: Missed the last 29 games of the regular season with post concussion syndrome (Feb. 7 - Apr. 4) ... missed seven games, Jan. 12-24, with a concussion...had a six-game point streak (4-5=9), Dec. 5-19...scored two goals with a +3 on Dec. 15 vs. PIT...earned two assists on Dec. 8 vs. NSH (had back-to-back multi-point games for the first time in his NHL career)...had a two-game goal streak (2-1=3) on Oct. 20-24, the first goal streak of his career...scored his first career OT goal and had an assist with a +2 on Oct. 20 vs. COL...earned 1-3=4 points on Oct. 10 @ STL (setting a career-high for points in a game and tying his career-high for assists) ... 2001-2002: Completed his first full NHL season (played in 16 games in 2000-2001)...among all NHL rookies, ranked T-8<sup>th</sup> in points (28), seventh in assists (21), and T-4th in GWG (3)...his 21 assists tied the then club rookie record (tied Kariya & Cullen)...led all rookie centers in assists and points from Dec. 1 to the end of the season (recalled on Nov. 30) ... led all rookie centermen in TOI with 15:58 minutes per game ... won 439-of-818 faceoffs (53.7%), leading all NHL rookies in FO% (ranked 20<sup>th</sup> overall in the NHL)...had three multi-point games, including a two-goal game and a three-assist effort...missed three games, Mar. 3-8, due to a concussion... was selected as the runner-up for the Rookie of the Month Award for February, finishing second to Colorado's Radim Vrbata...had a career-high seven-game point streak from Jan. 26-Feb. 13, the longest by a rookie in the NHL in 2001-2002 (2-7=9 points)...earned three assists (a career high which also tied a club rookie record) Feb. 6 vs. PHI...was named to the Canadian AHL All-Star Team for the 2002 Assante & Baker Hughes AHL All-Star Classic (named Jan. 4, did not play)...recorded two goals and an assist, winning 10-of-15 faceoffs on Dec. 18 @ MIN (tied a club rookie record for goals and points in a game) ... recalled from Cincinnati on Nov. 30 ... appeared in 21 games with Cincinnati, scoring 7-25=32 points...led Cincinnati in assists (25) and points (32) at time of recall...played for Team Canada at the 2002 World Championships in Sweden, where he co-led the team in goals (4) and points (5) ... 2000-01: Played 16 games with ANA, scoring 1-0=1 point with six PIM...scored his first NHL goal on Dec. 3 vs. LA...played in his first NHL game on Nov. 12 vs. DET...

COLLEGE CAREER: 1999-2000: Completed his senior season at Colgate University, scoring 58 points (25-33-58) in 34 games...named a Hobey Baker Finalist on Mar. 16, awarded to the top U.S. Collegiate Player...named the 1999-2000 ECAC Player of the Year and was selected to the All-ECAC First Team...led the ECAC in points, goals and assists, while also leading the league in conference scoring with 16-20=36 points in 19 games...led Colgate to a record of 24-92, including a 14-4-2 mark in ECAC play...while at Colgate, he increased his scoring every season...had 19 points (9-10=19) as a freshman, 32 (13-19=32) as a sophomore, 46 (20-26-46) as a junior, and 58 (25-33-58) as a senior...finished with 41 career multi-point games at Colgate.

EACKGROUND: Andy and his wife Gina were married in the summer of 2006 and have a son named Jake ... Lists both Italian and Mexican foods as his favorites... Enjoys his wife's a uthentic spaghetti and meatball dinners at home...His first job was as an assistant to the turkey vaccinator at Cutty Farms, just outside his hometown of Strathroy, Ontario...he made roughly 56 an hour, claiming to be "one of the lucky few" to land a job at the turkey farm..on road trips, either watches DVDs or works on Sudoku puzzles.

TRANSACTIONS: Dec. 14, 2007 – Acquired from Anaheim in exchange for Doug Weight, Michal Birner and a 7<sup>th</sup> round draft choice in the 2008 Entry Draft ... April 3, 2000 – Signed as a free agent with Anaheim.

•



### CAREER HIGHLIGHTS:

MOST GOALS	CAREER HAT-TRICKS:
GAME: 2 – 17 Times – Last, Nov. 14,	None
2008 at Chicago	CAREER PENALTY SHO
MOST ASSISTS	1 (1 Goal) - Nov. 3. 20
GAME: 4 – Jan. 11, 2007 at Dallas	vs. Phoenix
,	(Curtis Joseph – Goal)
MOST POINTS	(outris Josephi – doai)

GAME: 4 - Five Times - Last, March 6, 2009 at Tampa Bay

MOST PIM GAME: 12 - 3 Times - Last, March 9, 2008 vs. Chicago

MOST SHOTS GAME: 9 - Twice - Last, Oct. 15, 2006 vs. Dallas

None
<b>CAREER PENALTY SHOTS:</b> 1 (1 Goal) – Nov. 3, 2006 vs. Phoenix (Curtis Joseph – Goal)
FIRST NHL GAME:

Nov. 12, 2000 vs. Detroit FIRST NHL GOAL:

Dec. 3, 2000 vs. Los Angeles FIRST GAME AS A BLUE:

Dec. 16, 2007 vs. Calgary FIRST GOAL AS A BLUE:

Dec. 16, 2007 vs. Calgary

VERS	US	NHL
TEAM		0.0

TEAM	GP	G	Α	PTS	PIM
Anaheim	4	1	0	1	4
Atlanta	5	1	2	3 3 3	2
Boston	5 5 7	0	2 3	3	4
Buffalo	7	2	1	3	4
Calgary	23	8	7	15	6
Carolina	7	1	2	3	2
Chicago	25	9	12	21	26
Colorado	21	5	5	10	2
Columbus	28	8	11	19	34
Dallas	39	9	10	19	10
Detroit	30	6	13	19	16
Edmonton	24	5	10	15	2
Florida	8	1	4	5	6
Los Angeles	41	8	28	36	14
Minnesota	22	4	9	13	2
Montreal	5	1	2	3	4
Nashville	29	6	20	26	22
New Jersey	4	1	1	2	2
NY Islanders	5	0	3 2 2 3	2 3 2	0
NY Rangers	4	0	2	2	2
Ottawa	5	0	2	2	0
Philadelphia	5 5	1	3	4	2
Phoenix	37	9	15	24	12
Pittsburgh	6	2	1	3	0
St. Louis	21	8	13	21	8
San Jose	35	11	15	26	16
Tampa Bay	5	1	7	8	2
Toronto	5 5	2	4	6	2 4
Vancouver	27	2 9	11	20	10
Washington	4	2	2	4	0
Total	486	121	218	339	218

LONGEST PERSONAL STREAKS:							
GOALS:	4 (1X)	04/13/2006-10/06/2006 (4G)					
ASSISTS:	4 (1A) 6 (1X)	12/06/2006-12/16/2006 (7A)					
POINTS:	11 (1X)	01/23/2006-02/12/2006 (5G-13A)					
GAMES PLAYED:	281	10/17/2003-12/26/2007					

CARE	ER STATS			REGULAR SI	EASON			PLAYO	FFS			
Season	Club	League	GP	G	Α	PTS	PIM	GP	G	Α	PTS	PIM
1996-97	Colgate	ECAC	33	9	10	19	16	_		_	_	_
1997-98	Colgate	ECAC	35	13	19	32	26	_	_	_	_	_
1998-99	Colgate	ECAC	35	20	26	46	42	_	_	_	_	_
1999-2000	Colgate	ECAC	34	25	33	58	49					_
2000-01	Anaheim	NHL	16	1	0	1	6	_	_	_	_	_
	Cincinnati	AHL	46	15	25	40	21	3	0	1	1	2
2001-02	Cincinnati	AHL	21	7	25	32	6					_
	Anaheim	NHL	53	7	21	28	10	_	_	_	_	_
2002-03	Anaheim	NHL	46	10	11	21	14	_	_	_	_	_
2003-04	Anaheim	NHL	79	9	21	30	24	_	_	_	_	_
2004-05	Ingolstadt	Germany	36	13	17	30	26	10	5	2	7	5
2005-06	Anaheim	NHL	82	34	51	85	32	16	2	7	9	10
2006-07	Anaheim	NHL	82	27	51	78	46	21	10	4	14	10
2007-08	St. Louis	NHL	49	14	22	36	32	_	_	_	_	_
	Anaheim	NHL	33	4	12	16	30	_	_	_	_	_
2008-09	St. Louis	NHL	46	15	29	44	24	4	1	3	4	0
NHL TOTALS			486	121	218	339	218	41	13	14	27	20
ST. LOUIS TO	ITALS		95	29	51	80	56	4	1	3	4	0



जित्त<u>ा</u> इन्



2008-09: Among NHL rookies, tied for 8th with 39 points, ranked 6th with 25 assists, tied for 7th with 12 power play points, ranked 3<sup>rd</sup> with a plus-16 rating, and tied for 6th with six power play goals ... Named Rookie of the Month for March by recording 13 points (four goals, nine assists) and a +6 rating in 14 games ... Tallied points in nine games which included an assist and a +3 rating in a 5-2 victory over Dallas Mar. 10, notched a goal and an assist in a 5-2 loss to Detroit Mar. 14, notched a pair of assists in a 5-3 win over Minnesota Mar. 15, tallied a goal and an assist and was named First Star in a 4-2 victory over Vancouver Mar. 26 and registered 1-1-2 and a +3 rating in a 5-2 win at Columbus Mar. 29 that gave the Blues a sweep of the weekend home-and-home series ... Scored his first career game-winning goal on March 20 at Calgary ... Notched 35 points (12g, 23a) in his last 45 games and had 15 points (5g, 10a) in his last 17 games ... Posted a plus-oreven rating in 48 of the 57 games he played in and ranked 2nd on the team with a plus-16 rating ... Posted a career-high four-game point streak (2g, 2a) from Dec. 30-Jan. 9 ... Scored his first career NHL goal on Oct. 22 vs. Detroit ... Tallied the game-winning shootout goal on Oct. 18 vs. Chicago ... Scored his first NHL point (assist) on Oct. 13 at Toronto ... Made his NHL debut on Oct. 10 vs. Nashville. Playoffs: Made his postseason debut on April 15 at Vancouver.

COLLEGE CAREER: 2007-08: Named American Hockey Coaches Association first team West All-American Named to NCAA Midwest Regional All-Tournament Team after recording four points (two assists in each game) in wins over Princeton and Wisconsin ... Named first team All-WCHA & to WCHA Final Five All-Tournament team ... Led team in scoring with 45 points and with 27 assists: tied for team lead in goals (18) while playing against what has been the most difficult schedule in the nation, according to both the KRACH & Pairwise RPI rating system ... UND was 24-2-0 this season in games in which Oshie had a point ... Had five GWG and 16 in his career, second in school history behind Mark Taylor's 18 GWG (1976-80) ... Had 16 multiple-point games in 2007-08 and 41 in his career ... Had 32 points (13g, 19a) in 23 career WCHA and NCAA postseason games ... Total includes 15 points (5g, 10a) in nine NCAA postseason games and 17 points (8g, 9a) in 14 WCHA postseason games ... Oct. 30 WCHA Offensive Player of the Week after scoring hat trick in win at Michigan Tech on Oct. 27 ... Had career-long eight-game point-scoring streak from Dec. 29 to Jan. 26, had four goals and seven assists in streak ... Finished fourth in the WCHA in scoring with 29 points in league games (12g, 17a) and 1.07 point per game average ... Finished 30th on UND's all-time scoring list with 142 career points ... Only eight players in school history scored more points than Oshie in three or fewer years of college. 2006-07: Played in all 43 of North Dakota's games ... Earned third team All-WCHA honors ... Was second on the team in scoring with 52 points (17g, 35a) ... Scored points in 17 of his last 20 games ... In that season-ending 20-game stretch, Oshie had 34 points (12g, 22a) ... Led nation with eight points (4g, 4a) in NCAA tournament ... His four 2007 NCAA tournament goals were second only to teammate Chris Porter's five ... Had 15 multi-point games on the season, second on the team to Ryan Duncan's 17 ... Had four multi-goal games on the season, tied with Jonathan Toews for second-best on the team behind Ryan Duncan's eight ... Had two of the team's eight fourpoint games, tallying four (1g, 3a) against Bemidji State on Jan. 20 and four (3g, 1a) against Michigan on March 24 ... His hat trick was one of

### **HOMETOWN:** Stanwood, Washington

POSITION: Center SHOOTS: Right

HEIGHT: 5-11 WEIGHT: 194

### BORN: 12-23-86, Everett, Washington

three by UND in 2006-07 and the second of Oshie's career ... Named to the all-tournament team at the NCAA West Regional after recording five points (3g, 2a) in two games ... Led the WCHA in assists with 35 in all games; Oshie's total of 35 assists was fourth-best in the nation ... Led team in faceoff percentage, winning 58.6 percent of his draws (190-134) ... Named to the all-tournament team at Dartmouth's Ledyard National Bank Tournament after picking up three assists in two games ... Was stopped on a penalty shot on Dec. 29 by Dartmouth's Mike Devine at 6:07 of the first period in a 4-1 UND win ... Received honorable mention by USCHO when it named its national All-USCHO teams Recipient of UND's Cliff "Fido" Purpur Award, given to the player who demonstrates hard work, determination and being a creator of excitement on the ice ... Earned second letter. 2005-06: Finished tied for second in the nation among freshman with 45 points (24g, 21a) and was ranked first among all players with nine game-winning goals ... Was named to the WCHA All-Rookie Team and Inside College Hockey's (INCH) All-Rookie Team ... Ranked third on North Dakota with 45 points and was tied for first with 24 goals ... Captured WCHA Rookie of the Week and INCH Player of the Week honors for the week of Dec. 19 after scoring four goals including his first collegiate hat trick and both game-winners ... Led North Dakota to the 2006 Frozen Four.

JUNIOR CAREER: 2004-05: Was the top high school scorer in the state of Minnesota while playing for Warroad in 2004-05 ... A member of the 2005 Associated Press First All-Star Team in Minnesota high school hockey ... Was an all-conference football player and medalist on his high school golf team ... Assisted on the game-winning goal in double overtime in the 2005 Minnesota state high school championship game which was Warroad's second title in three years (2003) ... Led Warroad to an undefeated (29-0-2) season in 2004-05 ... Appeared in 11 games with the Sloux Falls Stampede after his high school season ... Was invited to the United States National Junior Evaluation Camp in August 2005 as a candidate for the 2006 IHF U.S. National Junior Team.

INTERNATIONAL CAREER: Appeared in nine games for the United States at the 2009 World Championship ... Played in seven games for Team USA at the 2006 IHF World Junior Championships, registering a goal and 10 penalty minutes.

EACKGROUND: Nickname is "Osh" ... Put on his first pair of skates at age 4 ... Hockey hero growing up was Wayne Gretzky ... Besides hockey, played baseball, basketball, football and soccer growing up ... Enjoys playing golf and video games in his spare time ... His ultimate golf foursome would include Tiger Woods, Carrie Underwood and Christina Aguilera.

TRANSACTIONS: July 30, 2005 - St. Louis' first round selection, 24th overall, in the 2005 Entry Draft.

•



VERSUS	NHL				
TEAM	GP	G	Α	PTS	PIM
Anaheim	0	0	0	0	0
Atlanta	0	0	0	0	0
Boston	1	0	0	0	0
Buffalo	0	0	0	0	0
Calgary Carolina	3	1	0	1	0
Carolina	2	0	1	1 3 4 3 5 1	0
Chicago	5	0 2 3 2 3 0	3	3	4
Colorado	3	2	2	4	2
Columbus	5	3	1	4	6
Dallas	4	2	1	3	0
Detroit	5	3	2	5	4
Edmonton	3	0	1	1	2
Florida	2	0	0	0	0
Los Angeles	2	0	1	1	0
Minnesota	1 0 3 2 5 3 5 4 5 3 2 2 2 1 0	0	0 1 3 2 1 1 2 1 0 1 2 0	0 1 2 0	0 4 2 6 0 4 2 0 0 0 0 0
Montreal	0	0	0	0	0
Nashville	4	0	1	1	0
New Jersey	1	0	ī	ī	0
NY Islanders	1	0	0	0	0
NY Rangers	1	0	0	0	0
Ottawa	1	0	0	0	2
Philadelphia	1	0	2	2	2
Phoenix	4	0	0 2 2 0	2	4
Pittsburgh	1	1	0	0 2 1 0 0	0 0 2 2 4 0 0 4
St. Louis	0	0	0 0	0	0
San Jose	1	0	0	0	4
Tampa Bay	1	0	1	1	Ó
Toronto	1	0 2 0	1 3	1 5	0
Vancouver	4	2	3	5	0
Washington	0		Ō	0	0
Total	57	14	25	39	30

### CAREER HIGHLIGHTS:

MOST GOALS GAME: 1 – 14 Times – Last, April 4, 2009 at Dallas

MOST ASSISTS GAME: 2 – Four Times – Last, March 15, 2009 vs. Minnesota

MOST POINTS GAME: 3 – Jan. 15, 2009 vs. Colorado

MOST PIM GAME: 4 – 3 Times – Last, April 1, 2009 at Chicago

MOST SHOTS GAME: 5 - Feb. 10, 2009 vs. Vancouver

CAREER PENALTY SHOTS: NONE FIRST NHL GAME: Oct. 10, 2008 vs. Nashville FIRST NHL GOAL: Oct. 22, 2008 vs. Detroit FIRST GAME AS A BLUE:

Oct. 10, 2008 vs. Nashville

FIRST GOAL AS A BLUE: Oct. 22, 2008 vs. Detroit

LO	NGE	ST PER	SONAL STREAKS:	
GOA	LS:	2 (1X)	01/03/2009-01/09/2009 (2G)	
ASSI	STS:	3 (1X)	03/14/2009-03/17/2009 (4A)	

ASSISTS:	3 (1X)	03/14/2009-03/17/2009 (4A)
POINTS:	4 (1X)	12/30/2008-01/09/2009 (2G-2A)
GAMES PLAYED	: 32	02/05/2009-04/12/2009

CAREE		REGULAR SEASON				PLAYOFFS						
Season	Club	League	GP	G	A	PTS	PIM	GP	G	Α	PTS	PIM
2004-05	Warroad HS	USHSW	31	37	62	99	22	_	_	_	_	_
	Sioux Falls	USHL	11	3	2	5	6	—	_	_	_	_
2005-06	North Dakota	NCAA	44	24	21	45	33	_	_	_		_
	United States	WJC	7	1	0	1	10	_	_	_	_	_
2006-07	North Dakota	NCAA	43	17	35	52	30	_	_	_		_
2007-08	North Dakota	NCAA	42	18	27	45	57	_	_	_	_	_
2008-09	St. Louis	NHL	57	14	25	39	30	4	0	0	0	2
NHL TOTALS	5		57	14	25	39	30	4	0	0	0	2
ST. LOUIS T	OTALS		57	14	25	39	30	4	0	0	0	2



TRIDIES



**2008-09:** Ranked second on the team with 35 assists, third on the team with 50 points (15g, 35a), fourth with 161 shots and third with a plus-13 rating ... Set career highs in games played (81), goals (15), assists (35), points (50) and penalty minutes (50) ... Posted a plus-or-even rating in 66 of the 81 games he has played in ... Tallied 30 points (13g, 17a) in the last 48 games and had 12 points (6g, 6a) in the last 17 games ... Notched 12 multi-point games, 11 two-point games and 1 three-point game ... Played in his 100th NHL game on Jan. 3 vs. Columbus ... Posted a career-high five-game point streak from Dec. 8-16, collecting five points (0g, 5a) over the span ... Played in the NHL YoungStars game for the second consecutive season. **Playoffs:** Made his postseason debut on April 15 at Vancouver.

**CAREER: 2007-08:** Became the 12th teenager to play for the Blues when he made his NHL debut on Oct. 12 against Colorado and at 19 years 137 days he became the fifth youngest player to play for St. Louis ... Recorded his first career NHL point (assist) on Oct. 12 vs. Colorado ... Scored his first career NHL goal on Nov. 3 vs. Chicago (Nikolai Khabibulin) ... Tied for 13th among all NHL rookies with 27 points (13g, 14a), tied for 9th with 13 goals and ranked 2nd with a plus-16 rating ... Ranked first on the team in plus-minus (+16) ... Posted a plus-

### **HOMETOWN:** Montreal, Quebec

POSITION: Left Wing SHOOTS: Right

HEIGHT: 6-0 WEIGHT: 200

### BORN: 5-28-88, Sherbrooke, Quebec

or-even rating in 52 of his 62 games ... Tallied his first career multi-goal game on Nov. 13 vs. Detroit.

JUNIOR CAREER: 2006-07: Led all Quebec Major Junior Hockey League (QMJHL) rookies in goal scoring (39), plus/minus (+37) and was second in points (83) ... Was named QMJHL Rookie of the Month in November and December, totaling 18 points (9g, 9a) in 13 games and was plus-eight in November while adding 12 points (5g, 7a) in 11 games in December ... Helped Lewiston win the QMJHL title ... Participated in the CHL Top Prospects game as a member of Team Red, registering one assist.

BACKGROUND: Hockey hero growing up was Alexei Kovalev ... Favorite food is filet mignon ... Greatest hockey moment was playing in his first NHL game on Oct. 12, 2007 vs. Colorado and winning the QMJHL title in 2006-07 ... Put on his first pair of skates at two and a half years ... Ultimate golf foursome would include Bobby Orr, Alexei Kovalev and Maurice Richard.

**TRANSACTIONS:** June 22, 2007 – St. Louis's first round selection, 26<sup>th</sup> overall, in the 2007 Entry Draft.



•



VERSUS TEAM		G	A	PTS	PIM
		-			
Anaheim	5 2 3	1	2 1 2 2 1	3	0
Atlanta	2	0	1	1	2 0
Boston	3	1	2	3	
Buffalo	1	1	2	1 3 3 1	0
Calgary	7	0	1	1	0
Carolina	3	0	0	0	6
Chicago	11	3 2 4	3 6	6	8
Colorado	7	2	6	8	6
Columbus	13		6	10	6
Dallas	7	3 2 1	3	6	6
Detroit	13	2	1	3	10
Edmonton	8		3	4	2 2 4
Florida	3	0	0	0	2
Los Angeles	5 6	0	4	4	
Minnesota		1	1	2	0
Montreal	2	0	1	1	4
Nashville	12	3	4	7	10
New Jersey	1	0	1	1	2
NY Islanders	1	0	0	0	0
NY Rangers	1	0	0	0	0
Ottawa	2	0	0	0	0
Philadelphia	1	0	0	0	0
Phoenix	7	3	0	3	4
Pittsburgh	1	0	2	2	0
St. Louis	0	0	0	0	0
San Jose	7	1	3	4	2
Tampa Bay	2	1	0	1	2
Toronto	2 2 8	0	1	1	2
Vancouver	8	1	2	3	8
Washington	2	Ō	Ō	Ō	2 2 8 2
Total	143	28	49	77	88

#### CAREER HIGHLIGHTS:

MOST GOALS	MOST SHOTS
GAME: 2 – Twice – Last, March	GAME: 5 – Three Times – Last,
10, 2009 vs. Dallas	Dec. 30, 2008 vs. New Jersey
MOST ASSISTS	CAREER PENALTY SHOTS:
GAME: 2 – Six Times – Last,	None
March 24, 2009 vs. Los Angeles	FIRST NHL GAME:
MOST POINTS	Oct. 12, 2007 vs. Colorado
<b>GAME:</b> 3 – Nov. 12, 2008 at	FIRST NHL GOAL:
Buffalo	Nov. 3, 2007 vs. Chicago
MOST PIM GAME: 4 – Five Times – Last, Feb. 10, 2009 vs. Vancouver	FIRST GAME AS A BLUE: Oct. 12, 2007 vs. Colorado
· · · · · · · · · · · · · · · · · · ·	FIRST GOAL AS A BLUE: Nov. 3, 2007 vs. Chicago

LONGEST	PER	SONAL STREAKS:
GOALS:	2 (3X)	12/27/2008-12/28/2008 (2G)
ASSISTS:	5 (1X)	12/08/2008-12/16/2008 (5A)
POINTS:	5 (1X)	12/08/2008-12/16/2008 (0G-5A)
GAMES PLAYED:	75	10/25/2008-04/12/2009

CARE	CAREER STATS			<b>REGULAR SEA</b>	ASON		PLAYOFFS					
Season	Club	League	GP	G	Α	PTS	PIM	GP	G	Α	PTS	PIM
2005-06	St. Jerome	QJAHL	51	24	45	69	92	_	_	_	_	_
2006-07	Lewiston	QMJHL	70	39	44	83	75	17	12	16	28	22
2007-08	St. Louis	NHL	62	13	14	27	38	_	_	_	_	_
2008-09	St. Louis	NHL	81	15	35	50	50	4	1	1	2	4
NHL TOTALS	5		143	28	49	77	88	4	1	1	2	4
ST. LOUIS T	OTALS		143	28	49	77	88	4	1	1	2	4



TADIES



**2008-09:** Played in a career-high 69 games ... Blocked a shot in 53 of his 69 games ... Notched a career-high three-game point streak from Jan. 3-11, collecting three points (0g, 3a) over-the-span ... Registered a career-high 30:52 of ice time on Jan. 2 at Carolina ... Scored his first career NHL goal, a game-winner on Dec. 20 vs. Ninnesota ... Recorded a plus-4 rating on Dec. 8 vs. Nashville. **Playoffs:** Made his postseason debut on April 15 vs. Vancovuer.

**CAREER: 2007-08:** Recorded his first NHL point (assist) on March 15 at Anaheim ... Played in six games for the Blues, tallying an assist ... Skated in 34 games with the Rivermen, recording seven assists along with 33 penalty minutes. **2006-07:** Made his NHL debut with the Blues on Oct. 9 at Anaheim ... Played in 19 games for St. Louis, recording six penalty minutes ... Spent the majority of the season with Peoria, skating in 53 games, notching 12 points (4g, 8a) along with 66 penalty minutes. **EUROPEAN CAREER: 2005-06:** 

Appeared in 37 games for Vitkovice HC of the Czech Hockey League, recording an assist and 16 penalty minutes.

#### **HOMETOWN:** Ostrava, Czech Republic

**POSITION:** Defenseman **SHOOTS:** Right

HEIGHT: 6-1 WEIGHT: 225

BORN: 4-28-86, Ostrava, Czech Republic

JUNIOR CAREER: 2004-05: Skated in 65 games for the Kootenay Ice of the WHL, registering 23 points (5g, 23a) along with 85 penalty minutes.

INTERNATIONAL CAREER: Posted a plus-7 rating in seven games played representing the Czech Republic at the 2009 World Championship ... Played in the 2005 and 2006 World Junior Championship, helping the Czech Republic win a bronze medal in 2005.

BACKGROUND: Nickname is "Poley" ... Put on his first pair of skates at age five ... Hockey hero growing up was Jaromir Jagr ... Favorite food is sushi ... Hobbies include tennis and soccer ... His ultimate golf foursome would include Lance Armstrong, Denzel Washington and Michael Schumacher.

TRANSACTIONS: June 27, 2004 St. Louis' sixth round selection, 180th overall.



▼




MOST GOALS GAME: 1 – Dec. 20, 2008 vs. Minnesota	CAREER PENALTY SHOTS: None
MOST ASSISTS GAME: 1 – 15 Times – Last, March 28, 2009 vs. Columbus	FIRST NHL GAME: Oct. 9, 2006 at Anaheim
MOST POINTS GAME: 2 – Dec. 20, 2008 vs. Minnesota	FIRST NHL GOAL: Dec. 20, 2008 vs. Minnesota FIRST GAME AS A BLUE:
MOST PIM GAME: 5 – Dec. 6, 2008 vs. Phoenix	Oct. 9, 2006 at Anaheim
MOST SHOTS GAME: 5 – March 6, 2009 at Tampa Bay	FIRST GOAL AS A BLUE: Dec. 20, 2008 vs. Minnesota

TEAM	GP	G	Α	PTS	PIM
Anaheim	7	0	2	2	2
Atlanta	1	0	0	0	0
Boston	2 1	0	1	1	2
Buffalo	1	0	0	0	0
Calgary	6 2 7	0	0	0	8
Carolina	2	0	0	0	2
Chicago		0	0	0	0
Colorado	3 6	0	0	0	2
Columbus	6	0	2	2	2 2 2
Dallas	5	0	1	1	2
Detroit	7	0	0	0	4
Edmonton	5	0	1	1	6
Florida	2	0	1	1	2
Los Angeles	4	0	1	1	2
Minnesota	6	1	1	2	2 2 2 2 2
Montreal	1	0	0	0	2
Nashville	6	0	0	0	2
New Jersey	1	0	1	1	0
NY Islanders	1	0	0	0	0
NY Rangers	0	0	0	0	0
Ottawa	2	0	0	0	0
Philadelphia	0	0	0	0	0
Phoenix	6	0	1	1	5
Pittsburgh	1	0	0	0	0
St. Louis	0	0	0	0	0
San Jose	5	0	1	1	4
Tampa Bay	1	0	0	0	0
Toronto	1	0	0	0	0
Vancouver	4	0	2	2	0
Washington	1	0	0	0	2
Total	94	1	15	16	51

LONGEST PERSONAL STREAKS:							
GOALS:	1 (1X)	12/20/2008 (1G)					
ASSISTS:	3 (1X)	01/03/2009-01/11/2009 (3A)					
POINTS:	3 (1X)	01/03/2009-01/11/2009 (0G, 3A)					
GAMES PLAYED:	49	10/10/2008-01/17/2009					

CARE	ER STATS			REGULAR SE	ASON			PLAYOFFS				
Season	Club	League	GP	G	Α	PTS	PIM	GP	G	Α	PTS	PIM
2002-03	HC Banik Ostrava-Jr.	CZE-Jr.	23	0	1	1	14	_	_	_	_	_
2003-04	HC Vitkovice-Jr.	CZE-Jr.	52	4	8	12	48	_	_	_	_	_
	Czech Republic	WU-18	7	0	0	0	8	_		_	_	_
2004-05	Kootenay	WHL	65	5	18	23	85	9	0	0	0	6
	Czech Republic	WJC	7	0	2	2	4	_		_	_	_
2005-06	HC Vitkovice Steel	CZE-1	37	0	1	1	16	6	0	0	0	6
	Czech Republic	WU-20	6	0	2	2	6	_	_	_	_	_
2006-07	St. Louis	NHL	19	0	0	0	6	_	_	_	_	_
	Peoria	AHL	53	4	8	12	66	_		_	_	_
2007-08	St. Louis	NHL	6	0	1	1	0	_	_	_	_	_
	Peoria	AHL	34	0	7	7	33	_		_	_	_
2008-09	St. Louis	NHL	69	1	14	15	45	4	0	0	0	0
	Czech Republic	WC	7	0	1	1	6	_	_	_	_	_
NHL TOTALS	5		94	1	15	16	51	4	0	0	0	0
ST. LOUIS T	OTALS		94	1	15	16	51	4	0	0	0	0

### stlouisblues.com



NITE



**2008-09:** Played in his 300th career NHL game on March 14 vs. Detroit ... Registered a four-game assist streak from Dec. 13-20, tying a career high ... Tallied one goal and one assist on Dec. 8 vs. Nashville, recording his first points as a Blue since being acquired from Toronto on Nov. 24 ... Made his Blues debut on Nov. 26 at Colorado ... Played in his 300<sup>th</sup> NHL game on March 17 at Edmonton ... Skated in 20 games with Toronto, notching 4 points (2g, 2a) along with six penalty minutes. **Playoffs:** Made his postseason debut on April 15 at Vancouver.

CAREER: 2007-08: Played 76 games for Toronto collecting 42 points (15 goals, 27 assists) with 32 penalty minutes ... Registered 11 multi-point games ... Collected three points (one goal, two assists) October 25 at Pittsburgh ... Played 200th career NHL game January 9 at Anaheim ... Missed one game due to illness January 15 vs. Carolina ... Collected 100<sup>th</sup> career NHL point (goal) and scored in the shootout January 17 at Boston ... Sustained a shoulder separation January 24 at Washington ... Returned to lineup February 9 after missing five games with shoulder injury ... Collected two points (GWG, assist) February 23 vs. Atlanta ... Scored goals in back-to-back games February 29 at Tampa Bay & March 1 at Washington ... Collected a career-high three assists March 6 at Boston ... Registered a season-high fivegame point-streak (one goal, six assists) March 12 - 22 ... Scored one shootout goal on three shootout attempts. 2006-07: Ranked first in NHL road plus/minus (+23) ... Ranked first (tie) on team in games played (82) ... Ranked second (tie) on team with five gamewinning goals ... Registered a career-high in games played, game-winning goals and shots (192) ... Collected a career-high three goals, five points and a (+4) rating January 4 at Boston ... Registered a season-high (tie) four-game point-streak (five goals, four assists) January 4 - 11 ... .Collected three assists for East YoungStars at NHL YoungStars Game January 23 at Dallas ... Scored fifth game-winning goal of season February 6 at St. Louis Registered a season-high (tie) four-game point-streak (four assists) February 10 - 17 ... Played nine games for Sweden at IIHF World Championships collecting four points (two goals, two assists). 2005-06: Ranked ninth (tie) among NHL rookies and sixth (tie) in team scoring (45) ... Ranked 13th (tie) in goals (18) among NHL rookies ... Ranked fourth among team forwards in average ice time (17:37) ... Ranked fifth on the team in powerplay goals (9)...Made his NHL debut October 5 vs. Ottawa ... Scored his first career NHL goal October 8 vs. Montreal ... Registered a careerhigh six-game point-streak (three goals, four assists) October 8 -20 ... Registered a season-high in points (3) and goals (2) November 3 at Carolina ... Returned after missing seven games due to a dislocated thumb January 2 vs. Pittsburgh.

EUROPEAN CAREER: 2004-05: Finished fifth on Modo of the Swedish Elite League in goals (nine-tie) and sixth in points (17-tie). 2003-04: Finished fifth on Frolunda of the Swedish Elite League in goals (10-tie), fifth in assists (14-tie) and sixth in

#### **HOMETOWN:** Domsjo, Sweden

POSITION: Left Wing SHOOTS: Left

HEIGHT: 6-1 WEIGHT: 206

### BORN: 3-01-84, Winnipeg, Manitoba

points (24) ... Finished second on the team during the playoffs in points (10), third in goals (4-tie), third in assists (6) and fourth in penalty minutes (14). 2002-03: Played 45 games for Frolunda of the Swedish Elite League collecting 15 points (five goals, 10 assists) with 18 penalty minutes ... Played two games for Frolunda of the Swedish Junior League collecting two assists ... Played 16 Swedish Elite League playoff games collecting five points (two goals, three assists) with four penalty minutes. 2001-02: Played 26 games for Frolunda of the Swedish Elite League collecting three assists with 14 penalty minutes ... Played 23 games for Frolunda of the Swedish Junior League collecting 38 points (21 goals, 17 assists) with 47 penalty minutes ... Played 10 Swedish Elite League playoff games collecting three points (one goal, two assists) ... Finished sixth on the team during the playoffs in assists (tie) ... Played two Swedish Junior League playoff games collecting two points (one goal, one assist) with two penalty minutes. 2000-01: Played 23 games for Frolunda of the Swedish Junior League collecting 23 points (11 goals, 12 assists) with 15 penalty minutes ... Played six games for Frolunda 18 of the Swedish Junior League collecting six points (three goals, three assists) with nine penalty minutes ... Played three Swedish Junior League playoff games collecting one goal with two penalty minutes. 1999-2000: Played eight games for Goteburg of the Swedish Junior League collecting 12 points (five goals, seven assists) ... Played 14 games for Frolunda 18 of Swedish Junior League collecting eight points (three goals, five assists) with 16 penalty minutes.

INTERNATIONAL CAREER: Played in nine games for Sweden at the 2007 World Championships ... Represented Sweden at the 2004 World Junior Championships ... Played six games for Sweden at the 2003 World Junior Championships collecting six points (four goals, two assists) with six penalty minutes.

**BACKGROUND:** Favorite vacation spot is Las Vegas ... Favorite television show is 24 and The Office ... Favorite food is pasta ... Non-sports idol is Stevie Wonder ... First job was picking up golf balls at a driving range ... Hobbies include golf and dogs ... Most memorable hockey moment was playing in the 2009 Stanley Cup Playoffs ... Put on his first pair of skates at age 274 ... If he wasn't playing hockey, he would be a police officer ...Son of former NHLer Thomas Steen ... Alex and his wife Sofie have one son, Kingston and are expecting another son in September ... Involved in the "Amadeus Steen Foundation" which enhances the lives of the community's children and youth through non-clinical initiatives that seek to restore hope.

TRANSACTIONS: Nov. 24, 2008 - From Toronto along with Carlo Colaiacovo in exchange for Lee Stempniak ... June 22, 2002 - Toronto's first choice, 24<sup>th</sup> overall in 2002 Entry Draft.

•



#### CAREER HIGHLIGHTS:

MOST GOALS GAME: 3 - Jan. 4, 2007 at Boston MOST ASSISTS GAME: 3 - March 6, 2008 at Boston

MOST POINTS GAME: 5 - Jan. 4, 2007 at Boston

MOST PIM

GAME: 4 - Five Times - Last, Jan. 31, 2009 vs. Philadelphia

MOST SHOTS

GAME: 7 - March 12, 2008 at Philadelphia

CAREER PENALTY SHOTS: NONE FIRST NHL GAME: Oct. 5, 2005 vs. Ottawa FIRST NHL GOAL: Oct. 8, 2005 vs. Montreal FIRST GAME AS A BLUE: Nov. 26, 2008 at Colorado FIRST GOAL AS A BLUE:

Dec. 8, 2008 vs. Nashville

#### ~

TEAM	GP	G	Α	PTS	PIM
Anaheim	5	1	0	1	0
Atlanta	13	5	4	9	8
Boston	27	5	9	14	16
Buffalo	23	8	10	18	10
Calgary	7	1	2	3	6
Carolina	13	5	5	10	4
Chicago	7	0	0	0	6
Colorado	6	0	2	2 7	2
Columbus	8 5	3	4		2 2 0
Dallas	5	0	1	1	
Detroit	8	0	2	2	4
Edmonton	6	0	1	1	0
Florida	12	0	1	1	4
Los Angeles	4	0	0	0	4
Minnesota	5	1	1	2	2 4
Montreal	25	3	6	2 9	
Nashville	6	1	1	2	0
New Jersey	12	3	2	5	4
NY Islanders	11	3	8	11	4
NY Rangers	15	1	1	2	8
Ottawa	25	4	5	9	10
Philadelphia	13	3	6	9	10
Phoenix	6	0	3	3	0
Pittsburgh	12	1	10	11	4
St. Louis	2	1	0	1	0
San Jose	4	0	4	4	4
Tampa Bay	14	3	2	5	2
Toronto	0	0	0	0	0
Vancouver	7	2	0	2	4
Washington	13	2	4	6	8
Total	314	56	94	150	130

птс ....

LONGEST PERSONAL STREAKS:							
GOALS:	2 (2X)	01/03/2009-01/09/2009 (2G)					
ASSISTS:	4 (2X)	12/13/2008-12/20/2008 (5A)					
POINTS:	6 (1X)	10/08/2005-10/20/2005 (3G-4A)					
GAMES PLAYED:	170	01/02/2006-01/12/2008					

CARE	ER STATS			REGULAR SI	ASON			PLAYO	IFFS			
Season	Club	League	GP	G	Α	PTS	PIM	GP	G	Α	PTS	PIM
1999-2000	Goteburg	SWE JR.	8	5	7	12	0	_	_	_	_	_
	Frolunda 18	SWE JR.	14	3	5	8	16	_	_	_	_	_
2000-01	Frolunda	SWE JR.	23	11	12	23	15	3	1	0	1	2
	Frolunda 18	SWE JR.	6	3	3	6	9	_	_	_	_	_
2001-02	Frolunda	SWE	26	0	3	3	14	10	1	2	3	0
	Frolunda	SWE JR.	23	21	17	38	47	2	1	1	2	2
2002-03	Frolunda	SWE	45	5	10	15	18	_	_	_	_	_
	Frolunda	SWE JR.	2	0	2	2	0					
	Sweden	WJC	6	4	2	6	6					
2003-04	Frolunda	SWE	48	10	14	24	50	10	4	6	10	14
	Sweden	WJC	6	2	1	3	4					
2004-05	Modo	SWE	50	9	8	17	26	6	1	0	1	4
2005-06	Toronto	NHL	75	18	27	45	42	_	_	_	_	_
2006-07	Toronto	NHL	82	15	20	35	26	_	_	_	_	_
	Sweden	WC	9	2	2	4	6	_	_	_	_	_
2007-08	Toronto	NHL	76	15	27	42	32	_	_	_	_	_
2008-09	Toronto	NHL	20	2	2	4	6	_	_	_	_	_
	St. Louis	NHL	61	6	18	24	24	4	0	1	1	0
NHL TOTALS			314	56	94	150	130	4	0	1	1	0
ST. LOUIS TO	ITALS		61	6	18	24	24	4	0	1	1	0



जित्त<u>ा</u> इन्



#### **HOMETOWN:** Melrose, Massachusetts

POSITION: Left Wing SHOOTS: Left

HEIGHT: 6-2 WEIGHT: 235

BORN: 3-28-72, Melrose, Massachusetts

2008-09: Notched his 1,000th career point on Nov. 30 at Atlanta, becoming the 72<sup>nd</sup> National Hockey League player to reach this milestone and just the seventh US-born player ... Set a Blues franchise record by recording a goal in each of the team's first six games to start the season ... Registered three points (2g, 1a) on April 10 vs. Columbus, marking the first time that he has had three consecutive multiple-point games in one season since December 2005, when he had four straight three-point games for St. Louis ... Tied for eighth in the NHL with 14 power play goals ... Posted his 200th assist as a Blue on April 10 vs. Columbus ... Scored his 20th goal of the season on March 10 vs. Dallas marking the 15th time in his career that he has scored 20-or-more goals ... Passed Pierre Turgeon for seventh place on the Blues' all-time gamewinning goals list when he scored his 26<sup>th</sup> game-winning goal as a Blue on Feb. 7 vs. Colorado ... Won 51.4% of his face-offs ... Ranked second on the team in power play goals (14), third in shots (185) third in goals (25) and fourth in points (49) ... Recorded his 600th penalty minute as a Blue on Feb. 12 at Nashville ... Played in his 1,100th NHL game on Jan. 29 vs. Ottawa ... Notched his 500th career assist on Jan. 19 at Boston ... Was named to the Western Conference All-Star Team for the fifth time in his career and the second time as a Blue ... Passed Garry Unger for fourth place on the Blues' all-time power play goal list by scoring his 87th career power play goal as a Blue on Jan. 3 vs. Columbus ... Posted a career-high eight-game goal streak (7 goals) from April 5, 2008-Oct. 22, 2008 ... Passed Red Berenson for 6th place on the Blues' all-time goals list on Oct. 11 at New York Islanders by scoring his 173<sup>rd</sup> goal as a Blue. **Playoffs:** Played in four games, registering two penalty minutes.

CAREER: 2007-08: Scored his 500th career goal on April 6 at Columbus, becoming the 41st player in NHL history and fourth American-born player to score 500 goals ... Became the third player in NHL history to record 500 goals and over 2,000 penalty minutes . Ranked third on the team with 58 points (27g, 31a) ... Ranked second on the team with 27 goals and third with 31 assists ... Skated in his 1,000th career NHL game on Dec. 1 vs. Chicago becoming the 224th player in NHL history and the 28th US-born player to skate in 1,000 career NHL games ... Recorded his 300th point as a Blue on Nov. 1 at Minnesota ... Posted a season-high four game point streak (1g, 3a) from oct. 27 to Nov. 3 ... Registered his 2,100th penalty minute on March 1 vs. San Jose. 2006-07: Played in a combined 79 games with St. Louis and Atlanta, recording 58 points (27g, 31a) along with 126 penalty minutes ... Played in his 900th career NHL game on Oct. 9 at Anaheim and scored his 900th NHL point on Jan. 13 vs. Los Angeles ... Notched 43 points (20 goals, 23 assists) in 61 games with St. Louis, ranking second on club in goals and points and led the team with eight power-play goals and 92 penalty minutes at the time of the trade. Playoffs: Skated in four games with the Thrashers, registering three points (1g, 2a) and 12 penalty minutes, 2005-06: Played in 41 games, finishing fourth on the team in points (36), tied for second in goals (15) and tied for second in powerplay goals (10) ... Registered his 1,900<sup>th</sup> career penalty minute on April 1 at Nashville ... Posted a seven-game point streak from Nov. 25-Dec. 13. notching 15 points (8g, 7a) over the span ... Missed 41 games due to injuries. 2004-05: Did Not Play. 2003-04: Ranked first on the team and was ranked 19th in the NHL with 71 points (33g, 38a) ... Ranked first on the

team and was tied for 10th in the NHL with 33 goals ... Ranked third on the team with 38 assists ... Was tied for eighth in the NHL with eight game-winning goals ... Ranked second in the NHL with 18 power-play goals ... Ranked ninth in the NHL with 32 power-play points (18g, 14a) ... Ranked first on the team with 233 shots ... Notched the game-winning goal on March 16 at Los Angeles, marking the ninth time in his career he has posted 30-or-more goals in a season and his fourth consecutive season reaching the 30 goal mark ... Collected at least one point in 52 of his 75 games ... St. Louis recorded a 22-4-3-2 record when he notched a goal and went 32-11-7-2 when he scored a point ... Recorded 16 (8g, 8a) game-winning points ... Selected to his fourth NHL All-Star Team, recording an assist in the contest ... Recorded 17 multiple-point games, 15 two-point games, two three-point games ... Missed three games due to injury ... Served a three-game suspension from Nov. 15-19 ... Posted a three-game point streak from Oct 18-22, notching four points (1g. 3a) over the span ... Registered a three-game goal scoring streak from Nov. 4-8 (four goals over the span) ... Tied a franchise record by notching the game-winning goal for the third consecutive game on Nov. 8 vs. Florida ... Had an unsuccessful penalty shot on Nov. 22 vs. Dallas, his fourth career penalty shot ... He has one goal in the four penalty shot attempts ... Notched a goal with :29 seconds left in regulation on Nov. 25 vs. Boston to tie the game ... Posted a 13-game point streak from Dec. 2 to Jan. 3, collecting 21 points (7g, 14a) over the span ... Registered a goal on Jan. 29 vs. Vancouver, marking the 12th consecutive season he has notched 20-or-more goals in a season ... Posted a five-game assist streak from Jan. 13-21, collecting eight assists over the span ... Recorded his 400th career NHL goal on the power play on Oct. 12 at Colorado, becoming the 74th player in NHL history and the fifth U.S.-born player to reach the milestone ... Recorded his 1,800th career penalty minute on Nov. 13 at San Jose ... Skated in his 800th career NHL contest on Dec. 2 vs. LA ... Registered his 800th career NHL point on Jan. 13 at Montreal ... Notched a goal on the power play on Feb. 22 at Chicago, his 100th goal as a Blue ... Skated in his 200th game as a Blue on March 2 vs. Calgary ... Recorded his 200th point as a Blue on March 9 vs. NY Islanders ... Registered his 400th career NHL assist and his 100th assist as a Blue on March 20 at Dallas. Playoffs: Recorded a pair of assists along with 10 penalty minutes while averaging 19:18 minutes of ice time in five postseason contests. 2002-03: Finished second on the team with 31 goals, marking the eighth time in his career and the third year in a row he has eclipsed the 30-goal mark ... Ranked sixth on the team with 55 points ... Finished first on the team and was tied for 10th in the NHL with 14 power-play tallies ... Ranked fourth on the club with 139 penalty minutes ... Collected his 1,700th career penalty minute on Dec. 17 at Los Angeles ... Tied a career-high six-game goal scoring streak from Jan. 28 to Feb. 11, collecting eight goals over the span ... Tied a career high point streak of 12 games from Jan. 28 to Feb. 23. notching 20 points (11g. 9a) over the span ... Served a four-game suspension from Feb. 27 to March 6 ... St. Louis posted a 14-5-5-0 mark when he notched a goal ... Missed 20 games due to injury. Playoffs: Played in seven games, notching four points (1g, 3a) ... Tallied his 50th career post season point and 150th career post season penalty minute in game five on April 18 at Vancouver ... Collected two power-play assists and one game-winning assist ... Tied for second on the club with 14 penalty minutes. 2001-02: Tied for 12th in the NHL and ranked second

on the team with 75 points (38g, 37a) ... His 75 points marks the fifth time in his career he has collected 50-plus points in one season ... Tied for seventh in the NHL with 38 goals, marking the fifth time in his career he has recorded 30-plus goals in one season ... Ranks fifth among U.S.born players with 367 career goals ... Ranks fourth in the NHL with 295 goals scored since the 1994-95 season ... Is tied for fifth with Jeremy Roenick with 129 power-play goals since the 1991-92 season ... Has posted 30-or-more assists in six of his last nine seasons ... Led the team and tied for eighth in the NHL with 13 power-play goals ... Scored 46 (28g, 18a) of his 75 points on home ice ... Ranked second on the team with 29 points (10g, 19a) on the road ... Ranked third on the team with 21 power-play points (13g, 8a) ... Collected 54 points (25g, 29a) at even strength ... Tied for ninth in the NHL with seven game-winning goals ... Finished third on the club with 117 penalty minutes ... Led the club with 244 shots on goal ... Recorded 22 multi-point games; 17 two-point games, five three-point games ... Recorded his 700th NHL point on April 5 vs. Chicago ... Played in his 700th NHL game while registering a goal and a pair of assists on Jan. 21 at Boston ... Posted a plus-or-even rating in 55 of the 73 games he played in, and tied for second on the team with a plus 21 ranking ... Playoffs: Finished tied for second on the team with 10 points (5g, 5a) ... Recorded his first career post-season hat trick on May 7 vs. Detroit ... Three of his five assists came on the power play. 2000-01: Traded to the Blues from Phoenix in exchange for Michal Handzus, Ladislav Nagy, Jeff Taffe and the Blues' first-round selection in the 2002 Entry Draft on March 13 ... Played in the final 12 games, collecting eight points (6g, 2a) ... Recorded 29 goals and 42 assists for 71 points in 64 games with Phoenix, prior to the trade ... Scored 35 goals, marking the sixth time in his career he has recorded 30-or-more goals in a season ... His 79 points ranked second on the team and tied for 21st in the NHL ... His 35 goals tied for 19th in the league ... Played in his 600th career NHL game on Nov. 30 at Dallas ... Posted his 300th career NHL assist on March 10 vs. Montreal ... Ranks second in Phoenix/Winnipeg organization history with 323 goals and third with 623 points. 1999-2000: Finished fourth on the team in goals with 22 and third with five power-play goals ... The Coyotes recorded a 16-1-1 record when he scored a goal and an 18-4-2 mark when he registered a point ... Scored his first penalty shot goal on Jan. 12 vs. Pittsburgh (J. Aubin) ... Missed 38 games due to injury and two for a suspension. 1998-99: Ranked 24th in the NHL in points with 68, 15th with 36 goals and third with 12 shorthanded goals ... Led the Coyotes in goal scoring for the fourth consecutive season and fifth time in his career with 36 goals .. Led the club in power-play goals (11), game-winning goals (seven) and shots (258) ... Finished second on the team with 151 penalty minutes ... Set a career high with a plus-22 rating ... Registered four assists, including his 500th career NHL point at Edmonton on March 30 ... Posted a career-high 11 shots on goal on March 23 at Dallas ... Recorded his eighth career hat-trick on March 7 vs. Nashville ... Appeared in his 500th career NHL game on Feb. 20 at Florida ... Represented North America at his third consecutive All-Star Game ... Missed 12 games due to injuries. 1997-98: Led the Coyotes in scoring for the fourth time in five seasons and has recorded 40 goals in a season for the fourth time in his career ... Ranked sixth in the NHL with 40 goals ... Posted his 200th career NHL assist on Jan. 26 vs. Vancouver ... Played for North America, making his second consecutive All-Star appearance, collecting two goals and one assist ... Notched his fifth career hat-trick on Dec. 1 at Florida ... Registered his 200th career NHL goal on Oct. 26 vs. Buffalo ... Played in his 400th career NHL game on Oct. 29 at Edmonton ... Missed seven games with a fractured rib. 1996-97: Became the first U.S.-born player to lead the NHL in goals (52), establishing a career-high ... Became the fourth player in NHL history to record 50 goals and 200 penalty minutes ... Led the team in penalty minutes (228) ... Ranked first on the club and seventh in the NHL with seven game-winning goals ... Recorded his 50th goal on April 6 at Colorado and was the first player in the NHL to hit the 50-goal mark that season ... Scored four goals in one game for the first time in his career on March 20 at Chicago ... Played in his first NHL All-Star Game. 1995-96: Was chosen as the NHL's top left-winger by The Sporting News ... Tied for seventh in the NHL with 50 goals ... Finished 15th in the NHL with 98 points, while ranking second in the league with 20 power play tallies ... Set career-highs in all offensive categories ... Led the club with a plus 11 rating ... Played in his 300th career NHL game on March 27 at

Colorado ... Named player of the week for the week of March 25, collecting 10 points (5g, 5a) over the span ... Registered his 50th goal of the season on April 5 vs. Los Angeles. 1994-95: Played in all 48 games during the shortened season ... Ranked second on team with 51 points ... Tied for second on the team with three shorthanded assists ... Ranked second on the club with 22 goals ... Had a five-point game on April 7 vs. Vancouver, recording two goals and three assists ... Led the team with 152 penalty minutes. 1993-94: Was named captain of the Jets on Nov. 6 ... Led the club in points with 81 (41g, 40a) ... Scored 22 power-play goals, ranking fifth in the NHL ... Ranked second on the club with three shorthanded goals ... Was the only let to play in all 84 games ... Ranked second on the team with 255 penalty minutes ... Named NHL Player of the Week for the week ending Dec. 5, recording 11 points over the span ... Notched his 100th career NHL point on Dec. 20 vs. Anaheim . Registered his first career hat-trick on Oct. 23 at Philadelphia. 1992-93: Set career-highs in all offensive categories, goals (28), assists (23) and points (51) ... Played in 83 games, missing one due to injury ... Posted a 12-game scoring streak, recording 13 points over the span ... Recorded four goals in four post-season contests. 1991-92: Joined the Jets in February, following his stint with the U.S. Junior National Team and 1992 Olympic Team ... Played in his first NHL game and notched his first NHL point/assist on Feb. 28 vs. Vancouver ... Recorded his first NHL goal on March 8 vs. Minnesota.

INTERNATIONAL CAREER: Skated in his fourth Winter Olympic Games in Torino, Italy for Team USA ... Was named to the 2004 United States World Cup Team, collecting six points (5g, 1a) in five matches played, including a four-goal performance versus Russia on Sept. 7 ... Captured a silver medal at the 2002 Olympic Winter Games in Salt Lake City, representing Team USA ... Represented Team USA at the 1998 Winter Olympics in Nagano ... Represented Team USA at the 1998 Winter Olympics in Sagano ... Represented the U.S. at the World Cup of Hockey in 1996, serving as an assistant captain and captured the championship ... Finished third in the tournament at the World Cup with five goals and ranked eighth with six points ... Helped Team USA to a fourth-place finish at the 1992 Olympic Games in Albertville, France ... Played 85 games for the U.S. National Team, collecting 20 points (10g, 10a).

COLLEGE CAREER: Spent one season at Boston University ... Scored 40 points (17g, 23a) in 37 contests ... Named to Hockey East All-Rookie Team (1990-91) ... Helped the Terriers reach the NCAA Finals.

**BACKGROUND:** Nickname is "Walt" ... Favorite movie is "Slap Shot" ... First cousin of exNHLer forward Tom Fitzgerald ... Was teammates and roommates with ex-Blue Dallas Drake in Winnipeg and Phoenix ... Most memorable hockey moments are winning the 2002 silver medal at the Olympics and winning the 1996 World Cup of Hockey ... Is a golf and Boston Red Sox fanatic ... Played in the Fleet Boston Classic with PGA Seniors David Stockton and Rocky Thompson ... Started "Tkachuk's Corner" which he donates season tickets to various nonprofit organizations ... Is passionate about youth hockey...Spends his summer in Cape Cod ... Keith and his wife, Chantal, have three children: Matthew, Braeden, and Taryn.

TRANSACTIONS: June 30, 2007 - Signed by St. Louis ... June 26, 2007 - Rights traded to St. Louis from Atlanta along with a conditional 4<sup>th</sup> round draft choice in 2008 in exchange for a conditional 1<sup>st</sup> round draft choice in 2008 (previously acquired from Atlanta on Feb. 25, 2007). Feb. 25, 2007 - Traded to Atlanta for a first round draft choice in 2007 (traded to Calgary for their 18th choice which the Blues drafted lan Cole), a third round draft choice in 2007 (Brett Sonne), a second round draft choice in 2008 and forward Glen Metropolit ... March 13, 2001 -Traded to St. Louis from Phoenix in exchange for Michal Handzus, Ladislav Nagy, Jeff Taffe and the Blues' 2002 first round selection (Ben Eager) ... June 16, 1990 - Winnipeg's first-round selection, 19th overall.

# **KEITH TKACHUK**

जि<u>येग्रि</u>स्ट

-

VERSUS					
TEAM	GP	G	Α	PTS	PIM
Anaheim	54	27	22	49	120
Atlanta	8	5	4	9	28
Boston	25	14	18	32	31
Buffalo	23	13	13	26	60
Calgary	60	27	24	51	122
Carolina	25	10	9	19	31
Chicago	77	33	33	66	171
Colorado	52	25	27	52	84
Columbus	45	23	21	44	38
Dallas	62	32	25	57	159
Detroit	78	32	25	57	168
Edmonton	59	25	26	51	81
Florida	20	13	7	20	59
Los Angeles	62	26	27	53	123
Minnesota	23	6	8	14	43
Montreal	20	7	12	19	70
Nashville	46	17	23	40	76
New Jersey	19	7	6	13	28
NY Islanders	21	12	9	21	59
NY Rangers	19	9	6	15	32
Ottawa	23	8	13	21	14
Philadelphia	21	15	13	28	41
Phoenix	21	9	9	18	45
Pittsburgh	22	12	8	20	51
St. Louis	39	16	15	31	60
San Jose	64	33	31	64	119
Tampa Bay	25	13	13	26	20
Toronto	37	20	13	33	90
Vancouver	61	24	36	60	128
Washington	23	12	12	24	12
Total	1134	525	508	1033	2163

#### CAREER HIGHLIGHTS:

MOST GOALS GAME: 4 - Twice - Last, March 20, 1997 at Chicago

MOST ASSISTS GAME: 5 – Feb. 23, 2001 at Buffalo

MOST POINTS GAME: 5 - 4 Times - Last, Feb. 23, 2001 at Buffalo

MOST PIM GAME: 26 – Jan. 15, 1997 at Buffalo

MOST SHOTS GAME: 11 – March 23, 1999 vs. Dallas

CAREER HAT-TRICKS: 9 – Last, Dec. 20, 2000 vs. Calgary

**CAREER PENALTY SHOTS:** 5 (1 Goal) – Last, March 11, 2006 vs. Los Angeles (Mathieu Garon – Save)


FIRST NHL GAME: Feb. 28, 1992 at Vancouver

FIRST NHL GOAL: March 18, 1992 at Minnesota

FIRST GAME AS A BLUE: March 14, 2001 at Minnesota



•



CAREER	CTATC			DEC	ULAR SEA	CON				PLAYOFFS		
Season		League	GP	G	ULAR SEA	PTS	PIM	GP	G	A	PTS	PIM
1990-91	Boston U.	H-East	36	17	23	40	70		ŭ		110	
1990-91 1991-92	United States	Nat-Team	45	10	10	20	141		_			
1331-32	United States	Olympics	4J 8	10	10	20	141					
	Winnipeg	NHL	17	3	5	8	28	7	3	0	3	30
1992-93	Winnipeg	NHL	83	28	23	51	201	6	4	Ő	4	14
1993-94	Winnipeg	NHL	84	41	40	81	255	_	_	_	_	_
1994-95	Winnipeg	NHL	48	22	29	51	152	_	_	_	_	_
1995-96	Winnipeg	NHL	76	50	48	98	156	6	1	2	3	22
	United States	World Cup	7	5	1	6	44	_	_	_	_	
1996-97	Phoenix	NHL	81	52	34	86	228	7	6	0	6	7
1997-98	Phoenix	NHL	69	40	26	66	147	6	3	3	6	10
	United States	Olympics	4	0	2	2	6	_	_	_	_	_
1998-99	Phoenix	NHL	68	36	32	68	151	7	1	3	4	13
1999-2000	Phoenix	NHL	50	22	21	43	82	5	1	1	2	4
2000-01	Phoenix	NHL	64	29	42	71	108	_	_	—	_	_
	St. Louis	NHL	12	6	2	8	14	15	2	7	9	20
2001-02	St. Louis	NHL	73	38	37	75	117	10	5	5	10	18
	United States	Olympics	5	2	0	2	2	_	_	_	_	_
2002-03	St. Louis	NHL	56	31	24	55	139	7	1	3	4	14
2003-04	St. Louis	NHL	75	33	38	71	83	5	0	2	2	10
	United States	World Cup	5	5	1	6	23	_	_		_	_
2004-05					id Not Pla							
2005-06	St. Louis	NHL	41	15	21	36	46	_	_	_	_	_
2006-07	St. Louis	NHL	61	20	23	43	92	_	_	_	_	_
	Atlanta	NHL	18	7	8	15	34	4	1	2	3	12
2007-08	St. Louis	NHL	79	27	31	58	69		_		_	_
2008-09	St. Louis	NHL	79	25	24	49	61	4	0	0	0	2
NHL TOTALS			1134	525	508	1033	2163	89	28	28	56	176
ST. LOUIS TOTALS			476	195	200	395	621	41	8	17	25	64

### stlouisblues.com



TADIES



**2008-09:** Made his Blues debut on Oct. 11 at NY Islanders ... Tallied his first point (assist) as a Blue on Oct. 16 vs. Dallas ... Played in a career-high 58 games ... Posted a plus-or-even rating in 45 of his 58 games ... Registered his 100th career penalty minute on Feb. 16 vs. New York Rangers. **Playoffs:** Made his postseason debut on April 15 at Vancouver.

CAREER: 2007-08: Played in 55 games with the Vancouver Canucks, registering one assist, 33 penalty minutes and a plus-one rating. 2006-07: Played the majority of the season with Los Angeles, tying a careerhigh nine points (3g, 6a) ... Scored his first NHL goal on Feb. 6. 2007 at Tampa Bay ... Appeared in seven games with the Manchester Monarchs (AHL), recording four points (1g, 3a) along with two penalty minutes. 2005-06: In his first season as a King appeared in 53 games averaging 15:03 of ice time/game ... Played in the first 12 games of the season before sustaining a broken right foot after blocking a shot in practice that sidelined him for seven games ... Returned to the lineup vs. Vancouver on 11/17/05 and played in 19 of the next 21 games before suffering a hip flexor injury that shelved him for six contests ... Missed an additional 16 games due to coach's decision ... Had three assists (0-3+3) and a plus-3 rating in 14 December games ... Recorded three assists in a five-game stretch that lasted from 12/21-12/29/05 ... Played in his 100<sup>th</sup> NHL game at St. Louis on 3/1/06 ... Had the primary assist on Luc Robitaille's franchise

record 551<sup>st</sup> goal as a King vs. Atlanta on 1/19/06. **2004-05**: Led the Kings' AHL affiliate of Manchester and finished third in the AHL with a +35 rating ... Placed third in scoring among Monarchs defensemen with 23 points (Denis Grebeshkov/49 points: Tim Gleason/24 points) ... Appeared in 79 games, the most by any of the club's blueliners. **2003-04**: Spent the season with the Chicago Wolves of the AHL ... Ranked second on the team with a +21 rating ... Was a "plus" or "even" in 64 of 78 regular season games ... Was recalled 2/9/04 to Atlanta for one game (no points). **2002-03**: Split the season between Atlanta and Chicago (AHL) ... Began the season in the AHL and was recalled to the Thrashers 10/30/02 ... Was reassigned 2/11/03 ... Recorded his first NHL points of the campaign with a pair of assists 11/28/02 vs. the New

#### **HOMETOWN:** East Lansing, Michigan

**POSITION:** Defenseman **SHOOTS:** Right

HEIGHT: 5-9 WEIGHT: 186

### BORN: 5-2-78, Bramalea, Ontario

York Rangers ... Set career highs for points (5) and games (40) with Atlanta. **2001-02**: Spent the bulk of his second pro season with Chicago (AHL) ... Was recalled on three occasions making his NHL debut 11/27/01 at Montreal ... Recorded his first NHL point with an assist 12/1/01 at Florida ... Member of the AHL Calder Cup Champion Chicago Wolves. **2000-01**: In his first pro season played in the IHL for Orlando and helped them win the Turner Cup ... Led the IHL with a +20 during the regular season.

COLLEGE CAREER: 1996-2000: Played in a total of 163 games at Michigan State totaling 48 points (5g, 43a).

BACKGROUND: Hockey hero growing up was Wayne Gretzky ... Put on his first pair of skates at age three ... Best hockey moment was winning the Turner Cup and Calder Cup ... Ultimate golf foursome would include Bill Clinton, Steve Jobs and Jennifer Aniston ... Favorite movie is Illusionist ... Favorite actor is Matthew McConaughey and favorite actress is Jennifer Aniston ... Mike and his wife Rhianna have one son, Owen.

TRANSACTIONS: July 10, 2008 - Signed by St. Louis as a free agent ... Oct. 2, 2007 - Claimed on waivers by Vancouver from Pittsburgh ... Aug. 8, 2007 -Signed as a free agent by Pittsburgh ... July 16, 2004 -Signed as a free agent by Los Angeles ... June 15, 2000 -Signed as a free agent by Atlanta.



stlouisblues.com

•



#### CAREER HIGHLIGHTS:

MOST GOALS GAME: 1 - Three Times - Last, March 23, 2007 at Chicago

MOST ASSISTS GAME: 2 - Nov. 28, 2002 vs. N.Y. Rangers

MOST POINTS GAME: 2 - Twice - Last, Feb. 6, 2007 at Tampa Bay

MOST PIM **GAME:** 15 – Feb. 16, 2008 vs. Edmonton

MOST SHOTS GAME: 6 - Nov. 21, 2007 at Minnesota

CAREER PENALTY SHOTS: NONE

FIRST NHL GAME: Nov. 27, 2001 at Montreal

FIRST NHL GOAL: Feb. 6, 2007 at Tampa Bay

FIRST GAME AS A BLUE:

Oct. 11, 2008 at N.Y. Islanders

FIRST GOAL AS A BLUE: None

#### **VERSUS NHL** TEAM GP G

ICAIN	ur	u	A	FIS	FIM
Anaheim	18	0	1	1	12
Atlanta	2	0	1	1	0
Boston	6	0	1	1	8
Buffalo	2	0	1	1	2
Calgary	16	0	3	3	2 2 2 4
Carolina	8	0	0	0	2
Chicago	12	1	0	1	
Colorado	14	0	4	4	4
Columbus	10	1	0	1	2 6
Dallas	17	0	4	4	6
Detroit	9	0	0	0	4
Edmonton	16	0	2	2	25
Florida	9	0	1	1	4
Los Angeles	5	0	0	0	0
Minnesota	10	0	0	0	0
Montreal	5	0	0	0	0
Nashville	8	0	1	1	0
New Jersey	1	0	0	0	0
NY Islanders	5	0	0	0	0
NY Rangers	5	0	2	2	6
Ottawa	5	0	0	0	2
Philadelphia	7	0	2	2	2 2 6
Phoenix	16	0	1	1	6
Pittsburgh	3	0	0	0	0
St. Louis	6	0	1	1	0
San Jose	19	0	1	1	4
Tampa Bay	6	1	2	3	0
Toronto	6	0	0	0	4
Vancouver	9	0	1	1	4
Washington	7	0	0	0	2
Total	262	3	29	32	105

Α PTS PIM

LONGEST	PER	SONAL STREAKS:
GOALS:	1 (3X)	03/23/2007 (1G)
ASSISTS:	3 (1X)	12/28/2005-01/14/2006 (3A)
POINTS:	3 (1X)	12/28/2005-01/14/2006 (OG, 3A)
GAMES PLAYED:	37	10/31/2002-01/19/2003

CARE	ER STATS			REGULAR S	EASON			PLAYO	FFS			
Season	Club	League	GP	G	A	PTS	PIM	GP	G	Α	PTS	PIM
1996-97	Michigan State	NCAA	39	0	7	7	46	_	_	_	_	_
1997-98	Michigan State	NCAA	44	4	22	26	68	_	_	_	_	_
1998-99	Michigan State	NCAA	42	1	6	7	54	_	_	_	_	_
1999-2000	Michigan State	NCAA	38	0	8	8	34	_	_		_	
2000-01	Orlando	IHL	68	0	8	8	34	16	0	2	2	8
2001-02	Atlanta	NHL	16	0	1	1	10	_	_	_	_	_
	Chicago	AHL	58	2	8	10	67	25	1	3	4	21
2002-03	Atlanta	NHL	40	0	5	5	20	_	_	_	_	_
	Chicago	AHL	33	2	2	4	32	9	0	3	3	4
2003-04	Atlanta	NHL	1	0	0	0	0	_	_	_	_	_
	Chicago	AHL	78	3	14	17	89	9	2	2	4	20
2004-05	Manchester	AHL	79	1	22	23	61	6	0	1	1	0
2005-06	Los Angeles	NHL	53	0	9	9	14	_	_	_	_	_
2006-07	Los Angeles	NHL	39	3	6	9	16	_	_	_	_	_
	Manchester	AHL	7	1	3	4	2	_			_	
2007-08	Vancouver	NHL	55	0	1	1	33	_	_	_	_	_
2008-09	St. Louis	NHL	58	0	7	7	12	4	0	0	0	0
NHL TOTALS			262	3	29	32	105	4	0	0	0	0
ST. LOUIS TO	ITALS		58	0	7	7	12	4	0	0	0	0



TADILES



**2008-09:** Registered career highs in games played (64), goals (13), assists (8), points (21) and penalty minutes (89) ... Posted a plus-or-even rating in 52 of the 64 games he has played in ... Registered his 200th career penalty minute on Jan. 15 vs. Colorado ... Notched a goal and scored the gamewinning shootout goal in his first career shootout attempt en route to the game's 1st star in a 3-2 win on Dec. 27 vs. San Jose ... Scored his first two goals as a member of the Blues on Dec. 13 at San lose. marking the second time in his career that he has notched a two-goal game ... Made his Blues debut on Nov. 21 vs. Anaheim, notching an assist ... Played in 13 games with Peoria, recording six points (4g, 2a) and 46 penalty minutes. Playoffs: Made his Blues postseason debut on April 15 at Vancouver.

CAREER: 2007-08: Skated in 41 games with the Stars, registering three points (1g, 2a) along with 46 penalty minutes. Playoffs: Played in six games with Dallas, registering eight penalty minutes, 2006-07: Appeared in his second NHL season and first full NHL campaign ... In 59 games, collected nine points (4-5-9) with 86 penalty minutes ... Netted his first NHL goal on Nov. 7 at Montreal ... Netted his first career two-goal game on Nov. 12 at St. Louis ... Registered a career-high 22 PIM on March 12 at Los Angeles. 2005-06: split the season between Edmonton and the AHL's Hamilton Bulldogs ... Was a plus or even player in 15 of his 19 games with the Oilers ... Averaged a-point-a-game with 40 points (26-14-40) in 40 games with Hamilton ... Ranked first on Hamilton in goals and power play goals (16) ... Made his NHL debut on Oct. 10 at Anaheim ... Notched his first NHL point with an assist on Apr. 3 vs. Phoenix ... Tied for 14th among NHL rookies in points, was 11th in goals and first in game-winners (1). Playoffs: Played in 10 playoff games during Edmonton's run to the Stanley Cup Finals ... Notched two assists in Game Three vs. Detroit in the first

#### **HOMETOWN:** Madison, Wisconsin

POSITION: Left Wing SHOOTS: Left

HEIGHT: 6-5 WEIGHT: 231

BORN: 3-1-81, Madison, Wisconsin

round (a 4-3 double-OT win).

MINOR CAREER: 2004-05: Finished third on the Edmonton Roadrunners in points (40) in 76 games and tied for the team lead in goals (22). 2003-04: Appeared in 65 games with Toronto of the American Hockey League and registered 13 goals and six assists for 19 points.

**COLLEGE CAREER:** Played four seasons with the University of Wisconsin of the Western Collegiate Hockey Association (WCHA) from 1999 - 2003...In 141 career games with the Badgers, tallied 35 goals and 24 assists for 59 points with 228 penalty minutes.

JUNIOR CAREER: Spent two seasons as a member of the United States Development Program, playing for the U.S. National Under-18 Team from 1997-1999 ... Recorded 89 points (43-46-89) with 265 penalty minutes in 139 games for the national program.

#### **INTERNATIONAL CAREER:**

Was a member of Team USA at the 2000 World Junior Hockey Championships in Sweden.

BACKGROUND: Nickname is "Winny" ... Lists his first job as mowing lawns ... His favorite sports growing up (outside of hockey) were baseball and tennis ... His favorite movie is Top Gun ... Lists his most memorable moment as playing in the Stanley Cup Playoffs in 2009.

TRANSACTIONS: July 16, 2008 – Signed by St. Louis as a free agent ... July 6, 2007 – Signed by Dallas as a free agent ... June 24, 2000 – Edmonton's second round selection, 35<sup>th</sup> overall in the 2000 Entry Draft.

▼



#### CAREER HIGHLIGHTS:

MOST GOALS GAME: 2 - Twice - Last, Dec. 13, 2008 at San Jose

MOST ASSISTS GAME: 1 - 16 Times - Last, April2, 2009 at Detroit

MOST POINTS GAME: 2 - Three Times - Last, Feb. 12, 2009 at Nashville

MOST PIM GAME: 22 - March 12, 2007 at Los Angeles

MOST SHOTS GAME: 5 - Twice - Last, Jan. 31, 2009 vs. Philadelphia CAREER PENALTY SHOTS: NONE

FIRST NHL GAME:

Oct. 10, 2005 at Anaheim FIRST NHL GOAL:

Nov. 7, 2006 at Montreal

FIRST GAME AS A BLUE:

Nov. 21, 2008 vs. Anaheim

FIRST GOAL AS A BLUE: Dec. 13, 2008 at San Jose

#### TEAM GP G PTS PIM А Anaheim Atlanta Boston Buffalo Calgary Carolina Chicago Colorado Columbus Dallas Detroit Edmonton Florida Los Angeles Minnesota Montreal Nashville New Jersey NY Islanders Ō Ō NY Rangers Ottawa Philadelphia

VERSUS NHL

Phoenix

Pittsburgh

St. Louis

San Jose

Toronto

Total

Vancouver

Washington

Tampa Bay

LONGEST	PERS	SONAL STREAKS:
GOALS:	1 (16X)	04/07/2009 (1G)
ASSISTS:	2 (1X)	04/01/2009-04/02/2009 (2A)
POINTS:	2 (5X)	04/01/2009-04/02/2009 (0G, 2A)
GAMES PLAYED:	58	12/06/2008-04/12/2009

CARE	ER STATS			REGULAR SE	ASON			PLAYO	IFFS			
Season	Club	League	GP	G	Α	PTS	PIM	GP	G	Α	PTS	PIM
1997-98	US Jr. Nat. Team	USHL	5	2	1	3	6	_	_			_
	US Nat Under-18	NAHL	40	11	17	28	84	_	_	_	_	_
1998-99	US Jr. Nat. Team	USHL	48	14	23	37	103		_			
1999-2000	Univ. of Wisconsin	NCAA	33	9	9	18	48	_	_	_	_	_
2000-01	Univ. of Wisconsin	NCAA	41	7	9	16	71	_	_	_	_	_
2001-02	Univ. of Wisconsin	NCAA	38	14	20	34	38	_	_	_	_	_
2002-03	Univ. of Wisconsin	NCAA	38	10	6	16	58	_	_	_	_	_
2003-04	Toronto	AHL	65	13	6	19	85	3	0	0	0	2
2004-05	Edmonton	AHL	76	22	18	40	143		_			
2005-06	Edmonton	NHL	19	0	1	1	21	10	1	2	3	4
	Hamilton	AHL	40	26	14	40	118	_	_	_	_	_
2006-07	Edmonton	NHL	59	4	5	9	86	_	_	_	_	_
2007-08	Dallas	NHL	41	1	2	3	46	6	0	0	0	8
	lowa	AHL	1	0	0	0	2	_	_	_	_	_
2008-09	St. Louis	NHL	64	13	8	21	89	4	0	0	0	10
	Peoria	AHL	13	4	2	6	46	_	_	_	_	_
NHL TOTALS			183	18	16	34	242	20	1	2	3	22
ST. LOUIS TO	TALS		64	13	8	21	89	4	0	0	0	10





Ŧ





# WHATEVER IT TAKES.

FREE CHECKING ONLINE BANKING ONLINE STATEMENTS MORTGAGES BUSINESS BANKING COMMERCIAL LOANS

OFFICIAL BANK







16 LOCATIONS St. Louis, Metro and Southern Illinois WWW.PEOPLESNATIONALBANK.COM

MEMBER FDIC







### **POSITION:** Center **SHOOTS:** Right

HEIGHT: 6-0 WEIGHT: 197

BORN: 4-23-73, Ottawa, Ontario

### ACQUIRED: Signed as a free agent, 9-8-09

CARE		5		REGULA	R SEASON				PLA	YOFFS		
Season	Club	League	GP	G	Α	PTS	PIM	GP	G	Α	PTS	PIM
1990-91 1991-92	Sudbury Sudbury	OHL OHL	2 66	0 31	2 54	2 85	0 22	9	2	2	4	2
1991-92	Sudbury	OHL	66	44	54 62	106	56	9 14	9	10	19	26
1993-94	N.Y. Islanders	NHL	1	0	0	0	0	14	3	10	15	20
1333-34	Salt Lake	IHL	76	23	35	58	61	_	_	_	_	_
1994-95	Denver	IHL	59	13	18	31	65	6	0	2	2	0
1995-96	N.Y. Islanders	NHL	19	1	3	4	13	_	_	_	_	_
	Worcester	AHL	51	11	15	26	33	4	2	1	3	0
1996-97	N.Y. Islanders	NHL	50	6	7	13	33	_	_	_	_	_
	Utah	IHL	17	4	8	12	10	6	0	4	4	4
1997-98	Ottawa	NHL	9	2	0	2	9	_	_	_	_	_
	Hartford	AHL	54	16	30	46	40	15	2	6	8	22
	Detroit	IHL	10	0	1	1	2	_	_	_	_	_
1998-99	N.Y. Rangers	NHL	3	0	0	0	0	7	_	_	_	
	Hartford	AHL	59	29	51	80	73	'	5	4	9	10
1999-2000	N.Y. Rangers	NHL	17	0 28	0 54	0 82	0 101	23	7	16	23	24
2000-01	Hartford N.Y. Rangers	NHL	3	28	0	0	101		,			
2000-01	N.T. Kangers Hartford	AHI	75	32	69	101	73	5	0	6	6	6
2001-02	Bern	Swiss-A	44	17	36	53	60	5	0	0	0	0
2002-03	Los Angeles	NHL	66	12	26	38	30	_	_	_	_	_
2002 00	Manchester	AHI	2	3	0	3	4	_	_	_	_	_
2003-04	Los Angeles	NHL	57	14	21	35	33	_	_	_	_	_
2004-05	Rapperswii-Jona	Swiss-A	12	7	10	17	22	_	_	_	_	_
2005-06	Los Angeles	NHL	62	13	28	41	46	_	_	_	_	_
2006-07	Los Angeles	NHL	67	11	33	44	62	_	_	_	_	_
2007-08	Los Angeles	NHL	77	8	27	35	63	_	_	_	_	_
2008-09	Los Angeles	NHL	56	5	4	9	63	_	_	_	_	_
NHL TOTALS			471	72	149	221	353	_	_	_	_	_



BRENDAN BELL

DEREK ARMSTRONG

POSITION: Defenseman

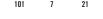
SHOOTS: Left

HEIGHT: 6-1 WEIGHT: 215

BORN: 3-31-83, Ottawa, Ontario


### ACQUIRED: Signed as a free agent, 7-31-09

CARE	ER STATS	5		REGULA	R SEASON				PLA	YOFFS		
Season	Club	League	GP	G	Α	PTS	PIM	GP	G	A	PTS	PIM
1999-2000	Ottawa	OHL	48	1	32	33	34	5	0	1	1	4
2000-01	Ottawa	OHL	68	7	32	39	59	20	1	11	12	22
2001-02	Ottawa	OHL	67	10	36	46	56	13	2	5	7	25
2002-03	Ottawa	OHL	55	14	39	53	46	23	8	19	27	25
2003-04	St. John's	AHL	74	7	18	25	72	_	_	_	_	_
2004-05	St. John's	AHL	75	6	25	31	57	5	0	1	1	2
2005-06	Toronto	NHL	1	0	0	0	0	_	_	_	_	_
	Toronto	AHL	70	6	37	43	99	5	0	4	4	10
2006-07	Toronto	NHL	31	1	4	5	19	_	_	_	_	_
	Phoenix	NHL	14	0	2	2	8	_	_	_	_	_
2007-08	Phoenix	NHL	2	0	0	0	0	_	_	_	_	_
	San Antonio	AHL	69	7	24	31	80	7	2	5	7	10
2008-09	Ottawa	NHL	53	6	15	21	24	_	_	_	_	_
	Binghamton	AHL	15	6	9	15	12	_				
NHL TOTALS			101	7	21	28	51	_	_	_	_	_



BEN

BISHOP



•


### **POSITION:** Goaltender **CATCHES:** Left

HEIGHT: 6-7 WEIGHT: 215

BORN: 11-21-86, Denver, Colorado

DRAFTED: 3rd Round, 85th Overall, 7-30-05

CARE		rs:		R	EGULA	R SE/	SON					PLAYO	FFS				
Season	Club	League	GP	W	L	T	MINS	GA	SO	AVG	GP	W	L	MINS	GA	SO	AVG
2004-05	Texas	NAHL	45	35	8	0	2577	83	5	1.93	11	9	2	660	30	0	2.73
2005-06	Maine	NCAA	31	21	8	2	1788	68	0	2.28	_	_	_	_	_	_	_
2006-07	Maine	NCAA	34	21	9	2	1906	68	3	2.14	_	_	_	_	_	_	_
2007-08	Maine	NCAA	34	13	18	3	1972	80	2	2.43	_	_	_	_	_	_	_
	Peoria	AHL	5	2	2	1	302	12	0	2.38	_	_	_	_	_	_	_
2008-09	St. Louis	NHL	6	1	1	1	245	12	0	2.94	_	_	_	_	_	_	_
	Peoria	AHL	33	15	16	1	1898	89	1	2.81	_	_	_	_	—	_	_
NHL TOTAL	S		6	1	1	1	245	12	0	2.94	-	_	_	_	_	_	_
ST. LOUIS	TOTALS		6	1	1	1	245	12	0	2.94	_	_	_	_	_	_	_



# ADAM Cracknell

**POSITION:** Right Wing **SHOOTS:** Right

HEIGHT: 6-2 WEIGHT: 210

BORN: 7-15-85, Prince Albert, Saskatchewan

### ACQUIRED: Signed as a free agent, 7-23-09

CARE	ER STAT	5		REGULA	R SEASON				PLA	YOFFS		
Season	Club	League	GP	G	Α	PTS	PIM	GP	G	A	PTS	PIM
2002-03	Kootenay	WHL	67	7	4	11	37	11	0	0	0	2
2003-04	Kootenay	WHL	72	26	35	61	63	4	1	1	2	2
2004-05	Kootenay	WHL	72	19	29	48	65	16	8	8	16	6
2005-06	Kootenay	WHL	72	42	51	93	85	6	1	4	5	6
	Omaha	AHL	6	1	2	3	2	_	_	_	_	_
2006-07	Las Vegas	ECHL	31	8	14	22	35	8	3	3	6	6
2007-08	Quad City	AHL	4	1	0	1	0	_	_	_	_	_
	Las Vegas	ECHL	61	29	30	59	47	21	9	13	22	4
2008-09	Quad City	AHL	79	10	16	26	36	_	_	_	_	_





### **POSITION:** Center **SHOOTS:** Left

### HEIGHT: 6-0 WEIGHT: 205

**BORN:** 1-14-87, Prince George, British Columbia

### DRAFTED: 6th Round, 171st Overall, 7-30-05

CARE	ER STATS			REGULA	R SEASON				PLA	YOFFS		
Season	Club	League	GP	G	Α	PTS	PIM	GP	G	A	PTS	PIM
2002-03	Prince George	WHL	15	4	4	8	0	4	0	0	0	2
2003-04	Prince George	WHL	65	7	30	37	38	_	_	_	_	_
2004-05	Prince George	WHL	72	18	38	56	24	_	_	_	_	_
2005-06	Prince George	WHL	71	30	33	63	51	5	0	0	0	4
2006-07	Prince George	WHL	58	18	32	50	63	15	9	10	19	6
2007-08	Peoria	AHL	69	16	26	42	38	_	_	_	_	_
2008-09	Peoria	AHL	76	12	21	33	43	20	1	8	9	38





NICHOLAS DRAZENOVIC

POSITION: Center SHOOTS: Left

HEIGHT: 6-1 WEIGHT: 198


**BORN:** 5-8-89, Rodovre, Denmark

### DRAFTED: 1st Round, 13th Overall, 6-22-07

CARE	ER STATS			REGULA	R SEASON				PL/	YOFFS		
Season	Club	League	GP	G	Α	PTS	PIM	GP	G	A	PTS	PIM
2006-07	Frolunda Jr.	SWE Jr.	39	18	37	55	58	_	_	_	_	_
2007-08	Vastra Frolunda	SEL	14	0	2	2	4	7	0	1	1	2
	Boras	Swe-1	19	2	6	8	8	_	_	_	_	_
2008-09	Vastra Frolunda	SWE	48	12	17	29	28	10	3	1	4	12

T.J.

FAST



▼

**POSITION:** Defenseman **SHOOTS:** Left

HEIGHT: 6-0 WEIGHT: 195

BORN: 9-2-87, Calgary, Alberta

ACOUIRED: From Los Angeles for the Blues' 2009 5th round draft choice on June 4, 2008

CARE	ER STATS	6		REGULA	R SEASON				PL/	YOFFS		
Season	Club	League	GP	G	Α	PTS	PIM	GP	G	A	PTS	PIM
2003-04	Calgary	AJHL	10	0	2	2	0			_	_	_
2004-05	Camrose	AJHL	58	8	28	36	40	_	—	_	_	_
2005-06	U. of Denver	NCAA	39	1	6	7	26	_	_	_	_	_
2006-07	U. of Denver	NCAA	19	0	4	4	14	_	_	_	_	_
	Tri-City	WHL	26	3	19	22	30	6	0	1	1	14
2007-08	Tri-City	WHL	71	17	37	54	92	16	1	8	9	16
2008-09	Peoria	AHL	46	1	4	5	12	_	_	_	_	_
	Alaska	ECHL	9	0	1	1	6	18	0	5	5	11



## JONATHAN Filewich

POSITION: Right Wing SHOOTS: Left

HEIGHT: 6-2 WEIGHT: 208

BORN: 10-2-84, Kelowna, British Columbia

**ACQUIRED:** From Pittsburgh in exchange for a conditional 6th round draft choice in 2010 on Dec. 19, 2009.

CARE	ER STATS			REGULA	R SEASON				PLA	YOFFS		
Season	Club	League	GP	G	Α	PTS	PIM	GP	G	A	PTS	PIM
1999-2000	Prince George	WHL	3	0	0	0	2	_	_	_	_	_
2000-01	Prince George	WHL	61	9	16	25	32	_	_	_	_	_
2001-02	Prince George	WHL	66	13	19	32	23	7	2	0	2	2
2002-03	Prince George	WHL	51	27	27	54	45	5	1	1	2	2
2003-04	Prince George	WHL	72	30	25	55	52	_	_	_	_	_
2004-05	Lethbridge	WHL	68	42	38	80	26	5	1	1	2	2
2005-06	Wilkes-Barre	AHL	73	22	14	36	40	11	6	4	10	6
2006-07	Wilkes-Barre	AHL	80	30	26	56	38	11	4	2	6	8
2007-08	Pittsburgh	NHL	5	0	0	0	0	_	_	_	_	_
	Wilkes-Barre	AHL	71	10	21	31	44	13	1	2	3	2
2008-09	Wilkes-Barre	AHL	19	2	2	4	6	_	_	_	_	_
	Peoria	AHL	49	5	10	15	12	7	2	1	3	6
NHL TOTALS			5	0	0	0	0	_	_	_	_	_






### **POSITION:** Defenseman **SHOOTS:** Left

HEIGHT: 5-11 WEIGHT: 195

BORN: 3-30-83, Maryville, Illinois

### ACQUIRED: Signed as a free agent, 7-20-09

CARE	ER STATS			REGULA	R SEASON				PL/	YOFFS		
Season	Club	League	GP	G	A	PTS	PIM	GP	G	Α	PTS	PIM
2000-01	Sioux City	USHL	38	0	5	5	28	3	0	0	0	0
2001-02	Sioux City	USHL	56	3	10	13	48	12	2	1	3	6
2002-03	Sioux City	USHL	60	12	31	43	28	4	0	3	3	6
2003-04	St. Cloud State	NCAA	29	6	7	13	22	_	_	_	_	_
2004-05	St. Cloud State	NCAA	36	8	14	22	86	_	—	_	_	_
2005-06	St. Cloud State	NCAA	40	6	21	27	55	_	_	_	_	_
2006-07	St. Cloud State	NCAA	38	6	18	24	37	_	_	_	_	_
	Springfield	AHL	10	3	1	4	4	_	_	_	_	_
2007-08	Norfolk	AHL	39	1	4	5	37	_	_	_	_	_
	Rockford	AHL	20	4	7	11	43	11	0	1	1	6
2008-09	Peoria	AHL	68	8	24	32	50	7	0	2	2	6



## ALEXANDER HELLSTROM

JUSTIN

**FLETCHER** 

POSITION: Defenseman SHO

SHOOTS: Left

HEIGHT: 6-3 WEIGHT: 210

BORN: 4-17-87, Falun, Sweden

### **DRAFTED:** 7th Round, 184th Overall, 6-24-06

CARE	ER STATS	•		REGULA	R SEASON				PL/	YOFFS		
Season	Club	League	GP	G	Α	PTS	PIM	GP	G	A	PTS	PIM
2005-06	IF Bjorkloron	SWE2	31	1	0	1	45	_		_	_	_
2006-07	IF Bjorkloron	SWE2	39	0	5	5	104	_	_		_	_
2007-08	Peoria	AHL	35	3	2	5	38	_	_		_	_
2008-09	Peoria	AHL	40	0	1	1	37	_	_	_	_	_
	Alaska	ECHL	9	0	3	3	7	_	_		_	_



•

JONAS JUNLAND

**POSITION:** Defenseman **SHOOTS:** Left

HEIGHT: 6-2 WEIGHT: 200

BORN: 11-15-87, Linkoping, Sweden

DRAFTED: 3rd Round, 64th Overall, 6-24-06

CARE	ER STATS			REGULA	R SEASON				PLA	YOFFS		
Season	Club	League	GP	G	Α	PTS	PIM	GP	G	A	PTS	PIM
2005-06	Linkoping	SWE-20	32	17	23	40	44	_	_	_	_	_
	Linkoping	SWE	4	0	0	0	0	_	_	_	_	_
2006-07	Linkoping	SEL	41	1	4	5	22	_	_	_	_	_
	Oskarshamm IK	SWE-1	4	0	3	3	4	_	_	_	_	
2007-08	Linkoping	SEL	52	3	17	20	42	16	4	3	7	18
2008-09	St. Louis	NHL	1	0	0	0	2	_	_	_	_	_
	Peoria	AHL	70	13	18	31	52	5	0	1	1	6
NHL TOTALS	5	1	0	0	0	2	_	_	_	_	_	
ST. LOUIS T	LOUIS TOTALS 1				0	0	2	_	_	_	_	_





**POSITION: Center SHOOTS:** Right

HEIGHT: 6-0 WEIGHT: 208

BORN: 11-29-87, Opava, Czech Republic

### **DRAFTED:** 2nd Round, 31st Overall, 6-24-06

CARE	ER STATS			REGULA	R SEASON				PLA	YOFFS		
Season	Club	League	GP	G	A	PTS	PIM	GP	G	A	PTS	PIM
2005-06	Vitkovice HC	Czech	42	5	9	14	50	6	0	1	1	2
	Czech Republic	WJC	6	2	0	2	6	_	_	_	_	_
2006-07	Vitkovice HC	Czech	44	9	7	16	54	_	_	_	_	_
2007-08	Alaska	ECHL	12	2	0	2	4	_	_	_	_	_
	Vitkovice HC	Czech	8	1	1	2	6	_	_	_	_	_
	Slovan HC	Czech	5	0	1	1	10	_	_	_	_	_
2008-09	Peoria	AHL	18	1	0	1	15	_	_	_	_	_
	Alaska	ECHL	30	6	14	20	65	21	1	2	3	10





### **POSITION:** Defenseman **SHOOTS:** Left

HEIGHT: 6-1 WEIGHT: 205

BORN: 8-31-82, Rochester, Minnesota

### ACQUIRED: Signed as a free agent, 7-29-09

CARE	ER STATS			REGULA	R SEASON				PLA	YOFFS		
Season	Club	League	GP	G	Α	PTS	PIM	GP	G	Α	PTS	PIM
1998-99	Rochester	USHL	53	3	8	11	33	_	_	_	_	_
1999-2000	Rochester	USHL	10	0	0	0	14	_	_	_	_	_
	Omaha	USHL	11	1	2	3	8	4	0	0	0	0
2001-02	U. of Nebraska-Omaha	NCAA	26	0	4	4	28	_	_	_	_	_
2002-03	Kamloops	WHL	29	1	17	18	34	_	_	_	_	_
	Hartford	AHL	45	0	6	6	32	2	0	1	1	0
2003-04	N.Y. Rangers	NHL	8	0	0	0	0	_	_	_	_	_
	Hartford	AHL	68	4	11	15	50	16	1	3	4	14
2004-05	Hartford	AHL	74	7	18	25	74	4	0	0	0	4
2005-06	N.Y. Rangers	NHL	1	0	0	0	2	_	_	_	_	_
	Hartford	AHL	11	2	3	5	16	_	_	_	_	_
2006-07	N.Y. Rangers	NHL	1	0	0	0	0	_	_	_	_	_
	Hartford	AHL	60	6	19	25	62	7	2	0	2	2
2007-08	Norfolk	AHL	16	3	3	6	4	_	_	_	_	_
	lowa	AHL	53	4	11	15	32	_	_	_	_	_
2008-09	Khabarovsk Amur	RUS	9	0	0	0	4	_	_	_		_
NHL TOTALS			10	0	0	0	2	_	_	_	_	_

POSITION: Right Wing SHOOTS: Left



## NIKOLAI Lemtyugov

BRYCE

LAMPMAN

HEIGHT: 6-0 WEIGHT: 200

BORN: 1-15-86, St. Petersburg, Russia

### **DRAFTED:** 7th Round, 219th Overall, 7-30-05

CARE	ER STATS			REGULA	R SEASON				PL/	YOFFS		
Season	Club	League	GP	G	Α	PTS	PIM	GP	G	A	PTS	PIM
2004-05	CSKA Moscow	Russia	11	1	1	2	16	_	_	_	_	_
	CSKA-2 Moscow	Russia-3	34	18	19	27	78	6	2	0	2	4
2005-06	CSKA Moscow	Russia	37	9	11	20	45	7	1	1	2	8
	Russia	WU-20	6	4	1	5	0	_	_	_	_	_
2006-07	Cherepovets	Russia	51	11	8	19	50	_	_	_	_	
2007-08	Peoria	AHL	69	22	15	37	71	_	_	_	_	_
2008-09	Cherepovets	RUS	21	7	4	11	8	_	_	_	_	_

CAM

PADDOCK



•

**POSITION:** Center SHOOTS: Right

HEIGHT: 6-1 WEIGHT: 205

BORN: 3-22-83, North Vancouver, BC

ACOUIRED: Signed as a free agent, 7-15-08

CARE	ER STATS			REGULA	R SEASON				PLA	YOFFS		
Season	Club	League	GP	G	Α	PTS	PIM	GP	G	Α	PTS	PIM
1999-2000	Kelowna	WHL	46	5	5	10	42	5	0	0	0	0
2000-01	Kelowna	WHL	72	14	10	24	110	6	0	0	0	4
2001-02	Kelowna	WHL	72	38	35	73	122	15	8	6	14	35
2002-03	Kelowna	WHL	71	33	26	59	107	19	11	8	19	18
2003-04	Wilkes-Barre/Scranton	AHL	1	0	0	0	2	_	_	_	_	_
	Kelowna	WHL	62	17	22	39	86	16	3	4	7	22
2004-05	Wilkes-Barre/Scranton	AHL	16	0	0	0	13	_	_	_	_	_
	Wheeling	ECHL	53	11	18	29	70	_	_	_	_	_
2005-06	Wheeling	ECHL	61	14	24	38	90	9	0	0	0	12
	Wilkes-Barre/Scranton	AHL	4	0	0	0	2	_	_	_	_	_
2006-07	Phoenix	ECHL	46	11	20	31	117	3	2	0	2	9
	San Antonio	AHL	22	0	2	2	13	_	_	_	_	_
2007-08	San Antonio	AHL	78	12	13	25	107	7	0	2	2	18
2008-09	St. Louis	NHL	16	2	1	3	0	_	_	_	_	_
	Peoria	AHL	60	8	7	15	96	7	2	2	4	0
NHL TOTALS			16	2	1	3	0	_	_	_	_	_
ST. LOUIS TO	TALS		16	2	1	3	0	—	_	_	-	





POSITION: Right Wing SHOOTS: Left

HEIGHT: 5-11 WEIGHT: 185

BORN: 9-7-89, Livonia, Michigan

### DRAFTED: 2nd Round, 44th Overall, 6-23-07

CARE	ER STATS			REGULA	R SEASON				PL/	YOFFS		
Season	Club	League	GP	G	Α	PTS	PIM	GP	G	Α	PTS	PIM
2005-06	Des Moines	USHL	58	10	23	33	53	11	2	4	6	15
2006-07	Des Moines	USHL	56	22	45	67	62	8	6	5	11	6
2007-08	U. of Michigan	NCAA	43	10	34	44	22	_	_	_	_	_
2008-09	U. of Michigan	NCAA	39	13	37	50	26					_
	Peoria	AHL	4	2	0	2	4	4	0	1	1	2
	United States	WJC	6	2	3	5	10	_	_	_	_	_





### **POSITION:** Right Wing **SHOOTS:** Right

HEIGHT: 6-3 WEIGHT: 230

BORN: 4-18-89, North York, Ontario

DRAFTED: 6th Round, 160th Overall, 6-23-07

CARE	ER STATS			REGULA	R SEASON				PL/	YOFFS		
Season	Club	League	GP	G	Α	PTS	PIM	GP	G	A	PTS	PIM
2006-07	Erie	OHL	52	7	3	10	176	_		_	_	_
2007-08	Erie	OHL	21	3	3	6	41	_	_	_	_	_
	Sault Ste. Marie	OHL	42	4	11	15	83	14	2	1	3	12
2008-09	Sault Ste. Marie	OHL	36	9	6	15	68	_	_	_	_	_
	Brampton	OHL	27	11	11	22	57	21	8	7	15	29





ANTHONY

PELUSO

POSITION: Center SHOOTS: Left

HEIGHT: 6-1 WEIGHT: 210

BORN: 5-29-84, Toronto, Ontario

### ACOUIRED: Signed as a free agent, 8-21-07

CARE	ER STATS			REGULA	R SEASON				PLA	YOFFS		
Season	Club	League	GP	G	A	PTS	PIM	GP	G	A	PTS	PIM
2002-03	Lincoln	USHL	59	13	22	35	74	10	4	3	7	10
2003-04	North Dakota	NCAA	41	10	15	25	46	_	_	_	_	_
2004-05	North Dakota	NCAA	43	12	3	15	36	_	_	_	_	_
2005-06	North Dakota	NCAA	45	7	15	22	36	_	_	_	_	_
2006-07	North Dakota	NCAA	43	13	17	30	38	_	_	_	_	_
2007-08	Peoria	AHL	80	12	25	37	72	_	_	_		_
2008-09	St. Louis	NHL	6	1	1	2	0	_	_	_	_	_
	Peoria	AHL	74	7	16	23	72	7	1	1	2	0
NHL TOTALS			6	1	1	2	0	_	_	_	_	_
ST. LOUIS T	DTALS	1	1	2	0	_	_	_	_	_		

RYAN

REAVES



▼


### **POSITION:** Right Wing **SHOOTS:** Right

HEIGHT: 6-1 WEIGHT: 225

BORN: 1-20-87, Winnipeg, Manitoba

DRAFTED: 5th Round, 156th Overall, 7-30-05

CARE	ER STATS			REGULA	R SEASON				PL/	YOFFS		
Season	Club	League	GP	G	Α	PTS	PIM	GP	G	A	PTS	PIM
2002-03	Ravenscourt HS	MHSAA	21	15	22	37	66	_	_	_	_	_
2003-04	Ravenscourt HS	MHSAA	19	20	12	32	82	_	_	_		_
2004-05	Brandon	WHL	64	7	9	16	79	23	2	4	6	43
2005-06	Brandon	WHL	68	14	14	28	91	6	0	1	1	8
2006-07	Brandon	WHL	69	15	20	35	76	11	1	4	5	19
2007-08	Alaska	ECHL	9	2	0	2	42	2	0	0	0	22
	Peoria	AHL	31	4	3	7	46	_	_	_	_	
2008-09	Peoria	AHL	57	8	9	17	130	4	0	0	0	2



# DANNY Richmond

**POSITION:** Defenseman SHOOTS: Left


HEIGHT: 6-0 WEIGHT: 185

### BORN: 8-01-84, Chicago, Illinois

ACQUIRED: March 4, 2009 From Pittsburgh in exchange for Andy Wozniewski

CARE	ER STATS			REGULA	R SEASON				PLA	YOFFS		
Season	Club	League	GP	G	Α	PTS	PIM	GP	G	A	PTS	PIM
2001-02	Chicago	USHL	56	8	45	53	129	4	0	4	4	20
2002-03	Univ. of Michigan	NCAA	43	3	19	22	48	_	_	_	_	_
2003-04	London	OHL	59	13	22	35	92	15	5	6	11	10
2004-05	Lowell	AHL	63	4	9	13	139	6	0	2	2	8
2005-06	Carolina	NHL	10	0	1	1	7	_	_	_		_
	Chicago	NHL	10	0	0	0	18	_	_	_		_
	Lowell	AHL	32	4	11	15	60					_
	Norfolk	AHL	31	4	8	12	42	3	0	1	1	2
2006-07	Chicago	NHL	22	0	2	2	48	_	_	_	_	_
	Norfolk	AHL	57	10	24	34	144	6	0	0	0	8
2007-08	Chicago	NHL	7	0	0	0	2	_	_	_	_	_
	Rockford	AHL	40	2	12	14	156					_
2008-09	Wilkes-Barre	AHL	55	3	14	17	108	_				_
	Peoria	AHL	18	1	4	5	21					_
NHL TOTALS			49	0	3	3	75	_	_	_	_	_





### POSITION: Left Wing SHOOTS: Right

HEIGHT: 6-1 WEIGHT: 209

### BORN: 6-10-83, Moscow, Russia

ACQUIRED: Jan. 29, 2006 From Nashville in exchange for Mike Sillinger.

CARE	ER STATS			REGULA	R SEASON				PLA	YOFFS		
Season	Club	League	GP	G	Α	PTS	PIM	GP	G	Α	PTS	PIM
1999-2000	Spartak 2	RUS-3	14	6	5	11	10	_	_	_	_	_
	Spartak Moscow	RUS-2	14	1	0	1	2	_	_	_	_	
2000-01	Spartak 2	RUS-3				STATIS	STICS NOT A	VAILABLE				
2001-02	HK CSKA Moscow	RUS-2	23	7	6	13	8					
	Spartak Moscow	RUS	12	0	0	0	2	_	_	_	_	_
	HK CSKA 2	RUS-3	13	7	9	16	14	_	_	_	_	
2002-03	Quebec	QMJHL	51	36	46	82	60	11	5	12	17	14
2003-04	Nashville	NHL	2	0	0	0	0	_	_	_	—	_
	Milwaukee	AHL	63	23	20	43	46	22	2	6	8	17
2004-05	Milwaukee	AHL	70	20	15	35	31	6	1	0	1	2
2005-06	St. Louis	NHL	22	3	2	5	6	_	_	_	—	_
	Peoria	AHL	12	3	2	5	8	2	1	0	1	0
	Milwaukee	AHL	46	14	15	29	34	_	_	_	_	_
2006-07	Chekhov Vityaz	RUS	37	9	5	14	36	3	0	0	0	2
2007-08	CSKA Moscow	RUS	54	12	9	21	57	6	1	2	3	8
2008-09	St. Petersburg SKA	RUS	17	0	1	1	41	_	_	_	_	_
	Nizhny Novgorod Torpedo	RUS	33	4	8	12	22	3	1	1	2	2
NHL TOTALS			24	3	2	5	6	_	_	_	_	
ST. LOUIS TO	ITALS		22	3	2	5	6	_	_	_	_	_





TIMOFEI

SHISHKANOV

### POSITION: Center SHOOTS: Left

HEIGHT: 6-0 WEIGHT: 190

BORN: 5-16-89, Chilliwack, British Columbia

### DRAFTED: 3rd Round, 85th Overall, 6-23-07

CARE	ER STATS			REGULA	R SEASON				PL/	YOFFS		
Season	Club	League	GP	G	Α	PTS	PIM	GP	G	A	PTS	PIM
2004-05	Calgary	WHL	6	0	0	0	2	_	_	_	_	_
2005-06	Calgary	WHL	64	12	9	21	38	13	1	2	3	8
2006-07	Calgary	WHL	71	21	9	30	65	18	5	1	6	22
2007-08	Calgary	WHL	29	8	12	20	12	16	3	1	4	14
2008-09	Calgary	WHL	62	48	52	100	58	14	7	9	16	18
	Canada	WJC	6	1	2	3	0	_	_	_	_	_



•

### **POSITION: Center SHOOTS: Left**

HEIGHT: 5-11 WEIGHT: 190

BORN: 9-30-82, Quebec City, Quebec

**ACQUIRED:** From Boston for 5th Round pick (Denis Reul) in the 2007 Entry Draft, 1-16-07

CARE		6		REGULA	R SEASON				PLA	YOFFS		
Season	Club	League	GP	G	Α	PTS	PIM	GP	G	Α	PTS	PIM
2000-01	Omaha	USHL	44	17	14	31	101	11	6	6	12	12
2001-02	Notre Dame	NCAA	33	6	11	17	38	_	_	_		_
2002-03	Notre Dame	NCAA	39	14	9	23	44	_	_	_	_	_
2003-04	Nuernberg	DEL	44	9	20	29	83	6	0	1	1	6
2004-05	Nuernberg	DEL	51	24	30	54	60	6	2	1	3	8
2005-06	lowa	AHL	51	14	17	31	42	_	_		_	_
	Edmonton	NHL	3	0	0	0	0	_	_	_	_	_
	Boston	NHL	17	1	3	4	10	_	_	_	_	_
	Providence	AHL		_	_	_	_	6	0	5	5	12
2006-07	Boston	NHL	21	0	2	2	19	_	_	_	_	_
	Providence	AHL	11	3	9	12	12			_		
	Peoria	AHL	39	11	17	28	35	_	_	_	_	_
2007-08	St. Louis	NHL	12	1	ĩ	2	9	_	_	_	_	_
	Peoria	AHL	43	13	11	24	69	_	_	_	_	_
2008-09	St. Louis	NHL	34	3	4	7	20	_	_	_	_	_
	Peoria	AHL	30	12	7	19	21	6	2	2	4	2
NHL TOTALS	5		87	5	10	15	58	_	_	_	_	_
ST. LOUIS T	OTALS		46	4	5	9	29	_	_	_	—	_





YAN

STASTNY

### **POSITION:** Defenseman **SHOOTS:** Right

HEIGHT: 6-2 WEIGHT: 215

BORN: 10-30-84, Melfort, Saskatchewan

### ACQUIRED: Signed as a free agent, 10-9-08

CARE	ER STATS	5		REGULA	R SEASON				PLA	YOFFS		
Season	Club	League	GP	G	Α	PTS	PIM	GP	G	A	PTS	PIM
2003-04	Ohio State	NCAA	30	2	5	7	8	_	_	_	_	_
2004-05	Ohio State	NCAA	31	1	4	5	32	_	_	_	_	_
2005-06	Ohio State	NCAA	23	3	2	5	37	_	_	_	_	_
2006-07	Ohio State	NCAA	35	7	11	18	55	_	_	_	_	_
	Albany	AHL	1	0	0	0	0	_	_	_	_	_
2007-08	Peoria	AHL	34	1	2	3	61		_	_	_	
	Las Vegas	ECHL	25	2	7	9	68	16	0	4	4	12
2008-09	St. Louis	NHL	30	0	3	3	39	_	_	_	_	_
	Peoria	AHL	29	2	3	5	67	3	0	0	0	11
NHL TOTALS	;		30	0	3	3	39	_	_	_	_	_
ST. LOUIS T	OTALS		30	0	3	3	39	_	_	_		_





### **POSITION:** Center **SHOOTS:** Left

HEIGHT: 5-10 WEIGHT: 195

BORN: 3-24-85, Wahnapitae, Ontario

### ACQUIRED: Signed as a free agent, 3-19-08

CARE	ER STATS			REGULA	R SEASON				PL/	YOFFS		
Season	Club	League	GP	G	Α	PTS	PIM	GP	G	A	PTS	PIM
2002-03	Ottawa	OHL	62	10	18	28	13	23	1	7	8	2
2003-04	Ottawa	OHL	68	18	31	49	56	7	1	4	5	6
2004-05	Ottawa	OHL	68	25	41	66	50	21	8	12	20	31
2005-06	Ottawa	OHL	65	30	47	77	70	3	1	2	3	8
2006-07	Alaska	ECHL	66	20	33	53	54	15	9	11	20	8
	Providence	AHL	7	1	2	3	0	_	_	_		_
2007-08	Peoria	AHL	78	24	26	50	53	_	—	_	_	_
2008-09	Peoria	AHL	65	20	23	43	43	7	0	1	1	4

### **POSITION:** Right Wing **SHOOTS:** Right

0



JULIAN

TALBOT

HEIGHT: 6-4 WEIGHT: 210

BORN: 4-14-83, Grafton, North Dakota

### ACOUIRED: Signed as a free agent, 7-23-09

CARE	ER STATS			REGULA	R SEASON				PLA	YOFFS		
Season	Club	League	GP	G	Α	PTS	PIM	GP	G	A	PTS	PIM
2001-02	U. of Minnesota	NCAA	44	13	10	23	18	_		_	_	_
2002-03	U. of Minnesota	NCAA	32	9	14	23	18	_	_	_	_	_
2003-04	U. of Minnesota	NCAA	44	10	15	25	46	_	_	_	_	_
2004-05	U. of Minnesota	NCAA	36	11	8	19	54	_	_	_	_	_
	Albany	AHL	4	1	1	2	0	_		_		
2005-06	New Jersey	NHL	10	1	1	2	2	_	_	_	_	_
	Albany	AHL	60	14	23	37	62	_	_	_	_	_
2006-07	New Jersey	NHL	3	0	0	0	0	_	_	_	_	_
	Lowell	AHL	58	10	24	34	33	_		_		
2007-08	New Jersey	NHL	3	0	0	0	0	_	_	_	_	_
	Lowell	AHL	63	22	23	45	54	_		_	_	
2008-09	New Jersey	NHL	4	0	0	0	0	_	_	_	_	_
	Lowell	AHL	56	11	10	21	29	_	_	_	_	_
NHL TOTALS	5		20	1	1	2	2	_	_	_	_	_



HANNU

TOIVONEN

STEVE

WAGNER



•

### POSITION: Goaltender CATCHES: Left

HEIGHT: 6-4 WEIGHT: 202

BORN: 5-18-84, Kalvola, Finland

ACQUIRED: From Boston for forward Carl Soderberg, 7-23-07

CARE		B:		R	EGUL	R SEA	SON					PLAYO	FFS				
Season	Club	League	GP	W	L	T	MINS	GA	SO	AVG	GP	W	L	MINS	GA	SO	AVG
2001-02	HPK U18	FIN U-18	5	4	1	0	277	14	0	3.03	_	_		_	_	_	_
	HPK Jr.	FIN Jr.	31	15	12	4	1877	103	2	3.29	7	3	4	440	31	0	4.23
2002-03	HPK Jr.	FIN Jr.	6	3	3	0	359	20	0	3.34	_	_	_	_	_	_	_
	HPK	FIN	24	16	2	4	1432	54	2	2.26	2	1	1	117	3	1	1.53
2003-04	Providence	AHL	36	15	16	4	2162	83	2	2.30	_	_	_		_	_	
2004-05	Providence	AHL	54	29	18	3	3017	103	7	2.05	17	10	7	1038	42	0	2.43
2005-06	Boston	NHL	20	9	5	4	1163	51	1	2.63	_	_	—	_	_	_	_
2006-07	Boston	NHL	18	3	9	1	894	63	0	4.23	_	_	—	_	_	_	_
	Providence	AHL	27	13	13	1	1618	64	2	2.37	13	6	7	742	36	0	2.91
2007-08	St. Louis	NHL	23	6	10	5	1202	69	0	3.44	_	_	—	_	_	_	—
	Peoria	AHL	11	6	4	0	627	33	0	3.16	—	_	—	_	—	—	
2008-09	llves	FIN	52	19	23	9	2913	130	3	2.68	3	1	2	198	6	1	1.82
NHL TOTAL	S		61	18	24	10	3258	183	1	3.37	_	_	_		_	_	
ST. LOUIS 1	TOTALS		23	6	10	5	1202	69	0	3.44	—	—	—	_	—	—	_

**POSITION:** Defenseman **SHOOTS:** Left



BORN: 3-6-84, Grand Rapids, Minnesota

### ACQUIRED: Signed as a free agent, 3-20-07

CARE	ER STATS			REGULA	R SEASON				PLA	YOFFS		
Season	Club	League	GP	G	Α	PTS	PIM	GP	G	A	PTS	PIM
2002-03	Des Moines	USHL	14	0	1	1	17	_	_	_	_	_
	Tri City	USHL	27	0	5	5	52	3	1	0	1	0
2003-04	Tri City	USHL	43	3	19	22	52	9	0	4	4	13
2004-05	Minnesota Mankato	NCAA	37	1	9	10	40		_	_		_
2005-06	Minnesota Mankato	NCAA	38	5	11	16	53		_	_		_
2006-07	Minnesota Mankato	NCAA	38	6	23	29	63	_	_	_	_	_
	Peoria	AHL	14	1	2	3	8		_	_		_
2007-08	St. Louis	NHL	24	2	6	8	8	_	_	_	_	_
	Peoria	AHL	23	5	7	12	16		_	_		_
2008-09	St. Louis	NHL	22	2	2	4	18	_	_	_	_	_
	Peoria	AHL	47	6	16	22	38	7	1	3	4	4
NHL TOTALS	5		46	4	8	12	26	_	_	_	_	
ST. LOUIS T	OTALS		46	4	8	12	26	_	_	_		_





### **POSITION:** Center **SHOOTS:** Left

### HEIGHT: 5-11 WEIGHT: 183

BORN: 12-28-85, Aqtobe, Kazakhstan

### DRAFTED: 3rd Round, 83rd Overall, 6-26-04

CARE	ER STATS			REGULA	R SEASON				PL/	YOFFS		
Season	Club	League	GP	G	Α	PTS	PIM	GP	G	A	PTS	PIM
2002-03	Yaroslavl	RUS	2	0	0	0	2	_		_	_	_
	Novokuznetsk	RUS	11	0	0	0	4	_	_	_	_	_
2003-04	Novokuznetsk	RUS	57	5	4	9	26	4	1	1	2	4
2004-05	Novokuznetsk	RUS	50	8	10	18	16	4	1	1	2	0
2005-06	St. Petersburg	RUS	41	4	6	10	55	_	_	_	_	_
2006-07	St. Petersburg	RUS	19	1	10	11	18	_	_	_		_
	Podolsk MVD	RUS	20	2	6	8	8	_	_	_	_	_
2007-08	Novokuznetsk	RUS	55	20	24	44	26	_	_	_		_
2008-09	Avangard Omsk	RUS	35	2	8	10	18	8	2	0	2	8

VIKTOR

ALEXANDROV

JAKE

ALLEN

### **POSITION:** Goaltender **CATCHES:** Left



BORN: 8-07-90, Fredericton, New Brunswick

### DRAFTED: 2nd Round, 34th Overall, 6-21-08

CARE	ER STAT	S:		R	EGULA	R SEA	SON					PLAYO	FFS				
Season	Club	League	GP	W	L	T	MINS	GA	SO	AVG	GP	W	L	MINS	GA	SO	AVG
2007-08	St. John's	QMJHL	70	9	8	4	1507	76	2	3.03	6	2	1	128	8	0	3.74
2008-09	Montreal	QMJHL	53	28	25	0	3023	144	3	2.86	10	4	6	585	35	1	3.59



▼

JAY BARRIBALL

### **POSITION:** Forward **SHOOTS:** Right

HEIGHT: 5-9 WEIGHT: 171

BORN: 5-27-87, Prior Lake, Minnesota

**ACQUIRED:** From San Jose with Ville Nieminen and a 1st round choice in 2007 for Bill Guerin 2-27-07.

CARE	ER STATS			REGULA	R SEASON				PLA	YOFFS		
Season	Club	League	GP	G	Α	PTS	PIM	GP	G	A	PTS	PIM
2005-06	Sioux Falls	USHL	13	5	7	12	2	5	2	1	3	0
2006-07	U. of Minnesota	NCAA	44	20	23	43	16	_	_	_	_	_
2007-08	U. of Minnesota	NCAA	41	6	15	21	34	_	_	_	_	_
2008-09	U. of Minnesota	NCAA	34	11	23	34	52			_	—	_



# KONSTANTIN BARULIN

POSITION: Goaltender CATCHES: Left

HEIGHT: 6-2 WEIGHT: 200

BORN: 9-4-84, Tyumen, Russia

### **DRAFTED:** 3rd Round, 84th Overall, 6-21-03

CARE	ER STATS			R	EGULA	R SEA	SON					PLAYO	FS				
Season	Club	League	GP	W	L	T	MINS	GA	SO	AVG	GP	W	L	MINS	GA	SO	AVG
2002-03	Tyumen	RUS	28	17	9	2	1672	47	5	1.69	_	_	_	_	_	_	_
2003-04	Tyumen	RUS-2	11	6	4	1	663	24	_	2.17		_	_	_	_	_	_
	St. Petersburg	RUS	1	_	—		1	0	0	0.00	—	—	—	—	_	—	_
	St. Petersburg-2	RUS-3	9	—	—	_	_	17	_	_	_	—		_	—	_	
	Russia	WJC	4	1	2	1	200	12	0	3.60		_	_	_	_	_	_
2004-05	Tyumen	RUS-2	30	10	12	5	1773	59	0	2.00	—	—	—	—	_	—	_
2005-06	Moscow Spartak	RUS	36	—	_	_	2102	75	2	2.14	2	_	_	104	4	0	2.30
2006-07	Mytishi Khimik	RUS	30	13	12	3	1784	62	_	2.08		_	_	_	_	_	_
2007-08	Mytishi Khimik	RUS	11	1	2	0	434	20	—	2.77	—	—	—	—	_	—	_
2008-09	CSKA	RUS	41	_	_		2443	100	2	2.46	2		—	100	9	0	5.40





### **POSITION:** Defenseman **SHOOTS:** Left

**HEIGHT: 5-10 WEIGHT: 180** 

BORN: 8-12-88, Umea, Sweden

DRAFTED: 5th Round, 125th Overall, 6-21-08

CARE	ER STATS			REGULA	R SEASON				PLA	YOFFS		
Season	Club	League	GP	G	Α	PTS	PIM	GP	G	Α	PTS	PIM
2005-06	Bjorkloven IF	Swe 1	1	0	0	0	0	_	_	_	_	_
2006-07	Bjorkloven IF	Swe 1	27	0	1	1	6	_	_	_	_	_
2007-08	Bjorkloven IF	Swe 2	42	4	21	25	14	2	0	1	1	0
2008-09	Lulea	SWE	52	3	22	25	36	5	0	3	3	4





**KRISTOFER** 

BERGLUND

**POSITION:** Goaltender **CATCHES:** Left

HEIGHT: 6-4 WEIGHT: 209


BORN: 1-3-87, Bulach, Switzerland

### **DRAFTED:** 4th Round, 106th Overall, 6-24-06

CARE	ER STAT	'S:		R	EGUL	R SEA	SON					PLAYO	FFS				
Season	Club	League	GP	W	L	T	MINS	GA	SO	AVG	GP	W	L	MINS	GA	SO	AVG
2005-06	Zurich	SUI	2	0	1	0	90	6	0	3.99	_	_	_	_	_	_	_
	GCK Lions	SUI 2	19		_	_	504	—	_	3.10	_	_	_	_	_	_	_
2006-07	Zurich	SUI	2	1	0	0	78	4	0	3.08	4	0	3	188	9	0	2.87
2007-08	Davos	SUI	16	9	7	0	966	44	0	2.73	_	_	_	_	_	_	_
2008-09	Zug	SUI	6	1	5	0	368	17	0	2.77	_	_		_	_	_	_
	Langnau	SUI	2	1	1	0	120	9	0	4.50	_	_		_	_	_	_
	Davos	SUI	8	3	4	0	445	20	0	2.70	4	3	1	216	5	0	1.39

IAN

COLE



•

**POSITION:** Defenseman **SHOOTS:** Left

HEIGHT: 6-1 WEIGHT: 217

BORN: 2-21-89, Ann Arbor, Michigan

DRAFTED: 1st Round, 18th Overall, 6-22-07

CARE	ER STATS			REGULA	R SEASON				PL/	YOFFS		
Season	Club	League	GP	G	Α	PTS	PIM	GP	G	A	PTS	PIM
2006-07	US Nat'l. U-18	USDP	40	2	8	10	75	_	_	_	_	_
2007-08	Notre Dame	NCAA	43	8	12	20	40	_	_	_		_
2007-08	Notre Dame	NCAA	38	6	20	26	58	_	_	_	_	_
	United States	WJC	6	2	2	4	4	_	_	_	_	_





**POSITION:** Defenseman SHOOTS: Left

HEIGHT: 5-8 WEIGHT: 200

BORN: 4-23-90, Woodbridge, Ontario

### ACQUIRED: Signed as a free agent, 9-24-08

CARE		S		REGULA	R SEASON				PLA	YOFFS		
Season	Club	League	GP	G	Α	PTS	PIM	GP	G	A	PTS	PIM
2006-07	Windsor	OHL	62	6	16	22	130	_	_	_	_	_
2007-08	Windsor	OHL	63	6	17	23	141	3	0	0	0	10
2008-09	Windsor	OHL	60	10	22	32	143	20	1	8	9	38





### **POSITION: Center SHOOTS:** Right

HEIGHT: 6-4 WEIGHT: 199

BORN: 11-9-88, Madison, Wisconsin

DRAFTED: 4th Round, 100th Overall, 6-23-07

CARE	ER STATS			REGULA	R SEASON				PLA	YOFFS		
Season	Club	League	GP	G	Α	PTS	PIM	GP	G	A	PTS	PIM
2006-07	Lincoln	USHL	20	22	27	49	4			_	_	_
2007-08	Lincoln	USHL	52	9	10	19	104	8	1	2	3	8
2008-09	Stevens Point	NCAA-3	26	10	8	18	56	_	—	_	_	_



CADE FAIRCHILD

**TRAVIS** 

ERSTAD

**POSITION:** Defenseman SHOOTS: Left

HEIGHT: 5-11 WEIGHT: 190

BORN: 1-15-89, Duluth, Minnesota

### DRAFTED: 4th Round, 96th Overall, 6-23-07

CARE	ER STATS			REGULA	R SEASON				PLA	YOFFS		
Season	Club	League	GP	G	A	PTS	PIM	GP	G	A	PTS	PIM
2006-07	US Nat. U-18	USDP	36	8	9	17	10	_	_	_	_	_
2007-08	U. of Minnesota	NCAA	40	2	13	15	22	_	_	_	_	_
2008-09	U. of Minnesota	NCAA	35	9	24	33	52	_	_	_	_	_
	United States	WJC	6	1	3	4	2	_	_	_	_	_

### Players in the System



•

# SIMON Hjalmarsson

POSITION: Left Wing SHOOTS: Left

HEIGHT: 5-11 WEIGHT: 161

BORN: 2-1-89, Varnamo, Sweden

DRAFTED: 2nd Round, 39th Overall, 6-23-07

CARE		5		REGULA	R SEASON				PLA	YOFFS		
Season	Club	League	GP	G	Α	PTS	PIM	GP	G	A	PTS	PIM
2006-07	Frolunda Jr.	SWE Jr.	41	31	23	54	91	_	_	_	_	_
2007-08	Frolunda	SWE	1	0	0	0	2	_	_	_	_	
	Boras HC	SWE 1	10	2	4	6	4	_	_	_	_	_
	Frolunda Jr.	SWE Jr.	37	16	30	46	104	8	3	9	12	8
2008-09	Boras	SWE2	40	14	19	33	28	_	_	_	_	_
	Frolunda Jr.	SWE Jr.	2	2	0	2	2	5	8	2	10	2
	Sweden	WJC	6	4	2	6	4	_	_	—	_	—





**POSITION:** Goaltender **CATCHES:** Left

HEIGHT: 6-2 WEIGHT: 190

BORN: 10-25-88, Thunder Bay, Ontario

### **DRAFTED:** 7th Round, 185th Overall, 6-21-08

CARE		S:		R	EGULA	R SE/	SON					PLAYO	FFS				
Season	Club	League	GP	W	L	T	MINS	GA	SO	AVG	GP	W	L	MINS	GA	SO	AVG
2007-08	Wellington	OPJHL	22	15	3	2	1201	43	3	2.15	13	9	4	771	35	1	2.72
2008-09	Clarkson	NCAA	27	7	14	4	1516	72	1	2.85	_	—		_	_	_	





### **POSITION:** Center **SHOOTS:** Left

HEIGHT: 6-2 WEIGHT: 191

BORN: 12-23-87, Helsinki, Finland

DRAFTED: 3rd Round, 65th Overall, 6-21-08

CARE	ER STATS			REGULA	R SEASON				PLA	YOFFS		
Season	Club	League	GP	G	Α	PTS	PIM	GP	G	A	PTS	PIM
2006-07	Jokerit	FNL	28	6	6	12	14	_	_	_	_	_
2007-08	Tappara	FNL	54	13	29	42	32	_	_	_	_	_
2008-09	Tappara	FNL	58	9	38	47	34	3	4	5	9	4
	Peoria	AHL	7	0	1	1	2	7	1	1	2	10



JAMES Livingston

JORI

LEHTERA

POSITION: Right Wing SHOOTS: Right

HEIGHT: 6-1 WEIGHT: 205

BORN: 3-8-90, Halifax, Nova Scotia

### **DRAFTED:** 3rd Round, 70th Overall, 6-21-08

CARE	ER STATS			REGULA	R SEASON				PLA	YOFFS		
Season	Club	League	GP	G	A	PTS	PIM	GP	G	A	PTS	PIM
2005-06	Newmarket	OPJHL	1	0	0	0	0	_		_	_	_
2006-07	Sault Ste. Marie	OHL	60	2	5	7	95	13	1	0	1	15
2007-08	Sault Ste. Marie	OHL	68	21	23	44	135	14	2	3	5	14
2008-09	Sault Ste. Marie	OHL	66	20	17	37	98	_	_	_	_	_

# Players in the System



-

# MATTHEW McCOLLEM

POSITION: Left Wing SHOOTS: Left

HEIGHT: 6-0 WEIGHT: 185

**BORN:** 5-6-88, Somerville, Massachusetts

DRAFTED: 6th Round, 154th Overall, 6-24-06

CARE	ER STATS			REGULA	R SEASON				PL/	YOFFS		
Season	Club	League	GP	G	Α	PTS	PIM	GP	G	A	PTS	PIM
2005-06	Belmont Hill	USHSE	28	17	11	28	48	_		_	_	_
2006-07	Belmont Hill	USHSE	27	16	19	35	58	_	_	_	_	_
2007-08	Harvard	NCAA	31	5	9	14	28	_	_	_	_	_
2008-09	Harvard	NCAA	29	6	8	14	28	_	_	—	—	—





POSITION: Center SHOOTS: Left

HEIGHT: 6-2 WEIGHT: 195

BORN: 3-15-90, Minneapolis, Minnesota

#### **DRAFTED:** 2nd Round, 33rd Overall, 6-21-08

CARE	ER STATS			REGULA	R SEASON				PLA	YOFFS		
Season	Club	League	GP	G	Α	PTS	PIM	GP	G	Α	PTS	PIM
2005-06	US Nat. U-18	NAHL	33	8	8	16	9	_	_	_	_	_
2006-07	London	OHL	63	2	8	10	27	16	0	0	0	6
2007-08	London	OHL	66	18	28	46	61	4	0	0	0	7
2008-09	London	OHL	59	29	31	60	54	14	5	5	10	12





#### **POSITION: Center SHOOTS: Left**

HEIGHT: 5-11 WEIGHT: 182

BORN: 1-11-90, Vaughan, Ontario

DRAFTED: 6th Round, 155th Overall, 6-21-08

CARE	ER STATS			REGULA	R SEASON				PLA	YOFFS		
Season	Club	League	GP	G	Α	PTS	PIM	GP	G	Α	PTS	PIM
2005-06	Wexford	OPJHL	2	0	1	1	0		_	_	_	_
2006-07	Guelph	OHL	56	4	13	17	26	4	0	0	0	2
2007-08	Guelph	OHL	67	24	24	48	65	10	2	3	5	7
2008-09	Guelph	OHL	25	7	11	18	31	_	_	_	_	_
	Ottawa	OHL	42	23	28	51	28	7	4	4	8	4





ANTHONY

NIGRO

**POSITION:** Defenseman SHOOTS: Left

HEIGHT: 6-3 WEIGHT: 178

BORN: 6-16-86, Omsk, Russia


#### **DRAFTED:** 5th Round, 136th Overall, 6-27-04

CARE	ER STATS			REGULA	R SEASON	I		I	PLAYOFFS			
Season	Club	League	GP	G	Α	PTS	PIM	GP	G	Α	PTS	PIM
2002-03	Omsk 2	RUS-3	34	3	7	10	4	_	_	_	_	_
	Omsk 17	RUS-Jr.	7	0	1	1	2	_	_	_	_	_
2003-04	Omsk 2	RUS-3	34	3	8	11	22	_	_	_	_	_
2004-05	Omsk	RUS	12	0	0	0	2	3	0	0	0	0
2005-06	Omsk	RUS	43	1	2	3	22	13	1	2	3	6
	Russia	WU-20	6	0	0	0	6	_	_	_	_	_
2006-07	Omsk	RUS	54	1	15	16	101	_	_	_	_	_
2007-08	Omsk	RUS	57	3	11	14	48	4	0	1	1	2
2008-09	Omsk	RUS	53	4	11	15	28	9	1	2	3	8

# Players in the System

TREVOR

NILL



Ŧ

#### **POSITION:** Center SHOOTS: Right

HEIGHT: 6-1 WEIGHT: 194

BORN: 4-11-89, Detroit, Michigan

DRAFTED: 7th Round, 190th Overall, 6-23-07

CARE	ER STATS			REGULA	R SEASON				PLA	YOFFS		
Season	Club	League	GP	G	Α	PTS	PIM	GP	G	A	PTS	PIM
2006-07	Compuware Midget	MWEHL	53	13	20	33	0	_		_	_	_
2007-08	Penticton	BCHL	53	5	6	11	16	_	_	_	_	_
2008-09	Michigan State	NCAA	34	1	2	3	6	—	—	—	—	—





**POSITION:** Defenseman SHOOTS: Left

HEIGHT: 5-9 WEIGHT: 165

#### BORN: 2-2-85, Arkhangelsk, Russia

#### **DRAFTED:** 8th Round, 253rd Overall, 6-22-03

CARE	ER STATS			REGULA	R SEASON				PLA	YOFFS		
Season	Club	League	GP	G	Α	PTS	PIM	GP	G	A	PTS	PIM
2002-03	Yaroslavl	RUS	9	0	1	1	0	2	0	0	0	0
	Team Russia	WU-18	6	0	3	3	12	_	_	_	_	_
2003-04	Spartak Moscow	RUS-2	59	3	6	9	14	_	_	_	_	_
2004-05	Kazan AK-Bars	RUS	52	0	3	3	10	2	0	0	0	0
2005-06	Kazan AK-Bars	RUS	48	3	7	10	22	13	0	3	3	14
2006-07	Kazan AK-Bars	RUS	45	5	7	12	71	_	_	_	_	_
2007-08	Kazan AK-Bars	RUS	55	7	8	15	40	10	1	1	2	2
2008-09	Kazan AK-Bars	RUS	54	6	21	27	28	21	1	9	10	10





### POSITION: Defenseman SHOOTS: Right

HEIGHT: 6-3 WEIGHT: 204

BORN: 1-18-90, King City, Ontario

DRAFTED: 1st Round, 4th Overall, 6-20-08

CARE	ER STATS	6		REGULA	R SEASON				PL/	YOFFS		
Season	Club	League	GP	G	Α	PTS	PIM	GP	G	A	PTS	PIM
2006-07	Mississauga	OHL	59	7	45	52	45	4	0	0	0	8
2007-08	Niagara	OHL	60	13	40	53	94	6	5	4	9	4
2007-08	St. Louis	NHL	8	0	1	1	2	_	_	_	_	_
	Peoria	AHL	1	0	0	0	4	7	0	3	3	2
	Niagra	OHL	60	13	40	53	94	6	5	4	9	4
	Canada	WJC	6	1	2	3	0	_	_	_	_	
NHL TOTALS	L TOTALS 8			0	1	1	2	_	_	_	_	
ST. LOUIS T	LOUIS TOTALS			0	1	1	2	_	_	_	_	_



# ANDY Sackrison

ALEX

PIETRANGELO

POSITION: Center SHOOTS: Left

HEIGHT: 6-1 WEIGHT: 197

BORN: 11-12-87, St. Louis Park, Minnesota

#### **DRAFTED:** 5th Round, 124th Overall, 6-24-06

CARE	ER STATS			REGULA	R SEASON				PLA	YOFFS		
Season	Club	League	GP	G	A	PTS	PIM	GP	G	A	PTS	PIM
2005-06	St. Louis Park	USHSW	25	41	26	67	32			_	_	_
2006-07	Tri-City	USHL	59	12	15	27	19	9	2	0	2	6
2007-08	Minnesota Mankato	NCAA	36	6	14	20	4	_	_	_	_	_
2008-09	Minnesota Mankato	NCAA	31	3	5	8	18	_	_	_	_	_

# Players in the System

AN

SCHULTZ



•

#### **POSITION:** Right Wing **SHOOTS:** Right

HEIGHT: 6-2 WEIGHT: 205

BORN: 2-4-90, Calgary, Alberta

DRAFTED: 3rd Round, 87th Overall, 6-21-08

CARE	ER STATS			REGULA	R SEASON				PLA	YOFFS		
Season	Club	League	GP	G	A	PTS	PIM	GP	G	A	PTS	PIM
2006-07	Calgary	WHL	1	1	0	1	0	_	_	_	_	_
2007-08	Calgary	WHL	67	15	15	30	128	16	2	7	9	19
2008-09	Calgary	WHL	58	15	26	41	127	18	5	7	12	24





POSITION: Center SHOOTS: Left

HEIGHT: 5-10 WEIGHT: 185

BORN: 8-14-83, Moscow, Russia

#### DRAFTED: 5th Round, 159th Overall, 6-24-01

CARE	R STATS			REGULA	R SEASON				PLA	YOFFS		
Season	Club	League	GP	G	Α	PTS	PIM	GP	G	A	PTS	PIM
1999-2000	Krylja Sovetov-2	RUS-3	27	9	10	19	10	_	_	_	_	_
	Krylja Sovetov	RUS-2	1	0	0	0	0	_	_	_		_
2000-01	Krylja Sovetov	RUS-2	32	8	6	14	8	11	2	3	5	2
2001-02	Spartak Moscow	RUS	44	2	6	8	14	_	_	_	_	_
2002-03	Spartak Moscow	RUS	51	9	13	22	30	_	_	_	_	_
2003-04	Spartak Moscow	RUS-2	60	15	23	38	34	_	_	_	_	_
2004-05	Spartak Moscow	RUS	53	7	7	14	34		_	_		_
2005-06	Spartak Moscow	RUS	51	12	14	26	38	3	0	1	1	0
2006-07	Yaroslavl Lokomotiv	RUS	41	13	13	26	30	_	_		_	_
2007-08	Yaroslavl Lokomotiv	RUS	54	9	14	23	46	16	1	2	3	10
2008-09	Yaroslavl Lokomotiv	RUS	53	7	13	20	28	16	4	5	9	33






### POSITION: Left Wing SHOOTS: Right

HEIGHT: 6-0 WEIGHT: 187

BORN: 7-14-84, Penza, Russia

DRAFTED: 7th Round, 221st Overall, 6-22-03

CARE	ER STATS			REGULA	R SEASON				PL/	YOFFS		
Season	Club	League	GP	G	Α	PTS	PIM	GP	G	A	PTS	PIM
2002-03	Kapitan	RUS	31	4	4	8	2	_	_	_	_	_
2003-04	CSKA Moscow	RUS	1	0	0	0	2	_	_	_	_	_
2004-05	Spartak	RUS	9	0	2	2	0	_	_	_	_	_
2005-06	Spartak	RUS	2	0	0	0	6	_	_	_	_	_
2006-07	Chelyabinsk Traktor	RUS	52	13	9	22	52	_	_	_	_	_
2007-08	Chelyabinsk Traktor	RUS	53	14	13	27	58	3	1	0	1	6
2008-09	Chelyabinsk Traktor	RUS	54	14	18	32	56	_	_	_	_	_



# DAVID Warsofsky

EVGENY

SKACHKOV

**POSITION:** Defenseman SHOOTS: Left

HEIGHT: 5-8 WEIGHT: 164

BORN: 5-30-90, Marshfield, Massachusetts

#### DRAFTED: 4th Round, 95th Overall, 6-21-08

CARE	ER STATS			REGULA	R SEASON				PLA	YOFFS		
Season	Club	League	GP	G	A	PTS	PIM	GP	G	A	PTS	PIM
2007-08	US Nat. U-18	NAHL	48	9	23	32	26	_	_	_		_
2008-09	Boston University	NCAA	45	3	20	23	28	_	_	—	—	_

# 2009 Draft



Ŧ

DAVID RUNDBLAD

### **POSITION:** Defenseman **SHOOTS:** Right

HEIGHT: 6-2 WEIGHT: 189

BORN: 10-08-90, Lycksele, Sweden

DRAFTED: 1st Round, 17th Overall, 6-26-09

CARE	ER STATS		REGULAR SEASON					PLAYOFFS				
Season	Club	League	GP	G	Α	PTS	PIM	GP	G	A	PTS	PIM
2006-07	Skelleftea U18	SWE U18	4	1	1	2	0	_	_	_	_	_
	Skelleftea Jr.	SWE Jr.	14	3	4	7	12	2	0	0	0	2
2007-08	Skelleftea U18	SWE U18	4	3	2	5	29	_	_	_	_	_
	Skelleftea Jr.	SWE Jr.	35	11	15	26	44	2	1	3	4	6
2008-09	Skelleftea Jr.	SWE Jr.	10	8	7	15	2	_	—	_	_	_
	Skelleftea	SWE	45	0	10	10	8	10	1	1	2	2





**POSITION:** Defenseman SHOOTS: Left

HEIGHT: 6-7 WEIGHT: 215

BORN: 2-22-91, Edmonton, Alberta

#### **DRAFTED:** 2nd Round, 48th Overall, 6-27-09

CARE		5	REGULAR SEASON					PLAYOFFS					
Season	Club	League	GP	G	Α	PTS	PIM	GP	G	A	PTS	PIM	
2006-07	Portland	WHL	2	0	0	0	0	_	_	_	_	_	
2007-08	Portland	WHL	64	0	3	3	63	_	_	_	_	_	
2008-09	Portland	WHL	72	1	17	18	117	_	—	—	—	—	





### **POSITION:** Right Wing **SHOOTS:** Left

HEIGHT: 6-2 WEIGHT: 183

BORN: 7-19-89, Penza, Russia

DRAFTED: 3rd Round, 78th Overall, 6-27-09

CARE	ER STATS		REGULAR SEASON					PLAYOFFS					
Season	Club	League	GP	G	Α	PTS	PIM	GP	G	A	PTS	PIM	
2006-07	Togliatti	RUS	3	0	0	0	2	_	_	_	_	_	
2007-08	Togliatti 2	RUS 3	16	10	2	12	16	8	7	2	9	0	
	Togliatti	RUS	38	2	5	7	6	4	1	0	1	6	
2008-09	Togliatti 2	RUS 3	7	5	2	7	6	3	0	2	2	32	
	Togliatti	RUS	47	9	5	14	22	5	0	1	1	8	



TYLER Shattock

SERGEI

ANDRONOV

POSITION: Right Wing SHOOTS: Right

HEIGHT: 6-2 WEIGHT: 198

BORN: 2-10-90, Vernon, British Columbia

#### **DRAFTED:** 4th Round, 108th Overall, 6-27-09

CARE	ER STATS		REGULAR SEASON						PLAYOFFS					
Season	Club	League	GP	G	Α	PTS	PIM	GP	G	A	PTS	PIM		
2005-06	Kamloops	WHL	2	0	1	1	3	_	_	_	_	_		
2006-07	Kamloops	WHL	58	7	9	16	51	4	0	0	0	0		
2007-08	Kamloops	WHL	48	9	14	23	45	4	1	1	2	4		
2008-09	Kamloops	WHL	68	30	39	69	82	4	0	1	1	6		

# 2009 Draft

DAVID

SHIELDS



Ŧ

### **POSITION:** Defenseman **SHOOTS:** Right

HEIGHT: 6-3 WEIGHT: 218

BORN: 1-27-91, Buffalo, New York

DRAFTED: 6th Round, 168th Overall, 6-27-09

CAREER STATS			REGULAR SEASON					PLAYOFFS					
Season	Club	League	GP	G	Α	PTS	PIM	GP	G	A	PTS	PIM	
2007-08	Erie	OHL	60	1	3	4	31	_	_	_	_	_	
2008-09	Erie	OHL	61	1	16	17	28	5	0	0	0	5	



CARE	ER STATS		REGULAR SEASON					PLAYOFFS					
Season	Club	League	GP	G	Α	PTS	PIM	GP	G	A	PTS	PIM	
2007-08	Duluth East	High-MN	9	1	3	4	8	_	_	_	_	_	
2008-09	Duluth East	High-MN	30	35	25	60	24	_	_	_	_	_	
	Team North	UMHSEL	24	19	20	39	0	—	—	—	—	_	



### FORWARDS

#	PLAYER	Pos	HT	WT	Shoots	Born	08/09 Club(s)/ League(s)	GP	G	A	PTS	PIN
42	BACKES, David	RW	6-3	220	Right	5-1-84, Minneapolis, Minnesota	St. Louis (NHL)	82	31	23	54	165
21	BERGLUND, Patrik	С	6-3	211	Left	6-2-88, Vasteras, Sweden	St. Louis (NHL)	76	21	26	47	16
22	BOYES, Brad	RW	6-0	200	Right	4-17-82, Mississauga, Ontario	St. Louis (NHL)	82	33	39	72	26
79	CRACKNELL, Adam	RW	6-1	191	Right	7-15-85, Prince Albert, SASK	Quad City (AHL)	79	10	16	26	36
26	CROMBEEN, B.J.	RW	6-2	212	Right	7-10-85, Denver, Colorado	St. Louis (NHL)	66	11	6	17	122
							Dallas (NHL)	15	1	4	5	26
17	DRAZENOVIC, Nick	С	6-0	185	Left	1-14-87, Prince George, B.C.	Peoria (AHL)	76	12	21	33	43
36	ELLER, Lars	С	6-1	192	Left	5-8-89, Rodovre, Denmark	Frolunda (SWE)	48	12	17	29	28
55	JANSSEN, Cam	RW	6-0	210	Right	4-15-84, St. Louis, Missouri	St. Louis (NHL)	56	1	3	4	131
)	KARIYA, Paul	LW	5-10	180	Left	10-16-74, Vancouver, B.C.	St. Louis (NHL)	11	2	13	15	2
19	KING, D.J.	LW	6-3	228	Left	6-27-84, Meadow Lake, SASK	St. Louis (NHL)	1	0	1	1	0
32	LOVE, Mitch	LW	6-0	200	Left	6-15-84, Quesnel, B.C.	Houston (AHL)	63	2	4	6	214
18	McCLEMENT, Jay	С	6-1	201	Left	3-2-83, Kingston, Ontario	St. Louis (NHL)	82	12	14	26	29
10	McDONALD, Andy	С	5-10	183	Left	8-25-77, Strathroy, Ontario	St. Louis (NHL)	46	15	29	44	24
88	McRAE, Philip	С	6-2	187	Left	3-15-90, Minneapolis, Minnesota	London (OHL)	59	29	31	60	54
74	OSHIE, T.J.	LW	6-0	194	Right	12-23-86, Everett, Washington	St. Louis (NHL)	57	14	25	39	30
5	PADDOCK, Cam	С	6-1	191	Right	3-22-83, Vancouver, B.C.	St. Louis (NHL)	16	2	1	3	0
							Peoria (AHL)	60	8	7	15	96
52	PALUSHAJ, Aaron	RW	5-11	187	Right	9-7-89, Livonia, Michigan	Univ. of Michigan (NCAA)	39	13	37	50	26
							Peoria (AHL)	4	2	0	2	4
59	PELUSO, Anthony	LW	6-3	230	Right	4-18-89, North York, Ontario	Sault Ste. Marie (OHL)	36	9	6	15	68
					-		Brampton (OHL)	27	11	11	22	57
57	PERRON, David	LW	5-11	179	Right	5-28-88, Sherbrooke, Quebec	St. Louis (NHL)	81	15	35	50	50
32	PORTER, Chris	LW	6-1	201	Left	5-29-84, Toronto, Ontario	St. Louis (NHL)	6	1	1	2	0
							Peoria (AHL)	74	7	16	23	72
75	REAVES, Ryan	RW	6-1	220	Right	1-20-87, Winnipeg, Manitoba	Peoria (AHL)	57	8	9	17	130
62	SCHULTZ, Ian	RW	6-2	200	Right	2-4-90, Calgary, Alberta	Calgary (WHL)	58	15	26	41	127
76	SONNE, Brett	С	6-0	184	Left	5-16-89, Maple Ridge, B.C.	Calgary (WHL)	62	48	52	100	58
25	STASTNY, Yan	С	5-10	191	Left	9-30-82, Quebec City, Quebec	St. Louis (NHL)	34	3	4	7	20
							Peoria (AHL)	30	12	7	19	21
20	STEEN, Alex	LW	6-1	205	Left	3-1-84, Winnipeg, Manitoba	St. Louis (NHL)	61	6	18	24	24
						, 10,	Toronto (NHL)	20	2	2	4	6
18	TALBOT, Julian	С	5-11	181	Left	3-24-85, Wahnapitae, Ontario	Peoria (AHL)	65	20	23	43	43
41	TALLACKSON, Barry	LW	6-5	215	Right	4-14-83, Graton, North Dakota	New Jersey (NHL)	4	0	0	0	0
	, ,				0	·,····, ····	Lowell (AHL)	56	11	10	21	29
7	TKACHUK, Keith	С	6-2	232	Left	3-28-72, Melrose, Massachusetts	St. Louis (NHL)	79	25	24	49	61
15	WINCHESTER, Brad	LW	6-5	228	Left	3-1-81, Madison, Wisconsin	St. Louis (NHL)	64	13	8	21	89
	,					,,	Peoria (AHL)	13	4	2	6	46

# 2009-10 Roster

### DEFENSEMEN

#	PLAYER	Pos	HT	WT	Shoots	Born	06/07 Club(s)/ League(s)	GP	G	A	PTS	PIM
37	BELL, Brendan	D	6-2	211	Left	3-31-83, Ottawa, Ontario	Ottawa (NHL)	53	6	15	21	24
							Binghamton (AHL)	15	6	9	15	12
4	BREWER, Eric	D	6-3	220	Left	4-17-79, Vernon, B.C.	St. Louis (NHL)	28	1	5	6	24
28	COLAIACOVO, Carlo	D	6-1	200	Left	1-27-83, Toronto, Ontario	St. Louis (NHL)	63	3	26	29	29
							Toronto (NHL)	10	0	1	1	6
63	CUNDARI, Mark	D	5-9	199	Left	4-23-90, Woodbridge, Ontario	Windsor (OHL)	60	10	22	32	143
61	FAST, T.J.	D	6-1	190	Left	9-2-87, Calgary, Alberta	Peoria (AHL)	46	1	4	5	12
							Alaska (ECHL)	9	0	1	1	6
64	FLETCHER, Justin	D	5-11	190	Left	3-30-83, Maryville, Illinois	Peoria (AHL)	68	8	24	32	50
51	HELLSTROM, Alex	D	6-3	210	Left	4-17-87, Falun, Sweden	Peoria (AHL)	40	0	1	1	37
							Alaska (ECHL)	9	0	3	3	7
5	JACKMAN, Barret	D	6-0	203	Left	3-5-81, Trail, B.C.	St. Louis (NHL)	82	4	17	21	86
6	JOHNSON, Erik	D	6-4	219	Right	3-21-88, Bloomington, Minnesota	St. Louis (NHL)		-Did	Not P	lay-	
53	JUNLAND, Jonas	D	6-2	198	Left	11-15-87, Linkoping, Sweden	St. Louis (NHL)	1	0	0	0	2
							Peoria (AHL)	70	13	18	31	52
34	LAMPMAN, Bryce	D	6-1	200	Left	8-31-82, Rochester, Minnesota	Khabarovsk Amur (RUS)	9	0	0	0	4
27	PIETRANGELO, Alex	D	6-3	204	Right	1-18-90, King City, Ontario	St. Louis (NHL)	8	0	1	1	2
							Peoria (AHL)	1	0	0	0	4
							Niagara (OHL)	36	8	21	29	32
46	POLAK, Roman	D	6-0	232	Right	4-28-86, Ostrava, Czech Republic	St. Louis (NHL)	69	1	14	15	45
77	RICHMOND, Danny	D	6-0	192	Left	8-1-84, Chicago, Illinois	Peoria (AHL)	18	1	4	5	21
							Wilkes-Barre (AHL)	55	3	14	17	108
33	STRACHAN, Tyson	D	6-1	212	Right	10-30-84, Melfort, Saskatchewan	St. Louis (NHL)	30	0	3	3	39
							Peoria (AHL)	29	2	3	5	67
83	VEIDEMAN, Adrian	D	6-2	190	Left	4-13-83, Sicamous, B.C.	lowa (AHL)	63	6	21	27	56
49	WAGNER, Steve	D	6-1	197	Left	3-6-84, Grand Rapids, Minnesota	St. Louis (NHL)	22	2	2	4	18
							Peoria (AHL)	47	6	16	22	38
43	WEAVER, Mike	D	5-10	182	Right	5-2-78, Bramalea, Ontario	St. Louis (NHL)	58	0	7	7	12

#### GOALTENDERS

#	JALIENDEKS PLAYER	HT	WT	Catches	Born	06/07 Club(s)/ League(s)	GP	MIN	GA	GAA	W-L-0/T	<i>sv</i> %
60	ALLEN, Jake	6-2	185	Left	8-7-90, Fredericton, NB	Montreal (QMJHL)	61	3023	144	2.86	28-15-0	.916
30	BISHOP, Ben	6-7	210	Left	11-21-86, Denver, Colorado	St. Louis (NHL)	6	245	12	2.94	1-1-1	.893
						Peoria (AHL)	33	1898	89	2.81	15-16-1	.897
29	CONKLIN, Ty	6-0	184	Left	3-30-76, Anchorage, Alaska	Detroit (NHL)	40	2246	94	2.51	25-11-2	.909
50	MASON, Chris	6-0	195	Left	4-20-76, Red Deer, Alberta	St. Louis (NHL)	57	3215	129	2.41	27-21-7	.916
35	TOIVONEN, Hannu	6-2	200	Left	5-18-84, Kalvola, Finland	Ilves (FIN)	52	2913	130	2.68	19-23-9	.910



Pos.	Player	Acquired
G	Jake Allen	Second round selection, 32nd overall, in 2008 Entry Draft
F	David Backes	Second round selection, 62nd overall, in 2003 Entry Draft
D	Brendan Bell	Signed as a free agent on July 31, 2009
F	Patrik Berglund	First round selection, 25th overall, in 2006 Entry Draft
G	Ben Bishop	Third round selecton, $85^{{ m th}}$ overall, in the 2005 Entry Draft
F	Brad Boyes	Acquired from Boston in exchange for Dennis Wideman on Feb. 27, 2007
D	Eric Brewer	Acquired from Edmonton along with defensemen Doug Lynch and Jeff Woywitka in exchange for defenseman Chris Pronger on August 2, 2005
D	Carlo Colaiacovo	Acquired from Toronto along with Alex Steen in exchange for Lee Stempniak on November 24, 2008
G	Ty Conklin	Signed as a free agent on July 1, 2009
F	Adam Cracknell	Signed as a free agent on July 23, 2009
F	B.J. Crombeen	Claimed on waivers from Dallas on November 18, 2008
D	Mark Cundari	Signed as a free agent on September 24, 2008
F	Nick Drazenovic	Sixth round selection, 171st overall, in 2005 Entry Draft
F	Lars Eller	First round selection, $13^{{ m th}}$ overall, in 2007 Entry Draft
D	T.J. Fast	Acquired from Los Angeles in exchange for a 2009 fifth-round draft choice on June 4, 2008
D	Justin Fletcher	Signed as a free agent on July 20, 2009
D	Alexander Hellstrom	Seventh round selection, 184th overall, in 2006 Entry Draft
D	Barret Jackman	First round selection, 17th overall, in 1999 Entry Draft
F	Cam Janssen	Acquired from New Jersey in exchange for Bryce Salvador on Feb. 26, 2008
D	Erik Johnson	First round selection, 1st overall, in 2006 Entry Draft
D	Jonas Junland	Third round selection, 64th overall, in 2006 Entry Draft
F	Paul Kariya	Signed as a free agent on July 1, 2007
F	D.J. King	Sixth round selection, 190th overall, in 2002 Entry Draft
D	Bryce Lampman	Signed as a free agent on July 29, 2009
F	Mitch Love	Signed to an AHL contract on July 27, 2009
G	Chris Mason	Acquired from Nashville in exchange for a fourth round pick (Nashville traded to New York Rangers, Rangers drafted Dale Weise) in the 2008 Entry Draft on June 19, 2008

### stlouisblues.com

## How The Blues Training Camp Was Built

Pos.	Player	Acquired
F	Jay McClement	Second round selection, 57th overall, in 2001 Entry Draft
F	Andy McDonald	Acquired from Anaheim in exchange for Doug Weight and Michal Birner along with a 7 <sup>th</sup> round draft choice in the 2008 Entry Draft on Dec. 14, 2007
F	Philip McRae	Second round selection, $33^{rd}$ overall in 2008 Entry Draft
F	T.J. Oshie	First round selection, $24^{\mbox{th}}$ overall, in the 2005 Entry Draft
F	Cam Paddock	Signed as a free agent on July 2, 2008
F	Aaron Palushaj	Second round selection, $44^{{ m th}}$ overall in 2007 Entry Draft
F	Anthony Peluso	Sixth round selection, 160th overall, in the 2007 Entry Draft
F	David Perron	First round selection 26 $^{ m th}$ overall, in the 2007 Entry Draft
D	Alex Pietrangelo	First round selection, $4^{{ m th}}$ overall, in the 2008 Entry Draft
D	Roman Polak	Sixth round selection, 180th overall, in 2004 Entry Draft
F	Chris Porter	Signed as a free agent on August 21, 2007
F	Ryan Reaves	Fifth round selection, 156th overall, in 2005 Entry Draft
D	Danny Richmond	Acquired from Pittsburgh in exchange for Andy Wozniewski on March 4, 2009
F	Ian Schultz	Third round selection, 87 $^{ m th}$ overall in 2008 Entry Draft
F	Brett Sonne	Third round selection, $85^{{ extsf{th}}}$ overall in 2007 Entry Draft
F	Yan Stastny	Acquired from Boston in exchange for a fifth round pick (Denis Reul) in the 2007 Entry Draft
F	Alex Steen	Acquired from Toronto along with Carlo Colaiacovo in exchange for Lee Stempniak on November 24, 2008
D	Tyson Strachan	Signed as a free agent on October 9, 2008
F	Julian Talbot	Signed as a free agent on March 19, 2008
F	Barry Tallackson	Signed as a free agent on July 23, 2009
F	Keith Tkachuk	Rights traded to St. Louis from Atlanta along with future considerations in exchange for a conditional 1 <sup>St</sup> round draft choice in 2008 (previously acquired from Atlanta on Feb. 25, 2007, Atlanta drafted Zach Bogosian) on June 26, 2007
G	Hannu Toivonen	Acquired from Boston in exchange for forward Carl Soderberg on July 23, 2007
D	Adrian Veideman	Signed to an AHL contract on July 27, 2009
D	Steve Wagner	Signed as an undrafted free agent on March 20, 2007
D	Mike Weaver	Signed as a free agent on July 10, 2008
F	Brad Winchester	Signed as a free agent on July 16, 2008



## **Peoria Rivermen** (AHL) Directorv

VFRMFN

#### Western Conference. West Division – 5th Season





Chief Operating Officer

#### PERCONNEL

FERSONNEL	
Owners	. Sports Capital Partners Worldwide
Consultant	Bruce Saurs
Chief Operating Officer	Josh Morin
General Manager of Hockey Operatio	nsKevin McDonald
Head Coach	Davis Payne
Assistant Coach	Drake Berehowsky
Athletic Trainer	Chris Palmer
Equipment Manager	Steve Castelletti
Director of Ticket Sales	
Director of Corporate Sales and Mark	ketingĎavid Rak
Director of Communications	Brendan Burke
Director of Community Relations	Lisa Broadhurst
Manager of Client Services	
Corporate/Ticket Sales Executive	
Corporate/Ticket Sales Executive	
Controller	



PEORIA

Kevin McDonald GM of Hockey Operations





NHL Affiliate

Davis Pavne Head Coach

Club Colors	Navy, Royal Blue, Gold, White
Web Site	www.rivermen.net
Home Arena	Peoria Civic Center - Carver Arena
Seating Capacity	
Ticket Prices	\$20, \$15
	Game: 8,217 vs. Grand Rapids, 1/28/06
	Season: 191,201 - 2005-06
	Average: 4,780 - 2005-06
Press Box Location	Sections 12 and 14
Flagship Radio Station	Hippie 101.1 FM

Peoria Rivermen: 201 SW Jefferson Ave., Peoria, IL 61602 • Phone: (309) 676-1040 • Fax: (309) 676-2488 • Tickets: (309) 676-8700

St. Louis Blues: Scottrade Center, 1401 Clark Avenue, St. Louis, MO 63103 • Phone (314) 622-2500 • Fax (314) 622-2582 · www.stlblues.com

#### MEDIA DIRECTORY

#### NEWSPAPER/WIRE

Peoria Journal Star • 1 News Plaza, Peoria, IL 61643 • Phone (309) 686-3214 • Fax (309) 686-3205 • Contact: Dave Eminian, Kirk Wessler, Bill Liesse • www.nistar.com

Pekin Daily News • P.O. Box 430, Pekin, IL 61555 • Phone (309) 346-1111, x654 • Fax (309) 346-1446 • Contact: Steve Robinson • www.pekintimes.com Galesburg Register • P.O. Box 310, Galesburg, IL 61402 • Phone (309) 343-7181, x225 • Fax (309) 343-2382 • Contact: Mike Trueblood • www.registermail com

Canton Daily Ledger + P.O. Box 540, Canton, IL 61520 + Phone (309) 647-5100 + Fax (309) 647-4665 • Contact: Stephen Shank • www.cantondailyledger.com Associated Press • 1 News Plaza, Peoria, IL 61643 • Phone (309) 682-0141 • www.ap.org

#### TELEVISION

WMBD (CBS-31) • 3131 N. University St., Peoria, IL 61604 • Phone (309) 686-9462 • Fax (309) 686-8658 • Contact: Kurt Pegler, Donnie Tillman WEEK (NBC-25)/WHOI (ABC-19) • 2907 Springfield Rd., East Peoria, IL 61611 • Phone (309) 698-3729 • Fax (309) 698-2070 • Contact: Lee Hall, Jim Mattson, Mark Strauss, Josh Simon

#### RADIO

Independence Media Group (Hippie 101/ESPN Radio 96.5/98.5 Kiss FM/99.9 The Stage) • 4234 N. Brandywine Dr., Suite D, Peoria, IL 61614 • Phone (309) 686-0101 • Fax (309) 686-0111 • Contact: Ben Rosenthal, Doc Watson

WMBD-AM 1470 • P.O. Box 9050, Peoria, IL 61602 • Phone (309) 637-3700 • Fax (309) 686-8655 • Contact: Dave Dahl, Ed Hammond WJBC-AM 1230 • 236 Greenwood Ave., Bloomington, IL 61704 • Phone (309) 821-1000, x205 • Fax (309) 829-6397 • Contact: Greg Halbleib Regent Broadcasting (99X/97.3 River Country/95.5 GLO/Hope 98.5) • 120 Eaton St., Peoria, IL 61603 • Phone (309) 676-5000 • Fax (309) 676-2600 • Contact: Rick Morgan, Lisa Franks, Rick Stephenson, Matt Bahan



#### stlouisblues.com

# **•**

## Peoria Rivermen Coaching Staff



## Davis Payne Head Coach

Davis Payne, 38, was named the 15th head coach of the Peoria Rivermen on July 8, 2008 after serving one year as an assistant with the club. In his first year as an American Hockey league head coach, Payne guided the Rivermen to a 43-31-2-4 record and returned Peoria to the postseason following a two-year drought. Prior to joining the Rivermen before to the 2007-08 campaign, Payne had spent a total of seven seasons as a head coach in the ECHL. Most recently, Kamloops, BC native established a .691 winning

percentage over four years as head coach for the Alaska Aces, the Rivermen ECHL affiliate.

The 2006-07 ECHL Coach of the Year, Payne led the Aces to the 2006 ECHL Kelly Cup Championship and also guided the club to three consecutive trips to the Conference Finals; it was the first time in 15 years and only the second time in ECHL history that a team

advanced to the ECHL's Final Four in three straight seasons. Thirty-eight of Alaska's 48 lifetime playoff wins had came under Payne's direction, with his winning percentage in the

playoffs (38-21, .644) nearly matching that of his four regular seasons in Alaska.

Payne, who owns a 289-142-45 (.654 winning percentage) in seven seasons as an ECHL head coach between Alaska and the Pee Dee (SC) Pride, remains second alltime in ECHL history with 50 postseason victories, 12 of which came during his three years with Pee Dee.

A graduate of NCAA Division I Michigan Tech, Payne appeared in 22 NHL games with the Boston Bruins during his eight-year playing career that spanned 464 games with 324 points (155g, 169a). He was originally drafted by the Edmonton Oilers in the seventh round of the 1989 NHL Entry Draft.

A native of Kamloops, BC, Payne and his wife Jane have two daughters, Allison and Lydia.





## Drake Berehowsky Assistant Coach

Drake Berehowsky, 37, joined the Peoria Rivermen as an assistant coach on August 11 after having previously served in the same role for the Barrie Colts of the Ontario Hockey League. Berehowsky's major functions include contributing to the development of Blues prospects through on-ice instruction, conditioning work, video breakdown, advance scouting, and player

evaluation, among other duties. He also supervises the play of Rivermen defensemen during games. While with Barrie, a team Berehowsky played Junior B for, the Colts went 58-67-6-5 and made the playoffs each year. This is his first professional coaching assignment

In 16 professional seasons as a player, the former first round pick accumulated 549 regular season games in the National Hockey League scattered between six different

teams. Taken 10<sup>th</sup> overall by the Toronto Maple Leafs in the 1990 NHL Entry Draft, he was a force for two seasons on the North Bay Centennials blue line and was named a First-Team All-Star and the CHL Defenceman-of-the-Year in 1992. After scoring 27 points in 28 games for the AHL's St. John's Maple Leafs, Berehowsky was recalled mid-way through the 1992-93 season by the Maple Leafs.

In April 1995, Toronto shipped him to the Pittsburgh Penguins for defenseman Grant Jennings. He spent some time in the minors with Cleveland (IHL), San Antonio (IHL), Carolina (AHL) and Hamilton (AHL) until joining the young Edmonton Oilers in 1997-98. In 1998, Berehowsky was claimed by the Nashville Predators in the expansion draft. In 1999-2000, he set career highs with 12 goals and 32 points. At the 2001 trade deadline, the Predators dealt him to the Vancouver Canucks where he spent the early part of the 2001-02 season before joining the Phoenix Coyotes midway through the year.

After parts of two seasons with the Coyotes, Berehowsky signed with the Pittsburgh Penguins in the summer of 2003, his second stint with the club. Upon his arrival, Berehowsky went on to register 21 points (5-16-21) in 47 games before being acquired by the Toronto Maple Leafs in the second half of the season for Ric Jackman. He played briefly in Sweden and Germany before retiring following the 2005-06 season.

Born in Toronto, Berehowsky and his wife Lori have five children: daughters Dylan (5), and Dawson (2); sons Duke (4), Daniel (3), and Dalton (1).

#### 2008-09 Peoria Rivermen (AHL) Final Statistics

**•** 

#	Name	POS	GP	G	A	PTS	+/-	PIM	PP	SH	GW	Pt/G	PIM/G	Shots	Sh%
41	Steve Regier	LW	73	22	28	50	18	61	9	1	6	0.68	0.84	150	0.147
23	Trent Whitfield	С	69	20	30	50	5	37	6	4	4	0.72	0.54	179	0.112
12	Julian Talbot	С	65	20	23	43	7	43	10	0	3	0.66	0.66	136	0.147
10	Nicholas Drazenovic	С	76	12	21	33	-1	43	3	2	3	0.43	0.57	126	0.095
27	Carl Corazzini (total)	RW	80	11	21	32	-12	22	1	0	2	0.40	0.28	158	0.070
	SPR	RW	55	7	12	19	-10	18	1	0	1	0.35	0.33	110	0.064
	PEO	RW	25	4	9	13	-2	4	0	0	1	0.52	0.16	48	0.083
36	Justin Fletcher (total)	D	68	8	24	32	20	50	2	0	3	0.47	0.74	112	0.071
	PEO	D	68	8	24	32	20	50	2	0	3	0.47	0.74	112	0.071
44	Jonas Junland	D	70	13	18	31	-1	52	6	2	1	0.44	0.74	126	0.103
24	Chris Conner	RW	30	16	12	28	3	10	4	0	2	0.93	0.33	81	0.198
	Chris Porter	LW	74	7	16	23	1	72	0	1	3	0.31	0.97	107	0.065
	Steve Wagner	D	47	6	16	22	-10	38	1	1	0	0.47	0.81	88	0.068
	Danny Richmond (total)	D	73	4	18	22	-10	129	2	0	1	0.47	1.77	75	0.000
2	WBS	D	55	3	14	17	-5	108	1	0	1	0.31	1.96	52	0.055
	PEO	D	18	1	4	5	-5	21	1	0	0	0.31	1.50	23	0.038
21		C	30	12	7	19	8	21	5	3	3	0.28	0.70	73	
	Yan Stastny	RW													0.164
33	Jonathan Filewich (total)		68	7	12	19	-12	18	2	0	0	0.28	0.26	123	0.057
	WBS	RW	19	2	2	4	0	6	1	0	0	0.21	0.32	26	0.077
	PEO	RW	49	5	10	15	-12	12	1	0	0	0.31	0.24	97	0.052
	Ivan Vishnevskiy	D	67	6	13	19	-5	28	3	1	0	0.28	0.42	74	0.081
4	Nikolay Lemtyugov	RW	27	5	14	19	-2	20	3	0	0	0.70	0.74	56	0.089
38	Ryan Reaves	RW	57	8	9	17	9	130	0	1	0	0.30	2.28	54	0.148
3	Jim Jackson	D	45	3	14	17	1	38	0	0	0	0.38	0.84	65	0.046
7	Andy Wozniewski	D	56	1	16	17	-8	56	1	0	1	0.30	1.00	84	0.012
27	Josh Soares	F	27	8	7	15	-2	20	4	0	2	0.56	0.74	43	0.186
18	Cam Paddock	С	60	8	7	15	-3	96	0	0	0	0.25	1.60	90	0.089
14	Jeff Cowan	LW	71	5	10	15	-11	94	1	0	0	0.21	1.32	86	0.058
29	Charles Linglet	LW	37	1	8	9	-3	23	0	0	0	0.24	0.62	67	0.015
19	Curtis Fraser	С	65	2	6	8	-4	90	0	0	0	0.12	1.38	49	0.041
5	Jeff Woywitka	D	7	0	7	7	3	2	0	0	0	1.00	0.29	9	0.000
16	Brad Winchester	LW	13	4	2	6	1	46	2	0	0	0.46	3.54	36	0.111
25	Tyson Strachan	D	29	2	3	5	-5	67	0	0	2	0.17	2.31	30	0.067
	T.J. Fast	D	46	1	4	5	2	12	0	0	0	0.11	0.26	18	0.056
	Eric Neilson	RW	50	3	0	3	-5	207	0	0	1	0.06	4.14	24	0.125
8	Aaron Palushaj	RW	4	2	0	2	1	4	1	0	1	0.50	1.00	10	0.200
	Alexandre Imbeault	C	6	2	0	2	-6	0	1	0	1	0.33	0.00	10	0.200
27	Bryan Miller	D	3	0	2	2	-1	2	0	0	0	0.67	0.67	3	0.000
34	Matt Foy	RW	4	0	2	2	0	33	0	0	0	0.50	8.25	11	0.000
	Ben Bishop	G	33	0	2	2	0	2	0	0	0	0.06	0.06	3	0.000
	Ross Carlson	LW	3	1	0	1	-2	2	0	0	0	0.00	0.00	5	0.200
	Tomas Kana	LW	18	1	0	1	-2	15	0	0	0	0.06	0.83	15	0.200
	Jori Lehtera	C	18	0	1	1	-5 1	15	0	0	0	0.06	0.83	15 5	0.067
7															
	Alexander Hellstrom	D	40	0	1	1	-1	37	0	0	0	0.03	0.93	14	0.000
	Jon Booras	F	1	0	0	0	0	4	0	0	0	0.00	4.00	1	0.000
34	Alex Pietrangelo	D	1	0	0	0	0	4	0	0	0	0.00	4.00	1	0.000
	Marek Schwarz	G	10	0	0	0	0	0	0	0	0	0.00	0.00	0	0.000
31	Chris Holt	G	20	0	0	0	0	2	0	0	0	0.00	0.10	0	0.000
35	Manny Legace	G	23	0	0	0	0	0	0	0	0	0.00	0.00	1	0.000
#	Goalie	GP	MINS	W			SOL	SO	EN	GA		AA	SA	SVS	SV%
31	Chris Holt	20	1111	10		6	2	1	3	32		73	467	435	0.931
35	Manny Legace	23	1290	14		7	1	3	1	43		00	658	615	0.935
30	Ben Bishop	33	1898	15		16	1	1	6	89	2.	81	860	771	0.897
35	Marek Schwarz	10	523	4		4	0	0	2	31	3.	56	235	204	0.868



DCTOBER         JANUARY (cont'd.)           Sat         10/3/09         7:00 PM         Grand Rapids         @ Peoria         Sat         1/16/10         7:00 PM         Rockford         @ Peoria           Sun         10/4/09         3:00 PM         Rockford         @ Peoria         Sat         1/16/10         7:00 PM         Rockford         @ Peoria           Fri         10/9/09         7:00 PM         Milwaukee         @ Peoria         Sat         1/17/10         3:00 PM         Peoria         @ Chicago           Wed         10/14/09         7:00 PM         Milwaukee         @ Peoria         Sat         1/23/10         7:00 PM         Chicago         @ Peoria           Fri         10/16/09         7:00 PM         Hamilton         @ Peoria         Fri         1/29/10         7:05 PM         Peoria         @ Rockford           Sat         10/17/09         7:05 PM         Peoria         @ Rockford         Sat         1/30/10         7:00 PM         Houston         @ Peoria           Wed         10/21/09         7:00 PM         Rockford         @ Peoria         Sun         1/31/10         6:00 PM         Peoria           Sat         10/21/09         7:00 PM         Rockford         @ Peoria
Sun         10/4/09         3:00 PM         Rockford         @ Peoria         Sun         1/17/10         3:00 PM         Peoria         @ Chicago           Fri         10/9/09         7:00 PM         Milwaukee         @ Peoria         Fri         1/22/10         7:00 PM         Rockford         @ Peoria           Wed         10/14/09         7:00 PM         Milwaukee         @ Peoria         Sat         1/23/10         7:00 PM         Rockford         @ Peoria           Fri         10/16/09         7:00 PM         Hamilton         @ Peoria         Fri         1/29/10         7:05 PM         Peoria         @ Rockford           Sat         10/17/09         7:05 PM         Peoria         @ Rockford         Sat         1/30/10         7:00 PM         Houston         @ Peoria           Wed         10/21/09         7:00 PM         Rockford         @ Peoria         Sun         1/31/10         6:00 PM         Peoria         @ Peoria           Sat         10/24/09         7:00 PM         Rockford         @ Peoria         Sun         1/31/10         6:00 PM         Peoria
Fri         10/9/09         7:00 PM         Milwaukee         @ Peoria         Fri         1/22/10         7:00 PM         Rockford         @ Peoria           Wed         10/14/09         7:00 PM         Milwaukee         @ Peoria         Sat         1/23/10         7:00 PM         Rockford         @ Peoria           Fri         10/16/09         7:00 PM         Milwaukee         @ Peoria         Sat         1/23/10         7:00 PM         Chicago         @ Peoria           Sat         10/17/09         7:00 PM         Hamilton         @ Peoria         Fri         1/29/10         7:05 PM         Peoria         @ Rockford           Sat         10/17/09         7:05 PM         Peoria         @ Rockford         Sat         1/30/10         7:00 PM         Houston         @ Peoria           Wed         10/21/09         7:00 PM         Rockford         @ Peoria         Sun         1/31/10         6:00 PM         Texas         @ Peoria           Sat         10/24/09         7:00 PM         Rockford         @ Peoria         FEBRUARY         FEBRUARY         FEBRUARY
Wed         10/14/09         7:00 PM         Milwaukee         @ Peoria         Sat         1/23/10         7:00 PM         Chicago         @ Peoria           Fri         10/16/09         7:00 PM         Hamilton         @ Peoria         Fri         1/29/10         7:05 PM         Peoria         @ Rockford           Sat         10/17/09         7:05 PM         Peoria         @ Rockford         Sat         1/30/10         7:00 PM         Houston         @ Peoria           Wed         10/21/09         7:00 PM         Rockford         @ Peoria         Sun         1/31/10         6:00 PM         Texas         @ Peoria           Sat         10/24/09         7:00 PM         Rockford         @ Peoria         Sun         1/31/10         6:00 PM         Texas         @ Peoria
Fri         10/16/09         7:00 PM         Hamilton         @ Peoria         Fri         1/29/10         7:05 PM         Peoria         @ Rockford           Sat         10/17/09         7:05 PM         Peoria         @ Rockford         Sat         1/30/10         7:00 PM         Houston         @ Peoria           Wed         10/21/09         7:00 PM         Rockford         @ Peoria         Sun         1/31/10         6:00 PM         Texas         @ Peoria           Sat         10/24/09         7:00 PM         Rockford         @ Peoria         Sun         1/31/10         6:00 PM         Texas         @ Peoria
Sat         10/17/09         7:05 PM         Peoria         @ Rockford         Sat         1/30/10         7:00 PM         Houston         @ Peoria           Wed         10/21/09         7:00 PM         Rockford         @ Peoria         Sun         1/31/10         6:00 PM         Texas         @ Peoria           Sat         10/24/09         7:00 PM         Rockford         @ Peoria         FEBRUARY         FEBRUARY
Wed         10/21/09         7:00 PM         Rockford         @ Peoria         Sun         1/31/10         6:00 PM         Texas         @ Peoria           Sat         10/24/09         7:00 PM         Rockford         @ Peoria <b>FEBRUARY</b> Peoria         Peoria
Sat 10/24/09 7:00 PM Rockford @ Peoria FEBRUARY
Fri 10/30/09 7:30 PM Peoria @ Lake Erie Wed 2/3/10 7:00 PM Peoria @ Houston
Sat 10/31/09 1:00 PM Peoria @ Lake Erie Fri 2/5/10 7:30 PM Peoria @ Texas
NOVEMBER Sat 2/6/10 7:00 PM Peoria @ Texas
Sun 11/1/09 4:00 PM Peoria @ Hamilton Tue 2/9/10 7:00 PM Peoria @ Chicago
Thu 11/5/09 7:00 PM San Antonio @ Peoria Fri 2/12/10 7:00 PM San Antonio @ Peoria
Fri 11/6/09 7:00 PM Peoria @ Milwaukee Sat 2/13/10 7:00 PM San Antonio @ Peoria
Wed         11/11/09         7:00 PM         Texas         @ Peoria         Fri         2/19/10         7:00 PM         Chicago         @ Peoria
Fri 11/13/09 7:00 PM Abbotsford @ Peoria Sat 2/20/10 7:00 PM Peoria @ Grand Ra
Sat 11/14/09 7:00 PM Milwaukee @ Peoria Sun 2/21/10 5:00 PM Houston @ Peoria
Wed         11/18/09         7:00 PM         Peoria         @ Houston         Tue         2/23/10         7:00 PM         Texas         @ Peoria
Fri 11/20/09 7:00 PM Peoria @ San Antonio Fri 2/26/10 7:00 PM Chicago @ Peoria
Sat 11/21/09 7:00 PM Peoria @ Chicago Sat 2/27/10 7:05 PM Peoria @ Rockford
Wed 11/25/09 7:00 PM Abbotsford @ Peoria Sun 2/28/10 3:00 PM Milwaukee @ Peoria
Fri 11/27/09 7:00 PM Manitoba @ Peoria MARCH
Sat 11/28/09 7:00 PM Grand Rapids @ Peoria Thu 3/4/10 7:00 PM Grand Rapids @ Peoria
DECEMBER Sat 3/6/10 7:00 PM Lake Erie @ Peoria
Wed 12/2/09 7:00 PM Peoria @ Milwaukee Sun 3/7/10 4:00 PM Peoria @ Milwauk
Fri 12/4/09 7:00 PM Manitoba @ Peoria Tue 3/9/10 7:00 PM Peoria @ San Antr
Sat 12/5/09 7:00 PM Peoria @ Grand Rapids Wed 3/10/10 7:30 PM Peoria @ Texas
Wed         12/0/09         7:30 PM         Peoria         @ Texas         Fri         3/12/10         7:30 PM         Peoria         @ Houston
Fri 12/11/09 7:30 PM Peoria @ Houston Sun 3/14/10 3:00 PM Peoria @ San Ante
Sat 12/12/09 7:00 PM San Antonio @ Peoria Wed 3/17/10 7:00 PM Peoria @ San Antonio
Tue 12/15/09 7:00 PM Grand Rapids @ Peoria Fri 3/19/10 7:05 PM Peoria @ Rockford
Sat 12/19/09 6:00 PM Peoria @ Abbotsford Sun 3/21/10 3:00 PM Texas @ Peoria
Sun 12/20/09 6:00 PM Peoria @ Abbotsford Wed 3/24/10 7:00 PM Chicago @ Peoria
Sun 12/27/09 4:00 PM Peoria @ Grand Rapids Fri 3/26/10 7:05 PM Peoria @ Rockford
Tue         12/29/09         7:00 PM         Peoria         @ Lake Erie         Sat         3/27/10         7:00 PM         Houston         @ Peoria
Wed 12/30/09 7:00 PM Peoria @ Toronto Sun 3/28/10 3:00 PM Houston @ Peoria
Thu 12/31/09 7:00 PM Chicago @ Peoria APRIL
JANUARY Thu 4/1/10 7:00 PM Lake Erie @ Peoria
Sat 1/2/10 7:00 PM Peoria @ Chicago Fri 4/2/10 7:00 PM Peoria @ Milwauk
Fri     1/8/10     7:00 PM Toronto     @ Peoria     Sat     4/3/10     7:00 PM Lake Erie     @ Peoria
Sat 1/9/10 7:00 PM Peoria @ Chicago Tue 4/6/10 1:00 PM Peoria @ Milwauk
Sun 1/10/10 3:00 PM Milwaukee @ Peoria Fri 4/9/10 7:30 PM Peoria @ Manitob
Fri 1/15/10 7:00 PM Peoria @ Grand Rapids Sat 4/10/10 7:30 PM Peoria @ Manitob



#### Alaska Aces (ECHL) Directory

## Alaska Aces

East Coast Hockey League 724 E. 15th Ave., Anchorage, AK 99501 907-258-2237 (phone) 907-278-4297 (fax) Website: www.alaskaaces.com Arena: Sullivan Arena Capacity: 6,251



### **Ownership Group**

Terry Parks – *Managing Member* Dan Coffey – *Owner* Jerry Mackie – *Owner* Steve Adams – *Owner* Rod Udd – *Owner* Al Haynes – *Owner* 

## Front Office

Brendan Desjardin – Director of Ticket Sales & Merchandise Jack Michaels – Vice President, Operations George Sandoval – VP of Sales & Marketing Anna Bosco – Senior Ticket Executive Brenda Gayton – Account Executive Devon Hewlett – Public Relations Coordinator Diane Johnson – Director of Community Relations Crystal Norman – Executive Assistant Vanessa Schlei – Ticket Sales Representative Melanie San Angelo – Account Executive

## **Hockey Operations**

Brent Thompson – *Head Coach* Jim Spooner – *Head Athletic Trainer* Michael Burkhead – *Equipment Manager* 



#### **REGULAR SEASON**

**•** 

No.	PLAYER	POS	GP	G	A	PTS	+-	PIM	PP	PPA	SH	SHA	GW	FG	IG	OT	UA	EN	SOG	SOA	SOGW	/ S0%	Pt/G	PIM/G	Shots	Sh%
10	Colin Hemingway	RW	64	25	42	67	8	77	10	16	0	0	3	2	8	0	0	1	0	3	0	0	1.05	1.2	212	0.118
22 21	Cam Keith Luke Erickson	RW F	72 68	20 21	46 34	66 55	13 9	101 75	8 6	10 13	0 0	0	3 5	3 5	2 0	0 0	0	0	0 5	0 5	0 1	0 1	0.92 0.81	1.4 1.1	155 189	0.129 0.111
19 41	Alexandre Imbeault Matt Shasby	C D	64 68	20	27 39	47 46	7 10	50 60	6 2	11 21	0	0 2	6 0	3 2	3 0	1	1	0	2 0	5 0	2 0	0.4 0	0.73	0.78	189 100	0.106 0.07
17	Brett Hemingway	RW	58	10	32	42	4	50	3	9	0	0	2	3	0	0	0	Ô	0	4	0	0	0.72	0.86	112	0.089
15 12	Bryan Miller Scott Burt	D LW	61 65	10 20	30 19	40 39	3 -2	20 129	5 6	21 4	0 1	0 3	3 5	0 3	2 3	1	0	0	0 1	0	0	0 0.5	0.66 0.6	0.33 1.98	158 130	0.063 0.154
71 37	Lance Galbraith Matt Stefanishion (total)	LW	46 39	18 18	18 13	36 31	0	143 137	6 4	10 7	0	0	2	3 3	2 2	0	0	0	0	1	0	0 0.2	0.78	3.11 3.51	96 134	0.188 0.134
51	FRE	RW	19	10	7	17	4	68	3	5	ō	ŏ	1	2	2	ō	1	ō	1	4	ō	0.25	0.89	3.58	72	0.139
26	AK Vladimir Novak	RW C	20 72	8 12	6 16	14 28	3 -2	69 16	1	2 0	3 3	0	2	1 3	0 2	0	1	0 2	0	1	0	0 0	0.7	3.45 0.22	62 156	0.129 0.077
74 11	Nick Tuzzolino Erik Fabian	DF	61 44	6 10	21 14	27	2 6	134 29	3	6 0	0 2	1	0 2	0	0	0	0	0 1	0	0	0	0	0.44	2.2	112 73	0.054 0.137
20	Josh Soares	Ċ	12	11	11	24 22	9	6	5	5	1	ŏ	1	2 2	Ō	Ō	1	1	1	1	Ō	0 1	1.83	0.5	53	0.208
29 27	Tomas Kana Corbin Schmidt	F	30 42	6	14 16	20 19	14 5	65 37	0	1	0	0	0	0	2	0	0	0	2	2	2	1	0.67	2.17	58 67	0.103
16	Jordan Foreman	F	40	9	5	14	-6	105	1	ō	Ő	ŏ	1	1	Ő	Ō	0 0	Ō	Ő	ō	Ő	0	0.35	2.63	37	0.243
9 25	Derick Martin Erik Felde	LW	54 29	1 5	11 2	12 7	12 -3	44 16	0 2	0 0	0 0	0	0 1	0 1	0 0	0 0	0	0 0	0 0	0 0	0	0	0.22 0.24	0.81 0.55	52 35	0.019 0.143
55 28	Ryan Turek Mike Curry	D RW	35 12	3 1	3	6 3	7 -3	26 10	0	0	0	1	0	0 0	1	0 0	0	0 0	0	0 0	0	0	0.17	0.74	47 8	0.064
4	B.J. Crum (total)	D	51	ĩ	2	3	0	66	ō	ō	ō	ŏ	ŏ	1	Ō	0	ō	0	ō	0	ō	0	0.06	1.29	38	0.026
	AUG AK	D D	18 33	1 0	0 2 3	1 2 3	-2 2 2	34 32	0 0	0 0	0 0	0 0	0 0	1 0	0 0	0 0	0 0	0 0 0	0 0	0 0	0	0 0 0	0.06	1.89	16 22	0.063
25	Tyson Marsh (total) RFA	D	8	0	3 3	3	2	16 16	0	0	0	0	0	0	0	0	0	0	0	0	0	0	0.38	2	13 13	0
6	Alexander Hellstrom	Ď	9	ŏ	3	3	4	7	ŏ	ŏ	ŏ	ŏ	ŏ	ŏ	ŏ	ŏ	ŏ	ŏ	ŏ	0	ŏ	0	0.33	0.78	5 7	Ő
6	Mike Gauthier (total) AK	D	10 10	1	1	2	0	17 17	0	0	0	0	0	0	1	0	0	0	0	0	0	0	0.2	1.7	7	0.143 0.143
3 44	T.J. Fast Lee Green	D	9 18	0	1	1	1	6 24	0	0	0	0	0	0	0	0	0	0	0	0	0	0	0.11	0.67	12 7	0
52	Robin Richards	LW	30	ō	1	1	-4	160	Ō	ō	ō	ō	Ō	Ō	Ō	Ō	ō	0	ō	Ō	Ō	0	0.03	5.33	13	Ō
31 35	Matt Lundin Trevor Lunn (total)	G	1	0	0 0	0	0	0	0	0	0	0	0 0	0	0	0	0	0	0	0	0	0	0	0	0	0
31	PHX Chris Holt	G	1	0	0	0	0	0	0	0	0	0	0	0	0	0	0	0	0	0	0	0	0	0	0	0
35	Marek Schwarz	Ĝ	5	ō	ō	ō	ō	ō	ō	ō	ō	ō	ō	Ō	Ō	ō	õ	ō	ō	ō	ō	ō	Ō	ō	ō	ō
31	Kevin Regan (total) GWT	G	6 2	0	0	0	0	2	0	0 0	0	0	0	0	0	0	0	0	0	0	0	0	0	0.33 0	0	0
24	AK Fd Hill	G	4 16	0	0	0	0 -5	2 13	0	0	0	0	0	0	0	0	0	0	0	0	0	0	0	0.5 0.81	0 14	0
35	Kevin Nastiuk (total)	G	23	ō	0	Ō	0	2	Ō	ō	ō	ō	ō	Ō	Ō	ō	ō	0	ō	ō	ō	ō	ō	0.09	0	ō
	GWT AK	G G	17 6	0 0	0 0	0 0	0	0 2	0 0	0 0	0 0	0 0	0 0	0 0	0 0	0 0	0	0 0	0 0	0 0	0	0	0 0	0 0.33	0 0	0
1	Jean-Philippe Lamoureux BFNCH	G	52 72	0	0	0	0	10 2	0	0	0	0	0	0	0	0	0	0	0	0	0	0	0	0.19	1	0
	TOTALS		70	000					68	134	10	10	40	35	27	4	5	7	11	07	-					0.104
	1011120		72	232	417	644	95	1537	00	154	10	10	40	33	21	4	5	'	11	27	5	0.407	0.53	1.26	2187	0.104
<u>No.</u>	Goalie	GP 5	м	ins	v	v	95 L	OTL	SOL	134 S(		10 EN	GA	GAA	SOGF	P SC	w	SOL	SOE		SOA	<b>S0</b> %	s	A	SVS	SV%
31 1	Goalie Chris Holt Jean-Philippe Lamoureux	5 51	M 3 30	ins 00 071	V 3	V 3 3	L 2 16	0TL 0 0	<b>SOL</b> 0 2	50 1 8	) E	EN 1 5	<b>GA</b> 9 117	GAA 1.8 2.29	<b>SOGF</b> 0 5	e so	<b>D</b> D 3	<b>SOL</b> 0 2	<b>SOE</b> 0 6		<b>SOA</b> 0 22	<b>SO%</b> 0 0.727	1	68 624	<b>SVS</b> 159 1407	SV% 0.946 0.923
31	Goalie Chris Holt Jean-Philippe Lamoureux Kevin Regan (total) GWT	5 51 6 2	M 3 30 31	ins 00 071 63 20	<b>V</b>	V 3 3 3	L 2 16 3 1	0 0 0 0	0 2 0 0	1 8 0 0	) E	EN 1 5 1 0	9 117 15 5	GAA 1.8 2.29 2.48 2.5	<b>SOGF</b> 0 5 1 0	e so	D D 3 1 0	0 2 0 0	<b>SOE</b> 0 6 0 0		0 22 5 0	<b>S0%</b> 0.727 1 0	1 15 15	68 24 84 22	5VS 159 1407 169 47	SV% 0.946 0.923 0.918 0.904
31 1 31	Goalie Chris Holt Jean-Philippe Lamoureux Kevin Regan (total) GWT AK	5 51	M 30 30 31 2	ins 00 )71 63	V 3 3	V 3 3 1 2	L 2 16	0TL 0 0 0	<b>SOL</b> 0 2 0	50 1 8 0	) E	EN 1 5 1	<b>GA</b> 9 117 15	GAA 1.8 2.29 2.48	5 1	e so	D D 3 1 0 1	0 2 0	<b>SOE</b> 0 6 0		<b>SOA</b> 0 22 5	<b>SO%</b> 0 0.727 1	1 15 15	68 124 84 12 32	<b>SVS</b> 159 1407 169	SV% 0.946 0.923 0.918
31 1	Goalie Chris Holt Jean-Philippe Lamoureux Kevin Regan (total) GWT AK Kevin Nastiuk (total) GWT	5 51 6 2 4 23 17	M 30 30 31 2 13 10	ins 00 071 63 20 43 397 037	V 3 3 1 2 1 2 1 6	V 3 3 1 2 1	L 2 16 3 1 2 9 8	0TL 0 0 0 0 0 0 0	SOL 0 2 0 0 0 3 3	50 1 8 0 0 0 0 1 0	) <u>E</u>	EN 1 5 1 0 1 1 1	9 117 15 5 10 65 51	GAA 1.8 2.29 2.48 2.5 2.47 2.79 2.95	5 5 1 0 1 3 3		D D 3 1 D 1 0 D D D	<b>SOL</b> 0 0 0 0 3 3 3	506 0 0 0 0 0 8 8		0 22 5 0 5 16 16	<b>S0%</b> 0.727 1 0 1 0.5 0.5	1 15 15 15 15 15 15 15 15 15 15 15 15 15	68 624 84 62 32 14 67	5VS 159 1407 169 47 122 549 416	SV% 0.946 0.923 0.918 0.904 0.924 0.894 0.891
31 1 31 35 35	Goalie Chris Holt Jean-Philippe Lamoureux Kevin Regan (total) GWT AK Kevin Nastiuk (total) GWT AK Marek Schwarz	5 51 6 2 4 23 17 6 5	M 3 3 3 1 2 1 3 10 3 3 3	ins 00 071 63 20 43 397 037 60 04	V 3 3 1 2 1 2 2	V 3 3 1 2 1	L 2 16 3 1 2 9 8 1 2	0 0 0 0 0 0 0 0 0 0 1	<b>SOL</b> 0 0 0 0 3 3 0 0	\$0 0 0 1 0 1 0 1 0	) E	EN 1 5 1 0 1 1 1 0 1	<b>GA</b> 9 117 15 5 10 65 51 14 16	GAA 1.8 2.29 2.48 2.5 2.47 2.79 2.95 2.33 3.15	SOGF 0 5 1 0 1 3 3 0 1		D D 3 1 0 1 0 0 0 0 1	<b>SOL</b> 0 2 0 0 3 3 0 0 0	500 0 0 0 0 0 8 8 8 0 0 0		<b>SOA</b> 0 22 5 0 5 16 16 16 0 4	<b>S0%</b> 0.727 1 0 1 0.5 0.5 0 1	5 1 1 1 5 1 1 5 1 1 6 4 1 1	68 224 84 22 32 32 14 67 47 66	<b>SVS</b> 159 1407 169 47 122 549 416 133 150	SV% 0.946 0.923 0.918 0.904 0.924 0.894 0.894 0.891 0.905 0.904
31 1 31 35	Goalie Chris Holt Jean-Philippe Lamoureux Kevin Regan (total) GWT AK Kevin Nastiuk (total) GWT AK	5 51 6 2 4 23 17 6	M 3 30 30 3 1 2 13 10 3 3 6	ins 00 071 63 20 43 397 037 60	V 33 33 11 22 1	V 3 3 1 2 2	L 2 16 3 1 2 9 8 1	0 0 0 0 0 0 0 0 0	<b>SOL</b> 0 0 0 0 3 3 0	\$0 1 8 0 0 0 0 1 0 1	) <u>e</u>	EN 1 5 1 0 1 1 1 1 0	<b>GA</b> 9 117 15 5 10 65 51 14 16 5 2	GAA 1.8 2.29 2.48 2.5 2.47 2.79 2.95 2.33	SOGF 0 5 1 0 1 3 3 0		D D 3 1 0 1 0 0 0 1 0	<b>SOL</b> 0 0 0 0 3 3 0	<b>SOE</b> 0 0 0 0 8 8 8		0 22 5 0 5 16 16 16 0	<b>S0%</b> 0.727 1 0 1 0.5 0.5 0	s 1 1 1 1 1 1 1 1 1 1 1 1 1 1 1 1 1 1 1	58 524 84 52 32 14 67 47	<b>SVS</b> 159 1407 169 47 122 549 416 133	SV% 0.946 0.923 0.918 0.904 0.924 0.894 0.891 0.905
31 1 31 35 35 35 31	Goalie Chris Holt Jean-Philippe Lamoureux Kevin Regan (total) GWT AK Kevin Nastiuk (total) GWT AK Marek Schwarz Marte Lundin Trevor Lunn (total) PHX	5 51 6 2 4 23 17 6 5 1 1 1	M 33 30 31 24 13 10 33 3 6 1 1 1	ins 00 071 63 20 43 397 037 60 04 60 04 60 16 16	V 3 3 1 2 1 2 1 2 2 0 0 0 0 0	V 3 3 1 2 1 3 5 5 5 5 5 5 5 5 5 5 5 5 5	L 2 16 3 1 2 9 8 1 2 1 0 0	0TL 0 0 0 0 0 0 0 0 1 0 0 0 0	SOL 0 0 0 0 3 3 0 0 0 0 0 0 0 0 0 0 0 0 0	SC 1 8 0 0 0 1 0 1 0 0 0 0 0 0 0 0 0	<u>) E</u>	EN 1 5 1 0 1 1 0 1 0 0 0 0 0 0	9 117 15 5 10 65 51 14 16 5 2 2	GAA 1.8 2.29 2.48 2.5 2.47 2.79 2.95 2.33 3.15 5 7.33 7.33	SOGF 0 5 1 0 1 3 3 0 1 0 1 0		DW D 3 1 0 0 0 0 0 0 0 0 0 0 0 0 0 0 0 0 0 0	<b>SOL</b> 0 0 0 0 3 3 0 0 0 0 0 0 0 0 0 0 0 0 0	SOC 0 0 0 0 0 8 8 8 0 0 0 0 0 0 0 0 0 0		<b>SOA</b> 0 22 5 0 5 16 16 0 4 0 0 0 0 0 0	\$0% 0.727 1 0 1 0.5 0.5 0 1 0 0 0 0	s 1 1 1 5 1 5 1 5 1 1 5 1 1 5 1 1 5 1 1 1 5 1 1 1 5 1 1 1 5 1 1 1 5 1 1 1 5 1 1 1 5 1 1 1 5 1 1 1 5 1 1 1 5 1 1 1 5 1 1 1 1 5 1 1 1 5 1 1 1 1 5 1 1 1 5 1 1 1 1 5 1 1 1 1 5 1 1 1 1 5 1 1 1 5 1 1 1 5 1 1 1 5 1 1 1 5 1 1 1 5 1 5 1 1 1 5 1 5 1 1 1 5 1 5 1 1 1 5 1 5 1 1 1 5 1 5 1 1 1 5 1 5 1 1 1 5 1 5 1 1 1 1 5 1 5 1 1 1 1 5 1 5 1 1 1 5 1 5 1 1 1 1 5 1 1 1 1 1 5 1 1 1 1 1 5 1 1 1 1 5 1 1 1 1 5 1	A 58 524 84 52 32 14 67 47 66 5 3 3 3	SVS           159           1407           169           47           122           549           416           133           150           40           11           11	SV% 0.946 0.923 0.918 0.904 0.894 0.894 0.905 0.904 0.889 0.846 0.846
31 31 35 35 31 35	Christ Holt Jean-Philippe Lanoureup Kevin Regan (total) GWT AK Kevin Nastiuk (total) GWT AK Marek Schwarz Matt Lundin Trevor Lunn (total) PHX TOTALS	5 51 6 2 4 23 17 6 5 1	M 33 30 31 24 13 10 33 3 6 1 1 1	ins 00 071 63 20 43 397 037 60 04 50 16	V 33 3 1 2 2 1 6 5 2 0 0	V 3 3 1 2 1 3 5 5 5 5 5 5 5 5 5 5 5 5 5	L 2 16 3 1 2 9 8 1 2 1 0	0TL 0 0 0 0 0 0 0 0 1 0 0 0	SOL 0 0 0 0 3 3 0 0 0 0 0 0 0	SC 1 8 0 0 0 1 0 1 0 0 1 0 0 0 0 0	<u>) E</u>	EN 1 5 1 0 1 1 0 1 0 0 0 0 0 0	<b>GA</b> 9 117 15 5 10 65 51 14 16 5 2	GAA 1.8 2.29 2.48 2.5 2.47 2.79 2.95 2.33 3.15 5 7.33	SOGF 0 5 1 0 1 3 3 0 1 0 1 0 0		D D 3 1 0 1 0 0 0 0 0 0 0 0 0 0 0	<b>SOL</b> 0 0 0 0 3 3 0 0 0 0 0 0 0 0 0 0 0 0 0	SOE 0 0 0 0 0 8 8 8 0 0 0 0 0 0 0		<b>SOA</b> 0 22 5 0 5 16 16 0 4 0 0	<b>S0%</b> 0.727 1 0 1 0.5 0.5 0 1 0 0	s 1 1 1 5 1 5 1 5 1 1 5 1 1 5 1 1 5 1 1 1 5 1 1 1 5 1 1 1 5 1 1 1 5 1 1 1 5 1 1 1 5 1 1 1 5 1 1 1 5 1 1 1 5 1 1 1 5 1 1 1 1 5 1 1 1 5 1 1 1 1 5 1 1 1 5 1 1 1 1 5 1 1 1 1 5 1 1 1 1 5 1 1 1 5 1 1 1 5 1 1 1 5 1 1 1 5 1 1 1 5 1 5 1 1 1 5 1 5 1 1 1 5 1 5 1 1 1 5 1 5 1 1 1 5 1 5 1 1 1 5 1 5 1 1 1 5 1 5 1 1 1 1 5 1 5 1 1 1 1 5 1 5 1 1 1 5 1 5 1 1 1 1 5 1 1 1 1 1 5 1 1 1 1 1 5 1 1 1 1 5 1 1 1 1 5 1	A 58 524 84 52 32 14 67 47 66 5 3 3 3	<b>SVS</b> 1407 169 47 122 549 416 133 150 40 11	SV% 0.946 0.923 0.918 0.904 0.894 0.891 0.905 0.904 0.889 0.846
31 1 31 35 35 31 35 <b>PLI</b>	Chris Holt Jean-Philippe Lamoureus Jean-Philippe Lamoureus GWT AK Kevin Regan (total) GWT AK Marck Schwarz Matt Lundin Trevor Lunn (total) PfX TOTALS NYOFFS	5 51 6 2 4 23 17 6 5 1 1 1 72	M 33 30 3 1 2 13 10 3 3 6 1 1 43	ins 00 071 63 20 43 397 037 60 04 60 04 60 16 16 338	V 3 3 3 3 3 3 1 1 2 2 1 6 5 2 0 0 0 0 0 0 4	<b>V</b> 3 3 1 2 2 2 2 2 2 2 2 2 2 2 2 2	L 2 16 3 1 2 9 8 1 2 1 0 0 24	0 0 0 0 0 0 0 0 0 0 1 0 0 0 1	<b>SOL</b> 0 0 0 3 3 0 0 0 0 0 2	SC 1 8 0 0 0 1 0 0 0 0 0 0 0 0 0 0 0 0	) E	EN 1 5 1 0 1 1 0 0 0 0 8	<b>GA</b> 9 117 15 5 10 65 51 14 16 5 2 2 171	GAA 1.8 2.29 2.48 2.5 2.47 2.79 2.95 2.33 3.15 5 7.33 7.33 2.36	SOGF 0 5 1 0 1 3 3 0 1 0 0 0 0 7		D D D D D D D D D D D D D D D D D D D	<b>SOL</b> 2 0 0 3 3 0 0 0 0 2	<b>SOE</b> 0 0 0 0 0 8 8 8 0 0 0 0 0 0 0 0 0 0 0	iA	SOA 0 22 5 0 5 16 16 0 4 0 0 31	<b>S0%</b> 0.727 1 0 1 0.5 0.5 0 1 0 0 0 0.806	5 1 1 1 5 1 5 1 1 5 1 1 5 1 1 1 1 1 1 1 1 1 1 1 1 1	58 58 524 84 52 32 14 67 47 66 5 3 3 3 82	SVS           159           1407           169           47           122           549           416           133           150           40           11           2011	SV% 0.946 0.923 0.918 0.904 0.924 0.894 0.894 0.905 0.904 0.889 0.846 0.846 0.846
31 1 31 35 35 31 35 <b>PLI</b> No.	Coale Chris Holt Jean-Philippe Lamoureus Kevin Regan (total) GWT AK Kevin Nastiuk (total) GWT Warek Schwarz Marek Schwarz Marek Schwarz Mart Lundin Trevor Lunn (total) PHX TOTALS AVOFFS PLAYER	5 51 6 2 4 23 17 6 5 1 1 1 72 <b>POS</b>	M 33 30 31 22 13 11 11 13 33 6 11 14 3 6 P	ins 00 071 63 20 43 397 037 60 04 60 04 60 16 16 16 338 <b>G</b>	V 33 3 3 1 2 2 1 6 5 2 0 0 0 0 0 0 0 0 0 0 0 0 0 0 0 0 0 0	V 3 3 2 1 5 5 9 9 9 9 9 9 9 9 9 9 9 9 9 9 9 9 9	L 2 16 3 1 2 9 8 1 2 1 0 0 24 +-	0 0 0 0 0 0 0 0 0 0 0 1 0 0 0 1 1 0 0 0 1	<b>SOL</b> 0 0 0 0 3 3 0 0 0 0 0 2 <b>PP</b>	SC 1 8 0 0 0 1 0 1 0 0 0 0 0 0 0 0 0	SH	EN 1 5 1 0 1 1 1 0 0 0 0 8 SHA	GA 9 117 15 5 10 65 51 14 16 5 2 2 171 GW	GAA 1.8 2.29 2.48 2.5 2.47 2.79 2.95 2.33 3.15 5 7.33 7.33 2.36 FG	SOGF 0 5 1 0 1 3 3 0 1 0 0 0 7 7	02	DW D 3 1 0 0 0 0 0 0 0 0 0 0 0 0 0 0 0 0 0 0	SOL 0 2 0 0 3 3 0 0 0 0 0 0 2 EN	506 0 0 0 0 0 0 0 0 0 0 0 0 0 0 0 0 0 0	SOA	SOA 0 22 5 16 16 0 4 0 0 31 SOGW	<b>S0%</b> 0.727 1 0.5 0.5 0 1 0 0 0.806	s s s s s s s s s s s s s s s s s s s	A 58 524 524 52 524 52 53 3 82 PIM/G	SVS           159           1407           169           47           122           549           416           133           150           40           11           11           2011           Shots	SV%           0.946           0.923           0.914           0.924           0.924           0.891           0.905           0.905           0.889           0.846           0.922           Sh%
31 1 31 35 35 31 35 PLI No. 20 10	Coale Chris Holt Jean-Philippe Lamoureus Kevin Regan (total) GWT AK Kevin Nastiuk (total) GWT AK Marek Schwarz Matt Lundin Trevor Lunn (total) PHX TOTALS AVOFFS PLATER Josh Soares Colin Hemingway	51 62 4 23 17 65 1 1 1 72 <b>POS</b> C RW	M 3 3 3 3 3 3 3 3 3 1 1 1 2 2 1 3 1 1 1 2 2 1 3 1 1 1 1 1 1 1 1 1 1 1 1 1	ins 000 171 63 220 43 3397 037 660 04 66 66 66 66 66 66 63 338 <b>G</b>	V 33 33 33 11 22 11 6 5 22 0 0 0 0 0 0 0 0 0 0 0 0 0	V V 3 3 1 2 1 1 5 PTS 28 25	L 2 16 3 1 2 9 8 1 2 1 0 0 2 2 4 +- 10 12	0TL 0 0 0 0 0 0 0 0 0 1 0 0 1 1 PIM 19 14	<b>SOL</b> 0 2 0 0 0 0 0 0 0 0 0 0 0 0 0	SC 1 8 0 0 0 1 0 1 0 0 0 0 0 0 0 0 0 0 0 0 0	0 E SH 0	EN 1 5 1 0 1 1 0 0 0 0 8	GA 9 117 15 5 10 65 51 14 16 5 2 2 171 6W	GAA 1.8 2.29 2.48 2.5 2.47 2.79 2.95 2.33 3.15 5 7.33 7.33 2.36 FG 0 2	SOGF 0 5 1 0 1 3 3 0 1 0 0 7 7 IG 0 3	0 0 0 0 0 0	DD DD DD DD DD DD DD DD DD DD DD DD DD	<b>SOL</b> 0 2 0 0 0 3 3 3 0 0 0 0 0 0 0 2 2 <b>EN</b> 0 0 0 0 0 0 0 0 0 0 0 0 0 0 0 0 0 0 0	SOE 0 6 0 0 0 0 0 0 0 0 0 0 0 0 0	<b>SOA</b> 0 0	<b>SOA</b> 0 22 5 16 16 16 0 4 0 0 31 <b>SOGW</b>	<b>S0%</b> 0.727 1 0 1 0.5 0.5 0 1 0 0 0.806 <b>/ S0%</b>	5 1 1 1 5 1 5 1 1 5 1 1 5 1 1 1 1 1 1 1 1 1 1 1 1 1	EA 58 58 52 22 48 67 47 66 53 3 82 PIM/G 0.9 0.67	SVS           159           1407           169           47           122           549           416           133           150           40           11           2011           Shots           83           70	SV% 0.946 0.923 0.918 0.904 0.924 0.924 0.894 0.891 0.905 0.904 0.889 0.846 0.846 0.922 Sh% 0.12 0.12
31 1 31 35 35 35 35 35 PLJ No. 20	Coale Chris Not Jean-Philippe Lanoureio Kevin Regan (total) GWT AK Kevin Nastiuk (total) GWT Marck Schwarz Marck Schwarz Matt Lundin Trevor Lunn (total) PfXL TOTALS ANDERS PLAYER Josh Soares	51 62 4 23 17 6 5 1 1 1 72 <b>POS</b> C RW RW C	M 3 3 3 3 3 3 3 3 10 3 3 3 6 4 3 10 3 3 6 4 3 4 3 6 P 21	ins 000 771 63 20 43 397 60 04 60 04 60 04 60 04 60 04 60 04 60 04 60 04 60 04 60 04 7 7	V 33 33 33 11 22 1 6 5 22 0 0 0 0 0 0 0 0 0 1 8 1 1 1 1 2 2 2 1 1 1 1 1 1 1 1 1 1 1 1 1	V 3 3 3 1 2 2 1 5 5 PTS 28	L 2 16 3 1 2 9 8 1 2 1 0 0 2 4 +- 10	0TL 0 0 0 0 0 0 0 0 1 0 0 1 PIM 19	<b>SOL</b> 0 2 0 0 0 3 3 3 0 0 0 0 0 2 2 <b>PP</b> 2	SC 1 8 0 0 0 1 0 1 0 0 0 0 0 0 0 1 0 0 0 0 1 0 0 0 0 0 0 0 0 0 0 0 0 0	<u>р е</u> SH	EN 1 5 1 0 1 1 1 1 1 0 0 0 0 8 SHA 0	GA 9 117 15 5 10 65 51 14 16 5 2 2 171 GW	GAA 1.8 2.29 2.48 2.5 2.47 2.79 2.95 2.33 3.15 5 7.33 2.36 FG 0	SOGF 0 5 1 0 1 3 3 0 1 0 0 0 7 7 IG	02	D D D D D D D D D D D D D D D D D D D	<b>SOL</b> 0 0 0 0 3 3 0 0 0 0 0 2 2 <b>EN</b>	SOG 0 0 0 0 0 0 0 0 0 0 0 0 0 0 0 0 0 0 0	<u>SOA</u> 0	<b>SOA</b> 0 22 5 0 5 16 16 0 4 0 0 31 <b>SOGW</b>	S0% 0.727 1 0 1 0.5 0.5 0 0 1 0 0 0.806 / S0%	S           11           1           15           5           5           11           12           13           14           1 </td <td>A 688 224 884 12 32 14 67 67 67 47 65 5 3 3 82 PIM/G 0.9 0.67 1.05 0.5</td> <td>SVS           159           1407           169           47           122           549           416           133           150           40           11           12011           Shots           83           70           39</td> <td>SV% 0.946 0.923 0.904 0.904 0.894 0.894 0.894 0.894 0.891 0.904 0.894 0.904 0.846 0.902 Sh% 0.12</td>	A 688 224 884 12 32 14 67 67 67 47 65 5 3 3 82 PIM/G 0.9 0.67 1.05 0.5	SVS           159           1407           169           47           122           549           416           133           150           40           11           12011           Shots           83           70           39	SV% 0.946 0.923 0.904 0.904 0.894 0.894 0.894 0.894 0.891 0.904 0.894 0.904 0.846 0.902 Sh% 0.12
31 1 31 35 35 31 35 PLJ No. 20 10 22 19 71	Coale Chris Not Jean-Philippe Lamoureio Kevin Regan (total) GWT AK Kevin Nastiuk (total) GWT Marek Schwaz Marek Schwaz Marek Chrwaz Marek Chrwaz Marek Chrwaz Marek Chrwaz Marek Chrwaz Marek Chrwaz Marek Chrwaz Marek Chrwaz Josh Saares Colin Hemingway Cam Keith Alexandre Imbeauti Lanee Galhraite	51 62 4 23 17 6 5 1 1 1 72 <b>POS</b> C RW RW C LW	M 3 3 3 3 3 3 3 3 1 2 1 3 3 1 2 1 3 3 3 6 6 1 1 4 3 3 6 6 7 1 1 1 2 1 3 1 1 2 1 3 3 3 3 3 3 1 1 2 1 3 3 3 3 3 3 3 3 3 3 3 3 3	ins 000 171 63 200 43 397 1337 60 04 30 60 04 30 60 04 30 60 04 338 <b>G</b> 10 9 3 7 10 10 10 10 10 10 10 10 10 10	V 3 3 3 3 3 1 2 2 0 0 0 0 0 0 0 0 0 0 0 0 0	VV 3333 122 1155 220 000 55 28 25 20 19 14	L 2 16 3 1 2 9 8 1 2 1 0 0 2 4 +- -2 4	000 000 0000 0000 0000 0000 11000 0001 1 9114 2110 41	<b>SOL</b> 0 2 0 0 0 0 0 0 0 0 0 0 0 2 PP 2 3 2 2 2 2 2 2 2 2 2 2 2 2 2	SC 1 8 0 0 0 0 0 0 0 0 0 0 0 0 0	<b>SH</b> 0 0 0 0 0 0 0	EN 1 5 1 0 1 1 0 1 1 0 0 0 0 8 SHA 0 1 1 0 0 1 1 1 0 0 1 1 0 0 1 1 0 0 1 1 0 0 1 1 0 0 1 1 0 0 1 1 0 0 1 1 0 0 1 1 0 0 1 1 0 0 1 1 0 0 0 1 1 0 0 0 0 1 1 0 0 0 0 0 0 0 0 0 0 0 0 0	GA 9 1117 15 5 10 65 51 14 16 5 2 2 171 6 W 4 3 0 1 2	GAA 1.8 2.29 2.48 2.5 2.47 2.79 2.95 2.33 3.15 5 7.33 2.36 FG 0 2 1 0 4	<b>SOGF</b> 0 5 1 0 1 3 3 0 1 0 0 0 7 <b>IG</b> 0 3 1 2 2 3	07 CO	DD DD DD DD DD DD DD DD DD DD DD DD DD	<b>SOL</b> 0 2 0 0 0 0 0 0 0 0 0 0 0 2 <b>EN</b> 0 0 0 0 0 0 0 0 0 0 0 0 0	<b>SOC</b> 0 0 0 0 0 0 0 0 0 0 0 0 0 0 0 0 0 0 0	<b>SOA</b> 0 0 0 0	<b>SOA</b> 0 22 5 0 5 16 16 0 4 0 0 31 <b>SOGW</b> 0 0 0 0 0 0 0 0 0 0 0 0 0	<b>S0%</b> 0 0.727 1 0.5 0.5 0 0 0 0 0 0 0 0 0 0 0 0 0 0 0 0	<pre></pre>	A 558 524 524 524 523 523 533 747 666 553 3382 0.9 0.67 1.05 0.5 1.95 0.5	SVS           159           1407           169           47           122           549           416           133           150           40           11           2011           Shots           83           70           58           62	SV%         0.946           0.936         0.918           0.918         0.918           0.924         0.894           0.894         0.894           0.905         0.905           0.905         0.889           0.846         0.922           Sh%         0.12           0.129         0.077           0.161         101
31 1 31 35 35 35 35 <b>PLJ</b> No. 20 10 22 19 71 15 37	Coale Chris Not Lan-Philipe Lamoureio Kevin Regan (total) GWT AK Kevin Nastiuk (total) GWT Marek Schwarz Marek Schwarz Marek Chrwarz Mart Lundin Trevor Lunn (total) PrX TOTALS PLATER Josh Saares Colin Hemingway Cam Keth Alexandre Imbeauti Lance Galhorati Bryan Miller Matt Stefanishion	51 62 423 17 65 1 1 1 72 POS C RW RW C LW D RW	M 3 3 3 3 3 1 2 1 3 3 3 4 3 4 3 6 6 1 1 1 1 1 1 1 1 1 1 1 1 1	ins 100 1071 163 200 43 397 3037 60 04 30 60 16 16 10 9 3 7 10 9 3 7 10 6 10 10 10 10 10 10 10 10 10 10	<b>V</b> 3 3 3 3 3 3 3 3 3 3 1 2 2 0 0 0 0 0 0 0 0 0 0 0 0 0	VV 33 33 33 1 22 1 1 5 5 22 0 0 0 5 5 VTS 28 20 19 14 11 9	L 2 116 3 1 2 9 8 1 2 1 0 0 24 +- 10 12 9 -2 4 -6 4	0TL 0 0 0 0 0 0 0 0 0 0 0 0 0 0 0 0 0 0	SOL           0           2           0	SC 1 8 8 0 0 0 0 0 0 0 0 0 0 0 0 0	SH 0 0 0 0 0 0 0 0 0 0 0 0 0	EN 1 5 1 0 1 1 1 1 0 0 0 0 8 SHA 0 0 0 0 0 0 0 0 0 0 0 0 0	GA 9 117 15 5 10 65 51 14 16 5 2 2 171 GW 4 3 0 1 2 1 1 1 1 1 1 1 1 1 1 1 1 1	GAA 1.8 2.29 2.48 2.5 2.47 2.79 2.95 2.33 3.15 5 7.33 2.36 FG 0 2 1 0	SOGF 0 5 1 0 1 3 3 0 0 1 0 0 0 7 7 <b>IG</b> 0 3 1 2 3 0 1	01 0 0 0 0 0 0 0 0 0 0 0 0	DD DD DD DD DD DD DD DD DD DD DD DD DD	<b>SOL</b> 0 2 0 0 0 0 0 0 0 0 0 0 0 0 0	<b>SOC</b> 0 0 0 0 0 0 0 0 0 0 0 0 0 0 0 0 0 0 0	<b>SOA</b> 0 0 0 0 0 0 0 0 0 0	<b>SOA</b> 0 222 5 0 5 16 16 0 4 0 0 31 <b>SOGW</b> 0 0 0 0 0 0 0 0 0 0 0 0 0 0 0 0 0 0 0	<b>S0%</b> 0 0.727 1 0 1 0.5 0.5 0 0 0 0 0 0 0 0 0 0 0 0 0 0 0 0	Pt/G 1.33 1.19 1.35 1.33 1.19 1 0.95 0.67 0.52 0.56	A 58 58 52 52 52 52 53 33 55 53 33 82 PIM/G 0.9 0.67 0.5	SVS           159           1407           169           47           122           549           416           133           150           40           11           2011           Shots           83           70           39           58           62           40           52	SV%         0.946           0.936         0.918           0.918         0.914           0.924         0.891           0.905         0.904           0.904         0.894           0.905         0.904           0.846         0.822           Sh%         0.129           0.129         0.077           0.121         0.161           0.025         0.155
31 1 31 35 35 31 35 PLJ No. 20 10 21 9 71 15 37 21	Coale Chris Bidt Jean-Philippe Lamoureio Kevin Regan (total) GWT AK Kevin Nastiuk (total) GWT Marek Schwarz Marek Schwarz Marek Schwarz Mart Lundin Trevor Lunn (total) PHX TOTALS PLATER Josh Soares Colin Hemingway Cam Keith Alexandre Imbeauti Lance Galbrait Bryan Miller Matt Stefanishion Scott Burt Luke Erickson	5 51 6 2 4 23 17 6 5 1 1 72 POS C RW RW C LW F	M 3 3 3 3 3 3 3 3 3 1 1 1 3 3 1 1 1 3 3 3 6 1 1 1 3 3 3 6 6 1 1 1 1 1 1 1 1 1 1 1 1 1	ins 00 00 01 01 02 02 03 04 04 04 06 04 06 04 06 04 06 06 04 06 04 06 04 06 04 06 04 06 04 05 01 04 05 04 05 04 05 04 05 04 05 05 04 05 05 05 05 05 05 05 05 05 05	A	<b>PTS PTS 28 25 20 11 11 9 8 8 8 8 8 8 8 8 8 8</b>	L 2 16 3 1 2 9 8 1 2 1 0 0 2 2 4 -6	07L 0 0 0 0 0 0 0 0 0 0 0 0 0 0 0 0 0 1 1 0 0 0 0 1 1 0	SOL           0           2           0	SCC 1 8 0 0 0 0 0 0 0 0 0 0 0 0 0	SH 0 0 0 0 0 0 0 0 0 0 0 0 0 0 0 0 0 0 0	EN 5 1 5 1 0 0 0 0 0 0 0 0 0 0 0 0 0	GA 9 117 15 5 10 65 51 14 16 5 2 2 171 GW 4 3 0 1 2 1 2 0 2 0 2 0 2 0 2 0 0 4 3 0 0 1 0 0 0 0 0 0 0 0 0 0 0 0 0	GAA 1.8 2.29 2.48 2.5 5 2.33 2.33 7.33 2.36 FG 0 2 1 0 4 1 1 1	<b>SOGF</b> 0 5 1 0 1 3 3 0 1 0 0 0 7 <b>IG</b> 0 1 2 0 0 1 2 0 0 1 2 0 0 1 2 0 0 0 0 0 0 0 0 0 0 0 0 0	001 001 000 000 000 000 00000000000000	UA UA UA UA UA UA	<b>SOL</b> 0 2 0 0 0 0 0 0 0 0 0 0 0 0 0	<b>SOC</b> 0 0 0 0 0 0 0 0 0 0 0 0 0	SOA 0 0 0 0 0 0 0 0 0 0 0 0 0 0 0	<b>SOA</b> 0 22 5 0 5 16 16 0 4 0 0 31 <b>SOGW</b> 0 0 0 0 0 0 0 0 0 0 0 0 0	<b>S0%</b> 0 0.727 1 0 1 0 0 0 0 0 0 0 0 0 0 0 0 0 0 0 0	S 11 15 15 16 6 6 4 4 1 1 1 1 1 1 1 1 1 1 1 1 1	A 58 58 52 52 52 52 52 55 55 55 55 50 51 55 50 57 50 50 57 50 50 57 50 50 50 50 50 50 50 50 50 50	SVS           159           1407           169           47           122           549           416           133           150           40           11           2011           Shots           83           70           39           58           62           40           52           38           55	SV%         0.946         0.923         0.918         0.924         0.924         0.924         0.924         0.904         0.924         0.904         0.904         0.904         0.904         0.904         0.904         0.904         0.846         0.846         0.846         0.846         0.846         0.846         0.846         0.846         0.904         0.922         0.12         0.12         0.177         0.12         0.177         0.121         0.077         0.121         0.015         0.015         0.015         0.015         0.015         0.091         0.99
31 1 31 35 35 31 35 <b>PLJ</b> No. 20 10 22 19 11 15 37 12 141	Coale Christ Bitt Sean-Philippe Lamoureus Kevin Regan (total) GWT AK Mark Schwarz Mark Schwarz M	5 51 6 2 4 23 17 6 5 1 1 72 <b>POS</b> <b>POS</b> C RW RW C LW D RW F D	M 3 3 3 3 3 3 3 3 3 1 1 3 3 3 4 3 4 3 4 3 4 3 4 3 4 3 4 3 4 3 4 5 4 5 4 5 4 5 4 5 6 6 7 1 1 1 1 1 1 1 1 1 1 1 1 1	ins 00 071 63 20 20 23 3397 337 60 04 30 66 66 6 6 6 6 6 6 6 6 6 6	<b>V</b> 3 3 3 3 1 2 1 6 5 2 0 0 0 0 0 0 0 0 0 0 0 0 0	VV VV 33 33 1 22 1 1 5 5 20 0 0 5 5 28 25 20 19 14 11 9 8	L 2 116 3 1 2 9 8 1 2 1 0 0 2 4 +- 10 12 9 9 -2 4 -6 4 4 1 4	0TL 0 0 0 0 0 0 0 0 0 0 0 0 0	SOL           0           2           0           0           3           0           1           1           1           1	SCC 8 0 0 0 0 1 0 0 0 0 0 0 0 0 0 0 0 0 0	SH 0 0 0 0 0 0 0 0 0 0 0 0 0 0 0 0 0 0 0	EN 5 1 5 1 0 0 0 0 0 0 0 0 0 0 0 0 0	GA 9 1117 15 5 10 65 51 14 16 5 2 2 171 GW 4 3 0 1 2 0 2 0 2 0	GAA         1.8           2.29         2.48           2.5         2.47           2.795         2.33           3.15         5           7.33         2.36 <b>FG</b> 0           1         1           1         0	<b>SOGF</b> 0 5 1 1 3 3 0 1 0 0 0 7 7 <b>IG</b> 0 3 1 2 2 3 0 0 1 2 0 0 0 0 0 0 0 0 0 0 0 0 0 0 0 0	0T 0 0 0 0 0 0 0 0 0 0 0 0 0 0 0 0 0 0	UA 1 0 0 0 0 0 0 0 0 0 0 0 0 0	SOL 0 2 0 0 0 0 0 0 0 0 0 0 0 0 0	<b>3002</b> 6 0 0 0 0 0 0 0 0 0 0 0 0 0 0 0 0 0 0	SOA 0 0 0 0 0 0 0 0 0 0 0 0 0 0 0 0 0 0 0	<b>SOA</b> 0 22 5 0 5 5 16 16 0 4 0 0 31 <b>SOGW</b> 0 0 0 0 0 0 0 0 0 0 0 0 0 0 0 0 0 0 0	<b>S0%</b> 0 0.727 1 0 1 0.5 0.5 0 0 1 0 0 0 0 0 0 0 0 0 0 0 0 0 0 0 0	Since State	A 58 52 52 52 52 52 52 52 52 53 3 82 PIM/G 0.9 0.67 1.05 0.57 5.06 2.38 0.38 0.38 0.44 0.55 0.57 0.57 1.05 1.05	SVS           1159           1407           169           47           122           549           416           133           150           40           11           2011           Shots           83           70           39           58           62           40           52           38           55           17	SV% 0.946 0.923 0.918 0.904 0.924 0.894 0.904 0.905 0.904 0.889 0.846 0.922 0.12 0.12 0.12 0.12 0.12 0.075 0.158 0.0118
31 1 31 35 35 31 35 <b>PLJ</b> No. 20 10 22 19 71 15 37 71 21 41 55 26	Galie Chris Holt San-Philippe Lamourein Kevin Regan (total) GWT AK Marek Schwarz Mate Ludrin Trevor Lundin Trevor Lundin Trevor Lundin Trevor Lundin Trevor Lundin Trevor Lundin Trevor Lundin Trevor Lundin PHK Alexandre Imbeault Lance Galinzaht Alexandre Imbeault Lance Galinzaht Matt Shasby Ryan Turek Yadamir Movak	5 5 6 2 4 23 17 6 5 1 1 1 72 <b>POS</b> C RW RW C LW F D D C	M 3 30 3 3 3 1 1 2 1 3 1 1 1 1 1 3 3 3 6 6 7 1 1 4 3 6 9 9 20 20 20 20 20 20 21 21 21 20 20 20 21 21 21 21 20 20 21 21 21 21 20 20 21 21 21 21 21 21 21 21 21 21 21 21 21	ins 00 071 63 20 43 397 004 20 43 393 60 04 50 66 5 21 5 5 5 10 10 10 10 10 10 10 10 10 10	<b>V</b> 33 33 12 1 6 5 2 0 0 0 0 0 4 <b>A</b> <b>I</b> 8 16 17 12 4 10 3 2 3 6 6 1 1 1 1 1 1 1 1 1 1 1 1 1	<b>PTS PTS 28 20 1 1 5 5 20 0 0 5 5 28 29 10 11 11 9 8 8 8 7 6 19 10 11 11 11 11 11 11 11</b>	L 216 3 1 2 9 8 1 2 1 0 0 24 +- 10 12 9 9 -2 4 -6 4 4 1 4 9 -3	000 000 000 0000 0000 0000 1000 11 1000 11 19 14 21 100 41 22 81 88 222 86	<b>SOL</b> 2 0 0 0 3 3 0 0 0 0 0 0 0 0 0 0 0 0 0	SC 0 0 0 0 0 0 0 0 0 0 0 0 0	<b>SH</b> 0 0 0 0 0 0 0 0 0 0 0 0 0 0 0 0 0 0 0	EN 5 5 1 0 1 1 1 1 0 0 0 0 0 0 0 0 0 0 0 0 0	GA 9 1117 15 5 10 65 51 14 16 5 2 2 171 GW 4 3 0 1 2 0 2 0 0 0 0 0	GAA         1.8           2.29         2.48           2.5         2.47           2.79         2.93           3.15         5           7.33         2.36 <b>FG</b> 0           0         2           1         1           1         1           0         0           0         0	SOGF 0 5 1 1 3 3 0 1 1 3 3 0 1 1 0 0 0 7 7 <b>IG</b> 0 0 0 7 7 <b>I</b> 0 0 0 0 1 2 3 0 0 1 2 0 0 0 0 1 1 2 0 0 0 5 1 1 0 0 0 5 1 1 0 0 0 5 1 1 0 0 0 5 1 1 0 0 0 5 1 1 0 0 0 1 1 1 0 0 0 1 1 1 0 0 0 1 1 1 0 0 0 1 1 1 0 0 0 1 1 1 0 0 0 1 1 1 0 0 0 1 1 1 0 0 0 0 1 1 1 0 0 0 0 0 1 1 1 0 0 0 0 0 1 1 1 0	OT 0 0 0 0 0 0 0 0 0 0 0 0 0 0 0 0 0 0 0	UA UA UA UA UA UA UA UA UA UA UA UA UA U	<b>SOL</b> 0 0 0 0 0 0 0 0 0 0 0 0 0	<b>SOG</b> 0 0 0 0 0 0 0 0 0 0 0 0 0	<b>SOA</b> 0 0 0 0 0 0 0 0 0 0 0 0 0 0 0 0 0 0 0	<b>SOA</b> 0 22 5 16 16 0 4 0 0 31 <b>SOGW</b> 0 0 0 0 0 0 0 0 0 0 0 0 0	\$0% 0 0.727 1 0 0.5 0 0 0 0 0 0 0 0 0 0 0 0 0 0 0 0 0	S 11 11 15 55 11 11 11 11 11 11	A 58 58 52 42 42 52 52 53 33 82 PIM/G 0.9 0.67 5.06 2.38 82 0.9 0.5 1.95 5.5 0.57 5.06 2.38 1.1 0.42 0.29 0.28 0.28 0.28 0.28 0.28 0.5 0.5 0.5 0.5 0.5 0.5 0.5 0.5	SVS           159           1407           169           47           122           549           416           133           150           40           2011           11           11           2011           Shots           83           70           39           58           62           40           55           17           20           17           20           41	SV% 0.946 0.923 0.918 0.924 0.924 0.894 0.904 0.905 0.904 0.889 0.846 0.922 Sh% 0.12 0.12 0.12 0.12 0.121 0.121 0.158 0.918
31 1 31 35 35 35 35 35 35 8 PLJ No. 20 10 22 19 71 15 37 12 21 14 15 55 26 9 3	Coale Chris Holt Sear-Philippe Lanoureip Kevin Regan (total) GWT AK Kevin Nastiuk (total) GWT Meth Schwarz Meth Schwarz Meth Schwarz Meth Schwarz Meth Schwarz Meth Schwarz Meth Schwarz Meth Schwarz Meth Schwarz Meth Schwarz Josh Soares Colin Hemingway Cam Keith Josh Soares Colin Hemingway Cam Keith Josh Soares Colin Hemingway Cam Keith Josh Soares Colin Hemingway Cam Keith Josh Soares Colin Hemingway Cam Keith Meth Schwarz Meth Sc	5 5 6 2 4 23 17 6 5 1 1 1 72 POS C RW RW C LW D D D	M M 3 3 3 3 3 3 3 3 1 1 2 2 1 3 3 3 4 3 3 4 3 4 3 4 3 4 3 4 3 4 5 6 6 7 1 1 1 1 1 1 1 1 1 1 1 1 1	ins 00 171 63 20 43 397 60 04 30 66 10 9 37 10 9 37 10 1 66 52 1 1 65 21 1 1 1 1 1 1 1 1 1 1 1 1 1	<b>V</b> 3 3 3 3 3 1 2 2 1 6 5 2 0 0 0 0 0 0 0 0 0 0 0 0 0	<b>PTS PTS PTS</b>	L 2 116 3 1 2 9 8 1 2 1 0 0 24 +- 10 12 9 8 1 2 1 0 0 24 +- 10 12 9 8 1 2 4         	0 0 0 0 0 0 0 0 0 0 0 0 0 0 0 0 0 0 0	<b>SOL</b> 2 0 0 0 3 3 0 0 0 0 0 0 0 0 0 2 2 0 0 0 0 2 0 0 0 0 0 2 0 0 0 0 0 0 0 0 0 0 0 0 0	St 1 8 0 0 0 0 1 1 0 0 0 0 0 1 1 0 0 0 0 0 0 1 1 0 0 0 0 0 0 1 1 0 0 0 0 0 0 0 0 0 0 0 0 0	<b>SH</b> 0 0 0 0 0 0 0 0 0 0 0 0 0 0 0 0 0 0 0	EN 1 5 1 0 1 1 1 1 0 0 0 0 0 0 0 0 0 0 0 0 0	GA 9 1117 15 5 10 65 51 14 16 5 2 171 6 W 4 3 0 1 2 1 2 0 2 0 0 0 0 0 0 0 0	GAA         1.8           1.8         2.29           2.47         2.79           2.95         2.33           3.15         5           7.33         2.36           FG           0         2           1         1           1         1           0         0           0         0           0         0	<b>SOGE</b> <b>SOGE</b> 5 1 0 0 1 3 3 0 1 0 0 0 7 <b>IG</b> 0 1 2 0 0 1 2 0 0 0 1 1 0 0 0 0 1 1 0 0 0 0 1 1 0 0 0 0 1 1 0 0 0 0 0 1 1 0 0 0 0 0 1 1 0 0 0 0 0 0 0 0 0 0 0 0 0	OT 0 0 0 0 0 0 0 0 0 0 0 0 0 0 0 0 0 0 0	UA UA UA UA UA UA UA	<b>SOL</b> 0 0 0 0 0 0 0 0 0 0 0 0 0	3002 6 6 0 0 0 8 8 8 8 8 0 0 0 0 0 0 0 0 0 0	SOA 0 0 0 0 0 0 0 0 0 0 0 0 0 0 0 0 0 0 0	<b>SOA</b> 0 22 5 16 16 0 0 4 0 0 0 0 0 0 0 0 0 0 0 0 0	\$0% 0 0.727 1 0 0 0.5 0 0 0 0 0 0 0 0 0 0 0 0 0 0 0 0	S 11 15 15 15 15 15 15 15 15 15	A           58           524           524           52           32           32           447           66           55           33           82           PIM/G           0.9           0.67           1.95           0.57           5.06           2.38           0.42           0.42           0.42           0.42           0.42           0.42           0.61	SWS           159           1407           169           47           122           549           416           133           150           40           11           11           2011           Shots           83           70           39           62           40           52           38           55           17           20           41           15           16           17           20           41           15	SV% 0.946 0.923 0.918 0.924 0.924 0.894 0.894 0.894 0.846 0.846 0.846 0.846 0.846 0.846 0.846 0.922 Sh% 0.12 0.129 0.121 0.155 0.0118 0.057 0.12 0 0 118 0.05 0 0 118 0.05 0 0 118 0.05 0 0 0 0 0 0 0 0 0 0 0 0 0 0 0 0 0
31 1 35 35 35 35 35 8 9 10 20 10 22 19 9 71 15 37 21 41 55 26 9 329 29	Coale Christ Stot Revin Regan (total) GWT Affection Mastiuk (total) Warek Schwarz Mart Lundin Trevor Lundin Trevor Lundin Trevor Lundin Trevor Lundin Trevor Lundin Trevor Lundin Trevor Lundin Trevor Lundin ToTALS AVOFFS PLATER Josh Saares Colin Hemingway Cam Keith Alexandre Imbeault Lance Galbraith Bryan Miller Matt Shasaby Yadimir Kowak Yadimir Kowak Darick Sanaby	5 51 6 2 4 23 17 6 5 1 1 1 72 POS C RW RW C U D C D D F F	M M 3 3 3 3 3 3 3 3 1 1 1 2 1 3 3 3 4 3 3 4 3 3 6 6 6 9 2 1 2 1 2 1 2 1 2 1 2 1 3 3 3 6 6 6 9 2 1 2 1 2 1 1 1 1 1 1 1 1 1 1 1 1 1	ins 100 171 163 20 433 1337 160 166 10 9 3 7 10 1 6 6 5 2 10 9 3 7 10 1 6 6 5 2 10 1 10 1 10 10 10 10 10 10	<b>V</b> 3 3 3 3 1 2 2 1 6 5 2 0 0 0 0 0 0 0 0 0 0 0 0 0	PTS 28 20 10 29 20 10 10 11 19 88 87 66 53 33 14 22 10 10 10 10 10 10 10 10 10 10	L 2 116 3 1 2 9 8 1 2 1 0 0 2 4 -6 4 4 1 4 9 -3 1 2 2 -1 -1 -1 -1 -1 -1 -2 -1 -2 -2 -2 -2 -2 -2 -2 -2 -2 -2	0 0 0 0 0 0 0 0 0 0 0 0 0 0 0 0 0 0 0	<b>SOL</b> 0 2 0 0 0 0 0 0 0 0 0 0 0 0 0	St 8 0 0 0 0 0 0 0 0 0 0 0 0 0	<b>SH</b> 0 0 0 0 0 0 0 0 0 0 0 0 0 0 0 0 0 0 0	EN 1 5 1 0 1 1 1 1 0 0 0 0 0 0 0 0 0 0 0 0 0	GA 9 1117 15 5 10 65 51 14 16 5 2 2 171 6 W 4 3 0 1 2 1 2 0 2 0 0 0 0 0 0 0 0 0	GAA 1.8 2.29 2.48 2.5 2.47 2.79 2.33 3.15 5 7.33 2.36 FG 0 2 1 0 4 1 1 1 0 0 0 0 0 0 0 0 0 0 0 0 0	<b>SOGE</b> 5510 1000 113300 1000 00077 <b>IG</b> 031122 00077 12000 110000 010000000	01 0 0 0 0 0 0 0 0 0 0 0 0 0 0 0 0 0 0	UA UA UA UA UA UA UA UA UA UA	<b>SOL</b> 0 2 0 0 0 0 0 0 0 0 0 0 0 0 0	<b>300</b> 6 0 0 0 0 0 0 0 0 0 0 0 0 0 0 0 0 0	<b>SOA</b> 0 0 0 0 0 0 0 0 0 0 0 0 0 0 0 0 0 0 0	<b>SOA</b> 0 225 5 16 0 5 16 0 4 0 0 31 <b>SOGEW</b> 0 0 0 0 0 0 0 0 0 0 0 0 0	\$0% 0 0.727 1 0 0.5 0.5 0 0 0 0 0 0 0 0 0 0 0 0 0 0 0	S 11 15 15 15 15 15 15 15 15 15	A           58           524           52           52           52           52           52           52           66           55           65           53           382           0.9           0.67           1.055           55.06           2.38           0.38           1.1           0.42           0.48	SWS           159           1407           169           47           122           549           416           133           150           40           11           2011           Shots           83           70           39           58           62           38           55           17           20           15           19	SV% 0.946 0.923 0.918 0.924 0.924 0.894 0.894 0.891 0.905 0.904 0.889 0.846 0.922 Sh% 0.12 0.22 0.161 0.027 0.161 0.025 0.115 0.15 0.081 0.15 0.053 0 0 0 0 0 0 0 0 0 0 0 0 0 0 0 0 0 0
31 1 31 35 35 35 35 35 No. 20 10 22 19 71 15 52 66 9 3 29 77 12 21 12 21 21 25 26 27 27 27 27 27 27 27 27 27 27	Coale Christ Not Revin Regan (Gral) GWT Affection Affect	5 51 6 2 4 4 23 17 6 5 1 1 1 72 POS C RW RW C LW D C C RW RW C LW D D C C RW RW C	M 3 3 3 3 3 3 3 3 3 3 3 4 3 3 4 5 4 5 5 5 5 5 5 5 5 5 5 5 5 5	ins 100 171 63 20 43 3997 1337 60 04 30 66 52 1 50 0 1 66 52 1 50 0 1 1 0 1 1 0 1 1 1 1 1 1 1 1 1 1 1 1 1	<b>V</b> 3 3 3 1 2 2 1 6 5 2 2 0 0 0 0 4 <b>A</b> 18 16 17 12 4 10 3 2 3 6 6 1 6 5 2 2 0 0 16 5 2 2 0 0 0 0 1 6 5 2 2 0 0	<b>PTS</b> <b>PTS</b> <b>PTS</b> <b>PTS</b> <b>PTS</b> <b>PTS</b> <b>PTS</b> <b>PTS</b> <b>PTS</b> <b>PTS</b> <b>PTS</b> <b>PTS</b> <b>PTS</b> <b>PTS</b> <b>PTS</b> <b>PTS</b> <b>PTS</b> <b>PTS</b> <b>PTS</b> <b>PTS</b> <b>PTS</b> <b>PTS</b> <b>PTS</b> <b>PTS</b> <b>PTS</b> <b>PTS</b> <b>PTS</b> <b>PTS</b> <b>PTS</b> <b>PTS</b> <b>PTS</b> <b>PTS</b> <b>PTS</b> <b>PTS</b> <b>PTS</b> <b>PTS</b> <b>PTS</b> <b>PTS</b> <b>PTS</b> <b>PTS</b> <b>PTS</b> <b>PTS</b> <b>PTS</b> <b>PTS</b> <b>PTS</b> <b>PTS</b> <b>PTS</b> <b>PTS</b> <b>PTS</b> <b>PTS</b> <b>PTS</b> <b>PTS</b> <b>PTS</b> <b>PTS</b> <b>PTS</b> <b>PTS</b> <b>PTS</b> <b>PTS</b> <b>PTS</b> <b>PTS</b> <b>PTS</b> <b>PTS</b> <b>PTS</b> <b>PTS</b> <b>PTS</b> <b>PTS</b> <b>PTS</b> <b>PTS</b> <b>PTS</b> <b>PTS</b> <b>PTS</b> <b>PTS</b> <b>PTS</b> <b>PTS</b> <b>PTS</b> <b>PTS</b> <b>PTS</b> <b>PTS</b> <b>PTS</b> <b>PTS</b> <b>PTS</b> <b>PTS</b> <b>PTS</b> <b>PTS</b> <b>PTS</b> <b>PTS</b> <b>PTS</b> <b>PTS</b> <b>PTS</b> <b>PTS</b> <b>PTS</b> <b>PTS</b> <b>PTS</b> <b>PTS</b> <b>PTS</b> <b>PTS</b> <b>PTS</b> <b>PTS</b> <b>PTS</b> <b>PTS</b> <b>PTS</b> <b>PTS</b> <b>PTS</b> <b>PTS</b> <b>PTS</b> <b>PTS</b> <b>PTS</b> <b>PTS</b> <b>PTS</b> <b>PTS</b> <b>PTS</b> <b>PTS</b> <b>PTS</b> <b>PTS</b> <b>PTS</b> <b>PTS</b> <b>PTS</b> <b>PTS</b> <b>PTS</b> <b>PTS</b> <b>PTS</b> <b>PTS</b> <b>PTS</b> <b>PTS</b> <b>PTS</b> <b>PTS</b> <b>PTS</b> <b>PTS</b> <b>PTS</b> <b>PTS</b> <b>PTS</b> <b>PTS</b> <b>PTS</b> <b>PTS</b> <b>PTS</b> <b>PTS</b> <b>PTS</b> <b>PTS</b> <b>PTS</b> <b>PTS</b> <b>PTS</b> <b>PTS</b> <b>PTS</b> <b>PTS</b> <b>PTS</b> <b>PTS</b> <b>PTS</b> <b>PTS</b> <b>PTS</b> <b>PTS</b> <b>PTS</b> <b>PTS</b> <b>PTS</b> <b>PTS</b> <b>PTS</b> <b>PTS</b> <b>PTS</b> <b>PTS</b> <b>PTS</b> <b>PTS</b> <b>PTS</b> <b>PTS</b> <b>PTS</b> <b>PTS</b> <b>PTS</b> <b>PTS</b> <b>PTS</b> <b>PTS</b> <b>PTS</b> <b>PTS</b> <b>PTS</b> <b>PTS</b> <b>PTS</b> <b>PTS</b> <b>PTS</b> <b>PTS</b> <b>PTS</b> <b>PTS</b> <b>PTS</b> <b>PTS</b> <b>PTS</b> <b>PTS</b> <b>PTS</b> <b>PTS</b> <b>PTS</b> <b>PTS</b> <b>PTS</b> <b>PTS</b> <b>PTS</b> <b>PTS</b> <b>PTS</b> <b>PTS</b> <b>PTS</b> <b>PTS</b> <b>PTS</b> <b>PTS</b> <b>PTS</b> <b>PTS</b> <b>PTS</b> <b>PTS</b> <b>PTS</b> <b>PTS</b> <b>PTS</b> <b>PTS</b> <b>PTS</b> <b>PTS</b> <b>PTS</b> <b>PTS</b> <b>PTS</b> <b>PTS</b> <b>PTS</b> <b>PTS</b> <b>PTS</b> <b>PTS</b> <b>PTS</b> <b>PTS</b> <b>PTS</b> <b>PTS</b> <b>PTS</b> <b>PTS</b> <b>PTS</b> <b>PTS</b> <b>PTS</b> <b>PTS</b> <b>PTS</b> <b>PTS</b> <b>PTS</b> <b>PTS</b> <b>PTS</b> <b>PTS</b> <b>PTS</b> <b>PTS</b> <b>PTS</b> <b>PTS</b> <b>PTS</b> <b>PTS</b> <b>PTS</b> <b>PTS</b> <b>PTS</b> <b>PTS</b> <b>PTS</b> <b>PTS</b> <b>PTS</b> <b>PTS</b> <b>PTS</b> <b>PTS</b> <b>PTS</b> <b>PTS</b> <b>PTS</b> <b>PTS</b> <b>PTS</b> <b>PTS</b> <b>PTS</b> <b>PTS</b> <b>PTS</b> <b>PTS</b> <b>PTS</b> <b>PTS</b> <b>PTS</b> <b>PTS</b> <b>PTS</b> <b>PTS</b> <b>PTS</b> <b>PTS</b> <b>PTS</b> <b>PTS</b> <b>PTS</b> <b>PTS</b> <b>PTS</b> <b>PTS</b> <b>PTS</b> <b>PTS</b> <b>PTS</b> <b>PTS</b> <b>PTS</b> <b>PTS</b> <b>PTS</b> <b>PTS</b> <b>PTS</b> <b>PTS</b> <b>PTS</b> <b>PTS</b> <b>PTS</b> <b>PTS</b> <b>PTS</b> <b>PTS</b> <b>PTS</b> <b>PTS</b> <b>PTS</b> <b>PTS</b> <b>PTS</b> <b>PTS</b> <b>P</b>	L 2 116 3 1 2 9 8 1 2 1 0 0 2 4 +- 10 12 9 8 1 2 1 0 0 2 4 +- 14 9 9 8 1 2 9 8 8 1 2 9 8 8 1 2 9 8 8 1 2 9 8 8 1 2 9 8 8 1 2 9 8 8 1 2 9 8 8 1 2 9 8 8 1 2 9 8 8 1 2 9 8 8 1 2 9 8 8 1 2 9 8 8 1 2 9 8 8 1 2 9 8 8 1 2 9 8 8 1 2 9 8 8 1 2 9 8 8 1 2 9 8 8 1 2 9 8 8 1 2 9 8 8 1 1 2 9 8 8 1 2 9 8 8 1 2 9 8 8 1 1 9 9 8 8 1 1 2 9 8 8 1 1 2 9 8 8 11 2 9 8 8 1 1 2 9 8 8 1 1 2 9 8 8 1 1 9 8 8 1 1 2 9 8 8 1 1 2 9 8 8 8 1 1 2 9 8 8 1 1 2 9 8 8 1 1 2 9 8 8 11 2 9 8 8 1 1 2 9 8 8 1 1 2 9 8 8 1 1 2 9 8 8 1 1 2 9 8 8 1 1 2 9 8 8 1 1 1 9 8 8 1 1 1 1 9 8 1 1 1 1 1	000 000 000 000 000 000 000 000 1000 000 11 000 00	SOL 2 0 0 0 0 3 3 0 0 0 0 0 0 0 0 0 2 2 8 7 8 7 8 7 8 7 8 7 8 9 7 8 9 9 9 9 9 9	St 1 8 0 0 0 1 0 0 0 0 0 0 0 0 0 0 0 0 0	SH 0 0 0 0 0 0 0 0 0 0 0 0 0 0 0 0 0 0 0	EN 1 5 1 1 1 1 1 1 1 0 0 0 0 0 0 0 0 0 0 0 0 0	GA 9 117 15 5 10 65 51 14 16 5 5 171 14 16 5 5 171 7 7 8 W 4 3 0 1 2 2 171 7 5 0 0 0 0 0 0 0 0 0 0 0 0 0 0 0 0 0 0	GAA 1.8 2.29 2.48 2.5 2.47 2.79 2.95 2.33 3.15 5 7.33 2.36 FG 0 2 1 0 4 1 1 1 0 0 0 0 1 1 1 0 0 0 0 1 1 1 1 1 1 1 1 1 1 1 1 1	<b>SOGF</b> <b>SOGF</b> 5 1 0 5 1 0 1 3 3 0 1 1 3 3 0 1 1 3 3 0 1 1 3 3 0 1 1 3 3 0 1 1 3 3 0 0 1 1 3 3 0 0 1 1 3 3 0 0 1 1 3 3 0 0 1 1 3 3 0 0 1 1 3 3 0 0 1 1 1 3 3 0 0 1 1 1 3 3 0 0 0 0 0 0 0 0 0 0 0 0 0	OT 0 0 0 0 0 0 0 0 0 0 0 0 0 0 0 0 0 0 0	UA UA UA UA UA UA UA UA UA UA	<b>SOL</b> 0 2 0 0 0 0 0 0 0 0 0 0 0 0 0	SOE 6 0 0 0 0 0 0 0 0 0 0 0 0 0 0 0 0 0 0	<b>SOA</b> 0 0 0 0 0 0 0 0 0 0 0 0 0 0 0 0 0 0 0	<b>SOA</b> 0 22 5 0 5 16 16 0 4 0 0 0 31 <b>SOGW</b> 0 0 0 0 0 0 0 0 0 0 0 0 0 0 0 0 0 0 0	\$0% 0 0.727 1 0 0 5 0 5 0 0 0 0 0 0 0 0 0 0 0 0 0 0 0	S 11 15 15 15 15 15 15 15 15 16 6 6 4 4 1 11 10 11 10 11 10 10 10 10	A 58 58 52 42 52 52 52 52 52 52 52 52 52 5	SVS           159           1407           169           47           122           549           416           133           150           40           11           2011           Shots           83           70           58           62           40           52           39           58           62           40           52           17           2011           11           2011           83           70           58           62           40           52           17           20           41           15           17           19           13           12	SV% 0.946 0.923 0.918 0.904 0.894 0.894 0.894 0.894 0.894 0.894 0.894 0.894 0.824 0.905 0.904 0.846 0.922 0.922 0.129 0.077 0.129 0.072 0.158 0.025 0.118 0.025 0.118 0.025 0.018 0.00500000000
31 1 35 35 35 31 35 8 20 10 21 9 37 12 21 55 26 9 3 29 17 25 74 1	Coale Christ Not Rear-Philippe Lamoureus Kevin Regan (total) GWT AK Marck Schwarz Mart Lundin Trevor	5 5 5 6 2 4 2 3 17 6 5 1 1 1 7 2 8 W C C R W C C R W C C C R W C C C C R W C C C C	M 3 3 3 3 3 3 3 3 3 4 3 3 3 4 5 6 P 21 21 21 20 21 21 20 21 21 20 21 21 21 20 21 21 21 21 21 21 21 21 21 21	ins           001           1771           620           4337           3360           04           50           10           9           37           10           9           37           10           11           6           5           2           1           6           5           0           1           0           1           0	<b>V</b> 3 3 3 1 2 2 0 0 0 0 0 0 0 0 0 0 0 0 0 0 0 0 0	V         V           3         3           3         3           1         2           1         5           5         5           28         20           19         14           11         9           8         8           7         6           6         5           3         2           1         1	L 2 116 3 1 2 9 8 1 2 1 0 0 2 4 - - 2 4 - - - - - - - - - - - - -	00 0 0 0 0 0 0 0 0 0 0 0 0 0 0 0 0 0 0	<b>SOL</b> 0 2 0 0 0 0 0 0 0 0 0 0 0 0 0	St 1 8 0 0 0 0 0 0 0 0 0 0 0 0 0	SH 0 0 0 0 0 0 0 0 0 0 0 0 0 0 0 0 0 0 0	SHA 0 0 0 0 0 0 0 0 0 0 0 0 0	GA         9           117         15           15         16           51         14           16         5           171         6W           4         3           0         1           2         1           1         2           0         0           0         0           0         0           0         0           0         0           0         0           0         0           0         0	GAA 1.8 2.29 2.48 2.5 2.47 2.95 5 7.33 7.33 7.33 7.33 7.33 7.33 7.33 7.33 7.33 7.33 7.33 7.33 7.33 7.33 7.33 7.33 7.33 7.33 7.34 7.34 7.35 7.34 7.35 7.34 7.35 7.55	<b>SOGF</b> <b>SOGF</b> <b>SOGF</b> <b>SOGF</b> <b>SOGF</b> <b>SOGF</b> <b>SOGF</b> <b>SOGF</b> <b>SOGF</b> <b>SOGF</b> <b>SOGF</b> <b>SOGF</b> <b>SOGF</b> <b>SOGF</b> <b>SOGF</b> <b>SOGF</b> <b>SOGF</b> <b>SOGF</b> <b>SOGF</b> <b>SOGF</b> <b>SOGF</b> <b>SOGF</b> <b>SOGF</b> <b>SOGF</b> <b>SOGF</b> <b>SOGF</b> <b>SOGF</b> <b>SOGF</b> <b>SOGF</b> <b>SOGF</b> <b>SOGF</b> <b>SOGF</b> <b>SOGF</b> <b>SOGF</b> <b>SOGF</b> <b>SOGF</b> <b>SOGF</b> <b>SOGF</b> <b>SOGF</b> <b>SOGF</b> <b>SOGF</b> <b>SOGF</b> <b>SOGF</b> <b>SOGF</b> <b>SOGF</b> <b>SOGF</b> <b>SOGF</b> <b>SOGF</b> <b>SOGF</b> <b>SOGF</b> <b>SOGF</b> <b>SOGF</b> <b>SOGF</b> <b>SOGF</b> <b>SOGF</b> <b>SOGF</b> <b>SOGF</b> <b>SOGF</b> <b>SOGF</b> <b>SOGF</b> <b>SOGF</b> <b>SOGF</b> <b>SOGF</b> <b>SOGF</b> <b>SOGF</b> <b>SOGF</b> <b>SOGF</b> <b>SOGF</b> <b>SOGF</b> <b>SOGF</b> <b>SOGF</b> <b>SOGF</b> <b>SOGF</b> <b>SOGF</b> <b>SOGF</b> <b>SOGF</b> <b>SOGF</b> <b>SOGF</b> <b>SOGF</b> <b>SOGF</b> <b>SOGF</b> <b>SOGF</b> <b>SOGF</b> <b>SOGF</b> <b>SOGF</b> <b>SOGF</b> <b>SOGF</b> <b>SOGF</b> <b>SOGF</b> <b>SOGF</b> <b>SOGF</b> <b>SOGF</b> <b>SOGF</b> <b>SOGF</b> <b>SOGF</b> <b>SOGF</b> <b>SOGF</b> <b>SOGF</b> <b>SOGF</b> <b>SOGF</b> <b>SOGF</b> <b>SOGF</b> <b>SOGF</b> <b>SOGF</b> <b>SOGF</b> <b>SOGF</b> <b>SOGF</b> <b>SOGF</b> <b>SOGF</b> <b>SOGF</b> <b>SOGF</b> <b>SOGF</b> <b>SOGF</b> <b>SOGF</b> <b>SOGF</b> <b>SOGF</b> <b>SOGF</b> <b>SOGF</b> <b>SOGF</b> <b>SOGF</b> <b>SOGF</b> <b>SOGF</b> <b>SOGF</b> <b>SOGF</b> <b>SOGF</b> <b>SOGF</b> <b>SOGF</b> <b>SOGF</b> <b>SOGF</b> <b>SOGF</b> <b>SOGF</b> <b>SOGF</b> <b>SOGF</b> <b>SOGF</b> <b>SOGF</b> <b>SOGF</b> <b>SOGF</b> <b>SOGF</b> <b>SOGF</b> <b>SOGF</b> <b>SOGF</b> <b>SOGF</b> <b>SOGF</b> <b>SOGF</b> <b>SOGF</b> <b>SOGF</b> <b>SOGF</b> <b>SOGF</b> <b>SOGF</b> <b>SOGF</b> <b>SOGF</b> <b>SOGF</b> <b>SOGF</b> <b>SOGF</b> <b>SOGF</b> <b>SOGF</b> <b>SOGF</b> <b>SOGF</b> <b>SOGF</b> <b>SOGF</b> <b>SOGF</b> <b>SOGF</b> <b>SOGF</b> <b>SOGF</b> <b>SOGF</b> <b>SOGF</b> <b>SOGF</b> <b>SOGF</b> <b>SOGF</b> <b>SOGF</b> <b>SOGF</b> <b>SOGF</b> <b>SOGF</b> <b>SOGF</b> <b>SOGF</b> <b>SOGF</b> <b>SOGF</b> <b>SOGF</b> <b>SOGF</b> <b>SOGF</b> <b>SOGF</b> <b>SOGF</b> <b>SOGF</b> <b>SOGF</b> <b>SOGF</b> <b>SOGF</b> <b>SOGF</b> <b>SOGF</b> <b>SOGF</b> <b>SOGF</b> <b>SOGF</b> <b>SOGF</b> <b>SOGF</b> <b>SOGF</b> <b>SOGF</b> <b>SOGF</b> <b>SOGF</b> <b>SOGF</b> <b>SOGF</b> <b>SOGF</b> <b>SOGF</b> <b>SOGF</b> <b>SOGF</b> <b>SOGF</b> <b>SOGF</b> <b>SOGF</b> <b>SOGF</b> <b>SOGF</b> <b>SOGF</b> <b>SOGF</b> <b>SOGF</b> <b>SOGF</b> <b>SOGF</b> <b>SOGF</b> <b>SOGF</b> <b>SOGF</b> <b>SOGF</b> <b>SOGF</b> <b>SOGF</b> <b>SOGF</b> <b>SOGF</b> <b>SOGF</b> <b>SOGF</b> <b>SOGF</b> <b>SOGF</b> <b>SOGF</b> <b>SOGF</b> <b>SOGF</b> <b>SOGF</b> <b>SOGF</b> <b>SOGF</b> <b>SOGF</b> <b>SOGF</b> <b>SOGF</b> <b>SOGF</b> <b>SOGF</b> <b>SOGF</b> <b>SOGF</b> <b>SOGF</b> <b>SOGF</b> <b>SOGF</b> <b>SOGF</b> <b>SOGF</b> <b>SOGF</b> <b>SOGF</b> <b>SOGF</b> <b>SOGF</b> <b>SOGF</b> <b>SOGF</b> <b>SOGF</b> <b>SOGF</b> <b>SOGF</b> <b>SOGF</b> <b>SOGF</b> <b>SOGF</b> <b>SOGF</b>	OT 0 0 0 0 0 0 0 0 0 0 0 0 0 0 0 0 0 0 0	UM UM 0 0 0 0 0 0 0 0 0 0 0 0 0	SOL 0 2 0 0 0 0 0 0 0 0 0 0 0 0 0	SOG 0 0 0 0 0 0 0 0 0 0 0 0 0	SOA 0 0 0 0 0 0 0 0 0 0 0 0 0 0 0 0 0 0 0	<b>SOA</b> 0 222 5 5 5 16 16 0 4 0 0 31 <b>SOGW</b> 0 0 0 0 0 0 0 0 0 0 0 0 0 0 0 0 0 0 0	\$0% 0 0,727 1 0 0 1 0 0 0 0 0 0 0 0 0 0 0 0 0 0 0 0	S 11 11 15 15 15 15 15 15 15 16 6 6 6 6 4 4 4 1 1 1 1 1 1 1 1 1 1 1 1 1	A           58           524           524           5232           324           66           5533           82           PIM/G           0.9           0.67           1.055           0.57           5.06           0.57           5.06           0.238           0.33           0.42           0.29           0.61           0.42           0.42           0.41	SVS           159           1407           169           47           122           549           416           133           150           40           11           2011           Shots           83           55           17           20           41           15           17           20           41           15           17           20           41           15           17           20           41           15           17           20           41           15           19           13           12           5           0	SV% 0.946 0.923 0.918 0.904 0.904 0.904 0.894 0.894 0.894 0.894 0.846 0.922 Sh% 0.129 0.077 0.121 0.129 0.075 0.115 0.025 0.115 0.018 0.012 0.017 0.012 0.012 0.012 0.018 0.012 0.012 0.012 0.012 0.012 0.012 0.012 0.012 0.012 0.012 0.012 0.012 0.012 0.012 0.018 0.012 0.0180 0.0180 0.0180 0.0180 0.0180 0.0180 0.0180 0.0180 0.
31 1 35 35 31 35 20 10 22 19 15 37 12 21 41 55 26 9 3 29 17 25 41 57 74	Coale Chris Not Lan-Philippe Lamoureio Kevin Regan (total) GWT AK Marek Schwarz Matt Lundin Fred Lunn (total) Fred WATL Schwarz Matt Lundin Fred ToTALS AND Schwarz Matt Schwarz Alexandre Imbeault Lance Galbrath Bryan Miller Matt Stefanishion Scott Burt Luke Erickson Matt Sharaby Matt Stefanishion Scott Burt Luke Erickson Matt Stefanishion Scott Burt Derick Martin Derick Martin Derick Martin Matt Stefanishion Scott Burt Brett Hemingway Tyson Marsh Nick Luzzolino Jean-Philippe Lamoureio Matt Lundin	5 51 6 2 4 23 17 6 5 1 1 72 POS C RW C LW F D D C D F RW D D D	M 3 3 3 3 3 3 3 3 1 1 2 1 1 1 1 1 1 1 1 1 1 1 1 1	ins           001           1771           63           203           337           60           66           10           9           338           6           6           6           10           9           37           10           11           6           6           0           1           0           1           0	<b>V</b> <b>3</b> <b>3</b> <b>3</b> <b>1</b> <b>2</b> <b>1</b> <b>6</b> <b>5</b> <b>2</b> <b>0</b> <b>1</b> <b>1</b> <b>6</b> <b>5</b> <b>2</b> <b>0</b> <b>0</b> <b>0</b> <b>0</b> <b>1</b> <b>1</b> <b>1</b> <b>6</b> <b>5</b> <b>2</b> <b>0</b> <b>0</b> <b>0</b> <b>1</b> <b>1</b> <b>1</b> <b>1</b> <b>6</b> <b>5</b> <b>2</b> <b>0</b> <b>0</b> <b>0</b> <b>1</b> <b>1</b> <b>1</b> <b>1</b> <b>1</b> <b>1</b> <b>1</b> <b>1</b>	<b>PTS PTS PTS</b>	L 2 116 3 1 2 9 8 1 2 1 0 0 2 4 - - - 2 4 - - - - - - - - - - - - -	0TL 0 0 0 0 0 0 0 0 0 0 0 0 0 0 0 0 0 0	<b>SOL</b> 0 2 0 0 0 0 0 0 0 0 0 0 0 0 0	St 1 8 0 0 0 1 0 0 0 0 0 1 5 5 0 7 0 0 0 1 5 0 0 0 0 1 0 0 0 0 0 0 0 0 0 0 0 0 0	SH 0 0 0 0 0 0 0 0 0 0 0 0 0 0 0 0 0 0 0	EN 1 5 1 1 1 1 1 1 1 1 1 0 1 1 1 0 0 0 0 0 0 0 0 0 0 0 0 0	<b>GA</b> 9 117 15 5 10 65 51 14 16 5 5 11 14 5 2 2 171 <b>GW</b> 4 3 0 1 2 2 0 0 0 0 0 0 0 0 0 0 0 0 0 0 0 0	GAA 1.8 2.29 2.48 2.5 2.47 2.95 2.33 3.15 5 7.33 2.36 FG 0 2 1 0 4 1 1 1 0 0 0 0 0 0 0 0 0 0 0 0 0	<b>SOGF</b> 5 1 0 5 5 1 0 0 5 5 1 0 0 0 0 7 7 <b>IG</b> 0 0 0 0 0 0 0 0 0 0 0 0 0 0 0 0 0 0 0	01 0 0 0 0 0 0 0 0 0 0 0 0 0 0 0 0 0 0	UA UA UA UA UA UA UA	<b>SOL</b> 0 2 0 0 0 0 0 0 0 0 0 0 0 0 0	SDE 6 0 0 0 8 8 8 8 8 0 0 0 0 0 0 0 0 0 0 0	SOA 0 0 0 0 0 0 0 0 0 0 0 0 0 0 0 0 0 0 0	<b>SOA</b> 0 222 5 0 5 16 16 0 4 0 0 31 <b>SOGW</b> 0 0 0 0 0 0 0 0 0 0 0 0 0 0 0 0 0 0 0	\$0% 0.727 1 0 1 0.5 0.5 0 0 0 0 0 0 0 0 0 0 0 0 0 0 0 0	S 11 15 15 15 15 15 15 15 15 15	A 58 58 52 52 52 52 52 53 53 53 53 53 53 50 50 50 50 50 50 50 50 50 50	SVS           1597           1407           169           47           122           133           150           40           11           2011           Shots           83           70           39           58           62           40           52           38           55           17           20           15           19           13           125	SV% 0.946 0.923 0.918 0.924 0.894 0.894 0.894 0.891 0.904 0.894 0.891 0.903 0.894 0.846 0.922 0.129 0.129 0.129 0.129 0.129 0.120 0.12 0.129 0.120 0.12 0.120 0.12 0.125 0.12 0.125 0.12 0.125 0.12 0.125 0.125 0.125 0.12 0.125 0.12 0.125 0.125 0.12 0.125 0.125 0.12 0.125 0.12 0.125 0.12 0.125 0.12 0.125 0.055 0.0
31 1 31 35 35 31 35 20 10 22 19 15 37 21 41 526 9 329 17 25 26 9 329 17 25 26 9 329 17 25 26 27 27 20 27 27 27 27 27 27 27 27 27 27	Const Galie Chris Holt Sear-Philips Lamoureus Kevin Regan (total) GWT Kevin Nastuk (total) GWT AK Marck Schwarz Matt Lundin Trevor Lund (total) PHX Marck Schwarz Mart Lundin Trevor Lund (total) PHX PHX PHX PHX DIALS PLATER Josh Soares Colin Hemingway Cam Keith Alexandre Imbauit Lance Galbraith Byran Miller Mooth Burnishion Matt Shasby Ryan Turk Viadimir Movak Derick Martin LJ. Fast Tomas Kana Brett Hemingway Derick Martin LJ. Fast Tomas Kana Brett Hemingway Derick Martin Li Fast Tomas Kana Brett Hemingway Derick Martin Corbin Schmidt BENCH	5 5 5 6 2 4 2 3 17 6 5 1 1 1 7 2 <b>POS</b> <b>POS</b> C WW C LW D C C D D C C D D F F W W C C C C C C C C C C C C C C C C	M 3 3 3 3 3 3 3 3 3 1 1 2 1 1 1 2 1 3 3 3 3 3 3 3 3 3 3 3 3 3	ins           001           1771           63           200           433977           30360           04           306           04           306           04           307           10           9           377           10           9           377           10           10           0           11           0           0           0           0           0           0           0           0           0           0           0           0           0           0           0           0           0	<b>V</b> 33 3 3 1 2 1 6 5 2 0 0 0 0 0 1 0 0 0 0 0 0 0 0 0 0 0 0 0	V         V           8         3           8         1           1         1           5         5           20         0           0         5           28         25           20         14           11         9           8         8           7         6           6         5           3         2           1         1           0         0	L 2 16 3 1 2 9 8 1 2 9 -2 4 -6 -6 4 4 1 1 9 -7 -7 -7 -7 -7 -7 -7 -7 -7 -7	OTL         O           0         0         0           0         0         0           0         0         0           0         0         0           0         0         0           0         0         0           0         0         0           1         0         0           1         10         0           1         14         21           14         21         14           20         8         6           6         61         11           110         9         300         8           16         2         0         4	<b>SOL</b> 2 0 0 0 3 3 0 0 0 0 0 0 2 <b>PP</b> 2 3 2 3 3 1 1 2 1 0 0 0 0 0 0 0 0 0 0 0 0 0	St 1 8 8 0 0 0 1 1 0 0 0 0 0 1 5 5 0 0 1 5 5 0 0 1 1 0 0 0 0 0 0 0 0 0 0 0 0 0	SH 0 0 0 0 0 0 0 0 0 0 0 0 0 0 0 0 0 0 0	<b>SHA</b> 0         1           1         5         1           0         1         1           1         1         1           1         1         0         0           0         0         0         0           0         0         0         0           0         0         0         0           0         0         0         0           0         0         0         0           0         0         0         0           0         0         0         0           0         0         0         0           0         0         0         0           0         0         0         0           0         0         0         0	GA         9           9117         15           15         10           655         51           14         16           52         2           171         30           1         2           1         2           0         0           0         0           0         0           0         0           0         0           0         0           0         0           0         0           0         0           0         0           0         0	GAA 18 2.29 2.48 2.5 7.33 3.15 5 7.33 2.36 FG 0 2 1 0 0 2 1 0 0 0 0 0 0 0 0 0 0 0 0 0	<b>SOGH</b> <b>SOGH</b> <b>SOGH</b> <b>SOGH</b> <b>SOGH</b> <b>SOGH</b> <b>SOGH</b> <b>SOGH</b> <b>SOGH</b> <b>SOGH</b> <b>SOGH</b> <b>SOGH</b> <b>SOGH</b> <b>SOGH</b> <b>SOGH</b> <b>SOGH</b> <b>SOGH</b> <b>SOGH</b> <b>SOGH</b> <b>SOGH</b> <b>SOGH</b> <b>SOGH</b> <b>SOGH</b> <b>SOGH</b> <b>SOGH</b> <b>SOGH</b> <b>SOGH</b> <b>SOGH</b> <b>SOGH</b> <b>SOGH</b> <b>SOGH</b> <b>SOGH</b> <b>SOGH</b> <b>SOGH</b> <b>SOGH</b> <b>SOGH</b> <b>SOGH</b> <b>SOGH</b> <b>SOGH</b> <b>SOGH</b> <b>SOGH</b> <b>SOGH</b> <b>SOGH</b> <b>SOGH</b> <b>SOGH</b> <b>SOGH</b> <b>SOGH</b> <b>SOGH</b> <b>SOGH</b> <b>SOGH</b> <b>SOGH</b> <b>SOGH</b> <b>SOGH</b> <b>SOGH</b> <b>SOGH</b> <b>SOGH</b> <b>SOGH</b> <b>SOGH</b> <b>SOGH</b> <b>SOGH</b> <b>SOGH</b> <b>SOGH</b> <b>SOGH</b> <b>SOGH</b> <b>SOGH</b> <b>SOGH</b> <b>SOGH</b> <b>SOGH</b> <b>SOGH</b> <b>SOGH</b> <b>SOGH</b> <b>SOGH</b> <b>SOGH</b> <b>SOGH</b> <b>SOGH</b> <b>SOGH</b> <b>SOGH</b> <b>SOGH</b> <b>SOGH</b> <b>SOGH</b> <b>SOGH</b> <b>SOGH</b> <b>SOGH</b> <b>SOGH</b> <b>SOGH</b> <b>SOGH</b> <b>SOGH</b> <b>SOGH</b> <b>SOGH</b> <b>SOGH</b> <b>SOGH</b> <b>SOGH</b> <b>SOGH</b> <b>SOGH</b> <b>SOGH</b> <b>SOGH</b> <b>SOGH</b> <b>SOGH</b> <b>SOGH</b> <b>SOGH</b> <b>SOGH</b> <b>SOGH</b> <b>SOGH</b> <b>SOGH</b> <b>SOGH</b> <b>SOGH</b> <b>SOGH</b> <b>SOGH</b> <b>SOGH</b> <b>SOGH</b> <b>SOGH</b> <b>SOGH</b> <b>SOGH</b> <b>SOGH</b> <b>SOGH</b> <b>SOGH</b> <b>SOGH</b> <b>SOGH</b> <b>SOGH</b> <b>SOGH</b> <b>SOGH</b> <b>SOGH</b> <b>SOGH</b> <b>SOGH</b> <b>SOGH</b> <b>SOGH</b> <b>SOGH</b> <b>SOGH</b> <b>SOGH</b> <b>SOGH</b> <b>SOGH</b> <b>SOGH</b> <b>SOGH</b> <b>SOGH</b> <b>SOGH</b> <b>SOGH</b> <b>SOGH</b> <b>SOGH</b> <b>SOGH</b> <b>SOGH</b> <b>SOGH</b> <b>SOGH</b> <b>SOGH</b> <b>SOGH</b> <b>SOGH</b> <b>SOGH</b> <b>SOGH</b> <b>SOGH</b> <b>SOGH</b> <b>SOGH</b> <b>SOGH</b> <b>SOGH</b> <b>SOGH</b> <b>SOGH</b> <b>SOGH</b> <b>SOGH</b> <b>SOGH</b> <b>SOGH</b> <b>SOGH</b> <b>SOGH</b> <b>SOGH</b> <b>SOGH</b> <b>SOGH</b> <b>SOGH</b> <b>SOGH</b> <b>SOGH</b> <b>SOGH</b> <b>SOGH</b> <b>SOGH</b> <b>SOGH</b> <b>SOGH</b> <b>SOGH</b> <b>SOGH</b> <b>SOGH</b> <b>SOGH</b> <b>SOGH</b> <b>SOGH</b> <b>SOGH</b> <b>SOGH</b> <b>SOGH</b> <b>SOGH</b> <b>SOGH</b> <b>SOGH</b> <b>SOGH</b> <b>SOGH</b> <b>SOGH</b> <b>SOGH</b> <b>SOGH</b> <b>SOGH</b> <b>SOGH</b> <b>SOGH</b> <b>SOGH</b> <b>SOGH</b> <b>SOGH</b> <b>SOGH</b> <b>SOGH</b> <b>SOGH</b> <b>SOGH</b> <b>SOGH</b> <b>SOGH</b> <b>SOGH</b> <b>SOGH</b> <b>SOGH</b> <b>SOGH</b> <b>SOGH</b> <b>SOGH</b> <b>SOGH</b> <b>SOGH</b> <b>SOGH</b> <b>SOGH</b> <b>SOGH</b> <b>SOGH</b> <b>SOGH</b> <b>SOGH</b> <b>SOGH</b> <b>SOGH</b> <b>SOGH</b> <b>SOGH</b> <b>SOGH</b> <b>SOGH</b> <b>SOGH</b> <b>SOGH</b> <b>SOGH</b> <b>SOGH</b> <b>SOGH</b> <b>SOGH</b> <b>SOGH</b> <b>SOGH</b> <b>SOGH</b> <b>SOGH</b> <b>SOGH</b> <b>SOGH</b> <b>SOGH</b> <b>SOGH</b> <b>SOGH</b> <b>SOGH</b> <b>SOGH</b> <b>SOGH</b> <b>SOGH</b> <b>SOGH</b> <b>SOGH</b> <b>SOGH</b> <b>SOGH</b> <b>SOGH</b> <b>SOGH</b> <b>SOGH</b> <b>SOGH</b> <b>SOGH</b> <b>SOGH</b> <b>SOGH</b> <b>SOGH</b> <b>SOGH</b> <b>SOGH</b> <b>SOGH</b> <b>SOGH</b> <b>SOGH</b>	OT 0 0 0 0 0 0 0 0 0 0 0 0 0 0 0 0 0 0 0	UA UA UA UA UA UA UA UA UA UA UA UA UA U	<b>SOL</b> 2 0 0 0 0 3 3 0 0 0 0 0 2 <b>EN</b> 0 0 0 0 0 0 0 0 0 0 0 0 0	<b>SOE</b> 0 0 0 0 0 0 0 0 0 0 0 0 0	<b>SOA</b> 0 0 0 0 0 0 0 0 0 0 0 0 0 0 0 0 0 0 0	<b>SOA</b> 0 222 5 0 5 16 16 0 4 0 0 31 <b>SOGW</b> 0 0 0 0 0 0 0 0 0 0 0 0 0 0 0 0 0 0 0	\$0% 0 0.727 1 0 1 0.5 0 1 0 0 0 0 0 0 0 0 0 0 0 0 0	Pt/G Pt/G	A           583           524           524           524           524           524           524           524           524           524           525           526           527           528           529           665           533           3382           60.67           1.055           0.67           1.957           5.066           2.388           0.388           1.12           0.488           1.239           0.61           0.488           1.238           0.488           1.338           0.766           2           0	SVS           1597           1407           169           47           122           549           416           133           150           41           150           40           11           2011           Shots           83           70           58           62           38           55           17           201           55           17           15           10           55           17           19           19           13           12           50           0           50	SV%         SV%           0.946         0.923           0.914         0.924           0.924         0.924           0.924         0.924           0.924         0.924           0.924         0.924           0.924         0.924           0.904         0.891           0.904         0.889           0.846         0.922           Sh%         0.129           0.129         0.071           0.129         0.0151           0.129         0.0151           0.129         0.0151           0.121         0.161           0.053         0           0         0           0         0           0         0           0         0           0         0           0         0           0         0
31 1 31 35 35 35 35 35 20 10 20 10 22 19 15 37 22 15 37 22 15 37 22 15 37 22 15 37 22 15 37 22 21 41 55 26 27 21 21 21 21 20 22 21 21 21 21 21 21 21 21 21	Const Gaale Christ Statt Revir Regan (Gral) GWT Affect Warek Const Const Const Warek Const Const Warek Const Warek Const PLATER Dates Dates PLATER Josh Soares Colin Hemingway Cam Keith Alexandre Imbeault Lance Galbraith Bryan Miller Matt Stefanishion Scott Burt Danskab Regan Turk Wastim Rowak Derick Martin LJ, Fast Tomas Anna Brett Hemingway Tasan Shareh Nick Tuzzolino Ben-Philippe Lanoureso Matt Lundin Const Anna Brett Hemingway Tasan Philippe Lanoureso Matt Lundin Const Anna Brett Hemingway Tasan Philippe Lanoureso Matt Lundin Const Anna Brett Hemingway Derick Martin LJ, Fast Tomas Anna Brett Hemingway Derick Martin LJ, Fast Tomas Anna Brett Hemingway Const Anna Brett Hemingway Derick Martin Chash Const Anna Brett Hemingway Const Anna Brett Hemingway Const Anna Brett Hemingway Const Anna Brett Hemingway Const Anna Brett Hemingway Const Hemingway Const Anna Brett Hemingway Const Anna Brett Hemingway Const Anna Brett Hemingway Const Anna Brett Hemingway Const Anna Brett Hemingway Const Anna Brett Hemingway Const Hemingway Const Anna Brett Hemingway Const Anna Brett Hemingway Const Anna Brett Hemingway Const Anna Brett Hemingway Const Hemingway Const Anna Brett Hemingway Const Anna Brett Hemingway Const Anna Brett Hemingway Const Anna Brett Hemingway Const Hemingway Const Anna Brett Hemingway Const Anna Brett Hemingway Const Anna Const Anna Co	51 51 6 2 4 23 17 6 5 1 1 72 POS C RW C C C RW C C D D C C C C C C C C C C C C C	M 3 3 3 3 3 3 3 3 3 1 1 2 2 1 3 3 3 3 1 1 2 2 1 3 3 3 4 5 6 6 6 7 1 1 2 2 1 3 3 3 6 6 6 7 1 1 1 1 1 1 1 1 1 1 1 1 1	ins           001           1771           63           200           3137           60           004           10           9           37           10           9           37           10           9           37           10           9           37           10           0           0           1           0      <	<b>V</b> 33 3 3 1 2 1 6 5 2 0 0 0 0 0 1 1 0 0 1 1 0 0 1 1 0 0 0 0 0 0 0 0 0 0 0 0 0	V         V           8         3           8         1           1         1           5         5           20         0           0         5           28         25           20         14           11         9           8         8           7         6           6         5           3         2           1         1           0         0           182         1	L 2 16 3 1 2 9 8 1 2 1 0 0 24 +- 10 0 24 +- 10 0 24 +- 12 9 -2 4 -6 4 4 1 4 9 -3 12 9 8 1 2 9 -2 4 -6 -6 -4 -4 -4 -6 -4 -4 -4 -5 -4 -4 -4 -4 -5 -4 -4 -5 -4 -4 -5 -4 -5 -5 -4 -5 -5 -5 -5 -5 -5 -5 -5 -5 -5	OTL         O           0         0         0           0         0         0         0           0         0         0         0         1           0         0         0         0         1         1           10         0         0         1	<b>SOL</b> 2 0 0 3 3 0 0 0 0 0 0 0 0 0 2 2 3 3 1 1 1 2 1 0 0 0 0 0 2 2 2 3 3 1 1 1 1 2 2 3 3 2 3 3 1 1 1 1 1 1 1 1 1 1 1 1 1	St 1 8 0 0 0 0 0 0 0 0 0 0 0 0 0	<b>SH</b> 0 0 0 0 0 0 0 0 0 0 0 0 0 0 0 0 0 0 0	SHA 0 0 1 1 1 1 0 0 0 0 0 0 0 0 0 0 0 0 0	GA         9           9117         15           15         10           655         51           14         16           5         2           1717           GW           4         3           0         1           2         0           0         0           0         0           0         0           0         0           0         0           0         0           0         0           0         0           15         5	GAA         18           1.8         2.29           2.48         2.5           7.33         3.15           5         7.33           7.33         2.36 <b>FG</b> 0           2         1           0         2           1         1           1         0           0         0           0         0           0         0           0         0           0         0           0         0           0         0           1         1           1         1           1         0           0         0           0         0           1         1           1         1           1         0           0         0           0         0           1         1           1         1           1         1           1         1           1         0           0         0           0         0           <	<b>SOGH</b> <b>SOGH</b> <b>SOGH</b> <b>SOGH</b> <b>SOGH</b> <b>SOGH</b> <b>SOGH</b> <b>SOGH</b> <b>SOGH</b> <b>SOGH</b> <b>SOGH</b> <b>SOGH</b> <b>SOGH</b> <b>SOGH</b> <b>SOGH</b> <b>SOGH</b> <b>SOGH</b> <b>SOGH</b> <b>SOGH</b> <b>SOGH</b> <b>SOGH</b> <b>SOGH</b> <b>SOGH</b> <b>SOGH</b> <b>SOGH</b> <b>SOGH</b> <b>SOGH</b> <b>SOGH</b> <b>SOGH</b> <b>SOGH</b> <b>SOGH</b> <b>SOGH</b> <b>SOGH</b> <b>SOGH</b> <b>SOGH</b> <b>SOGH</b> <b>SOGH</b> <b>SOGH</b> <b>SOGH</b> <b>SOGH</b> <b>SOGH</b> <b>SOGH</b> <b>SOGH</b> <b>SOGH</b> <b>SOGH</b> <b>SOGH</b> <b>SOGH</b> <b>SOGH</b> <b>SOGH</b> <b>SOGH</b> <b>SOGH</b> <b>SOGH</b> <b>SOGH</b> <b>SOGH</b> <b>SOGH</b> <b>SOGH</b> <b>SOGH</b> <b>SOGH</b> <b>SOGH</b> <b>SOGH</b> <b>SOGH</b> <b>SOGH</b> <b>SOGH</b> <b>SOGH</b> <b>SOGH</b> <b>SOGH</b> <b>SOGH</b> <b>SOGH</b> <b>SOGH</b> <b>SOGH</b> <b>SOGH</b> <b>SOGH</b> <b>SOGH</b> <b>SOGH</b> <b>SOGH</b> <b>SOGH</b> <b>SOGH</b> <b>SOGH</b> <b>SOGH</b> <b>SOGH</b> <b>SOGH</b> <b>SOGH</b> <b>SOGH</b> <b>SOGH</b> <b>SOGH</b> <b>SOGH</b> <b>SOGH</b> <b>SOGH</b> <b>SOGH</b> <b>SOGH</b> <b>SOGH</b> <b>SOGH</b> <b>SOGH</b> <b>SOGH</b> <b>SOGH</b> <b>SOGH</b> <b>SOGH</b> <b>SOGH</b> <b>SOGH</b> <b>SOGH</b> <b>SOGH</b> <b>SOGH</b> <b>SOGH</b> <b>SOGH</b> <b>SOGH</b> <b>SOGH</b> <b>SOGH</b> <b>SOGH</b> <b>SOGH</b> <b>SOGH</b> <b>SOGH</b> <b>SOGH</b> <b>SOGH</b> <b>SOGH</b> <b>SOGH</b> <b>SOGH</b> <b>SOGH</b> <b>SOGH</b> <b>SOGH</b> <b>SOGH</b> <b>SOGH</b> <b>SOGH</b> <b>SOGH</b> <b>SOGH</b> <b>SOGH</b> <b>SOGH</b> <b>SOGH</b> <b>SOGH</b> <b>SOGH</b> <b>SOGH</b> <b>SOGH</b> <b>SOGH</b> <b>SOGH</b> <b>SOGH</b> <b>SOGH</b> <b>SOGH</b> <b>SOGH</b> <b>SOGH</b> <b>SOGH</b> <b>SOGH</b> <b>SOGH</b> <b>SOGH</b> <b>SOGH</b> <b>SOGH</b> <b>SOGH</b> <b>SOGH</b> <b>SOGH</b> <b>SOGH</b> <b>SOGH</b> <b>SOGH</b> <b>SOGH</b> <b>SOGH</b> <b>SOGH</b> <b>SOGH</b> <b>SOGH</b> <b>SOGH</b> <b>SOGH</b> <b>SOGH</b> <b>SOGH</b> <b>SOGH</b> <b>SOGH</b> <b>SOGH</b> <b>SOGH</b> <b>SOGH</b> <b>SOGH</b> <b>SOGH</b> <b>SOGH</b> <b>SOGH</b> <b>SOGH</b> <b>SOGH</b> <b>SOGH</b> <b>SOGH</b> <b>SOGH</b> <b>SOGH</b> <b>SOGH</b> <b>SOGH</b> <b>SOGH</b> <b>SOGH</b> <b>SOGH</b> <b>SOGH</b> <b>SOGH</b> <b>SOGH</b> <b>SOGH</b> <b>SOGH</b> <b>SOGH</b> <b>SOGH</b> <b>SOGH</b> <b>SOGH</b> <b>SOGH</b> <b>SOGH</b> <b>SOGH</b> <b>SOGH</b> <b>SOGH</b> <b>SOGH</b> <b>SOGH</b> <b>SOGH</b> <b>SOGH</b> <b>SOGH</b> <b>SOGH</b> <b>SOGH</b> <b>SOGH</b> <b>SOGH</b> <b>SOGH</b> <b>SOGH</b> <b>SOGH</b> <b>SOGH</b> <b>SOGH</b> <b>SOGH</b> <b>SOGH</b> <b>SOGH</b> <b>SOGH</b> <b>SOGH</b> <b>SOGH</b> <b>SOGH</b> <b>SOGH</b> <b>SOGH</b> <b>SOGH</b> <b>SOGH</b> <b>SOGH</b> <b>SOGH</b> <b>SOGH</b> <b>SOGH</b> <b>SOGH</b> <b>SOGH</b> <b>SOGH</b> <b>SOGH</b> <b>SOGH</b> <b>SOGH</b> <b>SOGH</b> <b>SOGH</b> <b>SOGH</b> <b>SOGH</b> <b>SOGH</b> <b>SOGH</b> <b>SOGH</b> <b>SOGH</b> <b>SOGH</b> <b>SOGH</b> <b>SOGH</b> <b>SOGH</b> <b>SOGH</b> <b>SOGH</b> <b>SOGH</b> <b>SOGH</b> <b>SOGH</b> <b>SOGH</b> <b>SOGH</b> <b>SOGH</b> <b>SOGH</b> <b>SOGH</b> <b>SOGH</b> <b>SOGH</b> <b>SOGH</b> <b>SOGH</b> <b>SOGH</b> <b>SOGH</b>	01 00 00 00 00 00 00 00 00 00 00 00 00 0	DU DU DU DU DU DU DU DU DU DU DU DU DU D	<b>SOL</b> 0 2 0 0 0 3 3 0 0 0 0 0 0 0 0 0 0 0 0 0	3002 0 0 0 0 0 0 0 0 0 0 0 0 0 0 0 0 0 0	<b>SOA</b> 0 0 0 0 0 0 0 0 0 0 0 0 0 0 0 0 0 0 0	SOA 0 22 5 0 5 16 16 0 4 0 0 0 31 SOGW 0 0 0 0 0 0 0 0 0 0 0 0 0	<b>S0%</b> 0 0.727 1 0 1 0 1 0 0 0 0 0 0 0 0 0 0 0 0 0	Pt/G Pt/S Pt/S	A 58 58 52 52 52 53 53 53 54 55 53 53 55 50 65 53 53 50 55 50 50 50 50 50 50 50 50	SVS           159           1407           169           47           122           549           416           133           150           40           11           2011           83           70           39           62           40           55           17           201           15           0           15           0           663	SV%         SV%           0.946         0.923           0.918         0.924           0.946         0.924           0.946         0.944           0.846         0.944           0.903         0.905           0.904         0.889           0.846         0.942           Sh%         0.129           0.129         0.073           0.121         0.161           0.150         0.025           0.150         0.122           0         0.055           0.053         0           0         0           0         0           0         0           0         0           0         0           0         0           0         0           0         0           0         0           0         0           0         0           0         0           0         0
31 1 31 35 35 31 35 20 10 22 19 15 37 21 41 526 9 329 17 25 26 9 329 17 25 26 9 329 17 25 26 27 27 20 27 27 27 27 27 27 27 27 27 27	Coale Christ Not Revin Regan (Gral) GWT Affection Affect	51 62 23 17 65 1 1 72 POS C RWW C LWV D D C D D F RWW D D C D D F F RWD D C D D F F RWD D C D D C C D C C C C C C C C C C C C	M 3 3 3 3 3 3 3 3 1 1 3 3 3 1 1 1 1 1 1 1 1 1 1 1 1 1	ins         000           0771         63           620         43           9377         66           100         04           100         93           7         101           100         100           100         00	A 18 16 16 17 12 10 10 10 10 10 10 10 10 10 10	V         V           3         3           3         3           1         1           5         5           28         20           19         14           11         9           8         8           7         6           6         5           3         2           1         1           9         8           8         7           6         6           5         3           2         1           1         1           0         0           182         V	L 2 16 3 1 2 9 8 1 2 1 0 0 2 4 -6 4 4 1 4 9 -3 1 2 9 8 1 2 1 0 0 2 4 -6 -4 4 4 1 4 9 -6 -2 -1 -2 -2 -2 -2 -2 -2 -2 -2 -2 -2	0TL 0 0 0 0 0 0 0 0 0 0 0 0 0	SOL         O           0         0         0           0         0         0           0         0         0           0         0         0           2         3         3           1         1         2           1         1         0           0         0         0           0         0         0           0         0         0           0         0         0           0         0         0           20         SOLL         0	St	SH 0 0 0 0 0 0 0 0 0 0 0 0 0 0 0 0 0 0 0	<b>SHA</b> 0 0 0 0 0 0 0 0 0 0 0 0 0	GA         9           9         117           15         5           10         65           51         14           16         5           2         21           4         3           0         1           2         0           0         0	GAA         1.8           1.8         2.29           2.29         2.47           2.47         2.79           2.33         3.15           5         5           7.33         2.36           0         2           1         1           1         1           1         0           0         0           0         0           0         0           0         0           11         1           12         GAA           0         0	<b>SOGE</b> <b>SOGE</b> <b>SOGE</b> <b>I</b> <b>I</b> <b>I</b> <b>I</b> <b>I</b> <b>I</b> <b>I</b> <b>I</b>	01 0 0 0 0 0 0 0 0 0 0 0 0 0 0 0 0 0 0	UA UA UA UA UA UA UA UA UA 0 0 0 0 0 0 0 0 0 0 0 0 0	<b>SOL</b> 0 2 0 0 0 0 0 0 0 0 0 0 0 0 0	3002 0 0 0 0 0 0 0 0 0 0 0 0 0 0 0 0 0 0	<b>SOA</b> 0 0 0 0 0 0 0 0 0 0 0 0 0 0 0 0 0 0 0	SOA 0 22 5 0 5 16 16 16 0 4 0 0 0 0 0 0 0 0 0 0 0 0 0	\$0% 0 0.727 1 0 1 0 1 0 0 0 0 0 0 0 0 0 0 0 0 0	S           11           12           13           14           1 <td>A 58 58 58 54 54 54 54 54 55 50 50 50 50 50 50 50 50 50</td> <td>SVS           159           1407           169           47           122           549           416           133           150           401           11           2011           Shots           83           70           39           58           62           452           38           55           17           201           15           0           55           0           663           5           0           5           0           5           0           5           0           5           0           5</td> <td>SV%         SV%           0.946         0.923           0.918         0.902           0.918         0.904           0.846         0.844           0.846         0.846           0.846         0.846           0.129         0.072           0.129         0.072           0.121         0.161           0.122         0.158           0.025         0.158           0.0180         0.0633           0         0           0         0           0         0           0         0           0         0           0         0           0         0           0         0           0         0           0         0           0         0           0         0</td>	A 58 58 58 54 54 54 54 54 55 50 50 50 50 50 50 50 50 50	SVS           159           1407           169           47           122           549           416           133           150           401           11           2011           Shots           83           70           39           58           62           452           38           55           17           201           15           0           55           0           663           5           0           5           0           5           0           5           0           5           0           5	SV%         SV%           0.946         0.923           0.918         0.902           0.918         0.904           0.846         0.844           0.846         0.846           0.846         0.846           0.129         0.072           0.129         0.072           0.121         0.161           0.122         0.158           0.025         0.158           0.0180         0.0633           0         0           0         0           0         0           0         0           0         0           0         0           0         0           0         0           0         0           0         0           0         0           0         0
31         1           31         31           35         35           31         35           80         20           10         22           19         71           15         26           9         3           29         17           255         26           9         3           29         17           25         74           1         31           27         No.	Coale Chris Holt San-Philippe Lamoureus Kevin Regan (total) GWT AK Marck Schwarz Match Ludrin Trevor Lundin Trevor Lundin TotALS Alexandre Imbeauth Lance Millieath Matt Shasby Ryan Turek Viadimir Movak Derick Martin Luke Erickson Matt Shasby Prixe Martin Luke Schwarzh Derick Martin Luk Erickson Matt Shasby Ryan Turek Viadimir Movak Derick Martin Luk Erickson Matt Shasby Ryan Chenge Schwarzh Neck Luzzolino Lean Schmidt Benzh TotALS Goale	51 62 23 17 65 1 1 72 POS C RWW C LWV D D C D D F RWW D D C D D F F RWD D C D D F F RWD D C D D C C D C C C C C C C C C C C C	M 33 33 33 33 33 12 13 13 11 13 13 13 14 13 33 3 3 4 3 3 3 6 1 1 14 15 16 11 10 10 10 10 10 10 10 10 10	Ins         000           071         63           620         20           3397         60           04         66           10         9           3         7           10         1           6         5           2         1           5         0           10         1           0         0           0         0           0         0           67         ins	<b>V</b> <b>3</b> <b>3</b> <b>3</b> <b>3</b> <b>3</b> <b>3</b> <b>3</b> <b>3</b>	V         V           33         3           1         3           2         1           5         5             PTS           28         25           20         0           5         5             11         9           8         8           7         6           6         5           1         1           0         0           182         5	L 2 16 3 1 2 9 8 1 2 1 0 0 2 4 -6 4 4 1 2 9 -2 4 -6 4 4 1 2 9 -2 4 -6 -6 4 4 0 0 1 2 9 8 1 2 1 2 9 8 1 2 1 2 9 8 1 2 1 2 9 8 1 2 1 1 2 1 2 1 1 2 1 1 2 1 1 2 1 1 2 1 1 2 1 1 2 1 1 2 1 1 1 2 1 1 1 2 1 1 1 2 1 1 1 1 2 1 1 1 1 1 1 1 1 1 1 1 1 1	0TL 0 0 0 0 0 0 0 0 0 0 0 0 0	<b>SOL</b> 2 0 0 0 0 0 0 0 0 0 0 0 0 0	St 1 8 0 0 0 0 1 1 0 0 0 0 0 0 0 0 0 0 0 0 0	SH 0 0 0 0 0 0 0 0 0 0 0 0 0 0 0 0 0 0 0	SHA 0 0 1 1 1 1 0 0 0 0 0 0 0 0 0 0 0 0 0	GA         9           9117         15           15         10           655         51           14         16           5         2           1717           GW           4         3           0         1           2         0           0         0           0         0           0         0           0         0           0         0           0         0           0         0           0         0           15         5	GAA         18           1.8         2.29           2.48         2.5           7.33         3.15           5         7.33           7.33         2.36 <b>FG</b> 0           2         1           0         2           1         1           1         0           0         0           0         0           0         0           0         0           0         0           0         0           0         0           1         1           1         1           1         0           0         0           0         0           1         1           1         1           1         0           0         0           1         1           1         1           1         1           1         1           1         0           0         0           0         0           1         1	SOGE 5 5 1 0 5 1 0 1 3 3 0 1 0 0 0 0 0 0 0 0 0 0 0 0 1 0 0 0 0 0 0 0 1 0 0 1 0 0 1 0 0 1 0 0 1 0 0 1 0 0 0 0 0 0 0 1 0 0 0 0 0 0 0 0 0 0 0 0 0	01 0 0 0 0 0 0 0 0 0 0 0 0 0 0 0 0 0 0	UA UA UA UA UA UA UA UA UA 0 0 0 0 0 0 0 0 0 0 0 0 0	<b>SOL</b> 2 0 0 0 3 3 0 0 0 0 0 0 2 2 <b>EN</b> 0 0 0 0 1 1 0 0 0 0 1 2 0 0 0 0 1 2 0 0 0 0	500 0 0 0 0 0 0 0 0 0 0 0 0	<b>SOA</b> 0 0 0 0 0 0 0 0 0 0 0 0 0 0 0 0 0 0 0	SOA 0 22 5 0 5 16 0 4 0 0 0 0 0 0 0 0 0 0 0 0 0	\$0% 0 0.727 1 0 0 0 0 0 0 0 0 0 0 0 0 0	S           11           1           5           11           5           11           12           13           14           14           11           14           15           11           15           11           15           11           15           11           15           11           15           11           15           11           15           11           15           11           15           11           15           11           15           11           12           13           14           15           16           17           10           10           10           11           11           12           13           14           14 <td< td=""><td>A 58 58 52 52 52 53 53 53 54 55 53 53 55 50 65 53 53 50 55 50 50 50 50 50 50 50 50</td><td>SVS           159           1407           169           47           122           549           416           133           150           40           11           2011           83           70           39           62           40           55           17           201           15           0           15           0           663</td><td>SV%         SV%           0.946         0.923           0.918         0.924           0.946         0.924           0.946         0.944           0.846         0.944           0.903         0.905           0.904         0.889           0.846         0.942           Sh%         0.129           0.129         0.073           0.121         0.161           0.150         0.025           0.150         0.122           0         0.055           0.053         0           0         0           0         0           0         0           0         0           0         0           0         0           0         0           0         0           0         0           0         0           0         0           0         0           0         0</td></td<>	A 58 58 52 52 52 53 53 53 54 55 53 53 55 50 65 53 53 50 55 50 50 50 50 50 50 50 50	SVS           159           1407           169           47           122           549           416           133           150           40           11           2011           83           70           39           62           40           55           17           201           15           0           15           0           663	SV%         SV%           0.946         0.923           0.918         0.924           0.946         0.924           0.946         0.944           0.846         0.944           0.903         0.905           0.904         0.889           0.846         0.942           Sh%         0.129           0.129         0.073           0.121         0.161           0.150         0.025           0.150         0.122           0         0.055           0.053         0           0         0           0         0           0         0           0         0           0         0           0         0           0         0           0         0           0         0           0         0           0         0           0         0           0         0



#### All times Alaska Standard Time HOME GAMES in CAPS

#### **OCTOBER**

#### FEBRUARY

Friday	16	VICTORIA	7:15 PM	Wednesday	3	BAKERSFIELD	7:15 PM
Saturday	17	VICTORIA	7:15 PM	Friday	5	BAKERSFIELD	7:15 PM
Monday	19	VICTORIA	7:15 PM	Saturday	6	BAKERSFIELD	7:15 PM
Thursday	22	(a) Las Vegas	6:05 PM	Thursday	11	@ Victoria	6:05 PM
Friday	23	(a) Las Vegas	6:05 PM	Saturday	13	Wictoria     Wictoria	6:05 PM
Saturday	24	(a) Las Vegas	6:05 PM	Sunday	14	@ Victoria	Noon
Friday	30	IDAHO	7:15 PM	Friday	19	LAS VEGAS	7:15 PM
Saturday	31	IDAHO	7:15 PM	Saturday	20	LAS VEGAS	7:15 PM
				Sunday	21	LAS VEGAS	5:05 PM
NOVEMBER				Wednesday	24	@ Idaho	5:10 PM
				Friday	26	@ Idaho	5:10 PM
Sunday	1	IDAHO	5:05 PM	Saturday	27	@ Idaho	5:10 PM
Friday	6	@ Stockton	6:30 PM			0	
Saturday	7	@ Stockton	6:30 PM	MARCH			
Sunday	8	@ Ontario	4:00 PM				
Friday	13	BAKERSFIELD	7:15 PM	Wednesday	3	UTAH	7:15 PM
Saturday	14	BAKERSFIELD	7:15 PM	Thursday	4	UTAH	7:15 PM
Thursday	19	(a) Bakersfield	6:00 PM	Wednesday	10	ONTARIO	7:15 PM
Friday	20	@ Bakersfield	6:00 PM	Friday	12	ONTARIO	7:15 PM
Sunday	22	@ Bakersfield	4:00 PM	Saturday	13	ONTARIO	7:15 PM
Wednesday	25	@ Utah	5:05 PM	Thursday	18	@ Las Vegas	6:05 PM
Friday	27	@ Utah	5:05 PM	Friday	19	@ Las Vegas	6:05 PM
Saturday	28	@ Utah	5:30 PM	Saturday	20	@ Las Vegas	6:05 PM
				Wednesday	24	@ Ontario	6:00 PM
DECEMBER				Friday	26	@ Ontario	6:30 PM
				Saturday	27	@ Ontario	6:00 PM
Thursday	3	@ Idaho	5:10 PM	Tuesday	30	IDAHO	7:15 PM
Friday	4	@ Idaho	5:10 PM	Wednesday	31	IDAHO	7:15 PM
Friday	11	STOCKTON	7:15 PM				
Saturday	12	STOCKTON	7:15 PM	APRIL			
Sunday	13	STOCKTON	5:05 PM				
Friday	18	@ Idaho	5:10 PM	Friday	2	STOCKTON	7:15 PM
Saturday	19	@ Idaho	5:10 PM	Saturday	3	STOCKTON	7:15 PM
Sunday	27	@ Victoria	4:05 PM				
Monday	28	@ Victoria	6:05 PM				
Wednesday	30	ONTARIO	7:15 PM				
Thursday	31	ONTARIO	7:15 PM				
JANUARY							
G ( )	2	MCTORIC	7.1.5 D) (				
Saturday	2	VICTORIA	7:15 PM				
Sunday	3	VICTORIA	5:05 PM				
Monday	4	VICTORIA	7:15 PM				
Wednesday	6	UTAH	7:15 PM				
Friday	8	UTAH	7:15 PM				
Saturday	9	UTAH	7:15 PM				
Friday	15	LAS VEGAS	7:15 PM				
Saturday	16 22	LAS VEGAS	7:15 PM				
Friday		@ Stockton	6:30 PM				
Saturday Wednesday	23 27	<ul> <li>(a) Stockton</li> <li>(a) Bakersfield</li> </ul>	6:30 PM 6:00 PM				
Friday	29	@ Ontario	6:30 PM				
Saturday	29 30	@ Ontario	6:00 PM				
Sauluay	50	w Ontario	0.00 F M				

